THREE-YEAR COMPARISON BY SPONSOR TYPE & SPONSOR FY2005 - FY2007

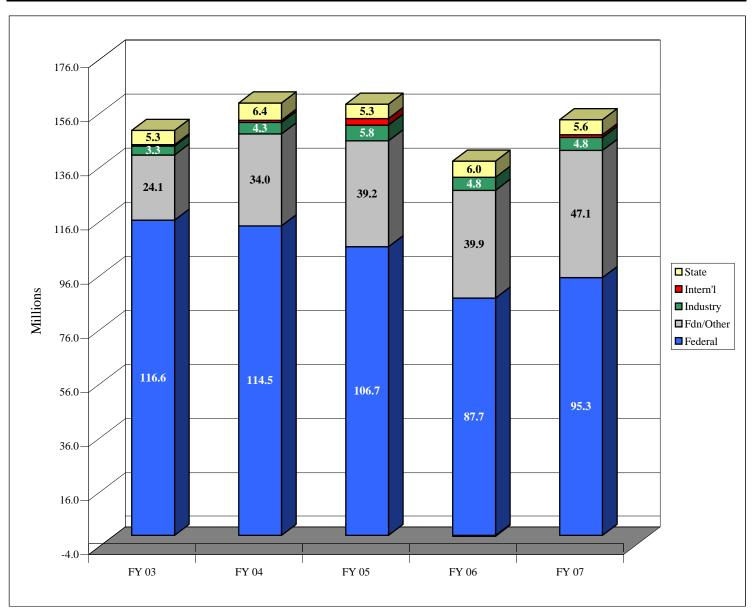
	JULY '04 - JUNE '05					JULY '05 - JUNE '06				JULY '06 - JUNE '07			
	PROP	PROPOSAL	AWD	FUNDED	PROP	PROPOSAL	AWD	FUNDED	PROP	PROPOSAL	AWD	FUNDED	
FUNDING SOURCE	CNT	AMOUNT	CNT	AMOUNT	CNT	AMOUNT	CNT	AMOUNT	CNT	AMOUNT	CNT	AMOUNT	
FEDERAL AGENCIES													
Center for Disease Control	15	4,683,066	5 10	1,993,304	12	3,716,462	. 7	1,221,758	11	2,949,058	8	2,005,594	
Cooperative Ecosys Studies Unit (Gulf)	2								3			373,229	
Cooperative Ecosys Studies Unit (Piedmont)	10	· · · · · · · · · · · · · · · · · · ·		256,498		*		,	_	*		545,227	
Institute of Museum & Library Services	3			2,325				ŕ		*		(
Millennium Challenge Corporation (MCC)	0	,				,		· · · · · · · · · · · · · · · · · · ·				(
National Aero. and Space Administration	15			491,000		,			-			983,050	
National Endowment for Arts	6			300,000								(
National Endowment for Humanities	2					,				,		(
National Geospatial-Intelligence	2	,										(
National Institute of Justice	0	,		0		- ,			1	244,910		(
National Institutes of Health	314			39,357,156			127	33,878,227	264	*		36,579,670	
National Science Foundation	315			22,179,432				, ,				16,985,824	
National Sea Grant Law Center	1	41,316								, ,		(
National Security Agency	2			72,026	4	111,057	. 2	67,041	9	223,973	2	64,509	
NOAA National Undersea Research Center	2	,		,		*						, (
Nuclear Threat Initiative	0	,		0	1	<i>'</i>			0			(
Oak Ridge National Laboratory	1	16,145	0	0	0) (0	0	0	C	0	(
Peace Corps	0	0) 1	10,000	2	20,000) 1	10,000	0	C) 1	10,000	
Small Business Administration	49	3,265,830	47	2,296,798	149	2,370,487	160	2,357,948	150	2,530,700	145	2,423,466	
Smithsonian Institution	0	0	0	0	1	133,713	1	133,713	4	181,964	2	90,982	
Tennessee Valley Authority	2	24,593	3 1	0	1	5,000	2	24,593	1	2,512	2 0	(
US Agency for International Development	7	8,337,858	3 2	2,746,659	4	2,358,983	2	2,796,658	6	1,512,696	1	2,070,000	
US Department of Agriculture	254	30,731,661	160	21,314,437	198	3 23,634,772	155	17,830,270	199	25,228,175	150	22,108,16	
US Department of Agriculture/Hatch	1	12,000	2	3,912,944	. 7	880,881	1	4,519,906	0	C) 1	8,123,145	
US Department of Air Force	3	440,521	. 2	330,785	3	429,997	2	189,733	4	540,814	3	463,238	
US Department of Army	1	23,514	1	23,514	. 3	185,224	. 2	55,400	6	1,859,871	4	1,580,500	
US Department of Commerce	31	6,321,966	23	3,471,697		2,212,816	21	1,852,877	17	2,301,613	11	1,669,500	
US Department of Defense	6	2,235,100	2	210,000	12	1,095,951	6	268,488	4	876,492	0	(
US Department of Education	38	10,139,069	24	6,463,067	41	11,733,762	26	7,317,009	33	9,314,488	18	4,953,666	
US Department of Energy	49	17,362,932	28	13,510,205	36			8,073,397	49	14,023,867	41	7,622,558	
US Department of Health & Human Svcs	15	5,680,151	. 4	769,285	14	3,194,723	11	2,806,021	18	4,929,010	8	2,355,408	
US Department of Homeland Security	3) (0		0			(
US Department of Housing & Urban Dev	0	0	0	0	2	1,016,807	1	992,000	2	104,303	2	99,365	
US Department of Interior	30	2,097,647	25	1,622,459	23	1,637,652	22	807,770	33	2,779,322	25	833,584	

	JULY '04 - JUNE '05					JULY '05 - JUNE '06				JULY '06 - JUNE '07			
	PROP	PROPOSAL	AWD	FUNDED	PROP	PROPOSAL	AWD	FUNDED	PROP	PROPOSAL	AWD	FUNDED	
FUNDING SOURCE	CNT	AMOUNT	CNT	AMOUNT	CNT	AMOUNT	CNT	AMOUNT	CNT	AMOUNT	CNT	AMOUNT	
US Department of Justice	0	0	0		U	0	0	0	2	96,918	1	0	
US Department of Labor	0	0	1	105,490	0	0	0	0	2	163,644	2	163,554	
US Department of Navy	2	105,984	1	75,895	2	79,012	2	79,012	6	620,243	3	215,559	
US Department of State	15	3,166,922	8	1,202,767	9	876,695	7	644,325	5	765,864	5	300,118	
US Department of Transportation	2	53,191	1	45,000	2	110,235	2	68,191	0	0	1	50,235	
US Department of Veterans Affairs	0	0	0	0	1	108,601	0	0	0	0	0	0	
US Environmental Protection Agency	35	2,843,056	17	1,375,937	24	3,789,080	9	677,396	24	4,086,961	15	1,516,520	
US Forest Service	1	65,000	1	65,000	10	755,315	1	81,500	12	407,300	14	833,615	
US Institute of Peace	2	87,440	2	87,440	0	0	0	0	1	45,000	0	0	
US Nuclear Regulatory Comm	0	0	0	0	0	0	0	0	1	197,482	0	0	
Veterans' Administration Medical Center	0	0	0	0	0	0	0	0	1	58,944	1	58,944	
Vietnam Education Foundation	0	0	0	0	1	54,000	1	54,000	0	0	0	0	
FEDERAL AGENCIES	1.236	291,161,671	661	124,342,653	1 206	212,250,477	724	106,213,996	1,228	222,631,896	734	115,079,221	
INDUSTRIAL/CORPORATE	160			7,458,498			123		152		114	5,538,761	
INTERNATIONAL FDN/ORG	37	2,974,340		2,533,215			29			2,038,097		1,109,864	
PRIVATE ASSOC/FDN	1,190			39,875,854								43,616,249	
STATE AGENCIES	436		361	27,857,775	390		348		,		,	27,399,847	
OTHER UGA RELATED		, ,-		,,,,,,,,,,,,,,,,,,,,,,,,,,,,,,,,,,,,,,,		, , , , , ,		, ,		.,,.		.,,.	
UGA Athletic Association	3	1,243,237	3	1,243,237	4	107,541	3	74,392	2	28,100	2	38,100	
University of Georgia Foundation2	315	9,809,611	319	10,260,331	391	8,320,486	395	8,397,774	402	11,852,906	398	11,724,043	
University of Georgia Research Fdn, Inc.3	224	7,583,587	225	8,829,197	249	11,431,146	243	11,344,925	309	22,103,751	307	16,402,855	
OTHER UGA RELATED (TOTAL)	542	18,636,435	547	20,332,765	644	19,859,173	641	19,817,091	713	33,984,757	707	28,164,998	
GRAND TOTAL	3,601	421,411,182	2,700	222,400,760	3,745	345,038,343	2,924	208,462,262	3,993	378,101,325	3,008	220,908,940	

TOTAL RESEARCH AWARDS BY SPONSOR TYPE

FOR PERIOD 07/01/2002 THROUGH 06/30/2007

FY03			FY04		FY05		FY06	FY07		
Sponsor Type	Count	Amount	Count	Amount	Amount Count		Count	unt Amount Co		Amount
Federal Agencies	506	116,552,653	565	114,466,513	508	106,722,594	448	87,741,229	489	95,298,154
Foundation/Other	1,096	24,121,904	956	33,965,442	878	39,190,690	1,010	39,850,671	1,054	47,063,480
Industrial/Corporate	93	3,267,280	91	4,275,043	93	5,807,675	83	4,836,117	77	4,784,196
International Org.	18	548,841	20	806,657	24	2,443,215	24	-323,417	27	998,179
State Agencies	140	5,265,588	183	6,389,923	165	5,277,067	136	5,976,026	136	5,584,319
Total	1,853	149,756,266	1,815	159,903,578	1,668	159,441,241	1,701	138,080,626	1,783	153,728,328



TOTAL AWARDS BY ACADEMIC DEPARTMENT & INVESTIGATOR¹

JULY 1, 2006 - JUNE 30, 2007

ritte	Page
Collges / Schools	
College of Agricultural and Environmental Sciences (AES)	2
College of Agricultural and Environmental Sciences (General)	22
College of Arts and Sciences	34
College of Education	57
College of Environmental & Design	64
College of Family and Consumer Science	64
College of Journalism and Mass Communication	33
College of Pharmacy	70
College of Public Health	73
College of Veterinary Medicine	74
Cooperative Extension Service	87
Eugene Odum School of Ecology	100
School of Public and International Affairs	103
School of Forest Resources	105
School of Law	114
School of Social Work	115
Terry College of Business	118
Other UGA Units	
Office of the President	102
Senior Vice President for Academic Affairs	115
Senior Vice President for External Affairs	118
Senior Vice President for Finance and Administration	118
Vice President for Instruction	121
Vice President for Public Service and Outreach	122
Vice President for Research	132
Vice President for Student Affairs	140

T:41.

¹ Academic Department is the department where an investigator's salary line and academic appointment is held. The dollar amount listed here is derived directly from the percent credit identified by investigator(s) on the Proposal Transmittal Sheet.

² Persons with split academic appointments may attribute academic credit to more than one department. Check lists under all relevant departments and centers/institutes to see the credit inventory for a given investigator.

³ If the percentage in the Credit Column is less than 100%, the identified faculty member may be a co-investigator, and is not necessarily the principal investigator.

⁴ Negative numbers reflect budget reductions from previous years.

TOTAL AWARDS BY ACADEMIC DEPARTMENT & INVESTIGATOR¹

JULY 1, 2006 - JUNE 30, 2007

	% Credit	Total	
College/Department/Investigator/Sponsor	OSP	Amount	Title
COLL OF AGRIC & ENV SCI - AES			
AG & APPLIED ECON RSCH COLLEGE			
BERGSTROM, JOHN			
UOFGA FOUNDATION	100	7.141	UGA FOUNDATION RICHARD B RUSSELL FOUNDATION 40R2661 7126601
UOFGA FOUNDATION	100		UGA FOUNDATION RICHARD B RUSSELL FOUNDATION 40R2661 7126610
		,	
WHITE, FREDDIE C	400	= 000	
UOFGA FOUNDATION	100	7,000	UGA FOUNDATION JOHN MCKISSICK AG AND APPLIED ECON 30F3690 7336900
AG & APPLIED ECON RSCH GEORGIA			
ALLISON, JOHN R			
GA COMMODITY COMM COTTON	100	5,000	COSTS AND RETURNS FOR GEORGIA COTTON PRODUCTION
FLETCHER, STANLEY M			
GA COMMODITY COMM PEANUTS	100	5,000	ANALYSIS OF THE PEANUT GRADING SYSTEM AND POTENTIAL IMPACT OF
		-,	ALTERNATIVE SYSTEMS ON GEORGIA PEANUT PRODUCERS
GA COMMODITY COMM PEANUTS	100	55,500	ANALYSIS OF THE FARM SECURITY AND RURAL INVESTMENT (FSRI) ACT OF 2002 AND
			DEVELOPMENT OF A PEANUT TRADE SIMULATION MODEL TO EVALUATE ALTERNATIVI FTAA AND WTO TRADE AGREEMENT PRODUCERS
GA COMMODITY COMM PEANUTS	100	100,135	UNITED STATES PEANUT PRODUCERS: A MULTI-ECONOMIC ANALYSIS OF THEIR
			COMPETITIVE POSITION IN A WORLD MARKET
GA COMMODITY COMM PEANUTS	100	25,000	NATIONAL CENTER FOR PEANUT COMPETITIVENESS
GA DEPT OF AGRICULTURE	100	99,270	A FEASIBILITY ANALYSIS OF THE PEANUT GRADING SYSTEM AND POTENTIAL IMPACT OF ALTERNATIVE SYSTEMS ON THE U.S. PEANUT INDUSTRY
SE PEANUT ASSOCIATION	25	55,000	ASSESSMENT OF THE ECONOMIC VIABILITY OF PEANUT BUTTER TART AND PEANUT FLOUR CRACKERS
VARIOUS-INCOME	100	4,018	VARIOUS RESEARCH GIFTS TO SUPPORT THE NATIONAL CENTER FOR PEANUT COMPETITIVENESS'S PROGRAMS BEING CONDUCTED BY DR. STANLEY M FLETCHER
JORDAN, JEFFREY L			
APPALACHIAN REGIONAL COMMISSN	100	,	SOUTHERN REGION SARE SUSTAINABLE COMMUNITY INNOVATION GRANT
MISSISSIPPI STATE UNIVERSITY	100	20,000	SUSTAINABLE AGRICULTURE, RESEARCH AND EDUCATION (SARE)
MISSISSIPPI STATE UNIVERSITY	100		SUSTAINABLE AGRICULTURE, RESEARCH AND EDUCATION (SARE)
US DEPARTMENT OF AGRICULTURE	100	881,476	IMPLEMENT PLAN OF WORK FOR THE SOUTHERN REGION SUSTAINABLE AGRICULTURE RESEARCH AND EDUCATION (SARE) PROFESSION DEVELOPMENT (PDP) PROGRAM
US DEPARTMENT OF AGRICULTURE	100	2,635,858	IMPLEMENT PLAN OF WORK FOR THE SOUTHERN REGION SUSTAINABLE AGRICULTURE RESEARCH AND EDUCATION (SARE) PROGRAM
US DEPARTMENT OF AGRICULTURE	100	0	IMPLEMENT PLAN OF WORK FOR THE SOUTHERN REGION SUSTAINABLE AGRICULTURE RESEARCH & EDUCATION(SARE) PROGRAM- COMPANION PROGRAM INCOME ACCOUNT
ANDMAN COMENCE DOCK COASTAN			
ANIMAL SCIENCE RSCH COASTAL			
BERNARD, JOHN KYLE	75	24 500	EEEECT OF DDV MATTED CONTENT OF DVECDASS SHACE ON INTAVE AND
UNIVERSITY OF FLORIDA	75	24,500	EFFECT OF DRY MATTER CONTENT OF RYEGRASS SILAGE ON INTAKE AND PERFORMANCE OF LACTATING DAIRY COWS
UNIVERSITY OF FLORIDA	15	17,520	WHAT ARE THE EFFECTS OF FORMULATING DIETS FOR LOW OR HIGH HEAT INCREMENT ON EFFICIENCY AND COST OF PRODUCTION DURING HEAT STRESS?
UNIVERSITY OF FLORIDA	75	25,600	UTILIZATION OF IMPROVED FORAGES TO SUPPORT ECONOMICAL MILK PRODUCTION
VARIOUS-INCOME	100	27,500	ADS VARIOUS-BERNARD
VARIOUS-INCOME	100	2,806	ADS VARIOUS-BERNARD

ege/Department/Investigator/Sponsor	% Credit OSP	Total Amount	Title
BURTLE, GARY J MISSISSIPPI STATE UNIVERSITY	100	10.220	FEED FORMULATION AND FEEDING STRATEGIES FOR BAIT AND ORNAMENTAL FISH
MISSISSIFFI STATE UNIVERSITI	100	10,220	FEED FORMULATION AND FEEDING STRATEGIES FOR BATT AND ORNAMENTAL FISH
VARIOUS-INCOME	100	2,100	VARIOUS RESEARCH GIFTS FOR CATFISH
HILL, GARY MARTIN			
COTTON INCORPORATED	100	23,529	COMPARISON OF PROTEIN BLOCKS AND WHOLE COTTONSEED AS SUPPLEMENTS FEI WITH HAY TO BEEF COWS WITH CALVES DURING WINTER
COTTON INCORPORATED	100	4,706	INTAKE AND DIGESTION OF COTTONSEED BY STEERS AND INTAKE IN BEEF COWS FE HAY-BASED DIETS
SAMUEL ROBERTS NOBLE FDN	100	12,420	TESTING AND RESELECTION OF ADVANCED NOBEL BREEDING LINES AT TIFTON, $\operatorname{GA}_{-}(\operatorname{SCHEDULE}4)$
VARIOUS-INCOME	100	4,900	VARIOUS RESEARCH GIFTS FOR BEEF
VARIOUS-INCOME	100	0	VARIOUS RESEARCH GIFTS FOR BEEF
NEWTON, GEORGE LARRY			
UOFGA RESEARCH FOUNDATION INC	100	45	VARIOUS INCOME
UOFGA RESEARCH FOUNDATION INC	100	1,177	VARIOUS INCOME
UOFGA RESEARCH FOUNDATION INC	100	123	VARIOUS INCOME
WEST, JOE WILLIAMSON			
UNIVERSITY OF FLORIDA	25	24,500	EFFECT OF DRY MATTER CONTENT OF RYEGRASS SILAGE ON INTAKE AND
UNIVERSITY OF FLORIDA	85	17,520	PERFORMANCE OF LACTATING DAIRY COWS WHAT ARE THE EFFECTS OF FORMULATING DIETS FOR LOW OR HIGH HEAT INCREM ON EFFICIENCY AND COST OF PRODUCTION DURING HEAT STRESS?
UNIVERSITY OF FLORIDA	25	25,600	UTILIZATION OF IMPROVED FORAGES TO SUPPORT ECONOMICAL MILK PRODUCTION
VARIOUS-INCOME	100	22 500	RESEARCH IN VITAMIN E SUPPLEMENTATION IN BEEF STEERS AND RESEARCH IN SV
		,	NUTRITION
VARIOUS-INCOME	100	2,807	VARIOUS INC ADS TIF/BENARD
ANIMAL SCIENCE RSCH COLLEGE			
BAILE, CLIFTON A			
ANGIONICS INC	100	50,000	APELIN SIGNALING AND ANGIOGENESIS IN SOLID TUMORS AND MACULAR DEGENERATION
APTOTEC, INCORPORATED	67	100,000	NATURAL PRODUCTS THAT CAUSE ADIPOSE TISSUE APOPTOSIS
BERTRAND, JOSEPH K			
AMERICAN GELBVIEH ASSOCIATION	100	12,000	GELBVIEH NATIONAL CATTLE EVALUATION
AMERICAN GELBVIEH ASSOCIATION	100	13,000	GELBVIEH NATIONAL CATTLE EVALUATION
CANADIAN CHAROLAIS ASSOCIATION	100	10,000	CANADIAN CHAROLAIS GENETIC EVALUATION
CANADIAN LIMOUSIN ASSOCIATION	100	5,000	GENETIC EVALUATION OF CANADIAN LIMOUSIN CATTLE
CORNELL UNIVERSITY	50	165,000	NATIONAL BEEF CATTLE CONSORTIUM
INST NACL D INVS AGROP/URAGUAY	100	15,000	URUGUAYAN HEREFORD NATIONAL CATTLE EVALUATION
INTL BRANGUS BREEDERS ASSN	100	10,000	BRANGUS NATIONAL CATTLE EVALUATION
NORTH AMER LIMOUSINE FOUND	100	11,000	DETERMINATION OF GENETIC DIFFERENCES IN LIMOUSIN CATTLE ON A NATIONAL BASIS
SENEPOL CATTLE BREEDERS ASSN	100	5,000	SENEPOL NATIONAL CATTLE EVALUATION
BOYD, NOLAN L			
NATIONAL INSTITUTES OF HEALTH	99	48,796	ROLE OF BMP4 IN HESC DERIVED ENDOTHELIAL PROGENITORS_(NOLAN L. BOYD)
DELLAFERA, MARYANNE			
APTOTEC, INCORPORATED	33	100,000	NATURAL PRODUCTS THAT CAUSE ADIPOSE TISSUE APOPTOSIS
DUCKETT, SUSAN K			
US DEPARTMENT OF AGRICULTURE	100		PASTURE-BASED BEEF SYSTEMS FOR APPALACHIA

ge/Department/Investigator/Sponsor	% Credit OSP	Total Amount	Title
ya z epat intelia in resugator (Spoisor	031	Amount	
LENTS, CLAY A			
UNIVERSITY OF FLORIDA	5	20,000	ANIONIC SALTS PRE-PARTUM AND SUPPLEMENTAL FAT POST PARTUM TO IMPROVE HEALTH AND PRODUCTIVITY OF LACTATING DAIRY CATTLE
MISZTAL, IGNACY			
CORNELL UNIVERSITY	50	165,000	NATIONAL BEEF CATTLE CONSORTIUM
HOLSTEIN FOUNDATION	100	48,220	IMPROVEMENT OF STABILITY OF TYPE PROOFS OF US HOLSTEINS
VARIOUS-INCOME	100	10,000	VARIOUS INCOME
VARIOUS-INCOME	100	30,000	VARIOUS INCOME
VARIOUS-INCOME	100	30,000	VARIOUS INCOME
PRINGLE, TIMOTHY D			
VARIOUS-INCOME	100	2,300	VARIOUS PRINGLE
VARIOUS-INCOME	100	21,247	VARIOUS PRINGLE
REKAYA, ROMDHANE			
COBB-VANTRESS INCORPORATED	100	84,700	GENETIC EVALUATION OF LEG SOUNDNESS AND INCLUSION OF SNP INFORMATION IN THE PREDICTION OF BREEDING VALUES
SMITHFIELD PREMIUM GENETICS	20	50,000	GENETIC ANALYSES OF PUREBREDS BASED ON CROSSBRED PERFORMANCE WITH EMPHASIS ON MORTALITY AND MORBIDITY
STICE, STEVEN L			
GA INSTITUTE OF TECHNOLOGY	100	50,000	DIRECTED DIFFERENTIATION TO HUMAN EMBRYONIC STEM CELLS TOWARDS THE ENDOTHELIAL PHENOTYPE
NATIONAL INSTITUTES OF HEALTH	1	48,796	ROLE OF BMP4 IN HESC DERIVED ENDOTHELIAL PROGENITORS_(NOLAN L. BOYD)
NATIONAL INSTITUTES OF HEALTH	100	179,600	SHORT-TERM COURSE IN HUMAN EMBRYONIC STEM CELL CULTURE TECHNIQUES
UOFGA FOUNDATION	100	11,732	UGA FOUNDATION STICE RESEARCH 45R0260 8102600
UOFGA FOUNDATION	100	25,000	ANIMAL REPRO STICE
ASSIST DEAN'S OFF - COASTAL			
ASSIST DEAN'S OFF - COASTAL BRIDGES, DAVID C			
	100	-9,526	TO TRACK EXPENDITURES FOR REIDSVILLE FACILITY FOR RESEARCH EXPENSES. VIDALIA ONION COMMITTEE FUNDING.
BRIDGES, DAVID C VARIOUS-INCOME	100	-9,526	
BRIDGES, DAVID C	100 50		
BRIDGES, DAVID C VARIOUS-INCOME BROWN, STEVE L		4,000	VIDALIA ONION COMMITTEE FUNDING.
BRIDGES, DAVID C VARIOUS-INCOME BROWN, STEVE L GA COMMODITY COMM FOR CORN GA INSTITUTE OF TECHNOLOGY	50	4,000	VIDALIA ONION COMMITTEE FUNDING. NON-CHEMICAL METHOD FOR CONTROLLING MAIZE WEEVILS IN STORED CORN
BRIDGES, DAVID C VARIOUS-INCOME BROWN, STEVE L GA COMMODITY COMM FOR CORN GA INSTITUTE OF TECHNOLOGY	50	4,000	VIDALIA ONION COMMITTEE FUNDING. NON-CHEMICAL METHOD FOR CONTROLLING MAIZE WEEVILS IN STORED CORN
BRIDGES, DAVID C VARIOUS-INCOME BROWN, STEVE L GA COMMODITY COMM FOR CORN GA INSTITUTE OF TECHNOLOGY ASSIST DEAN'S OFF - GEORGIA ARKIN, GERALD F CITY OF GRIFFIN	50 100	4,000 262,400 17,500	VIDALIA ONION COMMITTEE FUNDING. NON-CHEMICAL METHOD FOR CONTROLLING MAIZE WEEVILS IN STORED CORN AGRICULTURAL INNOVATION CENTER CITY OF GRIFFIN COORDINATOR ASSISTANCE
BRIDGES, DAVID C VARIOUS-INCOME BROWN, STEVE L GA COMMODITY COMM FOR CORN GA INSTITUTE OF TECHNOLOGY ASSIST DEAN'S OFF - GEORGIA ARKIN, GERALD F	50	4,000 262,400 17,500	VIDALIA ONION COMMITTEE FUNDING. NON-CHEMICAL METHOD FOR CONTROLLING MAIZE WEEVILS IN STORED CORN AGRICULTURAL INNOVATION CENTER
BRIDGES, DAVID C VARIOUS-INCOME BROWN, STEVE L GA COMMODITY COMM FOR CORN GA INSTITUTE OF TECHNOLOGY ASSIST DEAN'S OFF - GEORGIA ARKIN, GERALD F CITY OF GRIFFIN	50 100	4,000 262,400 17,500 17,500	VIDALIA ONION COMMITTEE FUNDING. NON-CHEMICAL METHOD FOR CONTROLLING MAIZE WEEVILS IN STORED CORN AGRICULTURAL INNOVATION CENTER CITY OF GRIFFIN COORDINATOR ASSISTANCE
VARIOUS-INCOME BROWN, STEVE L GA COMMODITY COMM FOR CORN GA INSTITUTE OF TECHNOLOGY ASSIST DEAN'S OFF - GEORGIA ARKIN, GERALD F CITY OF GRIFFIN COUNTY OF SPALDING	50 100 100 100	4,000 262,400 17,500 17,500 4,000	VIDALIA ONION COMMITTEE FUNDING. NON-CHEMICAL METHOD FOR CONTROLLING MAIZE WEEVILS IN STORED CORN AGRICULTURAL INNOVATION CENTER CITY OF GRIFFIN COORDINATOR ASSISTANCE SPALDING COUNTY BOARD OF COMMISSIONERS COORDINATOR ASSISTANCE
BRIDGES, DAVID C VARIOUS-INCOME BROWN, STEVE L GA COMMODITY COMM FOR CORN GA INSTITUTE OF TECHNOLOGY ASSIST DEAN'S OFF - GEORGIA ARKIN, GERALD F CITY OF GRIFFIN COUNTY OF SPALDING GA INSTITUTE OF TECHNOLOGY	50 100 100 100 100	4,000 262,400 17,500 17,500 4,000 50,000	VIDALIA ONION COMMITTEE FUNDING. NON-CHEMICAL METHOD FOR CONTROLLING MAIZE WEEVILS IN STORED CORN AGRICULTURAL INNOVATION CENTER CITY OF GRIFFIN COORDINATOR ASSISTANCE SPALDING COUNTY BOARD OF COMMISSIONERS COORDINATOR ASSISTANCE NASA SPACE GRANT
BRIDGES, DAVID C VARIOUS-INCOME BROWN, STEVE L GA COMMODITY COMM FOR CORN GA INSTITUTE OF TECHNOLOGY ASSIST DEAN'S OFF - GEORGIA ARKIN, GERALD F CITY OF GRIFFIN COUNTY OF SPALDING GA INSTITUTE OF TECHNOLOGY GA INSTITUTE OF TECHNOLOGY GEORGIA CATTLEMEN'S ASSN US DEPARTMENT OF AGRICULTURE	100 100 100 100 100 100 100	4,000 262,400 17,500 17,500 4,000 50,000 36,222 -4,218	NON-CHEMICAL METHOD FOR CONTROLLING MAIZE WEEVILS IN STORED CORN AGRICULTURAL INNOVATION CENTER CITY OF GRIFFIN COORDINATOR ASSISTANCE SPALDING COUNTY BOARD OF COMMISSIONERS COORDINATOR ASSISTANCE NASA SPACE GRANT NASA SPACE GRANT UGA NEC AGRICULTURAL RESEARCH ASSISTANT II POSITION TASK ORDER
BRIDGES, DAVID C VARIOUS-INCOME BROWN, STEVE L GA COMMODITY COMM FOR CORN GA INSTITUTE OF TECHNOLOGY ASSIST DEAN'S OFF - GEORGIA ARKIN, GERALD F CITY OF GRIFFIN COUNTY OF SPALDING GA INSTITUTE OF TECHNOLOGY GA INSTITUTE OF TECHNOLOGY GEORGIA CATTLEMEN'S ASSN US DEPARTMENT OF AGRICULTURE US DEPARTMENT OF AGRICULTURE	100 100 100 100 100 100 100 100	4,000 262,400 17,500 17,500 4,000 50,000 36,222 -4,218 -3,328	NON-CHEMICAL METHOD FOR CONTROLLING MAIZE WEEVILS IN STORED CORN AGRICULTURAL INNOVATION CENTER CITY OF GRIFFIN COORDINATOR ASSISTANCE SPALDING COUNTY BOARD OF COMMISSIONERS COORDINATOR ASSISTANCE NASA SPACE GRANT NASA SPACE GRANT UGA NEC AGRICULTURAL RESEARCH ASSISTANT II POSITION TASK ORDER RESEARCH SUPPORT AGREEMENT FY05
BRIDGES, DAVID C VARIOUS-INCOME BROWN, STEVE L GA COMMODITY COMM FOR CORN GA INSTITUTE OF TECHNOLOGY ASSIST DEAN'S OFF - GEORGIA ARKIN, GERALD F CITY OF GRIFFIN COUNTY OF SPALDING GA INSTITUTE OF TECHNOLOGY GA INSTITUTE OF TECHNOLOGY GEORGIA CATTLEMEN'S ASSN US DEPARTMENT OF AGRICULTURE US DEPARTMENT OF AGRICULTURE	100 100 100 100 100 100 100 100	4,000 262,400 17,500 17,500 4,000 50,000 36,222 -4,218 -3,328 -2,496	NON-CHEMICAL METHOD FOR CONTROLLING MAIZE WEEVILS IN STORED CORN AGRICULTURAL INNOVATION CENTER CITY OF GRIFFIN COORDINATOR ASSISTANCE SPALDING COUNTY BOARD OF COMMISSIONERS COORDINATOR ASSISTANCE NASA SPACE GRANT NASA SPACE GRANT UGA NEC AGRICULTURAL RESEARCH ASSISTANT II POSITION TASK ORDER RESEARCH SUPPORT AGREEMENT FY05 RESEARCH SUPPORT AGREEMENT FY05
BRIDGES, DAVID C VARIOUS-INCOME BROWN, STEVE L GA COMMODITY COMM FOR CORN GA INSTITUTE OF TECHNOLOGY ASSIST DEAN'S OFF - GEORGIA ARKIN, GERALD F CITY OF GRIFFIN COUNTY OF SPALDING GA INSTITUTE OF TECHNOLOGY GA INSTITUTE OF TECHNOLOGY GEORGIA CATTLEMEN'S ASSN US DEPARTMENT OF AGRICULTURE US DEPARTMENT OF AGRICULTURE US DEPARTMENT OF AGRICULTURE US DEPARTMENT OF AGRICULTURE	100 100 100 100 100 100 100 100 100	4,000 262,400 17,500 17,500 4,000 50,000 36,222 -4,218 -3,328 -2,496 5,401	NON-CHEMICAL METHOD FOR CONTROLLING MAIZE WEEVILS IN STORED CORN AGRICULTURAL INNOVATION CENTER CITY OF GRIFFIN COORDINATOR ASSISTANCE SPALDING COUNTY BOARD OF COMMISSIONERS COORDINATOR ASSISTANCE NASA SPACE GRANT NASA SPACE GRANT UGA NEC AGRICULTURAL RESEARCH ASSISTANT II POSITION TASK ORDER RESEARCH SUPPORT AGREEMENT FY05 RESEARCH SUPPORT AGREEMENT FY05 RESEARCH SUPPORT AGREEMENT 2007
BRIDGES, DAVID C VARIOUS-INCOME BROWN, STEVE L GA COMMODITY COMM FOR CORN GA INSTITUTE OF TECHNOLOGY ASSIST DEAN'S OFF - GEORGIA ARKIN, GERALD F CITY OF GRIFFIN COUNTY OF SPALDING GA INSTITUTE OF TECHNOLOGY GA INSTITUTE OF TECHNOLOGY GEORGIA CATTLEMEN'S ASSN US DEPARTMENT OF AGRICULTURE	100 100 100 100 100 100 100 100 100 100	4,000 262,400 17,500 17,500 4,000 50,000 36,222 -4,218 -3,328 -2,496 5,401 2,382	NON-CHEMICAL METHOD FOR CONTROLLING MAIZE WEEVILS IN STORED CORN AGRICULTURAL INNOVATION CENTER CITY OF GRIFFIN COORDINATOR ASSISTANCE SPALDING COUNTY BOARD OF COMMISSIONERS COORDINATOR ASSISTANCE NASA SPACE GRANT NASA SPACE GRANT UGA NEC AGRICULTURAL RESEARCH ASSISTANT II POSITION TASK ORDER RESEARCH SUPPORT AGREEMENT FY05 RESEARCH SUPPORT AGREEMENT F005 RESEARCH SUPPORT AGREEMENT 2007 RESEARCH SUPPORT AGREEMENT 2007
BRIDGES, DAVID C VARIOUS-INCOME BROWN, STEVE L GA COMMODITY COMM FOR CORN GA INSTITUTE OF TECHNOLOGY ASSIST DEAN'S OFF - GEORGIA ARKIN, GERALD F CITY OF GRIFFIN COUNTY OF SPALDING GA INSTITUTE OF TECHNOLOGY GA INSTITUTE OF TECHNOLOGY GEORGIA CATTLEMEN'S ASSN US DEPARTMENT OF AGRICULTURE	100 100 100 100 100 100 100 100 100 100	4,000 262,400 17,500 17,500 4,000 50,000 36,222 -4,218 -3,328 -2,496 5,401 2,382 7,868	NON-CHEMICAL METHOD FOR CONTROLLING MAIZE WEEVILS IN STORED CORN AGRICULTURAL INNOVATION CENTER CITY OF GRIFFIN COORDINATOR ASSISTANCE SPALDING COUNTY BOARD OF COMMISSIONERS COORDINATOR ASSISTANCE NASA SPACE GRANT NASA SPACE GRANT UGA NEC AGRICULTURAL RESEARCH ASSISTANT II POSITION TASK ORDER RESEARCH SUPPORT AGREEMENT FY05 RESEARCH SUPPORT AGREEMENT FY05 RESEARCH SUPPORT AGREEMENT 2007 RESEARCH SUPPORT AGREEMENT 2007 ACQUISITION OF GOODS AND SERVICES
BRIDGES, DAVID C VARIOUS-INCOME BROWN, STEVE L GA COMMODITY COMM FOR CORN GA INSTITUTE OF TECHNOLOGY ASSIST DEAN'S OFF - GEORGIA ARKIN, GERALD F CITY OF GRIFFIN COUNTY OF SPALDING GA INSTITUTE OF TECHNOLOGY GA INSTITUTE OF TECHNOLOGY GEORGIA CATTLEMEN'S ASSN US DEPARTMENT OF AGRICULTURE	100 100 100 100 100 100 100 100 100 100	4,000 262,400 17,500 17,500 4,000 50,000 36,222 -4,218 -3,328 -2,496 5,401 2,382 7,868 3,361	NON-CHEMICAL METHOD FOR CONTROLLING MAIZE WEEVILS IN STORED CORN AGRICULTURAL INNOVATION CENTER CITY OF GRIFFIN COORDINATOR ASSISTANCE SPALDING COUNTY BOARD OF COMMISSIONERS COORDINATOR ASSISTANCE NASA SPACE GRANT NASA SPACE GRANT UGA NEC AGRICULTURAL RESEARCH ASSISTANT II POSITION TASK ORDER RESEARCH SUPPORT AGREEMENT FY05 RESEARCH SUPPORT AGREEMENT FY05 RESEARCH SUPPORT AGREEMENT 2007 RESEARCH SUPPORT AGREEMENT 2007 ACQUISITION OF GOODS AND SERVICES ACQUISITION OF GOODS AND SERVICES
BRIDGES, DAVID C VARIOUS-INCOME BROWN, STEVE L GA COMMODITY COMM FOR CORN GA INSTITUTE OF TECHNOLOGY ASSIST DEAN'S OFF - GEORGIA ARKIN, GERALD F CITY OF GRIFFIN COUNTY OF SPALDING GA INSTITUTE OF TECHNOLOGY GA INSTITUTE OF TECHNOLOGY GEORGIA CATTLEMEN'S ASSN US DEPARTMENT OF AGRICULTURE	100 100 100 100 100 100 100 100 100 100	4,000 262,400 17,500 17,500 4,000 50,000 36,222 -4,218 -3,328 -2,496 5,401 2,382 7,868 3,361 19,242	NON-CHEMICAL METHOD FOR CONTROLLING MAIZE WEEVILS IN STORED CORN AGRICULTURAL INNOVATION CENTER CITY OF GRIFFIN COORDINATOR ASSISTANCE SPALDING COUNTY BOARD OF COMMISSIONERS COORDINATOR ASSISTANCE NASA SPACE GRANT NASA SPACE GRANT UGA NEC AGRICULTURAL RESEARCH ASSISTANT II POSITION TASK ORDER RESEARCH SUPPORT AGREEMENT FY05 RESEARCH SUPPORT AGREEMENT FY05 RESEARCH SUPPORT AGREEMENT 2007 RESEARCH SUPPORT AGREEMENT 2007 ACQUISITION OF GOODS AND SERVICES ACQUISITION OF GOODS AND SERVICES ACQUISITION OF GOODS AND SERVICES
BRIDGES, DAVID C VARIOUS-INCOME BROWN, STEVE L GA COMMODITY COMM FOR CORN GA INSTITUTE OF TECHNOLOGY ASSIST DEAN'S OFF - GEORGIA ARKIN, GERALD F CITY OF GRIFFIN COUNTY OF SPALDING GA INSTITUTE OF TECHNOLOGY GA INSTITUTE OF TECHNOLOGY GA INSTITUTE OF TECHNOLOGY GEORGIA CATTLEMEN'S ASSN US DEPARTMENT OF AGRICULTURE	100 100 100 100 100 100 100 100 100 100	4,000 262,400 17,500 17,500 4,000 50,000 36,222 -4,218 -3,328 -2,496 5,401 2,382 7,868 3,361 19,242 3,984	NON-CHEMICAL METHOD FOR CONTROLLING MAIZE WEEVILS IN STORED CORN AGRICULTURAL INNOVATION CENTER CITY OF GRIFFIN COORDINATOR ASSISTANCE SPALDING COUNTY BOARD OF COMMISSIONERS COORDINATOR ASSISTANCE NASA SPACE GRANT NASA SPACE GRANT UGA NEC AGRICULTURAL RESEARCH ASSISTANT II POSITION TASK ORDER RESEARCH SUPPORT AGREEMENT FY05 RESEARCH SUPPORT AGREEMENT FY05 RESEARCH SUPPORT AGREEMENT 2007 RESEARCH SUPPORT AGREEMENT 2007 ACQUISITION OF GOODS AND SERVICES ACQUISITION OF GOODS AND SERVICES RESEARCH SUPPORT AGREEMENT 2007
BRIDGES, DAVID C VARIOUS-INCOME BROWN, STEVE L GA COMMODITY COMM FOR CORN GA INSTITUTE OF TECHNOLOGY ASSIST DEAN'S OFF - GEORGIA ARKIN, GERALD F CITY OF GRIFFIN COUNTY OF SPALDING GA INSTITUTE OF TECHNOLOGY GA INSTITUTE OF TECHNOLOGY GEORGIA CATTLEMEN'S ASSN US DEPARTMENT OF AGRICULTURE	100 100 100 100 100 100 100 100 100 100	4,000 262,400 17,500 17,500 4,000 50,000 36,222 -4,218 -3,328 -2,496 5,401 2,382 7,868 3,361 19,242 3,984 1,707	NON-CHEMICAL METHOD FOR CONTROLLING MAIZE WEEVILS IN STORED CORN AGRICULTURAL INNOVATION CENTER CITY OF GRIFFIN COORDINATOR ASSISTANCE SPALDING COUNTY BOARD OF COMMISSIONERS COORDINATOR ASSISTANCE NASA SPACE GRANT NASA SPACE GRANT UGA NEC AGRICULTURAL RESEARCH ASSISTANT II POSITION TASK ORDER RESEARCH SUPPORT AGREEMENT FY05 RESEARCH SUPPORT AGREEMENT FY05 RESEARCH SUPPORT AGREEMENT 2007 RESEARCH SUPPORT AGREEMENT 2007 ACQUISITION OF GOODS AND SERVICES ACQUISITION OF GOODS AND SERVICES RESEARCH SUPPORT AGREEMENT 2007
BRIDGES, DAVID C VARIOUS-INCOME BROWN, STEVE L GA COMMODITY COMM FOR CORN GA INSTITUTE OF TECHNOLOGY ASSIST DEAN'S OFF - GEORGIA ARKIN, GERALD F CITY OF GRIFFIN COUNTY OF SPALDING GA INSTITUTE OF TECHNOLOGY GA INSTITUTE OF TECHNOLOGY GEORGIA CATTLEMEN'S ASSN US DEPARTMENT OF AGRICULTURE	100 100 100 100 100 100 100 100 100 100	4,000 262,400 17,500 17,500 4,000 50,000 36,222 -4,218 -3,328 -2,496 5,401 2,382 7,868 3,361 19,242 3,984 1,707 5,727	NON-CHEMICAL METHOD FOR CONTROLLING MAIZE WEEVILS IN STORED CORN AGRICULTURAL INNOVATION CENTER CITY OF GRIFFIN COORDINATOR ASSISTANCE SPALDING COUNTY BOARD OF COMMISSIONERS COORDINATOR ASSISTANCE NASA SPACE GRANT NASA SPACE GRANT UGA NEC AGRICULTURAL RESEARCH ASSISTANT II POSITION TASK ORDER RESEARCH SUPPORT AGREEMENT FY05 RESEARCH SUPPORT AGREEMENT FY05 RESEARCH SUPPORT AGREEMENT 2007 RESEARCH SUPPORT AGREEMENT 2007 ACQUISITION OF GOODS AND SERVICES ACQUISITION OF GOODS AND SERVICES RESEARCH SUPPORT AGREEMENT 2007 ACQUISTION OF GOODS AND SERVICES
BRIDGES, DAVID C VARIOUS-INCOME BROWN, STEVE L GA COMMODITY COMM FOR CORN GA INSTITUTE OF TECHNOLOGY ASSIST DEAN'S OFF - GEORGIA ARKIN, GERALD F CITY OF GRIFFIN COUNTY OF SPALDING GA INSTITUTE OF TECHNOLOGY GA INSTITUTE OF TECHNOLOGY GEORGIA CATTLEMEN'S ASSN US DEPARTMENT OF AGRICULTURE	100 100 100 100 100 100 100 100 100 100	4,000 262,400 17,500 17,500 4,000 50,000 36,222 -4,218 -3,328 -2,496 5,401 2,382 7,868 3,361 19,242 3,984 1,707 5,727 2,486	NON-CHEMICAL METHOD FOR CONTROLLING MAIZE WEEVILS IN STORED CORN AGRICULTURAL INNOVATION CENTER CITY OF GRIFFIN COORDINATOR ASSISTANCE SPALDING COUNTY BOARD OF COMMISSIONERS COORDINATOR ASSISTANCE NASA SPACE GRANT NASA SPACE GRANT UGA NEC AGRICULTURAL RESEARCH ASSISTANT II POSITION TASK ORDER RESEARCH SUPPORT AGREEMENT FY05 RESEARCH SUPPORT AGREEMENT FY05 RESEARCH SUPPORT AGREEMENT 2007 RESEARCH SUPPORT AGREEMENT 2007 ACQUISITION OF GOODS AND SERVICES ACQUISITION OF GOODS AND SERVICES ACQUISITION OF GOODS AND SERVICES RESEARCH SUPPORT AGREEMENT 2007

	% Credit	Total	
College/Department/Investigator/Sponsor	% Credit OSP	Amount	Title
VARIOUS-INCOME	100	3,395	TURF TEAM: TURFGRASS MANAGEMENT VARIOUS RESEARCH GIFTS FOR ABOVE
VARIOUS-INCOME	100	3,395	TURF TEAM: TURFGRASS MANAGEMENT VARIOUS RESEARCH GIFTS FOR ABOVE
GARDNER, WAYNE A VARIOUS-INCOME	100	5,000	VARIOUS INCOME
VARIOUS-INCOME	100	5,000	VARIOUS INCOME
WILLIAMS, JONATHAN H US AGENCY FOR INATL DEVEL	81	2,070,000	THE PEANUT COLLABORATIVE SUPPORT RESEARCH PROGRAM
ASSOC DEAN'S OFF RESEAR GENERAL SHULSTAD, ROBERT N			
NATIONAL SCIENCE FOUNDATION	10	89,565	REU SITE: GENOMICS AND COMPUTATIONAL BIOLOGY
BIOLOGICAL AG ENG RSCH COASTAL PERRY, CALVIN DEVON			
COTTON INCORPORATED	60	10,000	FIELD EVALUATION OF PROTOTYPE VACUUM COTTON HARVESTING SYSTEM
COTTON INCORPORATED	60	15,000	PERFORMANCE EVALUATION OF NEW GENERATION COTTON YIELD MONITORS
COTTON INCORPORATED	50	15,000	VARIABLE RATE APPLICATION OF PGRS AND DEFOLIANTS IN THE SOUTHEAST
GA COMMODITY COMM COTTON	50	24,000	USING SOIL EC AND PH TO IDENTIFY AND PRECISELY MANAGE NEMATODE-PRONE
GA COMMODITY COMM PEANUTS	50	6,000	AREAS SMART LINKAGE OF PRECISION IRRIGATION CONTROL WITH REAL-TIME SOIL DATA
GA COMMODITY COMM PEANUTS	50	10,000	COMPARING SOIL MOISTURE SENSORS FOR PEANUT IRRIGATION SCHEDULING
GA COMMODITY COMM PEANUTS	80	5,000	SMART LINKAGE OF PRECISION IRRIGATION CONTROLS WITH REAL TIME SOIL DATA
US DEPARTMENT OF AGRICULTURE	10	15,237	CONSERVATION WORKSHOPS AND FIELD DAYS FOR PROMOTING BETTER USE OF NATURAL RESOURCES
RAINS, GLEN C US DEPARTMENT OF AGRICULTURE	16	211,600	UTILIZING WIND AND SOLAR POWER FOR ALTERNATIVE WATER SUPPLY FOR CATTLE IT COASTAL GEORGIA
TUCKER, MICHAEL ANDREW GA COMMODITY COMM PEANUTS	30	6,000	SMART LINKAGE OF PRECISION IRRIGATION CONTROL WITH REAL-TIME SOIL DATA
VELLIDIS, GEORGE			
COTTON INCORPORATED	40	10,000	FIELD EVALUATION OF PROTOTYPE VACUUM COTTON HARVESTING SYSTEM
COTTON INCORPORATED	40	15,000	PERFORMANCE EVALUATION OF NEW GENERATION COTTON YIELD MONITORS
COTTON INCORPORATED	50	15,000	VARIABLE RATE APPLICATION OF PGRS AND DEFOLIANTS IN THE SOUTHEAST
GA COMMODITY COMM COTTON	100	13,000	INTEGRATING MESH NETWORKS INTO THE REAL-TIME SMART SENSOR ARRAY FOR SCHEDULING IRRIGATION
GA COMMODITY COMM COTTON	20	24,000	USING SOIL EC AND PH TO IDENTIFY AND PRECISELY MANAGE NEMATODE-PRONE AREAS
GA COMMODITY COMM PEANUTS	10	6,000	SMART LINKAGE OF PRECISION IRRIGATION CONTROL WITH REAL-TIME SOIL DATA
GA COMMODITY COMM PEANUTS	20	10,000	COMPARING SOIL MOISTURE SENSORS FOR PEANUT IRRIGATION SCHEDULING
GA COMMODITY COMM PEANUTS	20	5,000	SMART LINKAGE OF PRECISION IRRIGATION CONTROLS WITH REAL TIME SOIL DATA
PEANUT FOUNDATION	100	5,000	LINKING THE REAL-TIME SMART SENSOR ARRAY FOR SCHEDULING IRRITATION TO IRRIGATOR PRO
US DEPARTMENT OF AGRICULTURE	50		WATER USE EFFICIENCY AND WATER QUALITY ENHANCEMENTS
US DEPT OF EDUCATION	100	91,033	PRECISION AGRICULTURE: TECHNOLOGY FOR A MORE SUSTAINABLE AGRICULTURE AND GREATER FOOD SAFETY

ege/Department/Investigator/Sponsor ADAMS, THOMAS TUNSTALL	OCD		
ADAMS, THOMAS TUNSTALL	OSP	Amount	Title
ADAMS, THOMAS TUNSTALL			
a . n.ammump op mparnior o ari	400	44.050	
GA INSTITUTE OF TECHNOLOGY	100	11,850	STATE PARTNERSHIPS TO ACCELERATE INDUSTRIAL ENERGY EFFECIENCY FOR
			PARTICLE BOARD MANUFACTURING
NATIONAL PEANUT BOARD	25	35,000	SCREENING OF BIODIESEL FROM CURRENTLY UTILIZED PEANUT VARIETIES
PARTNERS FOR PEOPLE & PLACE IN	75	,	HAITI BIOMASS ENERGY PILOT PROJECT
RDC & A HOLDING, LLC	34	7,426	HYDROLOYSIS AND FERMENTATION OF RENDERED BAKERY WASTE
SOUTHERN COMPANY SERVICES	90	80,555	ATHENS, GEORGIA BIOMASS ENERGY STUDY
ADOLPHSON, RYAN B			
GA ENV FACILITIES AUTHORITY	100	48,000	GEORGIA BIOMASS TASK FORCE: DEVELOPING A COORDINATED STRATEGY FOR
			BIOMASS RESEARCH, DEVELOPMENT AND DEPLOYMENT IN GEORGIA
ALTMAN, ELLIOT			
	50	07.500	A METABOLIC ENGINEERING APPROACH TO IMPROVE PROTEIN PRODUCTION
CONSORTIUM FOR PLANT BIOTECH R	50	97,300	A METABOLIC ENGINEERING APPROACH TO IMPROVE PROTEIN PRODUCTION
CONSORTIUM FOR PLANT BIOTECH R	50	1,000	A METABOLIC ENGINEERING APPROACH TO IMPROVE PROTEIN PRODUCTION
RDC & A HOLDING, LLC	33	7.426	HYDROLOYSIS AND FERMENTATION OF RENDERED BAKERY WASTE
US DEPARTMENT OF ENERGY	33	,	PROCESS DESIGN FOR THE BIOCATALYSIS OF VALUE-ADDED CHEMICALS FROM
US DEPARTMENT OF ENERGY	33	133,303	CARBON DIOXIDE
			CARBON DIOXIDE
CHINNASAMY, SENTHIL			
	50	40.010	MICROAL CAE MEDIATED DIODIESEL DRODUCTION LISING DALTON LITH ITIES
CITY OF DALTON	50	49,910	MICROALGAE MEDIATED BIODIESEL PRODUCTION USING DALTON UTILITIES WASTEWATER
			WASIEWAIEK
GOODRUM, JOHN W			
NATIONAL PEANUT BOARD	25	35,000	SCREENING OF BIODIESEL FROM CURRENTLY UTILIZED PEANUT VARIETIES
TATTION IET EN WOT BOTTLE	25	33,000	SCALEMING OF BIODIESEE FROM CONNECTION OF THE EAST OF
LAW, S EDWARD			
UOFGA RESEARCH FOUNDATION INC	100	2,189	ROYALTY RESEARCH-SIDNEY LAW
UOFGA RESEARCH FOUNDATION INC	100	1,001	ROYALTY RESEARCH-SIDNEY LAW
UOFGA RESEARCH FOUNDATION INC	100	777	ROYALTY RESEARCH-SIDNEY LAW
THOMPSON, SIDNEY A			
UOFGA FOUNDATION	100	3,479	UGA FOUNDATION U. H. DAVENPORT PROFESSOR OF AG ENGINEERING 30F3600/7336
UOFGA FOUNDATION	100	1,306	UGA FOUNDATION U. H. DAVENPORT PROFESSOR OF AG ENGINEERING 30F3600/7336
THREADGILL, ERNEST DALE			
UOFGA FOUNDATION	100	4,964	ENDOWMENT B DIXON SCHOLAR UGA FOUNDATION 40S9630/7296300
UOFGA FOUNDATION	100	193	ENDOWMENT B DIXON SCHOLAR UGA FOUNDATION 40S9630/7296300
UOFGA RESEARCH FOUNDATION INC	100		VARIOUS INCOME
		,	
UOFGA RESEARCH FOUNDATION INC	100	1,002	VARIOUS INCOME
UOFGA RESEARCH FOUNDATION INC	100	777	VARIOUS INCOME
US DEPARTMENT OF AGRICULTURE	100	1,179	RESEARCH SUPPORT 2006
PIOLOCICAL AC ENC DSCH CEODCIA			
BIOLOGICAL AG ENG RSCH GEORGIA HOOGENBOOM, GERRIT			
ŕ	50	100 461	DECICION CUIDDODE CUCTEM FOR DEDUCING A CRICUL TURAL RIGIG CALICRE RV
FLORIDA STATE UNIVERSITY	50	182,461	DECISION SUPPORT SYSTEM FOR REDUCING AGRICULTURAL RISKS CAUSED BY
GA GOLD LODITIV GOLD L GOTTON	100	1.000	CLIMATE VARIABILITY (USDA)
GA COMMODITY COMM COTTON	100	1,000	APPLICATION OF WEATHER DATA FOR MANAGEMENT OF COTTON PRODUCTION,
	50	2.000	PROJECT #: UGA43CY07RF
CA COMMODITY COLO. PE A CUEC	50	,	WEATHER SUPPORT FOR GEORGIA PEACH GROWERS
GA COMMODITY COMM PEACHES	40	10,000	DEVELOPMENT OF A WEB-BASED IRRIGATION SCHEDULER BASED ON LOCAL WEAT
GA COMMODITY COMM PEACHES GA COMMODITY COMM PEANUTS			INFORMATION
GA COMMODITY COMM PEANUTS	40	4 = 00-	
	40	15,000	UNDERSTANDING CLIMATE AND WEATHER IMPACTS ON THE PREVALENCE OF TOM
GA COMMODITY COMM PEANUTS GA COMMODITY COMM PEANUTS		,	UNDERSTANDING CLIMATE AND WEATHER IMPACTS ON THE PREVALENCE OF TOM SPOTTED WILT VIRUS IN PEANUT
GA COMMODITY COMM PEANUTS	40 50	,	UNDERSTANDING CLIMATE AND WEATHER IMPACTS ON THE PREVALENCE OF TOM

/Department/Investigator/Sponsor	% Credit OSP	Total Amount	Title
NATO SCIENTIFIC AFFAIRS DIV	50	37,269	WATER RESOURCES MANAGEMENT OF AGRO-ECO-SYSTEMS IN THE SOUTH CAUCES AT TRANSBOUNDARY REGIONS (ARMENIA AZERBAIJAN AND GEORGIA)
SCIENCE SYSTEMS & APPLICATIONS	100	44,850	ASSESSMENT OF SOLAR RADIATION/FORECAST MODELS
STRATUS CONSULTING INC	75	5,000	EVALUATION OF ADAPTATION OPTIONS FOR AGRICULTURE TO CLIMATE CHANGE IN MALI
TUFTS UNIVERSITY	25	36,101	IMPROVED WATER RESOURCES MANAGEMENT IN THE SAHEL-SUDAN: A CASE STUDY OF BURKINA FASO
TUFTS UNIVERSITY	50	36,675	IMPROVED WATER RESOURCES MANAGEMENT IN THE SAHEL-SUDAN: A CASE STUD OF BURKINA FASO
UNIVERSITY OF MIAMI	50	50,000	CLIMATE INFORMATION SYSTEM FOR AGRICULTURE AND WATER RESOURCE MANAGEMENT IN THE SOUTHEAST USA(USDC)
US AGENCY FOR INATL DEVEL	1	2,070,000	THE PEANUT COLLABORATIVE SUPPORT RESEARCH PROGRAM
US DEPT OF ARMY	100	25,000	WETBULB GLOBE TEMPERATURE MONITORING
PAZ, JOEL O			
GA COMMODITY COMM PEACHES	50	2,000	WEATHER SUPPORT FOR GEORGIA PEACH GROWERS
GA COMMODITY COMM PEANUTS	30	,	DEVELOPMENT OF A WEB-BASED IRRIGATION SCHEDULER BASED ON LOCAL WEATINFORMATION
GA COMMODITY COMM PEANUTS	50	15,000	UNDERSTANDING CLIMATE AND WEATHER IMPACTS ON THE PREVALENCE OF TOMASPOTTED WILT VIRUS IN PEANUT
GA COMMODITY COMM PEANUTS	50	2,500	APPLICATION OF WEATHER AND CLIMATE DATA FOR PEANUT MANAGEMENT
NATO SCIENTIFIC AFFAIRS DIV	50	37,269	WATER RESOURCES MANAGEMENT OF AGRO-ECO-SYSTEMS IN THE SOUTH CAUCES. TRANSBOUNDARY REGIONS (ARMENIA AZERBAIJAN AND GEORGIA)
RONCOLI, M CARLA			
TUFTS UNIVERSITY	75	36,101	IMPROVED WATER RESOURCES MANAGEMENT IN THE SAHEL-SUDAN: A CASE STUD OF BURKINA FASO
TUFTS UNIVERSITY	50	36,675	IMPROVED WATER RESOURCES MANAGEMENT IN THE SAHEL-SUDAN: A CASE STUD OF BURKINA FASO
VERMA, BRAHM P			
VARIOUS-INCOME	100	-40	VARIOUS RESEARCH
ENTER FOR FOOD SAFETY-GEORGIA			
BEUCHAT, LARRY R	1.5	246.056	
BEUCHAT, LARRY R FRESH EXPRESS INC	15		IN PRE-HARVEST LETTUCE
BEUCHAT, LARRY R FRESH EXPRESS INC VARIOUS-INCOME	100	15,000	IN PRE-HARVEST LETTUCE VARIOUS RESEARCH CFS BEUCHAT
BEUCHAT, LARRY R FRESH EXPRESS INC		15,000	IN PRE-HARVEST LETTUCE
BEUCHAT, LARRY R FRESH EXPRESS INC VARIOUS-INCOME	100	15,000	IN PRE-HARVEST LETTUCE VARIOUS RESEARCH CFS BEUCHAT
BEUCHAT, LARRY R FRESH EXPRESS INC VARIOUS-INCOME VARIOUS-INCOME	100	15,000 2,000	IN PRE-HARVEST LETTUCE VARIOUS RESEARCH CFS BEUCHAT
BEUCHAT, LARRY R FRESH EXPRESS INC VARIOUS-INCOME VARIOUS-INCOME DOYLE, MICHAEL PATRICK	100 100	15,000 2,000 245,000	IN PRE-HARVEST LETTUCE VARIOUS RESEARCH CFS BEUCHAT VARIOUS RESEARCH CFS BEUCHAT THERMAL INACTIVATION OF SALMONELLA IN PEANUT BUTTER
BEUCHAT, LARRY R FRESH EXPRESS INC VARIOUS-INCOME VARIOUS-INCOME DOYLE, MICHAEL PATRICK CONAGRA FOODS INC	100 100	15,000 2,000 245,000 246,976	IN PRE-HARVEST LETTUCE VARIOUS RESEARCH CFS BEUCHAT VARIOUS RESEARCH CFS BEUCHAT THERMAL INACTIVATION OF SALMONELLA IN PEANUT BUTTER SUBSURFACE CONTAMINATION AND INTERNALIZATION OF ESCHERICHIA COLI 0157
BEUCHAT, LARRY R FRESH EXPRESS INC VARIOUS-INCOME VARIOUS-INCOME DOYLE, MICHAEL PATRICK CONAGRA FOODS INC FRESH EXPRESS INC	100 100 50 15	15,000 2,000 245,000 246,976 1,907	IN PRE-HARVEST LETTUCE VARIOUS RESEARCH CFS BEUCHAT VARIOUS RESEARCH CFS BEUCHAT THERMAL INACTIVATION OF SALMONELLA IN PEANUT BUTTER SUBSURFACE CONTAMINATION AND INTERNALIZATION OF ESCHERICHIA COLI 0157 IN PRE-HARVEST LETTUCE
BEUCHAT, LARRY R FRESH EXPRESS INC VARIOUS-INCOME VARIOUS-INCOME DOYLE, MICHAEL PATRICK CONAGRA FOODS INC FRESH EXPRESS INC UOFGA RESEARCH FOUNDATION INC UOFGA RESEARCH FOUNDATION INC UOFGA RESEARCH FOUNDATION INC	100 100 50 15 100 100	15,000 2,000 245,000 246,976 1,907 625 3,812	IN PRE-HARVEST LETTUCE VARIOUS RESEARCH CFS BEUCHAT VARIOUS RESEARCH CFS BEUCHAT THERMAL INACTIVATION OF SALMONELLA IN PEANUT BUTTER SUBSURFACE CONTAMINATION AND INTERNALIZATION OF ESCHERICHIA COLI 0157 IN PRE-HARVEST LETTUCE UGARF-ROYALTY RESEARCH MICHAEL DOYLE UGARF-ROYALTY RESEARCH MICHAEL DOYLE UGARF-DEPARTMENT ROYALTY RESEARCH MICHAEL DOYLE
BEUCHAT, LARRY R FRESH EXPRESS INC VARIOUS-INCOME VARIOUS-INCOME DOYLE, MICHAEL PATRICK CONAGRA FOODS INC FRESH EXPRESS INC UOFGA RESEARCH FOUNDATION INC UOFGA RESEARCH FOUNDATION INC UOFGA RESEARCH FOUNDATION INC UOFGA RESEARCH FOUNDATION INC	100 100 50 15 100 100 100	15,000 2,000 245,000 246,976 1,907 625 3,812 1,250	IN PRE-HARVEST LETTUCE VARIOUS RESEARCH CFS BEUCHAT THERMAL INACTIVATION OF SALMONELLA IN PEANUT BUTTER SUBSURFACE CONTAMINATION AND INTERNALIZATION OF ESCHERICHIA COLI 0157 IN PRE-HARVEST LETTUCE UGARF-ROYALTY RESEARCH MICHAEL DOYLE UGARF-ROYALTY RESEARCH MICHAEL DOYLE UGARF-DEPARTMENT ROYALTY RESEARCH MICHAEL DOYLE UGARF-DEPARTMENT ROYALTY RESEARCH MICHAEL DOYLE
BEUCHAT, LARRY R FRESH EXPRESS INC VARIOUS-INCOME VARIOUS-INCOME DOYLE, MICHAEL PATRICK CONAGRA FOODS INC FRESH EXPRESS INC UOFGA RESEARCH FOUNDATION INC UOFGA RESEARCH FOUNDATION INC UOFGA RESEARCH FOUNDATION INC	100 100 50 15 100 100	15,000 2,000 245,000 246,976 1,907 625 3,812 1,250	IN PRE-HARVEST LETTUCE VARIOUS RESEARCH CFS BEUCHAT THERMAL INACTIVATION OF SALMONELLA IN PEANUT BUTTER SUBSURFACE CONTAMINATION AND INTERNALIZATION OF ESCHERICHIA COLI 0157 IN PRE-HARVEST LETTUCE UGARF-ROYALTY RESEARCH MICHAEL DOYLE UGARF-ROYALTY RESEARCH MICHAEL DOYLE UGARF-DEPARTMENT ROYALTY RESEARCH MICHAEL DOYLE UGARF-DEPARTMENT ROYALTY RESEARCH MICHAEL DOYLE UGARF-DEPARTMENT ROYALTY RESEARCH MICHAEL DOYLE USE OF PACKAGING FILM OXYGEN PERMEABILITY TO ALLOW AEROBIC SPOILAGE ORGANISMS TO GROW AND SPOIL THE PRODUCT BEFORE TOXIN IS PRODUCED BY
BEUCHAT, LARRY R FRESH EXPRESS INC VARIOUS-INCOME VARIOUS-INCOME DOYLE, MICHAEL PATRICK CONAGRA FOODS INC FRESH EXPRESS INC UOFGA RESEARCH FOUNDATION INC UOFGA RESEARCH FOUNDATION INC UOFGA RESEARCH FOUNDATION INC UOFGA RESEARCH FOUNDATION INC	100 100 50 15 100 100 100	15,000 2,000 245,000 246,976 1,907 625 3,812 1,250 24,380	IN PRE-HARVEST LETTUCE VARIOUS RESEARCH CFS BEUCHAT THERMAL INACTIVATION OF SALMONELLA IN PEANUT BUTTER SUBSURFACE CONTAMINATION AND INTERNALIZATION OF ESCHERICHIA COLI 0157 IN PRE-HARVEST LETTUCE UGARF-ROYALTY RESEARCH MICHAEL DOYLE UGARF-ROYALTY RESEARCH MICHAEL DOYLE UGARF-DEPARTMENT ROYALTY RESEARCH MICHAEL DOYLE UGARF-DEPARTMENT ROYALTY RESEARCH MICHAEL DOYLE UGARF-DEPARTMENT ROYALTY RESEARCH MICHAEL DOYLE USE OF PACKAGING FILM OXYGEN PERMEABILITY TO ALLOW AEROBIC SPOILAGE
BEUCHAT, LARRY R FRESH EXPRESS INC VARIOUS-INCOME VARIOUS-INCOME DOYLE, MICHAEL PATRICK CONAGRA FOODS INC FRESH EXPRESS INC UOFGA RESEARCH FOUNDATION INC UOFGA RESEARCH FOUNDATION INC UOFGA RESEARCH FOUNDATION INC UOFGA RESEARCH FOUNDATION INC UOFGA RESEARCH FOUNDATION INC UOFGA RESEARCH FOUNDATION INC US DEPT OF HEALTH & HUMAN SVCS VARIOUS-INCOME	100 100 50 15 100 100 100 20	15,000 2,000 245,000 246,976 1,907 625 3,812 1,250 24,380	IN PRE-HARVEST LETTUCE VARIOUS RESEARCH CFS BEUCHAT THERMAL INACTIVATION OF SALMONELLA IN PEANUT BUTTER SUBSURFACE CONTAMINATION AND INTERNALIZATION OF ESCHERICHIA COLI 0157 IN PRE-HARVEST LETTUCE UGARF-ROYALTY RESEARCH MICHAEL DOYLE UGARF-ROYALTY RESEARCH MICHAEL DOYLE UGARF-DEPARTMENT ROYALTY RESEARCH MICHAEL DOYLE UGARF-DEPARTMENT ROYALTY RESEARCH MICHAEL DOYLE USE OF PACKAGING FILM OXYGEN PERMEABILITY TO ALLOW AEROBIC SPOILAGE ORGANISMS TO GROW AND SPOIL THE PRODUCT BEFORE TOXIN IS PRODUCED BY CLOSTRIDIUM BOTULINUM IN FRESH ATMOSPHERES
BEUCHAT, LARRY R FRESH EXPRESS INC VARIOUS-INCOME VARIOUS-INCOME DOYLE, MICHAEL PATRICK CONAGRA FOODS INC FRESH EXPRESS INC UOFGA RESEARCH FOUNDATION INC UOFGA RESEARCH FOUNDATION INC UOFGA RESEARCH FOUNDATION INC UOFGA RESEARCH FOUNDATION INC UOFGA RESEARCH FOUNDATION INC UOFGA RESEARCH FOUNDATION INC US DEPT OF HEALTH & HUMAN SVCS	100 100 50 15 100 100 100 20	15,000 2,000 245,000 246,976 1,907 625 3,812 1,250 24,380	IN PRE-HARVEST LETTUCE VARIOUS RESEARCH CFS BEUCHAT THERMAL INACTIVATION OF SALMONELLA IN PEANUT BUTTER SUBSURFACE CONTAMINATION AND INTERNALIZATION OF ESCHERICHIA COLI 0157 IN PRE-HARVEST LETTUCE UGARF-ROYALTY RESEARCH MICHAEL DOYLE UGARF-ROYALTY RESEARCH MICHAEL DOYLE UGARF-DEPARTMENT ROYALTY RESEARCH MICHAEL DOYLE UGARF-DEPARTMENT ROYALTY RESEARCH MICHAEL DOYLE USE OF PACKAGING FILM OXYGEN PERMEABILITY TO ALLOW AEROBIC SPOILAGE ORGANISMS TO GROW AND SPOIL THE PRODUCT BEFORE TOXIN IS PRODUCED BY CLOSTRIDIUM BOTULINUM IN FRESH ATMOSPHERES VARIOUS RSCH CFS DOYLE SUBSURFACE CONTAMINATION AND INTERNALIZATION OF ESCHERICHIA COLI 0157
BEUCHAT, LARRY R FRESH EXPRESS INC VARIOUS-INCOME VARIOUS-INCOME DOYLE, MICHAEL PATRICK CONAGRA FOODS INC FRESH EXPRESS INC UOFGA RESEARCH FOUNDATION INC UOFGA RESEARCH FOUNDATION INC UOFGA RESEARCH FOUNDATION INC UOFGA RESEARCH FOUNDATION INC UOFGA RESEARCH FOUNDATION INC UOFGA RESEARCH FOUNDATION INC VARIOUS-INCOME VARIOUS-INCOME	100 100 50 15 100 100 100 20	15,000 2,000 245,000 246,976 1,907 625 3,812 1,250 24,380 10,000	VARIOUS RESEARCH CFS BEUCHAT THERMAL INACTIVATION OF SALMONELLA IN PEANUT BUTTER SUBSURFACE CONTAMINATION AND INTERNALIZATION OF ESCHERICHIA COLI 0157 IN PRE-HARVEST LETTUCE UGARF-ROYALTY RESEARCH MICHAEL DOYLE UGARF-ROYALTY RESEARCH MICHAEL DOYLE UGARF-DEPARTMENT ROYALTY RESEARCH MICHAEL DOYLE UGARF-DEPARTMENT ROYALTY RESEARCH MICHAEL DOYLE USE OF PACKAGING FILM OXYGEN PERMEABILITY TO ALLOW AEROBIC SPOILAGE ORGANISMS TO GROW AND SPOIL THE PRODUCT BEFORE TOXIN IS PRODUCED BY CLOSTRIDIUM BOTULINUM IN FRESH ATMOSPHERES

	% Credit	Total	
ge/Department/Investigator/Sponsor	OSP	Amount	Title
HOFACRE, CHARLES L			
UNIVERSITY OF WISCONSIN	5	31,583	DESIGN TO DISSEMINATION: DEVELOPMENT OF MATERIALS & REPOSITORY FOR INTEGRATIVE FOOD SAFEY EDUCATION
LEE, MARGIE D			
UNIVERSITY OF WISCONSIN	5	31,583	DESIGN TO DISSEMINATION: DEVELOPMENT OF MATERIALS & REPOSITORY FOR INTEGRATIVE FOOD SAFEY EDUCATION
MA, LI			
CONAGRA FOODS INC	25	245,000	THERMAL INACTIVATION OF SALMONELLA IN PEANUT BUTTER
FRESH EXPRESS INC	20	246,976	SUBSURFACE CONTAMINATION AND INTERNALIZATION OF ESCHERICHIA COLI 0157: IN PRE-HARVEST LETTUCE
US DEPT OF HEALTH & HUMAN SVCS	40	24,380	USE OF PACKAGING FILM OXYGEN PERMEABILITY TO ALLOW AEROBIC SPOILAGE ORGANISMS TO GROW AND SPOIL THE PRODUCT BEFORE TOXIN IS PRODUCED BY CLOSTRIDIUM BOTULINUM IN FRESH ATMOSPHERES
ORTEGA, YNES ROSA			
UNIVERSITY OF WISCONSIN	5	31,583	DESIGN TO DISSEMINATION: DEVELOPMENT OF MATERIALS & REPOSITORY FOR INTEGRATIVE FOOD SAFEY EDUCATION
ZHANG, GUODONG			
CONAGRA FOODS INC	25	245,000	THERMAL INACTIVATION OF SALMONELLA IN PEANUT BUTTER
FRESH EXPRESS INC	20	246,976	SUBSURFACE CONTAMINATION AND INTERNALIZATION OF ESCHERICHIA COLI 0157: IN PRE-HARVEST LETTUCE
ZHAO, TONG			
UOFGA RESEARCH FOUNDATION INC	100	0	ROYALTY DISTRIBUTION - INVENTORS SHARE
CROP & SOIL SCIENCES COASTAL			
BRANCH, WILLIAM D			
UOFGA RESEARCH FOUNDATION INC	100	35,000	ENHANCEMENT OF THE GEORGIA PEANUT BREEDING PROGRAM
UOFGA RESEARCH FOUNDATION INC	100	,	VARIOUS INCOME
CHEE, PENG WAH			
COTTON INCORPORATED	100	3,000	UGA - REGIONAL/SHUTTLE BREEDING TO DEVELOPMENT HIGHER YIELDING, IMPROVE FIBER QUALITY AND MORE DROUGHT TOLERANT GERMPLASM
COTTON INCORPORATED	100	30,000	SHUTTLE BREEDING TO DEVELOPMENT HIGHER YIELDING, IMPROVED FIBER QUALITAND MORE DROUGHT TOLERANT GERMPLASM
COTTON INCORPORATED	100	60,000	DEVELOPMENT OF DIAGNOSTIC MARKERS FOR ROOT-KNOT NEMATODE RESISTANT GENES IN COTTON; A VALUABLE TOOL FOR BREEDING NEMATODE RESISTANCE CULTIVARS
GA COMMODITY COMM COTTON	100	39,294	BREEDING GEORGIA ADAPTED COTTON GERMPLASM AND CULTIVARS WITH EMPHASON ROOT-KNOT NEMATODE RESISTANCE
HIGHER EDUCATION COMM PAKISTAN	100	20,500	POST DOCTORAL FELLOWSHIP FOR DR. NAEEM IQBAL
MONSANTO	100	19,028	2007 PROTOCOL FOR REPLICATED COTTON VARIETY TESTING
MONSANTO	100	1,612	2007 PROTOCOL FOR REPLICATED COTTON VARIETY TESTING
UOFGA RESEARCH FOUNDATION INC	100	43,400	GEORGIA SEED DEVELOPMENT CORP
COY, ANTON E			
GA COMMODITY COMM FOR CORN	50	14,000	DEVELOPING AND TESTING CORN HYBRIDS ADAPTED TO GEORGIA WHICH HAVE A REDUCED SUSCEPTIBILITY TO AFLATOXIN

Department/Investigator/Sponsor	% Credit OSP	Total Amount	Title
DONG, WEIBO			
GA COMMODITY COMM PEANUTS	50	5,000	INTERACTIONS OF ROOT-KNOT NEMATODE AND CYLINDROCLADIUM BLACK ROT ON RUNNER PEANUT, AND IMPROVED METHODS OF GERMPLASM SCREENING
GREY, TIMOTHY LANE			
GA COMMODITY COMM PEANUTS	50	6,000	PEANUT RESPONSE AND POTENTIAL CARRYOVER AFFECTS OF LATE SEASON POST APPLICATIONS OF STRONGARM
GA COMMODITY COMM PEANUTS	67	8,000	PEANUT RESPONSE TO LATE-SEASON GLYPHOSATE APPLICATIONS
GA DEPT OF AGRICULTURE	100	,	EVALUATION OF HERBICIDE CONTROL METHODS FOR TROPICAL SODA APPLE IN GEORGIA PASTURE AND PINE TREE FOREST
US DEPARTMENT OF AGRICULTURE	10	565,245	ASSISTING VEGETABLE GROWERS IN THE ADOPTION OF METHYL BROMIDE ALTERNATIVES FOR WEEDS, DISEASES AND NEMATODES
VARIOUS-INCOME	100	2,000	TO STUDY PEANUT QUALITY CONDUCTED BY DR. CRAIG S. KVIEN
HANNA, WAYNE W			
UOFGA RESEARCH FOUNDATION INC	100	1,459	UGARF - ROYALTY RESEARCH HANNA
UOFGA RESEARCH FOUNDATION INC	100	87,690	UGARF - ROYALTY RESEARCH HANNA
UOFGA RESEARCH FOUNDATION INC	100	1,090	UGARF - ROYALTY RESEARCH HANNA
UOFGA RESEARCH FOUNDATION INC	100	20,153	UGARF - ROYALTY RESEARCH HANNA
UOFGA RESEARCH FOUNDATION INC	100	17,797	DEVELOPMENT OF SUPERIOR ORNAMENTAL GRASSES
UOFGA RESEARCH FOUNDATION INC	100	43,453	DEVELOPMENT OF SUPERIOR CENTIPEDEGRASS CULTIVARS
UOFGA RESEARCH FOUNDATION INC	100	18,797	DEVELOPMENT OF SUPERIOR TURF BERMUDAGRASS CULTIVAR
VARIOUS-INCOME	100	3,500	TO SPLIT FUNDS BELONGING TO HANNA FROM THE RF328-284 ACCOUNT. WILL BE US FOR TURF RESEARCH.
VARIOUS-INCOME	100	2,500	TO SPLIT FUNDS BELONGING TO HANNA FROM THE RF328-284 ACCOUNT. WILL BE US FOR TURF RESEARCH.
VARIOUS-INCOME	100	2,500	TO SPLIT FUNDS BELONGING TO HANNA FROM THE RF328-284 ACCOUNT. WILL BE US FOR TURF RESEARCH.
VARIOUS-INCOME	100	2,500	TO SPLIT FUNDS BELONGING TO HANNA FROM THE RF328-284 ACCOUNT. WILL BE US FOR TURF RESEARCH.
VARIOUS-INCOME	100	5,000	TO SPLIT FUNDS BELONGING TO HANNA FROM THE RF328-284 ACCOUNT. WILL BE US FOR TURF RESEARCH.
VARIOUS-INCOME	100	1,000	TO SPLIT FUNDS BELONGING TO HANNA FROM THE RF328-284 ACCOUNT. WILL BE US FOR TURF RESEARCH.
HOOK, JAMES E			
ALBANY STATE UNIVERSITY	50	316,122	AGRICULTURAL WATER CONSERVATION GIS MAPPING PROJECT FOR GEORGIA SOIL AWATER CONSERVATION COMMISSION
US DEPARTMENT OF AGRICULTURE	100	7,500	STRIP-TILLAGE WITH RYE COVER FOR CORN: OVERCOMING TRADITIONAL PRODUCTION AND WEATHER LIMITATIONS IN COASTAL PLAIN SOIL
KVIEN, CRAIG K			
GA COMMODITY COMM PEANUTS	10	6,000	SMART LINKAGE OF PRECISION IRRIGATION CONTROL WITH REAL-TIME SOIL DATA
GA COMMODITY COMM PEANUTS	100	7,500	EVALUATION OF PEANUT GERMPLASM FOR SUITABILITY TO SERVE AS FEEDSTOCK F BIODIESEL
GA COMMODITY COMM PEANUTS	25	13,500	IDENTIFICATION AND CHARACTERIZATION OF MOLECULAR MARKERS ASSOCIATED WITH RESISTANCE TO TSWV AND LEAF SPOTS IN PEANUTS
GA COMMODITY COMM PEANUTS	100	5,000	IMPROVING FARM EFFICIENCIES THROUGH INTERNET TECHNOLOGIES
US DEPARTMENT OF AGRICULTURE	50	456,566	WATER USE EFFICIENCY AND WATER QUALITY ENHANCEMENTS
US DEPT OF HOUSING & URBAN DEV	100	,	SUPPORTING SOUTHWEST GEORGIA'S VALUE-ADDED PRODUCT DEVELOPMENT B-04-
		,	GA-0186
VARIOUS-NON-CORP GIFTS	100	5,000	VARIOUS INCOME
VARIOUS-NON-CORP GIFTS	100	10,000	VARIOUS INCOME
MACRAE, ANDREW WAYNE			
COTTON FDN/NATL COTTON COUNCIL	33	18,000	MANAGING GLYPHOSATE-RESISTANT PALMER AMARANTH IN GEORGIA COTTON
COCNOCITE I VIN M			
SOSNOSKIE, LYNN M			

e/Department/Investigator/Sponsor	% Credit OSP	Total Amount	Title
DOUBLE WENT DOORD			
BOERMA, HENRY ROGER UOFGA RESEARCH FOUNDATION INC	100	55,000	MOLECULAR BREEDING FOR HIGH VALUE AND SUPERIOR PEST RESISTANT SOYBEAN CULTIVARS
UOFGA RESEARCH FOUNDATION INC	100	3,785	VARIOUS INCOME
UOFGA RESEARCH FOUNDATION INC	100	25,836	VARIOUS INCOME
UOFGA RESEARCH FOUNDATION INC	100	304	VARIOUS INCOME
DEVOS, KATRIEN MARTHA			
KANSAS STATE UNIVERSITY	100	89,411	IWGSC: A PHYSICAL MAP AND SAMPLE SEQUENCING OF THE HOMOELOGOUS GROUP-3 CHROMOSOMES OF WHEAT
MCKNIGHT FOUNDATION	100	982	INTEREST INCOME ACCOUNT FOR 2521RC284468 MUST REFUND TO SPONSOR @ END
MCKNIGHT FOUNDATION	100	232	INTEREST INCOME ACCOUNT FOR 2521RC284468 MUST REFUND TO SPONSOR @ END
MCKNIGHT FOUNDATION	100	665	INTEREST INCOME ACCOUNT FOR 2521RC284468 MUST REFUND TO SPONSOR @ END
MCKNIGHT FOUNDATION	100	545	INTEREST INCOME ACCOUNT FOR 2521RC284468 MUST REFUND TO SPONSOR @ END
NATIONAL SCIENCE FOUNDATION	40	494,548	CHARACTERIZING THE WHEAT GENOME BY RANDOM SAMPLE SEQUENCING
NATIONAL SCIENCE FOUNDATION	100	888,819	GAINING INSIGHT INTO THE ORGANIZATION AND EVOLUTION OF GENOMES THROUGH WHEAT-BRACHYPODIUM RICE COMPARATIVE ANALYSES
ROCKEFELLER FOUNDATION THE	100	10,000	TRAVEL FUNDS TO ENABLE DEVELOPING COUNTRY SCIENTISTS TO ATTEND THE PLANAND ANIMAL GENOME XV MEETING
UNIVERSITY OF TENNESSEE	100	66,999	SGER: THE DEVELOPMENT OF AN IN PLANTA TRANSFORMATION TECHONOLOGY TO FACILITATE FUNCTIONAL GENOMICS IN WHEAT
HASSAN, SAYED M			
US ENVIRONMENTAL PROTECTN AGCY	10	695,620	FATE OF HORMONES IN WASTE FROM CONFINED BROILER FEEDING OPERATIONS
KARNOK, KEITH J			
VARIOUS-INCOME	100	8,225	WETTING AGENT STUDY
VARIOUS-INCOME	100	6,000	WETTING AGENT STUDY
VARIOUS-INCOME	100	21,825	WETTING AGENT STUDY
VARIOUS-INCOME	100	3,365	WETTING AGENT STUDY
LAFAYETTE, PETER R			
UNITED SOYBEAN BOARD	50	339,114	CENTER FOR SOYBEAN TISSUE CULTURE AND GENETIC
PATERSON, ANDREW H			
INTNATL CONS SUGARCANE BIO-INT	100	10,000	PROJECT NO. 17 FOR THE INTEGRATION OF SUGARCANE RLPS, ESTS AND BACS INTO A 'GENE MAP', PRIORITIZING GENOMIC REGIONS OF ECONOMIC INTEREST
INTNATL CONS SUGARCANE BIO-INT INTNATL CONS SUGARCANE BIO-INT	100	ŕ	PROJECT NO. 17 FOR THE INTEGRATION OF SUGARCANE RLPS, ESTS AND BACS INTO A 'GENE MAP', PRIORITIZING GENOMIC REGIONS OF ECONOMIC INTEREST PROJECT NO. 17 FOR THE INTEGRATION OF SUGARCANE RLPS, ESTS AND BACS INTO A 'GENE MAP', PRIORITIZING GENOMIC REGIONS OF ECONOMIC INTEREST
		1,333	'GENE MAP', PRIORITIZING GENOMIC REGIONS OF ECONOMIC INTEREST PROJECT NO. 17 FOR THE INTEGRATION OF SUGARCANE RLPS, ESTS AND BACS INTO A
INTNATL CONS SUGARCANE BIO-INT	100	1,333 2,498	'GENE MAP', PRIORITIZING GENOMIC REGIONS OF ECONOMIC INTEREST PROJECT NO. 17 FOR THE INTEGRATION OF SUGARCANE RLPS, ESTS AND BACS INTO A 'GENE MAP', PRIORITIZING GENOMIC REGIONS OF ECONOMIC INTEREST PROJECT NO. 17 FOR THE INTEGRATION OF SUGARCANE RLPS, ESTS AND BACS INTO A 'GENE MAP', PRIORITIZING GENOMIC REGIONS OF ECONOMIC INTEREST PROJECT NO. 17 FOR THE INTEGRATION OF SUGARCANE RLPS, ESTS AND BACS INTO A
INTNATL CONS SUGARCANE BIO-INT INTNATL CONS SUGARCANE BIO-INT	100	1,333 2,498 10,000	'GENE MAP', PRIORITIZING GENOMIC REGIONS OF ECONOMIC INTEREST PROJECT NO. 17 FOR THE INTEGRATION OF SUGARCANE RLPS, ESTS AND BACS INTO A 'GENE MAP', PRIORITIZING GENOMIC REGIONS OF ECONOMIC INTEREST PROJECT NO. 17 FOR THE INTEGRATION OF SUGARCANE RLPS, ESTS AND BACS INTO A 'GENE MAP', PRIORITIZING GENOMIC REGIONS OF ECONOMIC INTEREST PROJECT NO. 17 FOR THE INTEGRATION OF SUGARCANE RLPS, ESTS AND BACS INTO A 'GENE MAP', PRIORITIZING GENOMIC REGIONS OF ECONOMIC INTEREST PROJECT NO. 17 FOR THE INTEGRATION OF SUGARCANE RLPS, ESTS AND BACS INTO A
INTNATL CONS SUGARCANE BIO-INT INTNATL CONS SUGARCANE BIO-INT INTNATL CONS SUGARCANE BIO-INT INTNATL CONS SUGARCANE BIO-INT	100 100 100	1,333 2,498 10,000 2,000	'GENE MAP', PRIORITIZING GENOMIC REGIONS OF ECONOMIC INTEREST PROJECT NO. 17 FOR THE INTEGRATION OF SUGARCANE RLPS, ESTS AND BACS INTO A 'GENE MAP', PRIORITIZING GENOMIC REGIONS OF ECONOMIC INTEREST PROJECT NO. 17 FOR THE INTEGRATION OF SUGARCANE RLPS, ESTS AND BACS INTO A 'GENE MAP', PRIORITIZING GENOMIC REGIONS OF ECONOMIC INTEREST PROJECT NO. 17 FOR THE INTEGRATION OF SUGARCANE RLPS, ESTS AND BACS INTO A 'GENE MAP', PRIORITIZING GENOMIC REGIONS OF ECONOMIC INTEREST PROJECT NO. 17 FOR THE INTEGRATION OF SUGARCANE RLPS, ESTS AND BACS INTO A 'GENE MAP', PRIORITIZING GENOMIC REGIONS OF ECONOMIC INTEREST
INTNATL CONS SUGARCANE BIO-INT INTNATL CONS SUGARCANE BIO-INT INTNATL CONS SUGARCANE BIO-INT	100 100 100	1,333 2,498 10,000 2,000	'GENE MAP', PRIORITIZING GENOMIC REGIONS OF ECONOMIC INTEREST PROJECT NO. 17 FOR THE INTEGRATION OF SUGARCANE RLPS, ESTS AND BACS INTO A 'GENE MAP', PRIORITIZING GENOMIC REGIONS OF ECONOMIC INTEREST PROJECT NO. 17 FOR THE INTEGRATION OF SUGARCANE RLPS, ESTS AND BACS INTO A 'GENE MAP', PRIORITIZING GENOMIC REGIONS OF ECONOMIC INTEREST PROJECT NO. 17 FOR THE INTEGRATION OF SUGARCANE RLPS, ESTS AND BACS INTO A 'GENE MAP', PRIORITIZING GENOMIC REGIONS OF ECONOMIC INTEREST PROJECT NO. 17 FOR THE INTEGRATION OF SUGARCANE RLPS, ESTS AND BACS INTO A 'GENE MAP', PRIORITIZING GENOMIC REGIONS OF ECONOMIC INTEREST
INTNATL CONS SUGARCANE BIO-INT INTNATL CONS SUGARCANE BIO-INT INTNATL CONS SUGARCANE BIO-INT INTNATL CONS SUGARCANE BIO-INT	100 100 100	1,333 2,498 10,000 2,000 2,487	'GENE MAP', PRIORITIZING GENOMIC REGIONS OF ECONOMIC INTEREST PROJECT NO. 17 FOR THE INTEGRATION OF SUGARCANE RLPS, ESTS AND BACS INTO A 'GENE MAP', PRIORITIZING GENOMIC REGIONS OF ECONOMIC INTEREST PROJECT NO. 17 FOR THE INTEGRATION OF SUGARCANE RLPS, ESTS AND BACS INTO A 'GENE MAP', PRIORITIZING GENOMIC REGIONS OF ECONOMIC INTEREST PROJECT NO. 17 FOR THE INTEGRATION OF SUGARCANE RLPS, ESTS AND BACS INTO A 'GENE MAP', PRIORITIZING GENOMIC REGIONS OF ECONOMIC INTEREST PROJECT NO. 17 FOR THE INTEGRATION OF SUGARCANE RLPS, ESTS AND BACS INTO A 'GENE MAP', PRIORITIZING GENOMIC REGIONS OF ECONOMIC INTEREST PROJECT NO. 17 FOR THE INTEGRATION OF SUGARCANE RLPS, ESTS AND BACS INTO A
INTNATL CONS SUGARCANE BIO-INT	100 100 100 100	1,333 2,498 10,000 2,000 2,487 197,384	'GENE MAP', PRIORITIZING GENOMIC REGIONS OF ECONOMIC INTEREST PROJECT NO. 17 FOR THE INTEGRATION OF SUGARCANE RLPS, ESTS AND BACS INTO A 'GENE MAP', PRIORITIZING GENOMIC REGIONS OF ECONOMIC INTEREST PROJECT NO. 17 FOR THE INTEGRATION OF SUGARCANE RLPS, ESTS AND BACS INTO A 'GENE MAP', PRIORITIZING GENOMIC REGIONS OF ECONOMIC INTEREST PROJECT NO. 17 FOR THE INTEGRATION OF SUGARCANE RLPS, ESTS AND BACS INTO A 'GENE MAP', PRIORITIZING GENOMIC REGIONS OF ECONOMIC INTEREST PROJECT NO. 17 FOR THE INTEGRATION OF SUGARCANE RLPS, ESTS AND BACS INTO A 'GENE MAP', PRIORITIZING GENOMIC REGIONS OF ECONOMIC INTEREST PROJECT NO. 17 FOR THE INTEGRATION OF SUGARCANE RLPS, ESTS AND BACS INTO A 'GENE MAP', PRIORITIZING GENOMIC REGIONS OF ECONOMIC INTEREST
INTNATL CONS SUGARCANE BIO-INT IOWA STATE UNIVERSITY	100 100 100 100 100	1,333 2,498 10,000 2,000 2,487 197,384 134,498	'GENE MAP', PRIORITIZING GENOMIC REGIONS OF ECONOMIC INTEREST PROJECT NO. 17 FOR THE INTEGRATION OF SUGARCANE RLPS, ESTS AND BACS INTO A 'GENE MAP', PRIORITIZING GENOMIC REGIONS OF ECONOMIC INTEREST PROJECT NO. 17 FOR THE INTEGRATION OF SUGARCANE RLPS, ESTS AND BACS INTO A 'GENE MAP', PRIORITIZING GENOMIC REGIONS OF ECONOMIC INTEREST PROJECT NO. 17 FOR THE INTEGRATION OF SUGARCANE RLPS, ESTS AND BACS INTO A 'GENE MAP', PRIORITIZING GENOMIC REGIONS OF ECONOMIC INTEREST PROJECT NO. 17 FOR THE INTEGRATION OF SUGARCANE RLPS, ESTS AND BACS INTO A 'GENE MAP', PRIORITIZING GENOMIC REGIONS OF ECONOMIC INTEREST PROJECT NO. 17 FOR THE INTEGRATION OF SUGARCANE RLPS, ESTS AND BACS INTO A 'GENE MAP', PRIORITIZING GENOMIC REGIONS OF ECONOMIC INTEREST GENOME EVOLUTION IN DIPLOID AN POLYPLOID COTTON

	% Credit	Total	
ollege/Department/Investigator/Sponsor	OSP	Amount	Title
VENCILL, WILLIAM K			
VARIOUS-INCOME	100	6 000	VARIOUS INCOME
VARIOUS-INCOME	100		VARIOUS INCOME
CROP & SOIL SCIENCES GEORGIA			
CARROW, ROBERT N			
TORO COMPANY	100	46,168	SENSOR-BASED TECHNOLOGY FOR TURGRASS SYSTEMS
UOFGA RESEARCH FOUNDATION INC	100	9,000	DEVELOPMENT OF VEGETATIVE AND SEEDED CULTIVARS OF SEASHORE PASPALUM
VARIOUS-INCOME	100	4,000	VARIOUS INCOME
CHEN, ZHENBANG			
UNIV OF CALIFORNIA/DAVIS	30	59,000	WHEAT APPLIED GENOMICS
UOFGA RESEARCH FOUNDATION INC	100	11,000	DEVELOPMENT OF VEGETATIVE AND SEEDED CULTIVARS OF SEASHORE PASPALUM
US DEPARTMENT OF AGRICULTURE	30	32,257	ENHANCEMENT OF SCAB RESISTANT WHEAT CULTIVARS ADAPTED TO THE SOUTHEAST
VARIOUS-INCOME	100	50,000	VARIOUS INCOME
DAY, JAMES LADON			
GA COMMODITY COMM FOR CORN	50	14,000	DEVELOPING AND TESTING CORN HYBRIDS ADAPTED TO GEORGIA WHICH HAVE A REDUCED SUSCEPTIBILITY TO AFLATOXIN
MONSANTO	100	12,000	2007 REPLICATED COTTON VARIETY TESTING
VARIOUS-INCOME	100	4,000	FUNDS TO BE USED FOR THE STATE WIDE VARIETY TESTING PROGRAM
VARIOUS-INCOME	100	15,841	VARIOUS PROJECT GIFTS
HONG, JINKYU			
GA COMMODITY COMM PEANUTS	25	15,000	DETERMINATION OF CO2 NOCTURNAL RESPIRATION AND MICROCLIMATIC PARAMETERS FOR USE IN AN EARLY WARNING DETECTION OF ENVIRONMENTAL STRESS IN PEANUTS
JOHNSON, JERRY W			
UNIV OF CALIFORNIA/DAVIS	70	59,000	WHEAT APPLIED GENOMICS
UOFGA RESEARCH FOUNDATION INC	100	46,356	EXPEDITE THE GENE INTROGRESSION IN WINTER WHEAT GENETIC SOURCES FOR VALUE-ADDED TRAITS IN SMALL GRAINS
UOFGA RESEARCH FOUNDATION INC	100	13,800	EXPEDITE THE GENE INTROGRESSION IN WINTER WHEAT GENETIC SOURCES FOR VALUE-ADDED TRAITS IN SMALL GRAINS
UOFGA RESEARCH FOUNDATION INC	100	1,430	ROYALTY RSCH JOHNSON
UOFGA RESEARCH FOUNDATION INC	100	56	ROYALTY RSCH JOHNSON
UOFGA RESEARCH FOUNDATION INC	100	1,719	ROYALTY RSCH JOHNSON
US DEPARTMENT OF AGRICULTURE	70	32,257	ENHANCEMENT OF SCAB RESISTANT WHEAT CULTIVARS ADAPTED TO THE SOUTHEAST
VARIOUS-INCOME	100	5,000	VARIOUS INCOME
VARIOUS-INCOME	100	,	VARIOUS JOHNSON
LECLERC, MONIQUE Y			
GA COMMODITY COMM PEANUTS	40	15,000	DETERMINATION OF CO2 NOCTURNAL RESPIRATION AND MICROCLIMATIC PARAMETERS FOR USE IN AN EARLY WARNING DETECTION OF ENVIRONMENTAL STRESS IN PEANUTS
US DEPARTMENT OF ENERGY	100	299,882	A NEW CARBON FLUX SUPER SITE: INNOVATIVE METHODS OF ATMOSPHERE- TERRESTRIAL CARBON EXCHANGE MEASUREMENTS AND MODELING
RAYMER, PAUL L			
UOFGA RESEARCH FOUNDATION INC	100	112	UGARF-ROYALTY RESEARCH DUNCAN
UOFGA RESEARCH FOUNDATION INC	100		DEVELOPMENT OF VEGETATIVE AND SEEDED CULTIVARS OF SEASHORE PASPALUM
ZHANG, GENGSHENG			
GA COMMODITY COMM PEANUTS	25	15,000	DETERMINATION OF CO2 NOCTURNAL RESPIRATION AND MICROCLIMATIC PARAMETERS FOR USE IN AN EARLY WARNING DETECTION OF ENVIRONMENTAL STRESS IN PEANUTS

CTR APPLIED GEN TECH - COLLEGE

College/Department/Investigator/Sponsor	% Credit OSP	Total Amount	Title
BOERMA, HENRY ROGER UNIVERSITY OF ILLINOIS	100	154.464	IDENTIFICATION AND UTILIZATION OF RESISTANCE TO SOYBEAN RUST
UNIVERSITI OF IEEEVOIS	100	134,404	DENTIFICATION AND CHEEZATION OF RESISTANCE TO SOTBEAN ROST
BOUTON, JOSEPH H			
UOFGA RESEARCH FOUNDATION INC	100		VARIOUS INCOME
UOFGA RESEARCH FOUNDATION INC	100	,	VARIOUS INCOME
UOFGA RESEARCH FOUNDATION INC	100	1,597	VARIOUS INCOME
BOWERS, JOHN EDWARD			
UNIVERSITY OF CALIFORNIA	33	134,498	SEQUENCE OF THE MAIZE GENOME
BRUMMER, EDWARD CHARLES			
UOFGA RESEARCH FOUNDATION INC	100	49,500	BREEDING AND EVALUATION OF THREE FORAGE GRASS SPECIES
ZNADD CEEVEN I			
KNAPP, STEVEN J INDIANA UNIVERSITY	100	300 525	COMPARATIVE GEONOMICS OF THE COMPOSITAE
UOFGA FOUNDATION	100	,	UGA FOUNDATION CROP GENOMICS ENDOWMENT 40R8430 7184300
UOFGA RESEARCH FOUNDATION INC	100	,	GEORGIA SEED DEVELOPMENT RESEARCH
		,	
ENTOMOLOGY RESEARCH COASTAL			
DUTCHER, JAMES D			
GA COMMODITY COMM FOR PECANS	80	8,800	PECAN WEEVIL ATTRACTANTS, ADJUSTING SPRAY VOLUME, ADDING SPRAY ADJUVANTS AND ENHANCEMENTS OF MULTI COLORED ASIAN LADYBEETLE IN THE
			PECAN ORCHARD
VARIOUS-INCOME	100	6,500	FLORIDA FOOD USE PROJECT
VARIOUS-INCOME	100	6,000	FLORIDA FOOD USE PROJECT
VARIOUS-INCOME	100	6,000	FLORIDA FOOD USE PROJECT
VARIOUS-INCOME	100		FLORIDA FOOD USE PROJECT
VARIOUS-INCOME	100	6,500	FLORIDA FOOD USE PROJECT
VARIOUS-INCOME	100	3,000	FLORIDA FOOD USE PROJECT
MCDHEDGON BODERTM			
MCPHERSON, ROBERT M	100	£ 100	ADVANCED COVDEAN CODEENING FOR CTINIZ DUC DECICTANCE
GA COMMODITY COMM SOYBEANS	100	,	ADVANCED SOYBEAN SCREENING FOR STINK BUG RESISTANCE
GA COMMODITY COMM TOBACCO	100	7,500	IMPACT OF THRIPS VECTOR MANAGEMENT ON THE INCIDENCE OF TOMATO SPOTTED WILT VIRUS
MONSANTO	100	15,625	2007 US BT/RR2 SOYBEAN FIELD EFFICACY TRIAL IN A MCV AND MCVII
NORTH CAROLINA STATE UNIV	10	221,525	PREDICTING AND MANAGING TOMATO SPOTTED WILT VIRUS (TSWV) IN TOBACCO
US DEPARTMENT OF AGRICULTURE	100	98,435	ACQUISITION OF GOODS AND SERVICES TASK ORDER #T6-6602-400
US DEPARTMENT OF AGRICULTURE	100	748	ACQUISITION OF GOODS AND SERVICES TASK ORDER T76602966
US DEPARTMENT OF AGRICULTURE	100	403	ACQUISITION OF GOODS AND SERVICES TASK ORDER T76602966
US DEPARTMENT OF AGRICULTURE	100	1,334	ACQUISITION OF GOODS AND SERVICES TASK ORDER T76602966
US DEPARTMENT OF AGRICULTURE	100	534	ACQUISITION OF GOODS AND SERVICES
US DEPARTMENT OF AGRICULTURE	100	4,185	ACQUISITION OF GOODS AND SERVICES
VARIOUS-INCOME	100	200	ENTOMOLOGY
VARIOUS-INCOME	100	6,000	VEGETABLE RESEARCH
VARIOUS-INCOME	100	5,000	RESEARCH ON SOYBEANS
VARIOUS-INCOME	100	5,000	RESEARCH ON SOYBEANS
VARIOUS-INCOME	100	6,000	RESEARCH ON SOYBEANS
VARIOUS-INCOME	100	10,500	RESEARCH ON SOYBEANS
DH EV DAVID C			
RILEY, DAVID G FRESH EXPRESS INC	5	246 076	SUBSURFACE CONTAMINATION AND INTERNALIZATION OF ESCHERICHIA COLI 0157:H
I RESII EAI RESS INC	3	240,770	IN PRE-HARVEST LETTUCE
NORTH CAROLINA STATE UNIV	10	221,525	PREDICTING AND MANAGING TOMATO SPOTTED WILT VIRUS (TSWV) IN TOBACCO
NORTH CAROLINA STATE UNIV	60	15,000	DEVELOPMENT OF A PMSP FOR TOMATO AND PEPPER IN GA AND SC IN PREPARATION
UNIVERSITY OF FLORIDA	100	10 000	FOR RAMP EVALUATION OF NEW INSECTICIDE FORMULATIONS, RATES AND APPLICATION TIMINO
C.W. E.G. I OF FEORIDA	100	10,000	IN VEGETABLE CROPS TO ASSESS THE IMPACT ON INSECTS AND CROP YIELD
VARIOUS-INCOME	100	21,000	VARIOUS INCOME

	% Credit	Total	
College/Department/Investigator/Sponsor	OSP	Amount	Title
VARIOUS-INCOME	100	25,700	VARIOUS INCOME
VARIOUS-INCOME	100	11,000	VARIOUS INCOME
VARIOUS-INCOME	100	9,000	VARIOUS INCOME
VARIOUS-INCOME	100	6,500	VARIOUS INCOME
VARIOUS-INCOME	100	3,000	VARIOUS INCOME
WASHINGTON STATE UNIVERSITY	100	12,319	INTEGRATED MANAGEMENT OF THRIPS-BORNE TOSPOVIRUSES IN VEGETABLE CROPPING SYSTEMS IN SOUTH ASIA AND MEKONG REGION
RUBERSON, JOHN R			
GA COMMODITY COMM COTTON	100	15,500	IMPORTANCE OF NATURAL ENEMIES FOR STINK BUG CONTROL
GA COMMODITY COMM COTTON	70	22,000	INSECTICIDE-RESISTANCE MONITORING OF HELIOTHINES IN COTTON
VARIOUS-INCOME	100	2,000	VARIOUS INCOME
VARIOUS-INCOME	100	8,000	VARIOUS INCOME
VIRGINIA POLYTECHNIC INSTITUTE	20	-4,367	INTEGRATING NO-TILLAGE WITH FARMSCAPING AND CROP ROTATIONS TO IMPROVE PEST MANAGEMENT AND SOIL QUALITY IN ORGANIC VEGETABLE PRODUCTION
SHEPPARD, DAVID C			
IDAHO STATE UNIVERSITY	100	4 000	BLACK SOLDIER FLY LARVAE AS A TOOL FOR MANAGING ANIMAL WASTE AND
IDANIO STATE CIVIVERSITT	100	4,000	PROVIDING A FOOD SOURCE FOR THE AQUACULTURE INDUSTRY
VARIOUS-INCOME	100	4,780	ENTOMOLOGY
TODD, JAMES W			
GA COMMODITY COMM PEANUTS	100	5,000	MINING WILD SPECIES TO IMPROVE RESISTANCE IN SOUTHEAST RUNNER PEANUT
GA COMMODITY COMM PEANUTS	100	17,000	REGNERATION AND INCREASE OF F1 PLANTS FROM CROSSES AND IDENTIFICATION/EVALUATION OF NEW SOURCES OF IMMUNITY FOR TSWV AND
GA COMMODITY COMM PEANUTS	100	52,000	RESISTANCE TO DISEASE/PESTS IN ARACHIS HYPOGAEA VARIETIES DEVELOPMENT AND CHARACTERIZATION OF CANDIDATE MULTIPLE PEST RESISTANT PEANUT BREEDING LINES FOR TRADITIONAL FOOD USES AND NON-TRADITIONAL INDUSTRIAL USES
TOEWS, MICHAEL D			
GA COMMODITY COMM COTTON	100	17,500	OPTIMIZATION OF SAMPLING METHODS FOR STINK BUGS
VARIOUS-INCOME	100	,	VARIOUS RESEARCH GIFTS TO SUPPORT DR MICHAEL TOEWS PROJECTS
ENTOMOLOGY RESEARCH COLLEGE			
ADANG, MICHAEL J			
OHIO STATE RESEARCH FDN	100	150,630	FUNCTIONAL DOMAINS OF BACILLUS THURINGIENSIS ENDOTOXINS: IDENTIFICATION O SITES ON MANDUCA SEXTA AMINOPEPTIDASE THAT INTERACT WITH CRYIA TOXINS
BERISFORD, CHARLES W			
GA DEPT OF NATURAL RESOURCES	100	117,500	A LABORATORY FOR PRODUCTION OF PREDATORS FOR THE HEMLOCK WOOLLY ADELGID
USDA FOREST SERVICE	100	60,000	ESTABLISMENT OF A LABORATORY AND FIELD INSECTARIES FOR REARING PREDATORS OF THE HEMLOCK WOOLLY ADELGID
CHEN, JIANG			
UOFGA RESEARCH FOUNDATION INC	100	42	TO DISBURSE FUNDS THAT WERE EARNED FROM ROYALTIES TO THE INVENTORS RESEARCH PROGRAM.
UOFGA RESEARCH FOUNDATION INC	100	25	TO DISBURSE FUNDS THAT WERE EARNED FROM ROYALTIES TO THE INVENTORS RESEARCH PROGRAM.
CLARK, KEVIN D			
NATIONAL INSTITUTES OF HEALTH	10	211,680	ENDOCRINOLOGY OF MOSQUITO REPRODUCTION (2521-RC293244
NATIONAL INSTITUTES OF HEALTH	10	52,920	ENDOCRINOLOGY OF MOSQUITO REPRODUCTION (2521-RC293244
FORSCHLER, BRIAN T			
GA DEPT OF AGRICULTURE	100	90,000	URBAN PEST CONTROL RESEARCH PROGRAM
VARIOUS-INCOME	100	500	VARIOUS RESEARCH FORSCHLER
VARIOUS-INCOME	100	12,333	VARIOUS RESEARCH FORSCHLER
VARIOUS-INCOME	100	114,500	VARIOUS RESEARCH FORSCHLER

ge/Department/Investigator/Sponsor	% Credit OSP	Total Amount	Title
gerzepai aneno investigatori oponioti	031	Anoull	THE
VARIOUS-INCOME	100	1,500	VARIOUS RESEARCH FORSCHLER
VARIOUS-INCOME	100	5,000	VARIOUS RESEARCH FORSCHLER
VARIOUS-INCOME	100	4,333	VARIOUS RESEARCH FORSCHLER
HUA, GANG			
UOFGA RESEARCH FOUNDATION INC	100	63	TO DISBURSE FUNDS THAT WERE EARNED FROM ROYALTIES TO THE INVENTORS RESEARCH PROGRAM
UOFGA RESEARCH FOUNDATION INC	100	38	TO DISBURSE FUNDS THAT WERE EARNED FROM ROYALTIES TO THE INVENTORS RESEARCH PROGRAM
JENKINS, TRACIE M			
VARIOUS-INCOME	100	9,500	VARIOUS RESEARCH GIFTS
VARIOUS-INCOME	100	2,000	VARIOUS RESEARCH GIFTS
VARIOUS-INCOME	100	8,925	VARIOUS RESEARCH GIFTS
JURAT FUENTES, JUAN LUIS			
UOFGA RESEARCH FOUNDATION INC	100	42	TO DISBURSE FUNDS THAT WERE EARNED FROM ROYALTIES TO THE INVENTORS RESEARCH PROGRAM.
MCHUGH, JOSEPH V			
BRIGHAM YOUNG UNIVERSITY	100	77,456	ATOL: COLLABORATIVE RESEARCH: ASSEMBLING THE BEETLE TREE OF LIFE
NOBLET, RAYMOND			
VARIOUS-INCOME	100	42,500	BLACK FLY-VECTOBAC INITIATIVE
VARIOUS-INCOME	100	8,000	BLACK FLY-VECTOBAC INITIATIVE
VARIOUS-INCOME	100	42,500	BLACK FLY-VECTOBAC INITIATIVE
OVERMYER, JAY PAUL			
UNIVERSITY OF SOUTH ALABAMA	100	30,360	A MULTIFACETED APPROACH FOR DETECTING_HUMAN INDUCED INSULTS IN THE WATERS OF THE MOBILE TENSAW DELTA AND MOBILE BAY
US DEPARTMENT OF AGRICULTURE	49	40,000	THE ROLE OF INSECT VECTOR TRANSMISSION IN THE PATHOGENESIS OF VESICULA STOMATITIS VIRUS
ENTOMOLOGY RESEARCH GEORGIA			
BRAMAN, SUSAN KRISTINE			
UNIVERSITY OF FLORIDA	100	4,500	MANAGEMENT OF JAPANESE BEETLES IN NURSERY PRODUCTION WITH NEW CHEMISTRY
UNIVERSITY OF FLORIDA	100	4,500	MANAGEMENT OF WHITE GRUBS IN NURSERY PRODUCTION WITH NEW CHEMISTRY
UOFGA RESEARCH FOUNDATION INC	100	7,000	DEVELOPMENT OF PEST RESISTANT CULTIVARS OF TURFGRASS
BUNTIN, GEORGE DAVID			
GA COMMODITY COMM FOR CORN	100	25,000	IDENTIFICATION OF KEY CONTROL TACTICS FOR STINK BUG DAMAGE AND MYCOT CONTAMINATIONS IN CORN PRODUCTION
MONSANTO	100	6,250	YIELDGARD VT PRO EUP-2007
UOFGA RESEARCH FOUNDATION INC	100		DEVELOPMENT OF HIGH YIELDING CULTIVARS OF WINTER WHEAT CONTAINING HESSIAN FLY RESISTANCE
UOFGA RESEARCH FOUNDATION INC	100	660	ROYALTY RSCH BUNTIN
UOFGA RESEARCH FOUNDATION INC	100		ROYALTY RSCH BUNTIN
GARDNER, WAYNE A			
VARIOUS-INCOME	100	45,500	INTEGRATED PEST MANAGEMENT
VARIOUS-INCOME	100	11,950	INTEGRATED PEST MANAGEMENT
VARIOUS-INCOME	100	· ·	INTEGRATED PEST MANAGEMENT
VARIOUS-INCOME	100		INTEGRATED PEST MANAGEMENT
VARIOUS-INCOME	100	· ·	INTEGRATED PEST MANAGEMENT
VARIOUS-INCOME	100	· ·	INTEGRATED PEST MANAGEMENT
VARIOUS-INCOME	100		INTEGRATED PEST MANAGEMENT
VARIOUS-INCOME VARIOUS-INCOME	100	· ·	INTEGRATED PEST MANAGEMENT INTEGRATED PEST MANAGEMENT
	100		INTEGRATED PEST MANAGEMENT INTEGRATED PEST MANAGEMENT
VARIOUS-INCOME VARIOUS-INCOME	100		INTEGRATED PEST MANAGEMENT INTEGRATED PEST MANAGEMENT

	% Credit	Total	
College/Department/Investigator/Sponsor	OSP	Amount	Title
OETTING, RONALD D			
UNIVERSITY OF FLORIDA	100	4,000	MANAGEMENT OF WHITEFLIES WITH NEW CHEMISTRY
UNIVERSITY OF FLORIDA	100	10,000	EFFICACY OF INSECTICIDES FOR THE MANAGMENT OF THE 'Q' STRAIN OF BEMISIA
			TABACI
FIELD RSCH SERVICES COASTAL			
SHIVER, ERWIN BRUCE			
US DEPARTMENT OF AGRICULTURE	100	21,252	ACQUISITION OF GOODS AND SERVICES
US DEPARTMENT OF AGRICULTURE	100	9,598	ACQUISITION OF GOODS AND SERVICES
US DEPARTMENT OF AGRICULTURE	100	19,195	ACQUISITION OF GOODS AND SERVICES
US DEPARTMENT OF AGRICULTURE	100	9,598	ACQUISITION OF GOODS AND SERVICES
US DEPARTMENT OF AGRICULTURE	100	57,585	ACQUISITION OF GOODS AND SERVICES
US DEPARTMENT OF AGRICULTURE	100	19,195	ACQUISITION OF GOODS AND SERVICES
US DEPARTMENT OF AGRICULTURE	100	-19,195	ACQUISITION OF GOODS AND SERVICES
FOOD SCI & TECHNOLOGY COLLEGE			
DOYLE, MICHAEL PATRICK			
VARIOUS-INCOME	100	49,000	VARIOUS INCOME
VARIOUS-INCOME	100	19,000	VARIOUS INCOME
VARIOUS-INCOME	100	1,000	VARIOUS INCOME
VARIOUS-INCOME	100	1,000	VARIOUS INCOME
VARIOUS-INCOME	100	25,000	VARIOUS INCOME
VARIOUS-INCOME	100	40,300	VARIOUS INCOME
VARIOUS-INCOME	100	26,000	VARIOUS INCOME
VARIOUS-INCOME	100	40,000	VARIOUS INCOME
VARIOUS-INCOME	100	20,000	VARIOUS INCOME
VARIOUS-INCOME	100	5,000	VARIOUS INCOME
VARIOUS-INCOME	100	30,000	VARIOUS INCOME
VARIOUS-INCOME	100	25,375	VARIOUS INCOME
VARIOUS-INCOME	100	7,000	VARIOUS INCOME
VARIOUS-INCOME	100	21,000	VARIOUS INCOME
EITENMILLER, RONALD R			
US DEPARTMENT OF AGRICULTURE	100	60,000	ANALYSIS OF SELECTED FOODS AND DIETARY SUPPLEMENTS FOR MOISTURE, FAT, FOLATE AND VITAMIN E COMPONENTS
FRANK, JOSEPH F			
VARIOUS-INCOME	100	21,400	VARIOUS INCOME
VARIOUS-INCOME	100	9,080	VARIOUS INCOME
VARIOUS-INCOME	100	9,000	VARIOUS INCOME
VARIOUS-INCOME	100	10,000	VARIOUS INCOME
TOLEDO, ROMEO T			
VARIOUS-INCOME	100	10,000	VARIOUS INCOME
VARIOUS-INCOME	100	20,000	VARIOUS INCOME
FOOD SCI & TECHNOLOGY-GEORGIA			
CHINNAN, MANJEET S			
MICHIGAN STATE UNIVERSITY	30	57,945	VALUE-ADDED COWPEA BASED FOOD PRODUCTS AND FOOD SECURITY IN WEST AFRICA
MICHIGAN STATE UNIVERSITY	30	85,868	VALUE-ADDED COWPEA BASED FOOD PRODUCTS AND FOOD SECURITY IN WEST AFRICA
SE PEANUT ASSOCIATION	40	55,000	ASSESSMENT OF THE ECONOMIC VIABILITY OF PEANUT BUTTER TART AND PEANUT FLOUR CRACKERS
US AGENCY FOR INATL DEVEL	4	2,070.000	THE PEANUT COLLABORATIVE SUPPORT RESEARCH PROGRAM
VARIOUS-INCOME	100		VARIOUS SUPPORT OF RESEARCH PROGRAMS AT THE GRIFFIN CAMPUS
VARIOUS-INCOME	100	,	VARIOUS SUPPORT OF RESEARCH PROGRAMS AT THE GRIFFIN CAMPUS
HUNG, YEN-CON			
GA COMMODITY COMM PEANUTS	100	2,000	HOT TOPICS ON PEANUTS
GA COMMODITY COMM SOYBEANS	40		DEVELOPING A USER FRIENDLY FIELD TESTING PROTOCOL FOR DETECTING
			LIPOXYGENASE IN SOYBEANS

	% Credit	Total	
ollege/Department/Investigator/Sponsor	OSP	Amount	Title
MICHIGAN STATE UNIVERSITY	30	57,945	VALUE-ADDED COWPEA BASED FOOD PRODUCTS AND FOOD SECURITY IN WEST AFRICA
MICHIGAN STATE UNIVERSITY	30	85,868	VALUE-ADDED COWPEA BASED FOOD PRODUCTS AND FOOD SECURITY IN WEST AFRICA
VARIOUS-INCOME	100	20,200	VARIOUS FOOD SCI GRIFFIN
MCWATTERS, SUSAN K			
SE PEANUT ASSOCIATION	35	55,000	ASSESSMENT OF THE ECONOMIC VIABILITY OF PEANUT BUTTER TART AND PEANUT FLOUR CRACKERS
PHILLIPS, ROBERT DIXON			
GA COMMODITY COMM SOYBEANS	60	2,500	DEVELOPING A USER FRIENDLY FIELD TESTING PROTOCOL FOR DETECTING LIPOXYGENASE IN SOYBEANS
MICHIGAN STATE UNIVERSITY	40	57,945	VALUE-ADDED COWPEA BASED FOOD PRODUCTS AND FOOD SECURITY IN WEST AFRICA
MICHIGAN STATE UNIVERSITY	40	85,868	VALUE-ADDED COWPEA BASED FOOD PRODUCTS AND FOOD SECURITY IN WEST AFRICA
US AGENCY FOR INATL DEVEL	2	2,070,000	THE PEANUT COLLABORATIVE SUPPORT RESEARCH PROGRAM
US DEPARTMENT OF AGRICULTURE	100	6,600	ANALYSIS OF PHENOLIC COMPOUNDS IN FOODS AND FOOD PRODUCTS
VARIOUS-INCOME	50	5,000	VARIOUS RESEARCH GIFTS
RESURRECCION, ANNA V A			
US AGENCY FOR INATL DEVEL	5	2,070,000	THE PEANUT COLLABORATIVE SUPPORT RESEARCH PROGRAM
US DEPARTMENT OF AGRICULTURE	100	267,698	MAXIMIZING FUNCTIONAL COMPOUNDS IN FOOD INGREDIENT FROM PEANUT KERNELS AND SKINS
GENERAL EXPENSE COASTAL			
BRIDGES, DAVID C			
US DEPARTMENT OF AGRICULTURE	100	-8,383	FY05 & FY06 RSA TASK ORDER
US DEPARTMENT OF AGRICULTURE	100	8,701	_RESEARCH SUPPORT PERSONNEL FY06
US DEPARTMENT OF AGRICULTURE	100	600	RESEARCH SUPPORT 2006 CONTINUING RESOLUTION #1
CHEE, PENG WAH			
GA COMMODITY COMM COTTON	100	39,294	BREEDING GEORGIA ADAPTED COTTON GERMPLASM AND CULTIVARS WITH EMPHASIS ON ROOT-KNOT NEMATODE RESISTANCE
GA COMMODITY COMM COTTON	100	14,500	DEVELOPMENT OF DIAGNOSTIC MARKERS FOR ROOT-KNOT NEMATODE RESISTANT GENES IN COTTON; A VALUABLE TOOL FOR BREEDING NEMATODE RESISTANCE CULTIVARS
GA COMMODITY COMM COTTON	100	39,800	DEVELOPMENT OF TRANSGENIC COTTON CULTIVARS ADAPTED TO GEORGIA ENVIRONMENTS
CROW, SUSAN R			
GA DEPT OF COMMUNITY AFFAIRS	100	-15,500	A PROPOSAL TO GENERATE LAND COVER CLASSIFICATION AND CHANGE STUDY FOR GEORGIA COASTAL COUNTIES
KVIEN, CRAIG K			
GA COMMODITY COMM COTTON	100	10,000	IMPROVING FARM EFFICIENCIES THROUGH INTERNET TECHNOLOGIES
LUO, MENG			
GA COMMODITY COMM FOR CORN	100	20,000	SUSTAINABLE DRY-LAND CORN PRODUCTION: GENE EXPRESSION ANALYSIS OF DEVELOPING EARS IN RESPONSE TO DROUGHT-TOLERANT CORN GERMPLASM

ege/Department/Investigator/Sponsor	% Credit OSP	Total Amount	Title
HORTICULTURE RESEARCH COASTAL			
CONNER, PATRICK JOHN			
GA COMMODITY COMM FOR PECANS	100	5,000	BREEDING NEW DISEASE RESISTANT PECAN CULTIVARS FOR GEORGIA
UOFGA RESEARCH FOUNDATION INC	100	13,500	GUMMY STEM RESISTANT PARENTAL LINES FOR DEVELOPING HYBRID WATERMELO
UOFGA RESEARCH FOUNDATION INC	100	19,000	DEVELOPMENT OF HIGH QUALITY SCAB RESISTANT PECAN CULTIVARS FOR USE IN TSE
DIAZ PEREZ, JUAN CARLOS			
VIRGINIA POLYTECHNIC INSTITUTE	45	-4,367	INTEGRATING NO-TILLAGE WITH FARMSCAPING AND CROP ROTATIONS TO IMPROVE PEST MANAGEMENT AND SOIL QUALITY IN ORGANIC VEGETABLE PRODUCTION
DIAZ-PEREZ, JUAN C			
VARIOUS-INCOME	100	1,949	VARIOUS RESEARCH JUAN CARLOS DIAZ-PEREZ
VARIOUS-INCOME	100	6,000	VARIOUS RESEARCH JUAN CARLOS DIAZ-PEREZ
OZIAS-AKINS, PEGGY			
CONSORTIUM FOR PLANT BIOTECH R	100	92,000	PEANUT ALLERGEN REDUCTION
GA COMMODITY COMM PEANUTS	100	8,000	DEVELOPMENT OF A TILLING RESOURCE FOR PEANUT
GA COMMODITY COMM PEANUTS	100	7,000	TILLING FOR A REDUCED ALLERGEN PEANUT
PEANUT FOUNDATION	100	15,000	TILLING FOR PEANUT MUTANTS WITH REDUCED ALLERGEN OR AFLATOXIN CONTEN
UOFGA RESEARCH FOUNDATION INC	100	35,000	CONBINING TSWW & NEMATODE RESISTANCE IN PEANUT LINES ADAPTED TO THE SI US
US DEPARTMENT OF AGRICULTURE	100	39,000	GENETICS ENGINEERING OF PEANUT FOR REDUCTION OF AFLATOXIN
PHATAK, SHARAD C			
RODALE INSTITUTE	10	10,600	TESTING, REFINING AND PROMOTING A ONE-PASS COVER CROP ROLLER/PLANTER
			SYSTEM THAT CAN REDUCE OR ELIMINATE HERBICIDE AND CHEMICALNO-TILL AC
VIRGINIA POLYTECHNIC INSTITUTE	35	-4,367	INTEGRATING NO-TILLAGE WITH FARMSCAPING AND CROP ROTATIONS TO IMPROVE PEST MANAGEMENT AND SOIL QUALITY IN ORGANIC VEGETABLE PRODUCTION
RUTER, JOHN M			
UOFGA RESEARCH FOUNDATION INC	100	30,000	UGARF GSDC ORNAMENTALS RUTER
VARIOUS-INCOME	100	,	VARIOUS - RUTER
HORTICULTURE RESEARCH COLLEGE			
ARMITAGE, ALLAN M			
VARIOUS-INCOME	100	6,588	VARIOUS INCOME
VARIOUS-INCOME	100	22,500	VARIOUS INCOME
VARIOUS-INCOME	100	4,560	VARIOUS INCOME
VARIOUS-INCOME	100		VARIOUS INCOME
VARIOUS-INCOME	100	800	VARIOUS INCOME
VARIOUS-INCOME	100	3,080	VARIOUS INCOME
VARIOUS-INCOME	100	2,920	VARIOUS INCOME
BAILEY, DOUGLAS A	100	2 200	LICA FOLINDATION MICHAEL DIDD PROFESSORSHIP (AN 1999 STARS)
UOFGA FOUNDATION	100	- ,	UGA FOUNDATION MICHAEL DIRR PROFESSORSHIP 40R1290 7112900
UOFGA FOUNDATION	100	,	UGA FOUNDATION MICHAEL DIRR PROFESSORSHIP 40R1290 7112900
UOFGA FOUNDATION UOFGA FOUNDATION	100 100	15,500	UGA FOUNDATION-MICHAEL DIRR PROFESSORSHIP 40R1290 7112900 UGA FOUNDATION-MICHAEL DIRR PROFESSORSHIP 40R1290 7112900
UOFGA FOUNDATION UOFGA FOUNDATION	100	5,000	UGA FOUNDATION-MICHAEL DIRR PROFESSORSHIP 40R1290 /112900 UGA FOUNDATION-MICHAEL DIRR PROFESSORSHIP 40R1290 7112900
VARIOUS-INCOME	100	,	VARIOUS - BAILEY
DIAZ-PEREZ, JUAN C			
RODALE INSTITUTE	90	10,600	TESTING, REFINING AND PROMOTING A ONE-PASS COVER CROP ROLLER/PLANTER SYSTEM THAT CAN REDUCE OR ELIMINATE HERBICIDE AND CHEMICALNO-TILL AC

llege/Department/Investigator/Sponsor	% Credit OSP	Total Amount	Title
nego, o epin unem, in reoughtor/oponior		- Imount	1.00
VARIOUS-INCOME	100	1,712	VARIOUS INCOME
KNAUFT, DAVID ALAN			
HIGHER EDUCATION FOR DEVELOPMT	10	100,000	TEACHERS TRAINING TEACHERS: A MEXICO-U.S. HIGHER EDUCATION PARTERNSHIP TO IMPROVE SCIENCE, ENGLISH AND MATHEMATICS EDUCATION
UOFGA RESEARCH FOUNDATION INC	100	20,000	DEVELOPMENT OF BLUE-FLOWERED PERENNIAL SHRUBS FOR THE NURSERY INDUSTRY
UOFGA RESEARCH FOUNDATION INC	100	16,000	LEGUMES AND SHADE PLANTS FOR ORNAMENTAL CULIVAR DEVELOPMENT
VARIOUS-INCOME	100		VARIOUS RESEARCH GIFTS
VARIOUS-INCOME	100	15,000	VARIOUS RESEARCH GIFTS
SMALLEY, TIMOTHY J			
VARIOUS-INCOME	100	5,000	VARIOUS INCOME
VAN IERSEL, MARC W			
US DEPARTMENT OF AGRICULTURE	50	313,515	OUT OF SEASON SMALL FRUIT PRODUCTION FOR IMPROVED PROFITABILITY OF ORGANIC FARMING
WETZSTEIN, HAZEL Y			
VARIOUS-INCOME	100		VARIOUS INCOME
VARIOUS-INCOME	100	22,500	VARIOUS INCOME
HORTICULTURE RESEARCH GEORGIA			
CZARNOTA, MARK ANDREW			
VARIOUS-INCOME	100	6,000	VARIOUS RESEARCH CZARNOTA
NESMITH, D SCOTT			
GA FRUIT AND VEGETABLE FDN	50	2,500	USE OF SOIL FUMIGANTS AND FOLIAR-APPLIED PHOSPHITES TO OVERCOME REPLANT DISORDERS OF BLUEBERRY
NORTH CAROLINA STATE UNIV	50	5,000	USE OF SOIL FUMIGANTS AND FOLIAR-APPLIED PHOSPHITES TO OVERCOME REPLANT DISORDERS OF BLUEBERRY
SOUTHERN REGION SM FRUIT CONS	100	5,000	EVALUTION OF SOUTHERN HIGHBUSH BLUEBERRRY ADVANCED SELECTIONS FOR MECHANICAL HARVESTING FOR FRESH MARKET SALES
UNIVERSITY OF FLORIDA	50	19,500	USE OF PHOSPHITE MATERIALS FOR CONTROL OF PYTHIUM SPECIES IN HIGH DENSITY BLUEBERRY PRODUCTION SYS
UOFGA RESEARCH FOUNDATION INC	100	43,000	DEVELOPMENT OF SOUTHERN HIGHBUSH AND RABBITEYE BLUEBERRY CULTIVARS ADAPTED TO GEORGIA
UOFGA RESEARCH FOUNDATION INC	100		INVENTOR'S SHARE OF ROYALTY PROCEEDS DR. NESMITH
UOFGA RESEARCH FOUNDATION INC	100		INVENTOR'S SHARE OF ROYALTY PROCEEDS DR. NESMITH
UOFGA RESEARCH FOUNDATION INC VARIOUS-INCOME	100 100		INVENTOR'S SHARE OF ROYALTY PROCEEDS DR. NESMITH VARIOUS INCOME
VARIOUS-INCOME	100	3,300	VARIOUS INCOME
ROBACKER, CAROL D			
UOFGA RESEARCH FOUNDATION INC	100	43,000	DEVELOPMENT OF NEW ABELIA CULTIVARS THROUGH INTERSPECIFIC HYBRIDIZATION
UOFGA RESEARCH FOUNDATION INC	100	5,000	DEVELOPMENT OF LITTLE BLUESTEM CULTIVARS FOR ORNANMENTAL USE
VAN IERSEL, MARC W			
US DEPARTMENT OF AGRICULTURE	52	145,781	CERTIFICATE PROGRAM IN ORGANIC AGRICULTURE AT THE UNIVERSITY OF GEORGIA
VARIOUS-INCOME	100	3,200	VARIOUS RSCH VAN IERSEL
VARIOUS-INCOME	100	500	VARIOUS RSCH VAN IERSEL
VARIOUS-INCOME	100		VARIOUS RSCH VAN IERSEL
VARIOUS-INCOME	100	500	VARIOUS RSCH VAN IERSEL
MOUNTAIN RSCH & ED CTR GEORGIA			
GARNER, JOSEPH C	100	22.562	LICA EQUINDATION CMDE CENTED SUDDODT FUND 4500040 0100400
UOFGA FOUNDATION UOFGA FOUNDATION	100 100		UGA FOUNDATION GMRE CENTER SUPPORT FUND 45R8840 8188400 UGA FOUNDATION GMRE CENTER SUPPORT FUND 45R8840 8188400
COLONI CONDATION	100	1,073	COLL CONDITION GIARD CENTER SULL ORLEVOND 43R0040 0100400

ege/Department/Investigator/Sponsor	% Credit OSP	Total Amount	Title
OFF OF GLOBAL PROGRAMS - RSCH			
GRIFFIN, GLORY P			
ARCH FOUNDATION	100	10,000	DEAN'S DISCRETIONARY ARCH
KANEMASU, EDWARD T			
US DEPARTMENT OF AGRICULTURE	100	304.392	MONITORING AND EVALUATION IN ARMENIA AND GEORGIA
US DEPARTMENT OF AGRICULTURE	100	12,081	MONITORING AND EVALUATION IN ARMENIA AND GEORGIA
US DEPARTMENT OF AGRICULTURE	100	448	MONITORING AND EVALUATION IN ARMENIA AND GEORGIA
US DEPT OF EDUCATION	100		COMPARING US AND BIOTECHNOLOGY, FOOD SAFETY AND REGULATORY POLICIES
RONCOLI, M CARLA			
COLUMBIA UNIVERSITY	100	28 133	FIELD STUDY ON THE EFFECTS OF SOCIAL INTERACTION ON THE UNDERSTANDING A
COBOMBITON VERSIT	100	20,133	USE OF CLIMATE INFORMATION BY AFRICAN FARMERS (UGANDA)
STRATUS CONSULTING INC	25	5,000	EVALUATION OF ADAPTATION OPTIONS FOR AGRICULTURE TO CLIMATE CHANGE IN MALI
OFFICE OF COLLEGE ADVANCEMENT			
COOPER, ROBERT J			
UOFGA FOUNDATION	100	10,000	UGA FOUNDATION CAES ACTIVITY CENTER 45R2600 81260000
HERREN, RAY V			
UOFGA FOUNDATION	100	22,000	UGA FOUNDATION CAES ALUMNI ASSOCIATION 45D6980 8569800
PLANT PATHOLOGY RESEARCH			
HUSSEY, RICHARD S			
UOFGA RESEARCH FOUNDATION INC	100	1,286	VARIOUS INCOME
UOFGA RESEARCH FOUNDATION INC	100	8,484	VARIOUS INCOME
UOFGA RESEARCH FOUNDATION INC	100	99	VARIOUS INCOME
UOFGA RESEARCH FOUNDATION INC	100	1	COMPANION PROGRAM INCOME ACCOUNT TO RC299-201
UOFGA RESEARCH FOUNDATION INC	100	1,500	COMPANION PROGRAM INCOME ACCOUNT TO RC299-201
VARIOUS-INCOME	100	1,200	VARIOUS INCOME - HUSSEY
SHERWOOD, JOHN L			
US DEPARTMENT OF AGRICULTURE	100	8,663	RESEARCH SUPPORT 2007
US DEPARTMENT OF AGRICULTURE	100	-2,872	RESEARCH SUPPORT 2007
PLANT PATHOLOGY RESRCH GEORGIA			
BUCK, JAMES W			
UOFGA RESEARCH FOUNDATION INC	100	260	ROYALTY RSCH CUNFER
UOFGA RESEARCH FOUNDATION INC	100	50	ROYALTY RSCH CUNFER
VARIOUS-INCOME	100	3,500	WHEAT RESEARCH
BURPEE, LEON LOUIS			
VARIOUS-INCOME	100	6,400	WHEAT RESEARCH
VARIOUS-INCOME	100	16,600	WHEAT RESEARCH
VARIOUS-INCOME	100	4,800	WHEAT RESEARCH
VARIOUS-INCOME	100	8,000	WHEAT RESEARCH
VARIOUS-INCOME	100	13,100	WHEAT RESEARCH
VARIOUS-INCOME	100	7,200	WHEAT RESEARCH
VARIOUS-INCOME	100	-7,200	WHEAT RESEARCH
VARIOUS-INCOME VARIOUS-INCOME	100 100		WHEAT RESEARCH WHEAT RESEARCH
	100	12,000	THE RESERVEN
CHANG, CHUNG-JAN VARIOUS-INCOME	100	15,000	WHEAT RESEARCH
CUNFER, BARRY M			

ge/Department/Investigator/Sponsor	% Credit OSP	Total Amount	Title
HUSSEY, RICHARD S	400	• • • • • • • • • • • • • • • • • • • •	
UOFGA RESEARCH FOUNDATION INC	100	25,000	DEVELOPING NEMATODE-RESISTANT SOYBEAN CULTIVARS
PHILLIPS, DANIEL V			
NORTH DAKOTA STATE UNIVERSITY	100	9,000	EVALUATION OF CANOLA CULTIVARS AND LINES FOR RESISTANCE TO DIVERSE STRAINS OF THE BLACKLEG FUNGUS AND CHARACTERIZATION OF RESISTANCE
SOUTHERN ILLINOIS UNIVERSITY	100	10,000	MANAGING FROGEYE LEAF SPOT AND CHARCOAL ROT AND FOLIAR DISEASES IN THE NORTH CENTRAL REGION
UOFGA RESEARCH FOUNDATION INC	100	25,000	DEVELOPMENT OF DISEASE RESISTANT WHEAT AND OAT CULTIVARS
UOFGA RESEARCH FOUNDATION INC	100	24,750	SCREENING GERMPLASM FROM THE GEORGIA SOYBEAN AND CANOLA BREEDING PROGRAMS FOR RESISTANCE TO MAJOR DISEASES
UOFGA RESEARCH FOUNDATION INC	100	756	VARIOUS INCOME
UOFGA RESEARCH FOUNDATION INC	100	765	VARIOUS INCOME
UOFGA RESEARCH FOUNDATION INC	100	4,242	VARIOUS INCOME
UOFGA RESEARCH FOUNDATION INC	100	4,242	VARIOUS INCOME
UOFGA RESEARCH FOUNDATION INC	100		VARIOUS INCOME
US DEPARTMENT OF AGRICULTURE	100	29,250	A NOVEL APPROACH TO DEVELOP ELITE, SCLEROTINIA RESISTANT CANOLA CULTIVA
LANT PATHOLOGY RSCH COASTAL			
BRENNEMAN, TIMOTHY B			
GA COMMODITY COMM FOR PECANS	25	3,000	DETERMINING SOURCES OF INOCULUM FOR NUT SCAB INFECTIONS
GA COMMODITY COMM PEANUTS	100		UNIFORM SCREENING PROGRAM FOR GENETIC RESISTANCE TO PEANUT ROOT KNOT NEMATODE, LEAFSPOT, TSWV AND SOILBORNE DISEASES
GA COMMODITY COMM PEANUTS	90		UNIFORM SCREENING PROGRAM FOR GENETIC RESISTANCE TO PEANUT ROOT KNOT NEMATODE, LEAF SPOT, TSWV AND SOILBORNE DISEASES
GA COMMODITY COMM PEANUTS	7	15,000	LARGE-SEEDED RUNNER-TYPE CULTIVAR RESPONSE TO SUPPLEMENTAL CALCIUM
GA COMMODITY COMM PEANUTS	50	5,000	INTERACTIONS OF ROOT-KNOT NEMATODE AND CYLINDROCLADIUM BLACK ROT ON RUNNER PEANUT, AND IMPROVED METHODS OF GERMPLASM SCREENING
VARIOUS-INCOME	100	4,000	VARIOUS INCOME
VARIOUS-INCOME	100	40,500	VARIOUS INCOME
VARIOUS-INCOME	100	11,500	VARIOUS INCOME
VARIOUS-INCOME	100	17,000	VARIOUS INCOME
VARIOUS-INCOME	100	19,200	VARIOUS INCOME
VARIOUS-INCOME	100	5,000	VARIOUS INCOME
VARIOUS-INCOME	100	12,500	VARIOUS INCOME
VARIOUS-INCOME	100	2,250	VARIOUS INCOME
VARIOUS-INCOME	100	15,000	VARIOUS INCOME
VARIOUS-INCOME	100	23,500	VARIOUS INCOME
CSINOS, ALEXANDER S			
GA COMMODITY COMM TOBACCO	100	,	SEROLOGICAL EVALUTION OF TOMATO SPOTTED WILT VIRUS TOBACCO
GA COMMODITY COMM TOBACCO	100	7,256	EVALUATION OF ACTIGARD APPLICATION SCENARIOS FOR CONTROL OF TSWV
NORTH CAROLINA STATE UNIV	20	221,525	PREDICTING AND MANAGING TOMATO SPOTTED WILT VIRUS (TSWV) IN TOBACCO
	100	8.000	EFFICACY OF FUNGICIDES AGAINST PHYTOPHTHORA CAPSICI OF PEPPERS
UNIVERSITY OF FLORIDA	100	-,	
UNIVERSITY OF FLORIDA US DEPARTMENT OF AGRICULTURE	50		ACQUISITION OF GOODS AND SERVICES
		101,090	ACQUISITION OF GOODS AND SERVICES ACQUISITION OF GOODS AND SERVICES TASK ORDER #T6-6602-656
US DEPARTMENT OF AGRICULTURE	50	101,090 3,000	
US DEPARTMENT OF AGRICULTURE US DEPARTMENT OF AGRICULTURE	50 100	101,090 3,000 -11	ACQUISITION OF GOODS AND SERVICES TASK ORDER #T6-6602-656
US DEPARTMENT OF AGRICULTURE US DEPARTMENT OF AGRICULTURE US DEPARTMENT OF AGRICULTURE	50 100 100	101,090 3,000 -11 -11	ACQUISITION OF GOODS AND SERVICES TASK ORDER #T6-6602-656 ACQUISITION OF GOODS AND SERVICES TASK ORDER #T6-6602-656
US DEPARTMENT OF AGRICULTURE US DEPARTMENT OF AGRICULTURE US DEPARTMENT OF AGRICULTURE US DEPARTMENT OF AGRICULTURE	50 100 100 100	101,090 3,000 -11 -11 5,000	ACQUISITION OF GOODS AND SERVICES TASK ORDER #T6-6602-656 ACQUISITION OF GOODS AND SERVICES TASK ORDER #T6-6602-656 ACQUISITION OF GOODS AND SERVICES
US DEPARTMENT OF AGRICULTURE	50 100 100 100 100	101,090 3,000 -11 -11 5,000 7,500	ACQUISITION OF GOODS AND SERVICES TASK ORDER #T6-6602-656 ACQUISITION OF GOODS AND SERVICES ACQUISITION OF GOODS AND SERVICES ACQUISITION OF GOODS AND SERVICES
US DEPARTMENT OF AGRICULTURE VARIOUS-INCOME	50 100 100 100 100 100	101,090 3,000 -11 -11 5,000 7,500 13,000	ACQUISITION OF GOODS AND SERVICES TASK ORDER #T6-6602-656 ACQUISITION OF GOODS AND SERVICES ACQUISITION OF GOODS AND SERVICES ACQUISITION OF GOODS AND SERVICES SUPPORT RESEARCH PROGRAMS
US DEPARTMENT OF AGRICULTURE VARIOUS-INCOME VARIOUS-INCOME	50 100 100 100 100 100	101,090 3,000 -11 -11 5,000 7,500 13,000	ACQUISITION OF GOODS AND SERVICES TASK ORDER #T6-6602-656 ACQUISITION OF GOODS AND SERVICES TASK ORDER #T6-6602-656 ACQUISITION OF GOODS AND SERVICES ACQUISITION OF GOODS AND SERVICES SUPPORT RESEARCH PROGRAMS SUPPORT RESEARCH PROGRAMS
US DEPARTMENT OF AGRICULTURE VARIOUS-INCOME VARIOUS-INCOME VARIOUS-INCOME	50 100 100 100 100 100 100	101,090 3,000 -11 -11 5,000 7,500 13,000 1,000 31,500	ACQUISITION OF GOODS AND SERVICES TASK ORDER #T6-6602-656 ACQUISITION OF GOODS AND SERVICES TASK ORDER #T6-6602-656 ACQUISITION OF GOODS AND SERVICES ACQUISITION OF GOODS AND SERVICES SUPPORT RESEARCH PROGRAMS SUPPORT RESEARCH PROGRAMS SUPPORT RESEARCH PROGRAMS

CULBREATH, ALBERT K G.A. COMMODITY COMM PISANUTS G.A. COMMODITY COMM PEANUTS G.A. COMM		% Credit	Total	
GA COMMODITY COMM PEANUTS 100 100 GA COMMODITY COMM PEANUTS 100 GA COMMODITY COMM PEANUTS 101 GA COMMODITY COMM PEANUTS 101 GA COMMODITY COMM PEANUTS 102 GA COMMODITY COMM PEANUTS 103 GA COMMODITY COMM PEANUTS 104 GA COMMODITY COMM PEANUTS 105 GA COMMODITY COMM PEANUTS 106 306 GA COMMODITY COMM PEANUTS 107 GA COMMODITY COMM PEANUTS 108 407 GA COMMODITY COMM PEANUTS 109 407 GA COMMODITY COMM PEANUTS 100 407 GA COMMODITY COMM PEANUTS 407 GA COMMODITY COMM PEANUTS 407 407 GA COMMODITY COMM PEANUTS 407 407 407 407 407 407 407 40	College/Department/Investigator/Sponsor			Title
GA COMMODITY COMM PEANUTS 100 100 GA COMMODITY COMM PEANUTS 100 GA COMMODITY COMM PEANUTS 101 GA COMMODITY COMM PEANUTS 101 GA COMMODITY COMM PEANUTS 102 GA COMMODITY COMM PEANUTS 103 GA COMMODITY COMM PEANUTS 104 GA COMMODITY COMM PEANUTS 105 GA COMMODITY COMM PEANUTS 106 306 GA COMMODITY COMM PEANUTS 107 GA COMMODITY COMM PEANUTS 108 407 GA COMMODITY COMM PEANUTS 109 407 GA COMMODITY COMM PEANUTS 100 407 GA COMMODITY COMM PEANUTS 407 GA COMMODITY COMM PEANUTS 407 407 GA COMMODITY COMM PEANUTS 407 407 407 407 407 407 407 40	CUI DDEATH ALDEDT I			
GA COMMODITY COMM PEANUTS 100 18,000 CONTINUED DEVELOPMENT OF INTEGRATED MANAGEMENT SYSTEMS USING RESISTANT GENOTYPES. CULTURAL PRACTICES AND PESITIONES ON CONTROL SPOTTED WILL, FUNCAL DISEASES, INMATODES AND. PEANUT GA COMMODITY COMM PEANUTS 100 100 101 101 102 103 103 103 104 105 105 105 105 105 105 105 105 105 105	*	100	5,000	
GA COMMODITY COMM PEANUTS 10 10 10 10 10 10 10 10 10 10 10 10 10	GA COMMODITY COMM PEANUTS	50	3,000	SEED SIZE AND THE INCIDENCE OF TSW (TOMATO SPOTTED WILT) ON SELECTED
GA COMMODITY COMM PEANUTS GA FRUIT AND VEGETABLE FEN GA FRUIT AND VEGE	GA COMMODITY COMM PEANUTS	100	18,000	CONTINUED DEVELOPMENT OF INTEGRATED MANAGEMENT SYSTEMS USING RESISTANT GENOTYPES, CULTURAL PRACTICES AND PESTICIDES FOR CONTROL OF
GA COMMODITY COMM PEANUTS 100 3,000 INTEGRATION OF INSW BISIATAN GENOTYPES, CONSERVATION TILLAGE SYSTEM AND ARPLICATION STRATEGIES FOR CONTROL GA COMMODITY COMM PEANUTS 5 15,000 INDERSTANDING CILIMATE AND MAPTICATION STRATEGIES FOR CONTROL GACOMMODITY COMM PEANUTS 5 15,000 INDERSTANDING CILIMATE AND MAPTICATION STRATEGIES FOR CONTROL GACOMMODITY COMM PEANUTS 5 15,000 INDERSTANDING CILIMATE AND MAPTICATION STRATEGIES FOR CONTROL GARLY AND LATE LIAR SPOT OF PEANUT HEBERT GREEN AGROECOLOGY 100 2,1330 EXPLOITING THE ORGANIC PEANUT MARKET: DESIGN OF PRODUCTION SYSTEMS THE SOUTHER WILL YIRLIS IN PEANUT US AGENCY FOR INATL DEVEL 1 207,000 THE PEANUT COLLABORATIVE SUPPORT RESEARCH PROGRAM VARIOUS-INCOME 100 100 VARIOUS INCOME VARIOUS-INCOME 100 2,000 VARIOUS INCOME VARIOUS-INCOME 100 10,000 VARIOUS INCOME GITATUS, RONALD D GA COMMODITY COMM PEANUTS 50 30,000 NEW MANAGEMENT APPROACHES TO CONTROL TSWY AND THE EFFECT OF MIXE INFECTIONS WITH TSWY AND OTHER VIRUSES ON YIELD IN PEANUT GA PRUIT AND VEGETABLE FON 50 3,000 DEVELOPMENT OF A RAPID, PCR-BASED METHOD OF DETECTING FUNGICIDE RESISTANCE IN THE GUMMY STEM BILGHT PATHOGEN NORTH CAROLINA STATE UNIV 20 221,525 PREDICTING AND MANAGING TOMATO SPOTTED WILL Y VIRUS (TSWY) IN TOBACCO NINCHWITZ, CLAUDIA GA COMMODITY COMM PEANUTS 50 30,000 NEW MANAGEMENT APPROACHES TO CONTROL TSWY AND THE EFFECT OF MIXE NORTH CAROLINA STATE UNIV 20 221,525 PREDICTING AND MANAGING TOMATO SPOTTED WILL Y VIRUS (TSWY) IN TOBACCO NINCHWITZ, CLAUDIA GA COMMODITY COMM PEANUTS 50 30,000 NEW MANAGEMENT APPROACHES TO CONTROL TSWY AND THE EFFECT OF MIXE NORTH CAROLINA STATE UNIV 20 221,525 PREDICTING AND MANAGING TOMATO SPOTTED WILL Y VIRUS (TSWY) IN TOBACCO NORTH CAROLINA STATE UNIV 20 221,525 PREDICTING AND MANAGING TOMATO SPOTTED WILL Y VIRUS (TSWY) IN TOBACCO NORTH CAROLINA STATE UNIV 25 79,560 NATIONAL LEGUME RISK	GA COMMODITY COMM PEANUTS	10	20,000	
AND REDUCED FUNGICIDE INPUTS FOR PEANUT LEAF SPOT CONTROL GA COMMODITY COMM PEANUTS GA COMMODITY COMM PEANUTS 5 15.000 UNDERSTANDING CLIMATE AND WEATHER IMPACTS ON THE PREVALENCE OF TE SHOTTED WIT VIRUS IN PEANUT HEBERT GREEK AGROECOLOGY 10 21,330 EXPLICITING THE ORGANIC PEANUT MARKET. DESIGN OF PRODUCTION SYSTEMS THE SOUTHERS THE SOU	GA COMMODITY COMM PEANUTS	75	13,500	
GA COMMODITY COMM PEANUTS 5 15,000 UNDERSTANDING CLINATE AND WEATHER IMPACTS ON THE PREVALENCE OF TO SHOTTED WILT VIRUS IN PEANUT HEBERT GREEN AGROECOLOGY 100 21,330 EMPLOTING THE ROBANT US AGENCY FOR INATL DEVEL 1 2,070,000 THE PEANUT COLLABORATIVE SUPPORT RESEARCH PROGRAM VARIOUS-INCOME 100 10,000 VARIOUS INCOME VARIOUS-INCOME 100 20,000 VARIOUS INCOME VARIOUS-INCOME 100 10,000 VARIOUS INCOME VARIOUS-INCOME 100 15,750 VARIOUS INCOME GA COMMODITY COMM PEANUTS 50 30,000 NEW MANAGEMENT APPROACHES TO CONTROL TSWV AND THE EFFECT OF MIXE INFECTIONS WITH TSWV AND OTHER VIRUSES ON YIELD IN PEANUT GA FRUIT AND VEGETABLE FON 50 30,000 DEVELOPMENT OF A BARID, PCR BASED METHOD OF DETECTING FUNGICIDE RESISTANCE IN THE GUIDANT STANDED HAT FOR THE AGE OF	GA COMMODITY COMM PEANUTS	100	3,000	·
GA COMMODITY COMM PEANUTS 5 15,000 UNDERSTANDING CLIMATE AND WEATHER IMPACTS ON THE PREVALENCE OF TO SHOTTED WILT VIRUS IN PEANUT THE DUTE OF THE ORGANIC PEANUT MARKET: DESIGN OF PRODUCTION SYSTEMS THE SHOUTH SATE OF THE ORGANIC PEANUT MARKET: DESIGN OF PRODUCTION SYSTEMS THE SHOUTH SATE OF THE ORGANIC PEANUT MARKET: DESIGN OF PRODUCTION SYSTEMS THE SHOUTH SATE OF THE ORGANIC PEANUT MARKET: DESIGN OF PRODUCTION SYSTEMS THE SHOUTH SATE OF THE ORGANIC PEANUT MARKET: DESIGN OF PRODUCTION SYSTEMS THE SHOUTH SATE OF THE ORGANIC PEANUT COLLABORATIVE SUPPORT RESEARCH PROGRAM VARIOUS INCOME VARIOUS INCOME 100 10,000 VARIOUS INCOME VARIOUS INCOME 100 40,300 VARIOUS INCOME GITAITIS, RONALD D GA COMMODITY COMM PEANUTS 50 30,000 NEW MANAGEMENT APPROACHES TO CONTROL TSWY AND THE EFFECT OF MIXE INFECTIONS WITH TSWY AND OTHER VIRUSES ON YIELD IN PEANUT INFECTIONS WITH TSWY AND OTHER VIRUSES ON YIELD IN PEANUT INFECTIONS WITH TSWY AND OTHER VIRUSES ON YIELD IN PEANUT INFECTIONS WITH TSWY AND OTHER VIRUSES ON YIELD IN PEANUT INFECTIONS WITH TSWY AND OTHER VIRUS (TSWY) IN TOB ACCUMENT OF A RAPID, PCR-BASED METHOD OF DETECTIONS FUND OF PARTICLE AND ANAMATIS, CAUSAL AGENT OF CENTER ROT, BY THE SPECIES AND ITS PRESENCE IN THIRDS THROUGHOUT THE ONION GROWING SEASE OF THE ORGANIC OF PARTICLE ANAMATIS, CAUSAL AGENT OF CENTER ROT, BY THE SPECIES AND ITS PRESENCE IN THIRDS THROUGHOUT THE ONION GROWING SEASE INTERCTIONS WITH TSWY AND OTHER VIRUS (TSWY) IN TOB ACCUMENT OF PARTICLE ANAMATIS, CAUSAL AGENT OF CENTER ROT, BY THE SPECIES AND ITS PRESENCE IN THIRDS THROUGHOUT THE ONION GROWING SEASE OR THE ORDER OF THE ORDER ORDER OF THE ORDER ORDER OF THE ORDER OF THE ORDER ORDER OF THE ORDER ORDER ORDER OR THE ORDER ORDER ORDER ORDER ORDER ORDER OR	GA COMMODITY COMM PEANUTS	100	3,500	
HEBERT GREEN AGROECOLOGY 100 21,330 EXPLOITING THE ORGANIC PEANUT MARKET: DESIGN OF PRODUCTION SYSTEMS THE SOLUTHEAST US AGENCY FOR INATL DEVEL 1 2,070,000 100 VARIOUS INCOME 100 100 VARIOUS INCOME GITAITIS, RONALD D GA COMMODITY COMM PEANUTS 50 30,000 NEW MANAGEMENT APPROACHES TO CONTROL TSWV AND THE EFFECT OF MIXE INFECTIONS WITH TSWV AND OTHER VIRUSES ON TIELD IN PEANUT GA FRUIT AND VEGETABLE FON 50 30,000 DEVELOPMENT OF A RAPID. RCH BASED METHIOD OF DETECTING FUNGICIDE RESISTANCE IN THE GUMMY STEM BLIGHT PATHOGEN NORTH CAROLINA STATE UNIV 20 221,525 PREDICTING AND MANAGING TOMATO SPOTTED WILT VIRUS (TSWV) IN TOBACCE NISCHIWITZ, CLAUDIA GA COMMODITY COMM PEANUTS 50 30,000 TRANSMISSION OF PANTOEA ANANATIS, CAUSAL AGENT OF CENTER ROT, BY THE SPECIES AND ITS PRESENCE IN THIRIPS THROUGHOUT THE ONION GROWING SEAS MULLIS, STEPHEN W NORTH CAROLINA STATE UNIV 20 221,525 PREDICTING AND MANAGING TOMATO SPOTTED WILT VIRUS (TSWV) IN TOBACCE NISCHWITZ, CLAUDIA GA COMMODITY COMM PEANUTS 50 30,000 NEW MANAGEMENT APPROACHES TO CONTROL TSWV AND THE EFFECT OF MIXE INFECTIONS WITH TSWV AND OTHER VIRUSES ON YIELD IN PEANUT NORTH CAROLINA STATE UNIV 20 221,525 PREDICTING AND MANAGING TOMATO SPOTTED WILT VIRUS (TSWV) IN TOBACCE NISCHWITZ, CLAUDIA THE PEANUT APPROACHES TO CONTROL TSWV AND THE EFFECT OF MIXE INFECTIONS WITH TSWV AND OTHER VIRUSES ON YIELD IN PEANUT NORTH CAROLINA STATE UNIV 20 221,525 PREDICTING AND MANAGING TOMATO SPOTTED WILT VIRUS (TSWV) IN TOBACCE NORTH CAROLINA STATE UNIV 20 221,525 PREDICTING AND MANAGEMENT APPROACHES TO CONTROL TSWV AND THE EFFECT OF MIXE INFECTIONS WITH TSWV AND OTHER VIRUSES ON YIELD IN PEANUT NORTH CAROLINA STATE UNIV 20 21,525 PREDICTING AND MANAGEMENT APPROACHES TO CONTROL TSWV AND THE EFFECT OF MIXE SPECIES AND ITS PRESENCE IN THIRIPS TH	GA COMMODITY COMM PEANUTS	5	15,000	UNDERSTANDING CLIMATE AND WEATHER IMPACTS ON THE PREVALENCE OF TOMATO
VARIOUS INCOME GITAITIS, RONALD D GA COMMODITY COMM PEANUTS SO ONE W MANAGEMENT APPROACHES TO CONTROL TSWY AND THE EFFECT OF MIXE INFECTIONS WITH TSWY AND OTHER VIRUSES ON YIELD IN PEANUT GA FRUIT AND VEGETABLE FDN SO ORTH CAROLINA STATE UNIV 20 221,525 PREDICTING AND MANAGING TOMATO SPOTTED WILT VIRUS (TSWY) IN TOBACCU VIDALIA ONION COMMITTEE SO TANSMISSION OF PANTOGA ANANATIS, CAUSAL AGENT OF CENTER ROT, BY THE SPECIES AND ITS PRESENCE IN THRIPS THROUGHOUT THE ONION GROWING SEAS MULLIS, STEPHEN W NORTH CAROLINA STATE UNIV 20 221,525 PREDICTING AND MANAGING TOMATO SPOTTED WILT VIRUS (TSWY) IN TOBACCU NISCHWITZ, CLAUDIA GA COMMODITY COMM PEANUTS SO ONEW MANAGEMENT APPROACHES TO CONTROL TSWY AND THE EFFECT OF MIXE INFECTIONS WITH TSWY AND OTHER VIRUSES ON YIELD IN PEANUT NORTH CAROLINA STATE UNIV 20 221,525 PREDICTING AND MANAGING TOMATO SPOTTED WILT VIRUS (TSWY) IN TOBACCU NISCHWITZ, CLAUDIA GA COMMODITY COMM PEANUTS SO NORTH CAROLINA STATE UNIV 20 221,525 PREDICTING AND MANAGING TOMATO SPOTTED WILT VIRUS (TSWY) IN TOBACCU VIDALIA ONION COMMITTEE SO TANSMISSION OF PANTOGA ANANATIS, CAUSAL AGENT OF CENTER ROT, BY THE SPECIES AND ITS PRESENCE IN THRIPS THROUGHOUT THE ONION GROWING SEAS SCONYERS, LAYLA E NORTH CAROLINA STATE UNIV 25 79,560 NATIONAL LEGUME RISK MANAGEMENT TOOL DEVELOPMENT PROJECT POULTRY SCIENCE RICH COLLEGE DAVIS, ADAM J US POULTRY & EGG ASSOCIATION 60 4,298 EXPRESSION OF ZONA PELLUCIDA PROTEINS AS GENETIC MARKERS FOR IMPROVED THE PROPULTING OF ZONA PELLUCIDA PROTEINS AS GENETIC MARKERS FOR IMPROVED THE PROPULTING OF ZONA PELLUCIDA PROTEINS AS GENETIC MARKERS FOR IMPROVED THE PROPULTING OF ZONA PELLUCIDA PROTEINS AS GENETIC MARKERS FOR IMPROVED THE PROPULTING OF ZONA PELLUCIDA PROTEINS AS GENETIC MARKERS FOR IMPROVED THE PROPULTING OF ZONA PELLUCIDA PROTEINS AS GENETIC MARKERS FOR IMPROVED	HEBERT GREEN AGROECOLOGY	100	21,330	
VARIOUS-INCOME VARIOUS-INCOME VARIOUS-INCOME VARIOUS-INCOME VARIOUS-INCOME 100 40,300 VARIOUS INCOME VARIOUS INCOME GITATTIS, RONALD D GA COMMODITY COMM PEANUTS 50 30,000 NEW MANAGEMENT APPROACHES TO CONTROL TSWV AND THE EFFECT OF MIXE INFECTIONS WITH TSWV AND OTHER VIRUSES ON VIELD IN PEANUT GA FRUIT AND VEGETABLE FDN 50 3,000 DEVELOPMENT OF A RAPID, PCR-BASED METHOD OF DETECTING FUNGICIDE RESISTANCE IN THE GUMMY STEM BLIGHT PATHOGEN NORTH CAROLINA STATE UNIV 20 221,525 PREDICTING AND MANAGING TOMATO SPOTTED WILT VIRUS (TSWV) IN TOBACCO VIDALIA ONION COMMITTEE 50 7,500 TRANSMISSION OF PANTOEA ANANATIS, CAUSAL AGENT OF CENTER ROT, BY THE SPECIES AND ITS PRESENCE IN THRIPS THROUGHOUT THE ONION GROWING SEAS MULLIS, STEPHEN W NORTH CAROLINA STATE UNIV 20 221,525 PREDICTING AND MANAGING TOMATO SPOTTED WILT VIRUS (TSWV) IN TOBACCO NISCHWITZ, CLAUDIA GA COMMODITY COMM PEANUTS 50 30,000 NEW MANAGEMENT APPROACHES TO CONTROL TSWV AND THE EFFECT OF MIXE INTECTIONS WITH TSWV AND OTHER VIRUSES ON VIELD IN PEANUT NORTH CAROLINA STATE UNIV 20 221,525 PREDICTING AND MANAGING TOMATO SPOTTED WILT VIRUS (TSWV) IN TOBACCO VIDALIA ONION COMMITTEE 50 7,500 TRANSMISSION OF PANTOEA ANANATIS, CAUSAL AGENT OF CENTER ROT, BY THE SPECIES AND ITS PRESENCE IN THRIPS THROUGHOUT THE ONION GROWING SEAS SCONYERS, LAYLA E NORTH CAROLINA STATE UNIV 25 79,560 NATIONAL LEGUME RISK MANAGEMENT TOOL DEVELOPMENT PROJECT POULTRY SCIENCE RISCH COLLEGE DAVIS, ADAM J US POULTRY & EGG ASSOCIATION 60 4,298 EXPRESSION OF ZONA PELLUCIDA PROTEINS AS GENETIC MARKERS FOR IMPROV HEN PERTULITY HEN PERTULITY ARRESTED CON ARREST FOR IMPROV HEN PERTULICIDA PROTEINS AS GENETIC MARKERS FOR IMPROV HEN PERTULITY ARRESTED CON ARREST FOR IMPROV HEN PERTU	US AGENCY FOR INATL DEVEL	1	2,070,000	
VARIOUS-INCOME VARIOUS-INCOME 100 15.750 VARIOUS INCOME GITATTIS, RONALD D GA COMMODITY COMM PEANUTS 50 30,000 NEW MANAGEMENT APPROACHES TO CONTROL TSWY AND THE EFFECT OF MIXE INFECTIONS WITH TSWY AND OTHER VIRUSES ON YIELD IN PEANUT GA FRUIT AND VEGETABLE FDN 50 30,000 NEW MANAGEMENT APPROACHES TO CONTROL TSWY AND THE EFFECT OF MIXE INFECTIONS WITH TSWY AND OTHER VIRUSES ON YIELD IN PEANUT GA FRUIT AND VEGETABLE FDN 50 30,000 NORTH CAROLINA STATE UNIV 20 221,525 PREDICTING AND MANAGING TOMATO SPOTTED WILT VIRUS (TSWY) IN TOBACCO VIDALIA ONION COMMITTEE 50 7,500 TRANSMISSION OF PANTOEA ANANATIS, CAUSAL AGENT OF CENTER ROT, BY THI SPECIES AND ITS PRESENCE IN THRIPS THROUGHOUT THE ONION GROWING SEAS MULLIS, STEPHEN W NORTH CAROLINA STATE UNIV 20 221,525 PREDICTING AND MANAGING TOMATO SPOTTED WILT VIRUS (TSWY) IN TOBACCO NISCHWITZ, CLAUDIA GA COMMODITY COMM PEANUTS 50 30,000 NEW MANAGEMENT APPROACHES TO CONTROL TSWY AND THE EFFECT OF MIXE INFECTIONS WITH TSWY AND OTHER VIRUSES ON YIELD IN PEANUT NORTH CAROLINA STATE UNIV 20 221,525 PREDICTING AND MANAGING TOMATO SPOTTED WILT VIRUS (TSWY) IN TOBACCO VIDALIA ONION COMMITTEE 50 7,500 TRANSMISSION OF PANTOEA ANANATIS, CAUSAL AGENT OF CENTER ROT, BY THI SPECIES AND ITS PRESENCE IN THRIPS THROUGHOUT THE ONION GROWING SEAS SCONYERS, LAVIA E NORTH CAROLINA STATE UNIV 25 79,560 NATIONAL LEGUME RISK MANAGEMENT TOOL DEVELOPMENT PROJECT POULTRY SCIENCE RSCH COLLEGE DAYIS, ADAM J US POULTRY & EGG ASSOCIATION 60 4,298 EXPRESSION OF ZONA PELLUCIDA PROTEINS AS GENETIC MARKERS FOR IMPROV HEN PERTURITY US POULTRY & EGG ASSOCIATION 60 12,898 EXPRESSION OF ZONA PELLUCIDA PROTEINS AS GENETIC MARKERS FOR IMPROV HEN PERTURITY	VARIOUS-INCOME	100	10,000	VARIOUS INCOME
VARIOUS-INCOME VARIOUS-INCOME 100 15.750 VARIOUS INCOME GITATTIS, RONALD D GA COMMODITY COMM PEANUTS 50 30,000 NEW MANAGEMENT APPROACHES TO CONTROL TSWY AND THE EFFECT OF MIXE INFECTIONS WITH TSWY AND OTHER VIRUSES ON YIELD IN PEANUT GA FRUIT AND VEGETABLE FDN 50 30,000 NEW MANAGEMENT APPROACHES TO CONTROL TSWY AND THE EFFECT OF MIXE INFECTIONS WITH TSWY AND OTHER VIRUSES ON YIELD IN PEANUT GA FRUIT AND VEGETABLE FDN 50 30,000 NORTH CAROLINA STATE UNIV 20 221,525 PREDICTING AND MANAGING TOMATO SPOTTED WILT VIRUS (TSWY) IN TOBACCO VIDALIA ONION COMMITTEE 50 7,500 TRANSMISSION OF PANTOEA ANANATIS, CAUSAL AGENT OF CENTER ROT, BY THI SPECIES AND ITS PRESENCE IN THRIPS THROUGHOUT THE ONION GROWING SEAS MULLIS, STEPHEN W NORTH CAROLINA STATE UNIV 20 221,525 PREDICTING AND MANAGING TOMATO SPOTTED WILT VIRUS (TSWY) IN TOBACCO NISCHWITZ, CLAUDIA GA COMMODITY COMM PEANUTS 50 30,000 NEW MANAGEMENT APPROACHES TO CONTROL TSWY AND THE EFFECT OF MIXE INFECTIONS WITH TSWY AND OTHER VIRUSES ON YIELD IN PEANUT NORTH CAROLINA STATE UNIV 20 221,525 PREDICTING AND MANAGING TOMATO SPOTTED WILT VIRUS (TSWY) IN TOBACCO VIDALIA ONION COMMITTEE 50 7,500 TRANSMISSION OF PANTOEA ANANATIS, CAUSAL AGENT OF CENTER ROT, BY THI SPECIES AND ITS PRESENCE IN THRIPS THROUGHOUT THE ONION GROWING SEAS SCONYERS, LAVIA E NORTH CAROLINA STATE UNIV 25 79,560 NATIONAL LEGUME RISK MANAGEMENT TOOL DEVELOPMENT PROJECT POULTRY SCIENCE RSCH COLLEGE DAYIS, ADAM J US POULTRY & EGG ASSOCIATION 60 4,298 EXPRESSION OF ZONA PELLUCIDA PROTEINS AS GENETIC MARKERS FOR IMPROV HEN PERTURITY US POULTRY & EGG ASSOCIATION 60 12,898 EXPRESSION OF ZONA PELLUCIDA PROTEINS AS GENETIC MARKERS FOR IMPROV HEN PERTURITY	VARIOUS-INCOME	100	2,000	VARIOUS INCOME
VARIOUS-INCOME GITAITIS, RONALD D GA COMMODITY COMM PEANUTS 50 30,000 NEW MANAGEMENT APPROACHES TO CONTROL TSWY AND THE EFFECT OF MIXE INFECTIONS WITH TSWY AND OTHER VIRUSES ON YIELD IN PEANUT GA FRUIT AND VEGETABLE FDN GA FRUIT AND VEGETABLE FDN SO 3,000 DEVELOPMENT OF A RAPID, PCR-BASED METHOD OF DETECTING FUNGICIDE RESISTANCE IN THE GUMMY STEM BLIGHT PATHOGEN NORTH CAROLINA STATE UNIV 20 221,525 PREDICTING AND MANAGING TOMATO SPOTTED WILT VIRUS (TSWY) IN TOBACCO VIDALIA ONION COMMITTEE 50 7,500 TRANSMISSION OF PANTOEA ANANATIS, CAUSAL AGENT OF CENTER ROT, BY THE SPECIES AND ITS PRESENCE IN THRIPS THROUGHOUT THE ONION GROWING SEAS MULLIS, STEPHEN W NORTH CAROLINA STATE UNIV 20 221,525 PREDICTING AND MANAGEMENT APPROACHES TO CONTROL TSWY AND THE EFFECT OF MIXE INFECTIONS WITH TSWY AND OTHER VIRUSES ON YIELD IN PEANUT NORTH CAROLINA STATE UNIV 20 221,525 PREDICTIONS WITH TSWY AND OTHER VIRUSES ON YIELD IN PEANUT NORTH CAROLINA STATE UNIV 20 221,525 PREDICTIONS WITH TSWY AND OTHER VIRUSES ON YIELD IN PEANUT NORTH CAROLINA STATE UNIV 20 221,525 PREDICTIONS WITH TSWY AND OTHER VIRUSES ON YIELD IN PEANUT NORTH CAROLINA STATE UNIV 20 21,530 TRANSMISSION OF PANTOEA ANANATIS, CAUSAL AGENT OF CENTER ROT, BY THE SPECIES AND ITS PRESENCE IN THRIPS THROUGHOUT THE ONION GROWING SEAS SCONYERS, LAYLA E NORTH CAROLINA STATE UNIV 25 79,560 NATIONAL LEGUME RISK MANAGEMENT TOOL DEVELOPMENT PROJECT POULTRY SCIENCE RSCH COLLEGE BAYES, ADAM J US POULTRY & EGG ASSOCIATION 60 4,298 EXPRESSION OF ZONA PELLUCIDA PROTEINS AS GENETIC MARKERS FOR IMPROV HEN HEITILITY US POULTRY & EGG ASSOCIATION 60 12,395 EXPRESSION OF ZONA PELLUCIDA PROTEINS AS GENETIC MARKERS FOR IMPROV HEN HEITILITY EXPRESSION OF ZONA PELLUCIDA PROTEINS AS GENETIC MARKERS FOR IMPROV HEN HEITILITY			,	
GA COMMODITY COMM PEANUTS 50 30,000 NEW MANAGEMENT APPROACHES TO CONTROL TSWV AND THE EFFECT OF MIXE INFECTIONS WITH TSWV AND OTHER VIRUSES ON YIELD IN PEANUT GA FRUIT AND VEGETABLE FDN 50 3,000 DEVELOPMENT OF A RAPID, PCR-BASED METHOD OF DETECTING FUNGICIDE RESISTANCE IN THE GUMMY STEM BLIGHT PATHOGEN NORTH CAROLINA STATE UNIV 20 221,525 PREDICTING AND MANAGING TOMATO SPOTTED WILT VIRUS (TSWV) IN TOBACCO VIDALIA ONION COMMITTEE 50 7,500 TRANSMISSION OF PANTOEA ANANATIS, CAUSAL AGENT OF CENTER ROT, BY THIS SPECIES AND ITS PRESENCE IN THRIPS THROUGHOUT THE ONION GROWING SEAS MULLIS, STEPHEN W NORTH CAROLINA STATE UNIV 20 221,525 PREDICTING AND MANAGING TOMATO SPOTTED WILT VIRUS (TSWV) IN TOBACCO NISCHWITZ, CLAUDIA GA COMMODITY COMM PEANUTS 50 30,000 NEW MANAGEMENT APPROACHES TO CONTROL TSWV AND THE EFFECT OF MIXE INFECTIONS WITH TSWV AND OTHER VIRUSES ON YIELD IN PEANUT NORTH CAROLINA STATE UNIV 20 221,525 PREDICTING AND MANAGING TOMATO SPOTTED WILT VIRUS (TSWV) IN TOBACCO VIDALIA ONION COMMITTEE 50 7,500 TRANSMISSION OF PANTOEA ANANATIS, CAUSAL AGENT OF CENTER ROT, BY THIS SPECIES AND ITS PRESENCE IN THRIPS THROUGHOUT THE ONION GROWING SEAS SCONYERS, LAYLA E NORTH CAROLINA STATE UNIV 25 79,560 NATIONAL LEGUME RISK MANAGEMENT TOOL DEVELOPMENT PROJECT POULTRY SCIENCE RSCH COLLEGE DAVIS, ADAM J US POULTRY & EGG ASSOCIATION 60 4,298 EXPRESSION OF ZONA PELLUCIDA PROTEINS AS GENETIC MARKERS FOR IMPROV HEN FERTILITY US POULTRY & EGG ASSOCIATION 60 12,895 EXPRESSION OF ZONA PELLUCIDA PROTEINS AS GENETIC MARKERS FOR IMPROV			,	
GA COMMODITY COMM PEANUTS 50 30,000 NEW MANAGEMENT APPROACHES TO CONTROL TSWV AND THE EFFECT OF MIXE INFECTIONS WITH TSWV AND OTHER VIRUSES ON YIELD IN PEANUT GA FRUIT AND VEGETABLE FDN 50 3,000 DEVELOPMENT OF A RAPID, PCR-BASED METHOD OF DETECTING FUNGICIDE RESISTANCE IN THE GUMMY STEM BLIGHT PATHOGEN NORTH CAROLINA STATE UNIV 20 221,525 PREDICTING AND MANAGING TOMATO SPOTTED WILT VIRUS (TSWV) IN TOBACCO VIDALIA ONION COMMITTEE 50 7,500 TRANSMISSION OF PANTOEA ANANATIS, CAUSAL AGENT OF CENTER ROT, BY THIS SPECIES AND ITS PRESENCE IN THRIPS THROUGHOUT THE ONION GROWING SEAS MULLIS, STEPHEN W NORTH CAROLINA STATE UNIV 20 221,525 PREDICTING AND MANAGING TOMATO SPOTTED WILT VIRUS (TSWV) IN TOBACCO NISCHWITZ, CLAUDIA GA COMMODITY COMM PEANUTS 50 30,000 NEW MANAGEMENT APPROACHES TO CONTROL TSWV AND THE EFFECT OF MIXE INFECTIONS WITH TSWV AND OTHER VIRUSES ON YIELD IN PEANUT NORTH CAROLINA STATE UNIV 20 221,525 PREDICTING AND MANAGING TOMATO SPOTTED WILT VIRUS (TSWV) IN TOBACCO VIDALIA ONION COMMITTEE 50 7,500 TRANSMISSION OF PANTOEA ANANATIS, CAUSAL AGENT OF CENTER ROT, BY THIS SPECIES AND ITS PRESENCE IN THRIPS THROUGHOUT THE ONION GROWING SEAS SCONYERS, LAYLA E NORTH CAROLINA STATE UNIV 25 79,560 NATIONAL LEGUME RISK MANAGEMENT TOOL DEVELOPMENT PROJECT POULTRY SCIENCE RSCH COLLEGE DAVIS, ADAM J US POULTRY & EGG ASSOCIATION 60 4,298 EXPRESSION OF ZONA PELLUCIDA PROTEINS AS GENETIC MARKERS FOR IMPROV HEN FERTILITY US POULTRY & EGG ASSOCIATION 60 12,895 EXPRESSION OF ZONA PELLUCIDA PROTEINS AS GENETIC MARKERS FOR IMPROV	CITAITIS RONALDD			
RESISTANCE IN THE GUMMY STEM BLIGHT PATHOGEN NORTH CAROLINA STATE UNIV 20 221,525 PREDICTING AND MANAGING TOMATO SPOTTED WILT VIRUS (TSWV) IN TOBACCO VIDALIA ONION COMMITTEE 50 7,500 TRANSMISSION OF PANTOEA ANANATIS, CAUSAL AGENT OF CENTER ROT, BY THE SPECIES AND ITS PRESENCE IN THRIPS THROUGHOUT THE ONION GROWING SEAS MULLIS, STEPHEN W NORTH CAROLINA STATE UNIV 20 221,525 PREDICTING AND MANAGING TOMATO SPOTTED WILT VIRUS (TSWV) IN TOBACCO NISCHWITZ, CLAUDIA GA COMMODITY COMM PEANUTS 50 30,000 NEW MANAGEMENT APPROACHES TO CONTROL TSWV AND THE EFFECT OF MIXE INFECTIONS WITH TSWV AND OTHER VIRUSES ON YIELD IN PEANUT NORTH CAROLINA STATE UNIV 20 221,525 PREDICTING AND MANAGING TOMATO SPOTTED WILT VIRUS (TSWV) IN TOBACCO VIDALIA ONION COMMITTEE 50 7,500 TRANSMISSION OF PANTOEA ANANATIS, CAUSAL AGENT OF CENTER ROT, BY THE SPECIES AND ITS PRESENCE IN THRIPS THROUGHOUT THE ONION GROWING SEAS SCONYERS, LAYLA E NORTH CAROLINA STATE UNIV 25 79,560 NATIONAL LEGUME RISK MANAGEMENT TOOL DEVELOPMENT PROJECT POULTRY SCIENCE RSCH COLLEGE DAVIS, ADAM J US POULTRY & EGG ASSOCIATION 60 4.298 EXPRESSION OF ZONA PELLUCIDA PROTEINS AS GENETIC MARKERS FOR IMPROV HEN FERTILITY US POULTRY & EGG ASSOCIATION 60 12,895 EXPRESSION OF ZONA PELLUCIDA PROTEINS AS GENETIC MARKERS FOR IMPROV	·	50	30,000	
VIDALIA ONION COMMITTEE 50 7,500 TRANSMISSION OF PANTOEA ANANATIS, CAUSAL AGENT OF CENTER ROT, BY THE SPECIES AND ITS PRESENCE IN THRIPS THROUGHOUT THE ONION GROWING SEAS MULLIS, STEPHEN W NORTH CAROLINA STATE UNIV 20 221,525 PREDICTING AND MANAGING TOMATO SPOTTED WILT VIRUS (TSWV) IN TOBACCO NISCHWITZ, CLAUDIA GA COMMODITY COMM PEANUTS 50 30,000 NEW MANAGEMENT APPROACHES TO CONTROL TSWV AND THE EFFECT OF MIXE INFECTIONS WITH TSWV AND OTHER VIRUSES ON YIELD IN PEANUT NORTH CAROLINA STATE UNIV 20 221,525 PREDICTING AND MANAGING TOMATO SPOTTED WILT VIRUS (TSWV) IN TOBACCO VIDALIA ONION COMMITTEE 50 7,500 TRANSMISSION OF PANTOEA ANANATIS, CAUSAL AGENT OF CENTER ROT, BY THE SPECIES AND ITS PRESENCE IN THRIPS THROUGHOUT THE ONION GROWING SEAS SCONYERS, LAYLA E NORTH CAROLINA STATE UNIV 25 79,560 NATIONAL LEGUME RISK MANAGEMENT TOOL DEVELOPMENT PROJECT POULTRY SCIENCE RSCH COLLEGE DAVIS, ADAM J US POULTRY & EGG ASSOCIATION 60 4.298 EXPRESSION OF ZONA PELLUCIDA PROTEINS AS GENETIC MARKERS FOR IMPROV HEN FERTILITY US POULTRY & EGG ASSOCIATION 60 12.895 EXPRESSION OF ZONA PELLUCIDA PROTEINS AS GENETIC MARKERS FOR IMPROV HEN FERTILITY US POULTRY & EGG ASSOCIATION 60 12.895 EXPRESSION OF ZONA PELLUCIDA PROTEINS AS GENETIC MARKERS FOR IMPROV	GA FRUIT AND VEGETABLE FDN	50	3,000	,
MULLIS, STEPHEN W NORTH CAROLINA STATE UNIV 20 221,525 PREDICTING AND MANAGING TOMATO SPOTTED WILT VIRUS (TSWV) IN TOBACCO NISCHWITZ, CLAUDIA GA COMMODITY COMM PEANUTS 50 30,000 NEW MANAGEMENT APPROACHES TO CONTROL TSWV AND THE EFFECT OF MIXE INFECTIONS WITH TSWV AND OTHER VIRUSES ON YIELD IN PEANUT NORTH CAROLINA STATE UNIV 20 221,525 PREDICTING AND MANAGING TOMATO SPOTTED WILT VIRUS (TSWV) IN TOBACCO VIDALIA ONION COMMITTEE 50 7,500 TRANSMISSION OF PANTOEA ANANATIS, CAUSAL AGENT OF CENTER ROT, BY THE SPECIES AND ITS PRESENCE IN THRIPS THROUGHOUT THE ONION GROWING SEAS SCONYERS, LAYLA E NORTH CAROLINA STATE UNIV 25 79,560 NATIONAL LEGUME RISK MANAGEMENT TOOL DEVELOPMENT PROJECT POULTRY SCIENCE RSCH COLLEGE DAVIS, ADAM J US POULTRY & EGG ASSOCIATION 60 4,298 EXPRESSION OF ZONA PELLUCIDA PROTEINS AS GENETIC MARKERS FOR IMPROV HEN FERTILITY US POULTRY & EGG ASSOCIATION 60 12,895 EXPRESSION OF ZONA PELLUCIDA PROTEINS AS GENETIC MARKERS FOR IMPROV	NORTH CAROLINA STATE UNIV	20	221,525	PREDICTING AND MANAGING TOMATO SPOTTED WILT VIRUS (TSWV) IN TOBACCO
NORTH CAROLINA STATE UNIV 20 221,525 PREDICTING AND MANAGING TOMATO SPOTTED WILT VIRUS (TSWV) IN TOBACCO NISCHWITZ, CLAUDIA GA COMMODITY COMM PEANUTS 50 30,000 NEW MANAGEMENT APPROACHES TO CONTROL TSWV AND THE EFFECT OF MIXE INFECTIONS WITH TSWV AND OTHER VIRUSES ON YIELD IN PEANUT NORTH CAROLINA STATE UNIV 20 221,525 PREDICTING AND MANAGING TOMATO SPOTTED WILT VIRUS (TSWV) IN TOBACCO VIDALIA ONION COMMITTEE 50 7,500 TRANSMISSION OF PANTOEA ANANATIS, CAUSAL AGENT OF CENTER ROT, BY THE SPECIES AND ITS PRESENCE IN THRIPS THROUGHOUT THE ONION GROWING SEAS SCONYERS, LAYLA E NORTH CAROLINA STATE UNIV 25 79,560 NATIONAL LEGUME RISK MANAGEMENT TOOL DEVELOPMENT PROJECT POULTRY SCIENCE RSCH COLLEGE DAVIS, ADAM J US POULTRY & EGG ASSOCIATION 60 4,298 EXPRESSION OF ZONA PELLUCIDA PROTEINS AS GENETIC MARKERS FOR IMPROV HEN FERTILITY US POULTRY & EGG ASSOCIATION 60 12,895 EXPRESSION OF ZONA PELLUCIDA PROTEINS AS GENETIC MARKERS FOR IMPROV HEN FERTILITY EXPRESSION OF ZONA PELLUCIDA PROTEINS AS GENETIC MARKERS FOR IMPROV	VIDALIA ONION COMMITTEE	50	7,500	TRANSMISSION OF PANTOEA ANANATIS, CAUSAL AGENT OF CENTER ROT, BY THRIPS SPECIES AND ITS PRESENCE IN THRIPS THROUGHOUT THE ONION GROWING SEASON
NISCHWITZ, CLAUDIA GA COMMODITY COMM PEANUTS 50 30,000 NEW MANAGEMENT APPROACHES TO CONTROL TSWV AND THE EFFECT OF MIXE INFECTIONS WITH TSWV AND OTHER VIRUSES ON YIELD IN PEANUT NORTH CAROLINA STATE UNIV 20 221,525 PREDICTING AND MANAGING TOMATO SPOTTED WILT VIRUS (TSWV) IN TOBACCO VIDALIA ONION COMMITTEE 50 7,500 TRANSMISSION OF PANTOEA ANANATIS, CAUSAL AGENT OF CENTER ROT, BY THIS SPECIES AND ITS PRESENCE IN THRIPS THROUGHOUT THE ONION GROWING SEAS SCONYERS, LAYLA E NORTH CAROLINA STATE UNIV 25 79,560 NATIONAL LEGUME RISK MANAGEMENT TOOL DEVELOPMENT PROJECT POULTRY SCIENCE RSCH COLLEGE DAVIS, ADAM J US POULTRY & EGG ASSOCIATION 60 4,298 EXPRESSION OF ZONA PELLUCIDA PROTEINS AS GENETIC MARKERS FOR IMPROV HEN FERTILITY US POULTRY & EGG ASSOCIATION 60 12,895 EXPRESSION OF ZONA PELLUCIDA PROTEINS AS GENETIC MARKERS FOR IMPROV	MULLIS, STEPHEN W			
GA COMMODITY COMM PEANUTS 50 30,000 NEW MANAGEMENT APPROACHES TO CONTROL TSWV AND THE EFFECT OF MIXE INFECTIONS WITH TSWV AND OTHER VIRUSES ON YIELD IN PEANUT NORTH CAROLINA STATE UNIV 20 221,525 PREDICTING AND MANAGING TOMATO SPOTTED WILT VIRUS (TSWV) IN TOBACCO VIDALIA ONION COMMITTEE 50 7,500 TRANSMISSION OF PANTOEA ANANATIS, CAUSAL AGENT OF CENTER ROT, BY THIS SPECIES AND ITS PRESENCE IN THRIPS THROUGHOUT THE ONION GROWING SEAS SCONYERS, LAYLA E NORTH CAROLINA STATE UNIV 25 79,560 NATIONAL LEGUME RISK MANAGEMENT TOOL DEVELOPMENT PROJECT POULTRY SCIENCE RSCH COLLEGE DAVIS, ADAM J US POULTRY & EGG ASSOCIATION 60 4,298 EXPRESSION OF ZONA PELLUCIDA PROTEINS AS GENETIC MARKERS FOR IMPROVHEN FERTILITY US POULTRY & EGG ASSOCIATION 60 12,895 EXPRESSION OF ZONA PELLUCIDA PROTEINS AS GENETIC MARKERS FOR IMPROVHEN FERTILITY	NORTH CAROLINA STATE UNIV	20	221,525	PREDICTING AND MANAGING TOMATO SPOTTED WILT VIRUS (TSWV) IN TOBACCO
GA COMMODITY COMM PEANUTS 50 30,000 NEW MANAGEMENT APPROACHES TO CONTROL TSWV AND THE EFFECT OF MIXE INFECTIONS WITH TSWV AND OTHER VIRUSES ON YIELD IN PEANUT NORTH CAROLINA STATE UNIV 20 221,525 PREDICTING AND MANAGING TOMATO SPOTTED WILT VIRUS (TSWV) IN TOBACCO VIDALIA ONION COMMITTEE 50 7,500 TRANSMISSION OF PANTOEA ANANATIS, CAUSAL AGENT OF CENTER ROT, BY THIS SPECIES AND ITS PRESENCE IN THRIPS THROUGHOUT THE ONION GROWING SEAS SCONYERS, LAYLA E NORTH CAROLINA STATE UNIV 25 79,560 NATIONAL LEGUME RISK MANAGEMENT TOOL DEVELOPMENT PROJECT POULTRY SCIENCE RSCH COLLEGE DAVIS, ADAM J US POULTRY & EGG ASSOCIATION 60 4,298 EXPRESSION OF ZONA PELLUCIDA PROTEINS AS GENETIC MARKERS FOR IMPROVHEN FERTILITY US POULTRY & EGG ASSOCIATION 60 12,895 EXPRESSION OF ZONA PELLUCIDA PROTEINS AS GENETIC MARKERS FOR IMPROVHEN FERTILITY				
VIDALIA ONION COMMITTEE 50 7,500 TRANSMISSION OF PANTOEA ANANATIS, CAUSAL AGENT OF CENTER ROT, BY THI SPECIES AND ITS PRESENCE IN THRIPS THROUGHOUT THE ONION GROWING SEAS SCONYERS, LAYLA E NORTH CAROLINA STATE UNIV 25 79,560 NATIONAL LEGUME RISK MANAGEMENT TOOL DEVELOPMENT PROJECT POULTRY SCIENCE RSCH COLLEGE DAVIS, ADAM J US POULTRY & EGG ASSOCIATION 60 4,298 EXPRESSION OF ZONA PELLUCIDA PROTEINS AS GENETIC MARKERS FOR IMPROVHEN FERTILITY US POULTRY & EGG ASSOCIATION 60 12,895 EXPRESSION OF ZONA PELLUCIDA PROTEINS AS GENETIC MARKERS FOR IMPROVHEN FERTILITY	*	50	30,000	
SCONYERS, LAYLA E NORTH CAROLINA STATE UNIV 25 79,560 NATIONAL LEGUME RISK MANAGEMENT TOOL DEVELOPMENT PROJECT POULTRY SCIENCE RSCH COLLEGE DAVIS, ADAM J US POULTRY & EGG ASSOCIATION 60 4,298 EXPRESSION OF ZONA PELLUCIDA PROTEINS AS GENETIC MARKERS FOR IMPROVHEN FERTILITY US POULTRY & EGG ASSOCIATION 60 12,895 EXPRESSION OF ZONA PELLUCIDA PROTEINS AS GENETIC MARKERS FOR IMPROV	NORTH CAROLINA STATE UNIV	20	221,525	PREDICTING AND MANAGING TOMATO SPOTTED WILT VIRUS (TSWV) IN TOBACCO
NORTH CAROLINA STATE UNIV 25 79,560 NATIONAL LEGUME RISK MANAGEMENT TOOL DEVELOPMENT PROJECT POULTRY SCIENCE RSCH COLLEGE DAVIS, ADAM J US POULTRY & EGG ASSOCIATION 60 4,298 EXPRESSION OF ZONA PELLUCIDA PROTEINS AS GENETIC MARKERS FOR IMPROVHEN FERTILITY US POULTRY & EGG ASSOCIATION 60 12,895 EXPRESSION OF ZONA PELLUCIDA PROTEINS AS GENETIC MARKERS FOR IMPROV	VIDALIA ONION COMMITTEE	50	7,500	TRANSMISSION OF PANTOEA ANANATIS, CAUSAL AGENT OF CENTER ROT, BY THRIPS SPECIES AND ITS PRESENCE IN THRIPS THROUGHOUT THE ONION GROWING SEASON
DAVIS, ADAM J US POULTRY & EGG ASSOCIATION 60 4,298 EXPRESSION OF ZONA PELLUCIDA PROTEINS AS GENETIC MARKERS FOR IMPROV HEN FERTILITY US POULTRY & EGG ASSOCIATION 60 12,895 EXPRESSION OF ZONA PELLUCIDA PROTEINS AS GENETIC MARKERS FOR IMPROV		25	79,560	NATIONAL LEGUME RISK MANAGEMENT TOOL DEVELOPMENT PROJECT
US POULTRY & EGG ASSOCIATION 60 4,298 EXPRESSION OF ZONA PELLUCIDA PROTEINS AS GENETIC MARKERS FOR IMPROV HEN FERTILITY US POULTRY & EGG ASSOCIATION 60 12,895 EXPRESSION OF ZONA PELLUCIDA PROTEINS AS GENETIC MARKERS FOR IMPROV	POULTRY SCIENCE RSCH COLLEGE			
US POULTRY & EGG ASSOCIATION 60 12,895 EXPRESSION OF ZONA PELLUCIDA PROTEINS AS GENETIC MARKERS FOR IMPROV	DAVIS, ADAM J			
	US POULTRY & EGG ASSOCIATION	60	4,298	
	US POULTRY & EGG ASSOCIATION	60	12,895	

College/Department/Investigator/Sponsor	% Credit OSP	Total Amount	Title
Conege/Department/Investigator/Sponsor	OSP	Amount	The
UOFGA RESEARCH FOUNDATION INC	100	146	TO DISBURSE FUNDS EARNED FROM ROYALTY TO THE INVENTORS RESEARCH PROJECT.
MCDOUGALD, LARRY R			
UOFGA RESEARCH FOUNDATION INC	100	146	TO DISBURSE FUNDS EARNED FROM ROYALTY TO THE INVESTORS RESEARCH PROJECT.
VARIOUS-INCOME	100	5,000	RESEARCH ON MICROBIOLOGY OF HARD COOKED EGGS
VARIOUS-INCOME	100	3,000	RESEARCH ON MICROBIOLOGY OF HARD COOKED EGGS
VARIOUS-INCOME	100	7,500	VARIOUS RESEARCH FOR DR. LARRY MCDOUGALD
VARIOUS-INCOME	100	2,500	VARIOUS RESEARCH FOR DR. LARRY MCDOUGALD
VARIOUS-INCOME	100	10,475	VARIOUS RESEARCH FOR DR. LARRY MCDOUGALD
VARIOUS-INCOME	100	4,975	VARIOUS RESEARCH FOR DR. LARRY MCDOUGALD
VARIOUS-INCOME	100	5,500	VARIOUS RESEARCH FOR DR. LARRY MCDOUGALD
VARIOUS-INCOME	100	5,000	VARIOUS RESEARCH FOR DR. LARRY MCDOUGALD
RUSSELL, SCOTT M			
VARIOUS-INCOME	100	10,908	VARIOUS INCOME
VARIOUS-INCOME	100	7,070	VARIOUS INCOME
VARIOUS-INCOME	100	5,270	VARIOUS INCOME
VARIOUS-INCOME	100	10,380	VARIOUS INCOME
VARIOUS-INCOME	100	9,755	VARIOUS INCOME
COLL OF AGRIC & ENV SCI - GEN AG - DEAN & DIRECTORS OFFICE			
ANGLE, JAY SCOTT			
US DEPARTMENT OF AGRICULTURE	100	20,000	CADMIUM PHYTOREMEDIATION OF CONTAMINATED PADDY SOILS IN THAILAND
EASON, MARCUS A			
ARCH FOUNDATION	100	15,000	GRIFFIN BOTANICAL GARDEN WELCOME CENTER
UOFGA RESEARCH FOUNDATION INC	100	0	
UOFGA RESEARCH FOUNDATION INC	100	0	
US DEPARTMENT OF AGRICULTURE	100	-6,622	TASK ORDER
PROFFER, TEDDY			
UOFGA FOUNDATION	100	4,000	UGA FOUNDATION D W BROOKS AG FUND 30R3230 7732300
AG. LEAD, EDUC & COMM			
HERREN, RAY V	100	co 520	DEVELODING CHIRDICH LING FOR FEG SCHOOLS
US DEPARTMENT OF AGRICULTURE US DEPARTMENT OF AGRICULTURE	100 100	,	DEVELOPING CURRICULUMS FOR FFG SCHOOLS AGRICULTURAL EDUCATION REFORM IN ARMENIA
AGRICULTURAL & APPLIED ECONOM			
BERGSTROM, JOHN			
USDA FOREST SERVICE	100	25,000	ECOSYSTEM SERVICES IN THE URBAN/WILDLAND INTERFACE PHASE I
LOHR, LUANNE			
US DEPARTMENT OF AGRICULTURE	100	107,800	ANALYZING THE MARKETING CHANNEL DECISIONS OF ORGANIC PRODUCERS
US DEPARTMENT OF AGRICULTURE	4	145,781	CERTIFICATE PROGRAM IN ORGANIC AGRICULTURE AT THE UNIVERSITY OF GEORGIA
MULLEN, JEFFREY DANIEL			
GA SOIL/WATER CONSERVATION COM	50	154,272	POULTRY LITTER TRADING STUDY
ANIMAL AND DAIRY SCIENCE			
AZAIN, MICHAEL J	100	4.500	ACQUIRITION OF COORS AND SERVICES
US DEPARTMENT OF AGRICULTURE US DEPARTMENT OF AGRICULTURE	100 100		ACQUISITION OF GOODS AND SERVICES ACQUISITION OF GOODS AND SERVICES
VARIOUS-INCOME	100		VARIOUS RESEARCH GIFTS

	% Credit	Total	
llege/Department/Investigator/Sponsor	OSP	Amount	Title
VARIOUS-INCOME	100	2,250	VARIOUS RESEARCH GIFTS
VARIOUS-INCOME	100		VARIOUS RESEARCH GIFTS
VARIOUS-INCOME	100	432	VARIOUS RESEARCH GIFTS
BERTRAND, JOSEPH K			
AMER BRAHMAN BREEDERS ASSN	100	5,000	THE DETERMINATION OF GENETIC DIFFERENCES IN BRAHMAN CATTLE ON A NATIONA BASIS
AMERICAN ANGUS ASSOC	100	10,000	GENETIC EVALUATION FOR CALVING EASE IN AMERICAN ANGUS CATTLE
BEEFMASTERS BREEDERS UNIVERSAL	100	5,000	DETERMINATION OF GENETIC DIFFERENCES IN BEEFMASTER CATTLE
FROETSCHEL, MARK A			
PFIZER ANIMAL HEALTH	100	42,600	LIVESTOCK LEAD SEEKING PERFORMANCE
UNIVERSITY OF FLORIDA	70	20,000	ANIONIC SALTS PRE-PARTUM AND SUPPLEMENTAL FAT POST PARTUM TO IMPROVE HEALTH AND PRODUCTIVITY OF LACTATING DAIRY CATTLE
MISZTAL, IGNACY			
SMITHFIELD PREMIUM GENETICS	80	50,000	GENETIC ANALYSES OF PUREBREDS BASED ON CROSSBRED PERFORMANCE WITH EMPHASIS ON MORTALITY AND MORBIDITY
NICKERSON, STEPHEN C			
UOFGA RESEARCH FOUNDATION INC	100	61	VARIOUS INCOME
UOFGA RESEARCH FOUNDATION INC	100	1,341	VARIOUS INCOME
VARIOUS-INCOME	100	300	VARIOUS RESEARCH GIFTS FOR SUPPORT OF GIFT MEAT JUDGING PROGRAM.
VARIOUS-INCOME	100	890	VARIOUS RESEARCH GIFTS FOR SUPPORT OF GIFT MEAT JUDGING PROGRAM.
VARIOUS-INCOME	100	200	VARIOUS RESEARCH GIFTS FOR SUPPORT OF GIFT MEAT JUDGING PROGRAM.
VARIOUS-INCOME	100	1,500	VARIOUS RESEARCH GIFTS FOR SUPPORT OF GIFT MEAT JUDGING PROGRAM.
PRINGLE, TIMOTHY D			
TEXAS A&M UNIVERSITY	100	7,100	2007 NATIONAL MARKET COW AND BULL QUALITY AUDIT: A SURVEY OF PRODUCER-
UNIVERSITY OF FLORIDA	5	20,000	RELATED DEFECTS IN MARKET COWS AND BULLS ANIONIC SALTS PRE-PARTUM AND SUPPLEMENTAL FAT POST PARTUM TO IMPROVE HEALTH AND PRODUCTIVITY OF LACTATING DAIRY CATTLE
TURNER, KARI K			
UNIVERSITY OF FLORIDA	5	20,000	ANIONIC SALTS PRE-PARTUM AND SUPPLEMENTAL FAT POST PARTUM TO IMPROVE HEALTH AND PRODUCTIVITY OF LACTATING DAIRY CATTLE
ASSOC DEAN'S OFF ACADEMIC AFFAI			
SMIT, CHRISTIAN J ENDOWMENT	100	10,000	RECRUITMENT EFFORTS-DAWSON FUNDS UGA FOUNDATION 6029RN629006
NO OGIGLE AGNICIT ENGINEENING			
BIOLOGICAL AGRICUL ENGINEERING DAS, KESHAV C			
CITY OF DALTON	50	49,910	MICROALGAE MEDIATED BIODIESEL PRODUCTION USING DALTON UTILITIES WASTEWATER
MEADWESTVACO	20	5,000	ETHANOL PRODUCTION FROM PULP AND PAPER SLUDGE
NORTH CAROLINA STATE UNIV	12	17,090	USE OF CHAR AND ACTIVE CARBON FOR THE REDUCTION OF NH3 EMISSIONS FROM POULTRY WASTES
PARTNERS FOR PEOPLE & PLACE IN	25	9,970	HAITI BIOMASS ENERGY PILOT PROJECT
US ENVIRONMENTAL PROTECTN AGCY	25	58,000	ENERGY AND BIO-OIL PRODUCTION FROM POULTRY LITTER USING FRACTIONATION AND PYROLSIS
VIRGINIA TOBACCO INDEMN & COMM	50	7,039	EVALUATION AND ASSESSMENT OF THE PYROLYSIS TECHNOLOGY BY RENEWABLE OIL INTERNATIONAL, LLC
EITEMAN, MARK ANDREW			
CONSORTIUM FOR PLANT BIOTECH R	50	97,500	A METABOLIC ENGINEERING APPROACH TO IMPROVE PROTEIN PRODUCTION
CONSORTIUM FOR PLANT BIOTECH R	50	1,000	A METABOLIC ENGINEERING APPROACH TO IMPROVE PROTEIN PRODUCTION
RDC & A HOLDING, LLC	33	7,426	HYDROLOYSIS AND FERMENTATION OF RENDERED BAKERY WASTE

	% Credit	Total	
e/Department/Investigator/Sponsor	OSP	Amount	Title
US DEPARTMENT OF ENERGY	34	135,565	PROCESS DESIGN FOR THE BIOCATALYSIS OF VALUE-ADDED CHEMICALS FROM CARBON DIOXIDE
FOUTZ, TIMOTHY LEE			
JACKSON COUNTY SCHOOL SYSTEM	50	70,404	INTEGRATING MATHEMATICS AND SCIENCE WITH ENGINEERING-YEAR 3
GATTIE, DAVID K			
CARTER & SLOOPE INC	33	72,407	CITY OF PORTAL, GA WATERSHED ASSESSMENT AND PROTECTIONG PLAN
CITY OF CARNESVILLE	33	74,408	CITY OF CARNESVILLE/FRANKLIN COUNTY GEORGIA WATERSHED ASSESSMENT AND PROTECTION PLAN
UTAH STATE UNIVERSITY	25	196,982	NATIONAL CENTER FOR ENGINEERING AND TECHNOLOGY EDUCATION
KASTNER, JAMES R			
US DEPARTMENT OF ENERGY	33	135,565	PROCESS DESIGN FOR THE BIOCATALYSIS OF VALUE-ADDED CHEMICALS FROM CARBON DIOXIDE
KISAALITA, WILLIAM S			
AMERICAN SOC OF MECHANICAL ENG	50	1,500	ASME SCHOLARSHIP ACCOUNT
MCCLENDON, RONALD W			
GA COMMODITY COMM PEANUTS	30	10,000	DEVELOPMENT OF A WEB-BASED IRRIGATION SCHEDULER BASED ON LOCAL WEATHE INFORMATION
SELLERS, JACKIE			
CARTER & SLOOPE INC	34	72,407	CITY OF PORTAL, GA WATERSHED ASSESSMENT AND PROTECTIONG PLAN
CITY OF CARNESVILLE	34	74,408	CITY OF CARNESVILLE/FRANKLIN COUNTY GEORGIA WATERSHED ASSESSMENT AND PROTECTION PLAN
GA DEPT OF NATURAL RESOURCES	100	32,000	COOPERATIVE AGREEMENT BETWEEN P2AD OF GADNR AND UGA RESEARCH FOUNDATION FY07
SOUTHERN COMPANY SERVICES	10	80,555	ATHENS, GEORGIA BIOMASS ENERGY STUDY
STOOKSBURY, DAVID E			
FLORIDA STATE UNIVERSITY	50	182,461	DECISION SUPPORT SYSTEM FOR REDUCING AGRICULTURAL RISKS CAUSED BY CLIMATE VARIABILITY (USDA)
UNIVERSITY OF MIAMI	50	50,000	CLIMATE INFORMATION SYSTEM FOR AGRICULTURE AND WATER RESOURCE MANAGEMENT IN THE SOUTHEAST USA (USDC)
THOMPSON, SIDNEY A			
JACKSON COUNTY SCHOOL SYSTEM	50	70,404	INTEGRATING MATHEMATICS AND SCIENCE WITH ENGINEERING-YEAR 3
NORTH CAROLINA STATE UNIV	33	20,000	FRACTIONATION AND PYROLYSIS TO PRODUCE ENERGY EFFICIENT VALUE ADDED PRODUCTS FROM POULTRY LITTER
US ENVIRONMENTAL PROTECTN AGCY	24	58,000	ENERGY AND BIO-OIL PRODUCTION FROM POULTRY LITTER USING FRACTIONATION AND PYROLSIS
US POULTRY & EGG ASSOCIATION	5	45,571	MONITORING AMMONIA AND PARTICULATE MATTER CONCENTRATIONS AT PROPERTY FENCE LINES (WINTER MEASUREMENTS)
UTAH STATE UNIVERSITY	25	196,982	NATIONAL CENTER FOR ENGINEERING AND TECHNOLOGY EDUCATION
THREADGILL, ERNEST DALE			
UOFGA FOUNDATION	100	1,200	UGA FOUNDATION LOWRY H GILLESPIE JR ENGINEERING ENDOWMENT 50S4981 AND $40\mathrm{S}4980$

	% Credit	Total	
ege/Department/Investigator/Sponsor	OSP	Amount	Title
TOLLNER, ERNEST WILLIAM			
OREGON STATE UNIVERSITY	100	50,000	HYDRAULIC, WATER QUALITY AND SOCIAL ASSESSMENT OF THE NZOIA BASIN, KEN FISHERY
CROP & SOIL SCIENCES			
BERTSCH, PAUL M			
US DEPARTMENT OF ENERGY	100	0	SREL PROGRAM INCOME ACCOUNT
US DEPARTMENT OF ENERGY	100	5,500	SREL PROGRAM INCOME ACCOUNT
US DEPARTMENT OF ENERGY	100	15,081	SREL PROGRAM INCOME ACCOUNT
US DEPARTMENT OF ENERGY	100	38,752	SREL PROGRAM INCOME ACCOUNT
US DEPARTMENT OF ENERGY	100	28,051	SREL PROGRAM INCOME ACCOUNT
BOERMA, HENRY ROGER			
GA COMMODITY COMM SOYBEANS	100	20,000	DEVELOPMENT OF A RUST RESISTANT ROUNDUP READY SOYBEAN WITH A SUPERIO POULTRY MEAL
GA COMMODITY COMM SOYBEANS	30	10,000	TOWARDS EFFECTIVE INSECT RESISTANCE
UNITED SOYBEAN BOARD	100		CONFIRMATION, FINE MAPPING, AND COMMERCIALIZATION OF YIELD ENHANCING
US DEPARTMENT OF AGRICULTURE	100	68,274	ALLELES FROM A JAPANESE GERMPLASM IDENTIFICATION AND UTILIZATION OF EXOTIC GERMPLASM TO IMPROVE SOYBEAN PRODUCTIVITY
US DEPARTMENT OF AGRICULTURE	100	57,700	DEVELOPMENT OF HI-PRO SOYBEAN MEAL WITH ENHANCED FUNCTIONALITY AND FEEDING EFFICIENCY
US DEPARTMENT OF AGRICULTURE	100	57,700	DEVELOPMENT OF HI-PRO SOYBEAN MEAL WITH ENHANCED FUNCTIONALITY AND FEEDING EFFICIENCY
US DEPARTMENT OF AGRICULTURE	100	94,000	DROUGHT STRESS IN GEORGIA
US DEPARTMENT OF AGRICULTURE	100	165,110	DEVELOPMENT OF LOW-SATURATED SUBSTITUTES FOR PARTIALLY HYDROGENATE SOYBEAN OIL
VARIOUS-INCOME	100	2,064	VARIOUS RESEARCH DONATIONS @ THE PI'S DISCRECTION
VARIOUS-INCOME	100	1,056	VARIOUS RESEARCH DONATIONS @ THE PI'S DISCRECTION
BOUTON, JOSEPH H			
VARIOUS-INCOME	100	2,500	VARIOUS RESEARCH GIFTS FOR DR. BOUTON
BRUMMER, EDWARD CHARLES			
GRASSLANZ TECHNOLOGY	100	50,000	COLLABORATIVE RESEARCH TO DEVELOP AND COMMERCIALIZE NEW TALL FESCUR CULTIVARS WITH NON-TOXIC ENDOPHYTE FOR PASTURES IN THE US
SAMUEL ROBERTS NOBLE FDN	100	32,580	EVALUATION OF NOBLE BREEDING LINES OF ALUMINUM TOLERANT ALFALFA AND SWITCHGRASS (SCHEDULE 5)
VARIOUS-INCOME	100	2,500	VARIOUS RESEARCH GIFTS FOR DR. BRUMMER
CABRERA, MIGUEL L			
NORTH CAROLINA STATE UNIV	12	17,090	USE OF CHAR AND ACTIVE CARBON FOR THE REDUCTION OF NH3 EMISSIONS FROM POULTRY WASTES
US ENVIRONMENTAL PROTECTN AGCY	30	695,620	FATE OF HORMONES IN WASTE FROM CONFINED BROILER FEEDING OPERATIONS
DEVOS, KATRIEN MARTHA			
NATIONAL SCIENCE FOUNDATION	20	741,499	ACQUISITION OF GROWTH CHAMBERS FOR THE UNIVERSITY OF GEORGIA LIFE SCIED PLANT GROWTH FACILITY
HARTEL, PETER G			
US ENVIRONMENTAL PROTECTN AGCY	20	695,620	FATE OF HORMONES IN WASTE FROM CONFINED BROILER FEEDING OPERATIONS
HILL, NICHOLAS S			
UOFGA RESEARCH FOUNDATION INC	100	167	UGARF-ROYALTY RESEARCH HILL
UOFGA RESEARCH FOUNDATION INC	100	167	UGARF-ROYALTY RESEARCH HILL
UOFGA RESEARCH FOUNDATION INC	100	166	UGARF-ROYALTY RESEARCH HILL
UOFGA RESEARCH FOUNDATION INC	100		UGARF-ROYALTY RESEARCH HILL

Department/Investigator/Sponsor	% Credit OSP	Total Amount	Title
		- mount	
KNAPP, STEVEN J	100	146 107	MALEGUE AD DECEDING TOOLS AND GENOMICS DESCRIBED FOR STEDULING
SEMINIS INC.	100	146,197	MOLECULAR BREEDING TOOLS AND GENOMICS RESOURCES FOR CITRULLUS
US DEPARTMENT OF AGRICULTURE	100	500,000	COMPARATIVE GENOMICS, NUCLEOTIDE DIVERSITY AND KARYOTYPIC EVOLUTION IN ARACHIS
MILLER, WILLIAM P			
GA INSTITUTE OF TECHNOLOGY	25	18,000	CHARACTERIZING NUTRIENT RELEASES FROM SOUTHEASTERN PIEDMONT LAKE SEDIMENTS
UOFGA RESEARCH FOUNDATION INC	100	100,000	COVERDELL OPER&MAINT MILLER
PARROTT, WAYNE ALLEN			
GA COMMODITY COMM SOYBEANS	40	10,000	TOWARDS EFFECTIVE INSECT RESISTANCE
UNITED SOYBEAN BOARD	50	· ·	CENTER FOR SOYBEAN TISSUE CULTURE AND GENETIC
UOFGA RESEARCH FOUNDATION INC	100		UGARF-ROYALTY RESEARCH PARROTT
UOFGA RESEARCH FOUNDATION INC	100		
		,	
US DEPARTMENT OF AGRICULTURE	100	10,000	GENETIC MODIFICATION TO IMPROVE SOYBEAN UTILIZATION AS FISH FEED
RADCLIFFE, DAVID E			
TEXAS COOPERATIVE EXTENSION	25	3,318	SOUTHERN REGION EXTENSION WATER QUALITY PROJECT USDA - CSREES: FIELD
		,	SCALE TESTING OF MATURE WASTEWATER DRAINFIELD SYSTEMS
US ENVIRONMENTAL PROTECTN AGCY	20	695,620	FATE OF HORMONES IN WASTE FROM CONFINED BROILER FEEDING OPERATIONS
SHILLING, DONN G			
US DEPARTMENT OF AGRICULTURE	100	225,000	USING ASSOCIATION MAPPING TO IDENTIFY MARKERS FOR CELL WALL CONSTITUENT
WADIOUS INCOME	100	000	AND BIOMASS YIELD IN ALFALFA
VARIOUS INCOME			CULTIVAL ROYALTIES CSS SMITH
VARIOUS INCOME	100		CULTIVAL ROYALTIES CSS SMITH
VARIOUS-INCOME	100		CULTIVAL ROYALTIES COS SMITH
VARIOUS INCOME	100		CULTIVAL ROYALTIES CSS SMITH
VARIOUS INCOME	100		CULTIVAL ROYALTIES CSS SMITH
VARIOUS-INCOME	100	,	CULTIVAL ROYALTIES-CSS-SMITH
VARIOUS-INCOME	100		CULTIVAL ROYALTIES-CSS-SMITH
VARIOUS-INCOME	100		CULTIVAL ROYALTIES-CSS-SMITH
VARIOUS-INCOME	100		CULTIVAL ROYALTIES-CSS-SMITH
VARIOUS-INCOME	100	- ,	VARIOUS RESEARCH GIFTS
VARIOUS-INCOME	100	15,000	VARIOUS RESEARCH GIFTS
VENCILL, WILLIAM K	100	0.000	MEDDICIDE CITEM A DOMED PROCED AND FOR MEDDICIDE DECICITA AND CONTROL OF CORD
GA COMMODITY COMM COTTON	100	8,000	HERBICIDE STEWARDSHIP PROGRAMS FOR HERBICIDE-RESISTANT COTTON IN GEORGI
US ENVIRONMENTAL PROTECTN AGCY	5	695,620	FATE OF HORMONES IN WASTE FROM CONFINED BROILER FEEDING OPERATIONS
WEST, LARRY T			
CESU - GULF	100	74,800	ORDER 1 SOIL SURVEY, LANDSCAPE ATTRIBUTES AND SIMULATION MODELING TO
			PREDICT SEASONAL SATURATION OF PLINTHIC SOILS
GA DEPT OF HUMAN RESOURCES	100	0	PROGRAM INCOME ACCOUNT FOR OUTSIDE TRAINING PARTICIPANTS GOES WITH ACCOUNT 2631RE671374
GA DEPT OF HUMAN RESOURCES	100	413	PROGRAM INCOME ACCOUNT FOR OUTSIDE TRAINING PARTICIPANTS GOES WITH ACCOUNT 2631RE671374
GA DEPT OF HUMAN RESOURCES	100	3,450	PROGRAM INCOME ACCOUNT FOR OUTSIDE TRAINING PARTICIPANTS GOES WITH ACCOUNT 2631RE671374
GA DEPT OF HUMAN RESOURCES	100	10,500	PROGRAM INCOME ACCOUNT FOR OUTSIDE TRAINING PARTICIPANTS GOES WITH ACCOUNT 2631RE671374
GA DEPT OF HUMAN RESOURCES	100	5,000	PROGRAM INCOME ACCOUNT FOR OUTSIDE TRAINING PARTICIPANTS GOES WITH ACCOUNT 2631RE671374
GA DEPT OF HUMAN RESOURCES	100	8,180	PROGRAM INCOME ACCOUNT FOR OUTSIDE TRAINING PARTICIPANTS GOES WITH ACCOUNT 2631RE671374
GA DEPT OF HUMAN RESOURCES	100	20,295	PROGRAM INCOME ACCOUNT FOR OUTSIDE TRAINING PARTICIPANTS GOES WITH ACCOUNT 2631RE671374
GA DEPT OF HUMAN RESOURCES	70	60,638	DHR ENVIRONMENTAL HEALTH SPECIALIST TRAINING PROGRAM

'allaga/Danartmant/Invactigator/Spansor	% Credit OSP	Total Amount	Title
ollege/Department/Investigator/Sponsor	USP	Amount	THE
TEXAS COOPERATIVE EXTENSION	25	3,318	SOUTHERN REGION EXTENSION WATER QUALITY PROJECT USDA - CSREES: FIELD SCALE TESTING OF MATURE WASTEWATER DRAINFIELD SYSTEMS
ENTOMOLOGY			
ADANG, MICHAEL J			
INSECTIGEN, INC.	100	50,000	DEVELOPMENT OF A BTBOOSTER PRODUCT THAT ENHANCES THE TOXICITY OF BT BIOPESTICIDES TO BEETLE LARVAE (COLORADO POTATO BEETLE AND WHITE GRUBS)
UOFGA RESEARCH FOUNDATION INC	100	63	TO DISBURSE FUNDS THAT WERE EARNED FROM ROYALTIES TO THE INVENTORS RESEARCH PROGRAM
UOFGA RESEARCH FOUNDATION INC	100	38	TO DISBURSE FUNDS THAT WERE EARNED FROM ROYALTIES TO THE INVENTORS RESEARCH PROGRAM
UOFGA RESEARCH FOUNDATION INC	100	210	TO DISBURSE FUNDS THAT WERE EARNED FROM ROYALTIES TO THE INVENTORS DEPARTMENT
UOFGA RESEARCH FOUNDATION INC	100	127	TO DISBURSE FUNDS THAT WERE EARNED FROM ROYALTIES TO THE INVENTORS DEPARTMENT
ALL, JOHN N			
GA COMMODITY COMM SOYBEANS	30	10,000	TOWARDS EFFECTIVE INSECT RESISTANCE
GA COMMODITY COMM SOYBEANS	100	10,000	RISK ADVERSE EVALUATION OF BENNING SOYBEAN VALUE ADDED TRAITS FOR INSECT HAZRD AND POTENTIAL FOR IPM
UOFGA RESEARCH FOUNDATION INC	100	18,000	COMPUTER IMAGE ANALYSIS SYSTEM FOR MEASUREMENT OF INSECT DAMAGE IN SOYBEAN RESISTANCE RESEARCH
VARIOUS-INCOME	100	18,000	VARIOUS INCOME
VARIOUS-INCOME	100	7,000	VARIOUS INCOME
VARIOUS-INCOME	100	2,000	VARIOUS INCOME
BATZER, DAROLD P			
GA INSTITUTE OF TECHNOLOGY	100	18,000	RESTORATION OF FLOOD PULSES TO THE LOWER SAVANNAH RIVER: RESPONSES OF FLOODPLAIN INVERTEBRATES AND FISH
SOCIETY OF WETLANDS SCIENTIST	100	26,361	WETLANDS EDITOR IN CHIEF FINANCIAL PLAN:2006-2007
USDA FOREST SERVICE	100	70,000	DIVERSITY, DISTRIBUTION AND ABUNDANCE OF BEETLES ASSOCIATED WITH DEAD WOOD OF THE SAVANNAH RIVER SITE
BERISFORD, CHARLES W			
GA FORESTRY COMMISSION	100	15,000	A LABORATORY FOR PRODUCTION OF PREDATORS OF THE HEMLOCK WOOLLY ADELGID
TURNER FOUNDATION INC	100	37,500	BIOLOGICAL CONTROL OF THE HEMLOCK WOOLLY ADELGID
US DEPARTMENT OF AGRICULTURE	100	58,000	EFFECTS OF SOIL-INJECTED INSECTICIDES FOR HEMLOCK WOOLLY ADELGID CONTROL ON AQUATIC AND SELECTED TERRESTRIAL INSECTS
US DEPARTMENT OF AGRICULTURE	100	50,000	ESTABLISHMENT OF A FACILITY FOR REARING PREDATORS OF THE HEMLOCK WOOLLY ADELGID_(APHIS)
US DEPARTMENT OF AGRICULTURE	100	18,000	PRODUCTION OF SCYMNUS SPP. BEETLES FOR BIOLOGICAL CONTROL OF THE HEMLOCK WOOLLY ADELGID
BROWN, MARK R			
INTL ATOMIC ENERGY AGENCY	100	9,478	FLIGHT PREFORMANCE OR IRRADIATED MALE ANOPHELES ARABIENSIS
NATIONAL INSTITUTES OF HEALTH	80	211,680	ENDOCRINOLOGY OF MOSQUITO REPRODUCTION (2521-RC293244
NATIONAL INSTITUTES OF HEALTH	80	52,920	ENDOCRINOLOGY OF MOSQUITO REPRODUCTION (2521-RC293244
ESPELIE, KARL E			
SPECIAL OLYMPICS	100	3,500	ATLANTOAXIAL INSTABILITY LETERATURE REVIEW
HORTON, DAN L			
US DEPARTMENT OF AGRICULTURE	25	313,515	OUT OF SEASON SMALL FRUIT PRODUCTION FOR IMPROVED PROFITABILITY OF ORGANIC FARMING
MCHUGH, JOSEPH V			
LOUISIANA STATE UNIVERSITY	100	16,724	BEETLES AND THEIR YEAST ASSOCIATES FROM BASIDIOCARP HABITATS (NSF)
NATIONAL SCIENCE FOUNDATION	100	100,000	BUILDING TAXONOMIC EXPERTISE IN CUCUJOIDEA: MONOGRAPHIC AND PHYLOGENETIC STUDIES OF THE CERYLONID SERIES
NATIONAL SCIENCE FOUNDATION	100	173,124	BUILDING TAXONOMIC EXPERTISE IN CUCUJOIDEA: MONOGRAPHIC AND PHYLOGENETIC STUDIES OF THE CERYLONID SERIES

	% Credit	Total	
gge/Department/Investigator/Sponsor	OSP	Amount	Title
NATIONAL SCIENCE FOUNDATION	100	131,246	BUILDING TAXONOMIC EXPERTISE IN CUCUJOIDEA: MONOGRAPHIC AND PHYLOGENETIC STUDIES OF THE CERYLONID SERIES
NATIONAL SCIENCE FOUNDATION	100	12,000	PEET: BUILDING TAXONOMIC EXPERTISE IN CUCUJOIDEA: MONOGRAPHIC AND PHYLOGENETIC STUDIES OF THE CERYLONID SERIESREU SUPPLEMENT
NOBLET, RAYMOND			
UOFGA FOUNDATION	100	1,431	MYRON SCHAER HONEY BEE FUND
VARIOUS-INCOME	100	200	VARIOUS INCOME
VARIOUS-INCOME	100		VARIOUS INCOME
VARIOUS-INCOME	100		VARIOUS INCOME
STRAND, MICHAEL R			
NATIONAL INSTITUTES OF HEALTH	10	211,680	ENDOCRINOLOGY OF MOSQUITO REPRODUCTION (2521-RC293244
NATIONAL INSTITUTES OF HEALTH	10		ENDOCRINOLOGY OF MOSQUITO REPRODUCTION (2521-RC293244
NATIONAL SCIENCE FOUNDATION	100		REGULATION OF CASTE FORMATION IN A POLYEMBRYONIC WASP
ENVIRONMENTAL HEALTH SCI			
BLACK, MARSHA C			
US DEPARTMENT OF INTERIOR	100	20,000	TRACE METALS IN THE CONTEXT OF A RIVER CONTINUUM: ASSESSING TEMPORAL SPATIAL PATTERNS IN BIVALVES OF THE ALTAMAHA RIVER, GA
FISHER, JEFFREY W			
US ENVIRONMENTAL PROTECTN AGCY	100	2,618	METABOLISM AND DISTRIBUTION OF CONAZOLE FUNGICIDES IN RATS AND MICE
FISHER, JEFFREY WILLIAM			
CENTER FOR DISEASE CONTROL	100	33,000	DEVELOPMENT OF A BIOLOGICALLY BASED MODEL FOR CHEMICAL MIXTURE-INDU
OBATEM ON BIBBLIBE CONTINUE	100	22,000	PERTURBATIONS OF THE PITUITARY
US DEPT OF AIR FORCE	100	200,000	DOSIMETRY OF JP-8
US ENVIRONMENTAL PROTECTN AGCY	30	65,673	REDUCING UNCERTAINTY IN CHILDREN'S RISK ASSESMENT: DEVELOPMENT OF A QUANTITATIVE APPROACH FOR ASSESSING INTERNAL DOSIMETRY THROUGHMODELING
US ENVIRONMENTAL PROTECTN AGCY	100	13,446	EPA STAR FELLOWSHIP - EVA MCLANAHAN
US ENVIRONMENTAL PROTECTN AGCY	100	14,514	EPA STAR FELLOWSHIP - EVA MCLANAHAN
GAY, PAIGE ADAMS			
US DEPARTMENT OF AGRICULTURE	35	384,097	WATERSHED SCALE TRANSPORT FOR SALMONELLA, CAMPYLOBACTER AND INDIC ORGANISMS IN THE SATILLA RIVER BASIN
LIPP, ERIN K			
CENTER FOR DISEASE CONTROL	2	663,801	AVIAN INFLUENZA VIRUSES IN THE ENVIRONMENT: WHAT IS THE PROBABILITY OF HUMAN CONTACT AND TRANSMISSION?
CENTER FOR DISEASE CONTROL	2	211,165	AVIAN INFLUENZA VIRUSES IN THE ENVIRONMENT: WHAT IS THE PROBABILITY OF HUMAN CONTACT AND TRANSMISSION
FLORIDA DEPT OF ENV PROTECTION	60	30,560	GENOMIC PROFILING OF SERRATIA MARCESCENS FROM DISEASED ELKHORN CORATHE FLORIDA KEYS
US DEPARTMENT OF AGRICULTURE	50	384,097	WATERSHED SCALE TRANSPORT FOR SALMONELLA, CAMPYLOBACTER AND INDIC ORGANISMS IN THE SATILLA RIVER BASIN
US DEPARTMENT OF COMMERCE	47	234,645	USING CLIMATE AND WEATHER VARIABILITY TO MODEL HUMAN OUTBREAKS OF SALMONELLA AND CAMPYLOBACTER AND THEIR ENVIRONMENTAL PREVALENCE WATERSHED
US ENVIRONMENTAL PROTECTN AGCY	100	49,990	IDENTIFICATION OF LAND-BASED POLLUTION IN SOUTH FLORIDA CORAL REEFS: HO SPECIFIC VIRUSES AS CONSERVATIVE MARKERS OF HUMAN SEWAGE
NAEHER, LUKE PETER			
EMORY UNIVERSITY	100	12,178	INTERNATIONAL TRAINING AND RESEARCH IN ENVIRONMENTAL AND OCCUPATION
Va DED A DET COVER OF A CO	4 = =		HEALTH
US DEPARTMENT OF AGRICULTURE	100	65,000	AIRBORNE FINE PARTICLE LEVELS ASSOCIATED WITH PRESCRIBED BURNS IN THE SOUTHEAST
US DEPARTMENT OF AGRICULTURE	100	20,000	REAL-TIME PM2.5 MEASURES DURING AND AFTER PRESCRIBED BURNS AT THE SAVANNAH RIVER SITE

	% Credit	Total	
ge/Department/Investigator/Sponsor	OSP	Amount	Title
US POULTRY & EGG ASSOCIATION	20	45,571	MONITORING AMMONIA AND PARTICULATE MATTER CONCENTRATIONS AT PROPERTY FENCE LINES (WINTER MEASUREMENTS)
VARIOUS-INCOME	100	15,000	VARIOUS RESEARCH GIFTS FOR DR. LUKE NAEHER
SMITH, MARY ALICE			
US DEPARTMENT OF AGRICULTURE	100	-61	DOSE RESPONSE OF LISTERIA MONOCYTOGENES IN PREGNANT GUINEA PIGS FOR USE
US ENVIRONMENTAL PROTECTN AGCY	100	-180	RISK ASSESSMENT DISTRIBUTIONOF THE 8-2 TELONMER ALCOHOL AND ITS OXIDATION METABOLITES IN CD-1 FEMALE AND PREGNANT MICE
VALEIKA STEVEN DAVMOND			
VALEIKA, STEVEN RAYMOND CENTER FOR DISEASE CONTROL	3	663,801	AVIAN INFLUENZA VIRUSES IN THE ENVIRONMENT: WHAT IS THE PROBABILITY OF HUMAN CONTACT AND TRANSMISSION?
CENTER FOR DISEASE CONTROL	3	211,165	AVIAN INFLUENZA VIRUSES IN THE ENVIRONMENT: WHAT IS THE PROBABILITY OF HUMAN CONTACT AND TRANSMISSION
VELLIDIS, GEORGE			
US DEPARTMENT OF AGRICULTURE	15	384,097	WATERSHED SCALE TRANSPORT FOR SALMONELLA, CAMPYLOBACTER AND INDICAT ORGANISMS IN THE SATILLA RIVER BASIN
WILLIAMS, PHILLIP L			
GA POWER COMPANY	100	40,000	BIOAVAILABILITY OF METALS IN TWO FORMER ASH SETTLING BASINS FROM COALFIRED POWER PLANTS: CAPPING VS. NATURAL ATTENUATION
UOFGA FOUNDATION	100	16,556	UGA FOUNDATION GEORGIA POWER PROFESSORSHIP 40R1220 7112200
EXTENSION FAMILY & CONSUMER SC			
ANDRESS, ELIZABETH L			
US DEPARTMENT OF AGRICULTURE	100	800	COMPANION PROGRAM INCOME ACCOUNT 10-31-RE256-061
US DEPARTMENT OF AGRICULTURE	100	200	COMPANION PROGRAM INCOME ACCOUNT 10-31-RE256-061
US DEPARTMENT OF AGRICULTURE	100	350	COMPANION PROGRAM INCOME ACCOUNT 10-31-RE256-061
BALES, DIANE W			
GA DEPT OF EARLY CARE & LEARNG	34	356,225	DEVELOPING RESOURCE KITS TO SUPPORT ACTIVITIES FOR EARLY CHILDHOOD OBESITY PREVENTION
GA DEPT OF HUMAN RESOURCES	33	421,858	BACK ON TRACK FAMILY MANAGEMENT EDUCATION
UNIVERSITY OF ILLINOIS	33	19,400	RESPONDING TO THE QUESTIONS AND CONCERNS OF PARENTS: LINKING RESEARCHED AND PRACTITIONERS TO PARENTS THROUGH THE JUST IN TIME PARENTING COMMUNITY OF PRACTICE INITIATIVE
VARIOUS-INCOME	100	5,976	VARIOUS BALES- SUPPORT OF BETTERS BRAINS FOR BABIES INITIATIVE
BOWER, DONALD W			
GA DEPT OF HUMAN RESOURCES	34	421,858	BACK ON TRACK FAMILY MANAGEMENT EDUCATION
CHAPMAN, SUE W			
FAMILY CONN PARTNERSHIP, INC.	50	20,000	FAMILY CONNECTION COMMUNITY COLLABORATIVES
GA DEPT OF HUMAN RESOURCES	33	421,858	BACK ON TRACK FAMILY MANAGEMENT EDUCATION
FUTRIS, THEODORE G			
UNIVERSITY OF ILLINOIS	34	19,400	RESPONDING TO THE QUESTIONS AND CONCERNS OF PARENTS: LINKING RESEARCHE AND PRACTITIONERS TO PARENTS THROUGH THE JUST IN TIME PARENTING COMMUNITY OF PRACTICE INITIATIVE
GIBSON, SHARON M			
US DEPARTMENT OF AGRICULTURE	100	134,000	GEORGIA STRONG FAMILIES AND STRONG COMMUNITIES
HANULA, GAIL M			
COUNTY OF DOUGHERTY	100	3,720	DOUGHERTY COUNTY EFNEP COOPERATIVE AGREEMENT
WARE COUNTY HEALTH DEPARTMENT	100	13,616	WARE WIC COOPERATIVE AGREEMENT
NIELSEN, ROBERT B			
NATL COUNCIL FOR ECONOMIC ED	70	13,645	PERSONAL FINANCE TRAINING FOR GEORGIA HIGH SCHOOL TEACHERS
		*	

	% Credit	Total	Tr.d
ollege/Department/Investigator/Sponsor	OSP	Amount	Title
RUPURED, A MICHAEL			
NATL COUNCIL FOR ECONOMIC ED	30	13,645	PERSONAL FINANCE TRAINING FOR GEORGIA HIGH SCHOOL TEACHERS
UNIVERSITY OF ARIZONA	25	3,500	INTERGENERATIONAL TRANSMISSION OF SAVINGS BEHAVIOR AND FAMILY COMMUNICATIONS
FOOD SCIENCE & TECHNOLOGY			
EITENMILLER, RONALD R			
VARIOUS-INCOME	50	5,000	VARIOUS RESEARCH GIFTS
FRANK, JOSEPH F			
UNIV OF CALIFORNIA/DAVIS	100	39,855	BEHAVIOR OF ESCHERICHIA COLI 0157:H7 ON LEAF LETTUCE DIRECTLY AFTER HARVEST AND THE EFFECT OF VACUUM COOLING ON INFILTRATION
WICKER, LOUISE			
INFOSCITEX CORPORATION	100	50,000	ELASTIGLASS BARRIER FILM AND FOOD PROCESSING TECHNIQUES FOR THE 3 TO 5 YEAR SHELF STABLE FOOD PACKAGE
HORTICULTURE			
ARMITAGE, ALLAN M			
UOFGA RESEARCH FOUNDATION INC	100	444	TO DISBURSE FUNDS TO THE INVENTORS RESEARCH PROGRAM THAT WERE EARNED FROM ROYALTIES
UOFGA RESEARCH FOUNDATION INC	100	1,624	TO DISBURSE FUNDS TO THE INVENTORS RESEARCH PROGRAM THAT WERE EARNED FROM ROYALTIES
BAILEY, DOUGLAS A			
UOFGA RESEARCH FOUNDATION INC	100	11,489	TO DISBURSE FUNDS TO THE INVENTORS RESEARCH PROGRAM THAT WERE EARNED FROM ROYALTIES
UOFGA RESEARCH FOUNDATION INC	100	962	TO DISBURSE FUNDS TO THE INVENTORS RESEARCH PROGRAM THAT WERE EARNED FROM ROYALTIES
UOFGA RESEARCH FOUNDATION INC	100	16,099	TO DISBURSE FUNDS TO THE INVENTORS RESEARCH PROGRAM THAT WERE EARNED FROM ROYALTIES
UOFGA RESEARCH FOUNDATION INC	100	2,139	TO DISBURSE FUNDS TO THE INVENTORS RESEARCH PROGRAM THAT WERE EARNED FROM ROYALTIES
VARIOUS-INCOME	100	12,500	TO TRACK EXPENDITURES FOR REIDSVILLE FACILITY FOR HORTICULTURE EXPENSES.
VARIOUS-INCOME	100	5,000	DEVELOPMENT & PRODUCTION OF GA PECAN GROWERS HANDBOOK
VARIOUS-INCOME	100	738	DEVELOPMENT & PRODUCTION OF GA PECAN GROWERS HANDBOOK
BERLE, DAVID C			
US DEPARTMENT OF AGRICULTURE	4	145,781	CERTIFICATE PROGRAM IN ORGANIC AGRICULTURE AT THE UNIVERSITY OF GEORGIA
DAS, KESHAV C			
US DEPARTMENT OF AGRICULTURE	4	145,781	CERTIFICATE PROGRAM IN ORGANIC AGRICULTURE AT THE UNIVERSITY OF GEORGIA
DIRR, MICHAEL A			
UOFGA RESEARCH FOUNDATION INC	100	52,720	GERMPLASM EVALUATION AND BREEDING OF PRUNUS LAUROCERASUS, P. LUSITANIC AND P. CAROLINIANA FOR SHOT HOLE RESISTANCE
UOFGA RESEARCH FOUNDATION INC	100	11,489	TO DISBURSE FUNDS THAT WERE EARNED FROM ROYALTIES TO THE INVENTORS RESEARCH PROGRAM.
UOFGA RESEARCH FOUNDATION INC	100	16,099	TO DISBURSE FUNDS THAT WERE EARNED FROM ROYALTIES TO THE INVENTORS RESEARCH PROGRAM.
HARTEL, PETER G			
US DEPARTMENT OF AGRICULTURE	4	145,781	CERTIFICATE PROGRAM IN ORGANIC AGRICULTURE AT THE UNIVERSITY OF GEORGIA

College/Department/Investigator/Sponsor	% Credit OSP	Total Amount	Title
x x x x x x x x x x x x x x x x x x x			
JORDAN, CARL FREDERICK US DEPARTMENT OF AGRICULTURE	4	145,781	CERTIFICATE PROGRAM IN ORGANIC AGRICULTURE AT THE UNIVERSITY OF GEORGIA
KNAUFT, DAVID ALAN			
US DEPARTMENT OF AGRICULTURE	4	145,781	CERTIFICATE PROGRAM IN ORGANIC AGRICULTURE AT THE UNIVERSITY OF GEORGIA
KREWER, GERARD W			
US DEPARTMENT OF AGRICULTURE	25	313,515	OUT OF SEASON SMALL FRUIT PRODUCTION FOR IMPROVED PROFITABILITY OF ORGANIC FARMING
SPARKS, DARRELL			
UOFGA RESEARCH FOUNDATION INC	100	2,500	GEORGIA SEED DEVELOPMENT CORPORATION
TAYLOR, KATHRYN C			
GA COMMODITY COMM PEACHES	100	7,400	IMPROVING SUSTAINABILITY OF PEACH PRODUCTION
SOUTH CAROLINA PEACH COUNCIL	100	2,000	HOW DOES CAPTAN EFFECT FRUIT FINISH WITH CURRENT PACKING LINE AND FIELD PRACTICES
VAN IERSEL, MARC W			
US DEPARTMENT OF AGRICULTURE	4	145,781	CERTIFICATE PROGRAM IN ORGANIC AGRICULTURE AT THE UNIVERSITY OF GEORGIA
OFF OF GLOBAL PROGRAMS - INST			
KANEMASU, EDWARD T			
UOFGA FOUNDATION	100		UGA FOUNDATION SEGARS FUND KANEMASU 40R2250 7122500
UOFGA FOUNDATION	100	300	UGA FOUNDATION SEGARS FUND KANEMASU 40R2250 7122500
PLANT PATHOLOGY			
BRANNEN, PHILLIP M			
CLEMSON UNIVERSITY	50	18,480	PRESCRIPTION BROWN ROT MANAGEMENT IN PEACH BASED ON-SITE FUNGICIDE RESISTANCE PROFILES IN MONILINIA FRUCTICOLA
DENNY, TIMOTHY P			
NATIONAL SCIENCE FOUNDATION	9	1,106,419	MOBILOME GENOMICS: LARGE PLASMIDS OF DIVERSE PROKARYOTIC GROUPS
UNIVERSITY OF WISCONSIN	25	142,300	RALSTONIA SOLANACEARUM RACE 3 BIOVAR 2:DETECTION, EXCLUSION AND ANALYS OF A SELECT AGENT PATHOGEN
DEOM, CARL M			
US AGENCY FOR INATL DEVEL	3	2,070,000	THE PEANUT COLLABORATIVE SUPPORT RESEARCH PROGRAM
VIRGINIA POLYTECHNIC INSTITUTE	100	6,250	INSECT TRANSMITTED VIRUSES
MARTINEZ, ALFREDO			
US DEPARTMENT OF LABOR	20	163,554	SAFETY TRANING FOR THE LANDSCAPE INDUSTRY: TARGETING HISPANIC WORKERS AND MIDDLE MANAGEMENT
NOE, JAMES P			
GA COMMODITY COMM COTTON	100	9,000	BIOLOGICAL NEMATICIDES FOR COTTON PRODUCTION
SCHERM, HARALD W			
CLEMSON UNIVERSITY	50	18,480	PRESCRIPTION BROWN ROT MANAGEMENT IN PEACH BASED ON-SITE FUNGICIDE RESISTANCE PROFILES IN MONILINIA FRUCTICOLA
GA COMMODITY COMM PEACHES	75	4,250	OPTIMIZING MYCOSHIELD APPLICATIONS AND EVALUATING KASUGAMYCIN FOR BACTERIAL SPOT CONTROL
INTL CROPS RSCH INST SEMI-ARID	100	-20,000	MANAGEMENT OF AFLATOXIN IN PEANUT THROUGH THE USE OF ATOXIGENIC STRAIN OF ASPERGILLUS FLAVUS
SOUTHERN REGION SM FRUIT CONS	100	-4,500	MUMMY BERRY CONTROL IN ORGANIC BLUEBERRIES
UNIVERSITY OF FLORIDA	35	114,763	ORGANIC PRODUCTION OF BLUEBERRIES IN THE SOUTHEASTERN UNITED STATES: DEVELOPMENT OF BEST MANAGEMENT PRACTICES (USDA)
UNIVERSITY OF FLORIDA	100	,	MUMMY BERRY CONTROL IN ORGANIC BLURBERRIES
US DEPARTMENT OF AGRICULTURE	4	145,781	CERTIFICATE PROGRAM IN ORGANIC AGRICULTURE AT THE UNIVERSITY OF GEORGIA

	% Credit	Total	
ge/Department/Investigator/Sponsor	OSP	Amount	Title
SHERWOOD, JOHN L			
UNIVERSITY OF FLORIDA	50	39,000	SOUTHERN REGIONAL PLANT DIAGNOSTIC CENTER LABORATORIES - GA SUBCONT (USDA)
UNIVERSITY OF FLORIDA	50	14,133	SOUTHERN REGIONAL PLANT DIAGNOSTIC CENTER LABORATORIES - GA SUBCONT (USDA) SOUTHERN PLANT DIAGNOSTIC NETWORK
UOFGA RESEARCH FOUNDATION INC	100	1,295	PLANT PATHOLOGY DEPT SHARE OF INVENTION REVENUE FROM PLANT BREEDING PLANT VARIETY DEVELOPMENT.
UOFGA RESEARCH FOUNDATION INC	100	8,483	PLANT PATHOLOGY DEPT SHARE OF INVENTION REVENUE FROM PLANT BREEDING PLANT VARIETY DEVELOPMENT.
UOFGA RESEARCH FOUNDATION INC	100	99	PLANT PATHOLOGY DEPT SHARE OF INVENTION REVENUE FROM PLANT BREEDING PLANT VARIETY DEVELOPMENT.
US DEPARTMENT OF AGRICULTURE	100	95,552	INTERGOVERNMENTAL PERSONNEL ACT AGREEMENT
US DEPARTMENT OF AGRICULTURE	100	2,115	ACQUISITION OF GOODS AND SERVICES
US DEPARTMENT OF AGRICULTURE	100		ACQUISITION OF GOODS AND SERVICES
US DEPARTMENT OF AGRICULTURE	100		ACQUISITION OF GOODS AND SERVICES
STEVENSON, KATHERINE L			
GA COMMODITY COMM FOR PECANS	75	3.000	DETERMINING SOURCES OF INOCULUM FOR NUT SCAB INFECTIONS
GA FRUIT AND VEGETABLE FDN	50	,	DEVELOPMENT OF A RAPID, PCR-BASED METHOD OF DETECTING FUNGICIDE RESISTANCE IN THE GUMMY STEM BLIGHT PATHOGEN
VARIOUS-INCOME	100	2,517	VARIOUS RESEARCH GIFTS FOR SUPPORT OF KATHERINE STEVENSON
VARIOUS-INCOME	100	-14,221	VARIOUS RESEARCH GIFTS FOR SUPPORT OF KATHERINE STEVENSON
VARIOUS-INCOME	100	11,704	TRANSFER RC299327 TO TIFTON W/ PI VARIOUS GIFTS FOR KATHERINE STEVENSON
VARIOUS-INCOME	100	6,800	TRANSFER RC299327 TO TIFTON W/ PI VARIOUS GIFTS FOR KATHERINE STEVENSON
VARIOUS-INCOME	100	11,704	TRANSFER RC299327 TO TIFTON W/ PI VARIOUS GIFTS FOR KATHERINE STEVENSON
VARIOUS-INCOME	100	3,000	TRANSFER RC299327 TO TIFTON W/ PI VARIOUS GIFTS FOR KATHERINE STEVENSON
WALCOTT DONALD D			
WALCOTT, RONALD R VARIOUS-INCOME	100	1 500	VARIOUS RESEARCH GIFTS FOR SUPPORT OF RONALD WALCOTT
VARIOUS-INCOME	100	1,300	VARIOUS RESEARCH GIFTS FOR SUPPORT OF RONALD WALCOTT
POULTRY SCIENCE			
COMPTON, MARK M			
US POULTRY & EGG ASSOCIATION	20	4,298	EXPRESSION OF ZONA PELLUCIDA PROTEINS AS GENETIC MARKERS FOR IMPROVINHEN FERTILITY
US POULTRY & EGG ASSOCIATION	20	12,895	EXPRESSION OF ZONA PELLUCIDA PROTEINS AS GENETIC MARKERS FOR IMPROVINHEN FERTILITY
US POULTRY & EGG ASSOCIATION HARPER, LOWRY ALLEN	20	12,895	
	20	,	HEN FERTILITY
HARPER, LOWRY ALLEN		,	HEN FERTILITY MONITORING AMMONIA AND PARTICULATE MATTER CONCENTRATIONS AT PROPE
HARPER, LOWRY ALLEN US POULTRY & EGG ASSOCIATION		45,571	HEN FERTILITY MONITORING AMMONIA AND PARTICULATE MATTER CONCENTRATIONS AT PROPE
HARPER, LOWRY ALLEN US POULTRY & EGG ASSOCIATION LACY, MICHAEL P	15	45,571 3,864	HEN FERTILITY MONITORING AMMONIA AND PARTICULATE MATTER CONCENTRATIONS AT PROPE FENCE LINES (WINTER MEASUREMENTS)
HARPER, LOWRY ALLEN US POULTRY & EGG ASSOCIATION LACY, MICHAEL P UOFGA RESEARCH FOUNDATION INC	15	45,571 3,864 292	HEN FERTILITY MONITORING AMMONIA AND PARTICULATE MATTER CONCENTRATIONS AT PROPE FENCE LINES (WINTER MEASUREMENTS) DEPARTMENT SHARE OF ROYALTY PMTS DEPARTMENT SHARE OF ROYALTY PMTS
HARPER, LOWRY ALLEN US POULTRY & EGG ASSOCIATION LACY, MICHAEL P UOFGA RESEARCH FOUNDATION INC UOFGA RESEARCH FOUNDATION INC	15 100 100	45,571 3,864 292 145,781	HEN FERTILITY MONITORING AMMONIA AND PARTICULATE MATTER CONCENTRATIONS AT PROPE FENCE LINES (WINTER MEASUREMENTS) DEPARTMENT SHARE OF ROYALTY PMTS DEPARTMENT SHARE OF ROYALTY PMTS
HARPER, LOWRY ALLEN US POULTRY & EGG ASSOCIATION LACY, MICHAEL P UOFGA RESEARCH FOUNDATION INC UOFGA RESEARCH FOUNDATION INC US DEPARTMENT OF AGRICULTURE	100 100 4	3,864 292 145,781 13,013	HEN FERTILITY MONITORING AMMONIA AND PARTICULATE MATTER CONCENTRATIONS AT PROPE FENCE LINES (WINTER MEASUREMENTS) DEPARTMENT SHARE OF ROYALTY PMTS DEPARTMENT SHARE OF ROYALTY PMTS CERTIFICATE PROGRAM IN ORGANIC AGRICULTURE AT THE UNIVERSITY OF GEOR
HARPER, LOWRY ALLEN US POULTRY & EGG ASSOCIATION LACY, MICHAEL P UOFGA RESEARCH FOUNDATION INC UOFGA RESEARCH FOUNDATION INC US DEPARTMENT OF AGRICULTURE US DEPARTMENT OF AGRICULTURE	100 100 4 100	45,571 3,864 292 145,781 13,013 14,452	MONITORING AMMONIA AND PARTICULATE MATTER CONCENTRATIONS AT PROPE FENCE LINES (WINTER MEASUREMENTS) DEPARTMENT SHARE OF ROYALTY PMTS DEPARTMENT SHARE OF ROYALTY PMTS CERTIFICATE PROGRAM IN ORGANIC AGRICULTURE AT THE UNIVERSITY OF GEORGANIMAL HEALTH & DISEASE
HARPER, LOWRY ALLEN US POULTRY & EGG ASSOCIATION LACY, MICHAEL P UOFGA RESEARCH FOUNDATION INC UOFGA RESEARCH FOUNDATION INC US DEPARTMENT OF AGRICULTURE US DEPARTMENT OF AGRICULTURE US POULTRY & EGG ASSOCIATION	100 100 4 100 100	3,864 292 145,781 13,013 14,452 -3,863	MONITORING AMMONIA AND PARTICULATE MATTER CONCENTRATIONS AT PROPE FENCE LINES (WINTER MEASUREMENTS) DEPARTMENT SHARE OF ROYALTY PMTS DEPARTMENT SHARE OF ROYALTY PMTS CERTIFICATE PROGRAM IN ORGANIC AGRICULTURE AT THE UNIVERSITY OF GEORGANIMAL HEALTH & DISEASE SPEA FON CHERAY

	% Credit	Total
College/Department/Investigator/Sponsor	OSP	Amount Title

COLL OF JOURNALISM & MASS COMM

BECKER, LEE B			
TEACHERS COLLEGE COLUMBIA UNIV	100	1	QUANTIFY AND ANALYZE THE COVERAGE OF TEACHER UNIONS AND THE COLLECTIVE BARGAINING PROCESS IN THE NATION'S MAJOR NEWSPAPERS
WILLIAM & FLORA HEWLETT FOUND	100	255	INTEREST INCOME FOR 1021RR257132
WILLIAM & FLORA HEWLETT FOUND	100	134	INTEREST INCOME FOR 1021RR257132
WILLIAM & FLORA HEWLETT FOUND	100	23	INTEREST INCOME FOR 1021RR257132
WILLIAM & FLORA HEWLETT FOUND	100	65	INTEREST INCOME FOR 1021RR257132
CLARK, ERNEST C			
ARCH FOUNDATION	100	4,200	ROBERT OSBORNE FILM FESTIVAL
G F PEABODY AWARDS	100	86,732	WORKSHOP ACCOUNT FOR ANNUAL PEABODY AWARDS ADVANCE BUDGET OF \$812,5 PER AGREEMENT W/ DEPT
G F PEABODY AWARDS	100	69,618	WORKSHOP ACCOUNT FOR ANNUAL PEABODY AWARDS ADVANCE BUDGET OF \$812, PER AGREEMENT W/ DEPT
G F PEABODY AWARDS	100	31,069	WORKSHOP ACCOUNT FOR ANNUAL PEABODY AWARDS ADVANCE BUDGET OF \$812,5 PER AGREEMENT W/ DEPT
G F PEABODY AWARDS	100	9,600	WORKSHOP ACCOUNT FOR ANNUAL PEABODY AWARDS ADVANCE BUDGET OF \$812, PER AGREEMENT W/ DEPT
G F PEABODY AWARDS	100	14,180	WORKSHOP ACCOUNT FOR ANNUAL PEABODY AWARDS ADVANCE BUDGET OF \$812,; PER AGREEMENT W/ DEPT
G F PEABODY AWARDS	100	3,610	WORKSHOP ACCOUNT FOR ANNUAL PEABODY AWARDS ADVANCE BUDGET OF \$812,5 PER AGREEMENT W/ DEPT
G F PEABODY AWARDS	100	18,300	WORKSHOP ACCOUNT FOR ANNUAL PEABODY AWARDS ADVANCE BUDGET OF \$812,2 PER AGREEMENT W/ DEPT
G F PEABODY AWARDS	100	-279,688	WORKSHOP ACCOUNT FOR ANNUAL PEABODY AWARDS ADVANCE BUDGET OF \$812,, PER AGREEMENT W/ DEPT
G F PEABODY AWARDS	100	279,688	WORKSHOP ACCOUNT FOR ANNUAL PEABODY AWARDS ADVANCED BUDGET OF \$800,000 PER AGREEMENT W/ DEPT
G F PEABODY AWARDS	100	10,570	WORKSHOP ACCOUNT FOR ANNUAL PEABODY AWARDS ADVANCED BUDGET OF \$800,000 PER AGREEMENT W/ DEPT
G F PEABODY AWARDS	100	875,000	WORKSHOP ACCOUNT FOR ANNUAL PEABODY AWARDS ADVANCED BUDGET OF \$875,000 PER AGREEMENT W/ DEPT
UOFGA FOUNDATION	100	4,788	FAHERTY BROADCAST MGMT-UGA FOUNDATION 50R8850 9188500
UOFGA FOUNDATION	100	15,450	UGA FOUNDATION CARMICAL HONORS LECTURE FUND 40L6810 7668100
KING, KAREN W			
US DEPT OF HEALTH & HUMAN SVCS	25	206,423	THE SOUTHERN CENTER ON COMMUNICATION, HEALTH AND POVERTY (PRONOUNCE "SCOPE")
US DEPT OF HEALTH & HUMAN SVCS	75	54,577	THE SOUTHERN CENTER ON COMMUNICATION, HEALTH AND POVERTY (PRONOUNCE "SCOPE")
KRUGMAN, DEAN M			
US DEPT OF HEALTH & HUMAN SVCS	5	1,146,881	THE SOUTHERN CENTER ON COMMUNICATION, HEALTH AND POVERTY (PRONOUNCEI "SCOPE")
RUSSELL, JOHN THOMAS			
UOFGA FOUNDATION	100	66,838	UGA FOUNDATION MORRIS CHAIR 40R4910 7149100
UOFGA FOUNDATION	100	58,221	UGA FOUNDATION JOURNALISM ANNUAL SURVEY 50R2860 8128600
UOFGA FOUNDATION	100	90,000	UGA FOUNDATION COX INSTITUTE NMS 45R5000 81500000
UOFGA FOUNDATION	100	146,873	ENDOWMENT-COX CENTER MCT-UGA FOUNDATION 45R4990 8149900
SOLOSKI, JOHN R			
G F PEABODY AWARDS	100	-180,537	G H PEABODY AWARDS FY05
SPRINGSTON, JEFFREY K			
INDIANA UNIVERSITY	100	17,352	PROMOTING BREAST CANCER SCREENING VIA COMPUTER V. PHONE (NATIONAL INSTITUTE ON NURSING RESEARCH)
INDIANA UNIVERSITY	100	23,641	PROMOTING COLON CANCER SCREENING AMONG AFRICAN AMERICANS
US DEPT OF HEALTH & HUMAN SVCS	5	1,146,881	THE SOUTHERN CENTER ON COMMUNICATION, HEALTH AND POVERTY (PRONOUNCE)

ge/Department/Investigator/Sponsor	% Credit OSP	Total Amount	Title
LLEGE OF ARTS & SCIENCES			
ANTHROPOLOGY			
BERLIN, OVERTON BRENT			
AMER ASSN FOR ADVMENT SCIENCE	50	39,000	COLLEEN O'BRIEN: THE ETHNOECOLOGY OF SONORAN DESERT PLANTS AND ANIMALS: APPLICATIONS OF TRADITIONAL ECOLOGICAL KNOWLEDGE
NATIONAL SCIENCE FOUNDATION	100	15,000	DOCTORAL DISSERTATION IMPROVEMENT GRANT: ETHNOBOTANICAL KNOWLEDGE ACQUISITION AMONG TSIMANE CHILDREN (MARIA RUTH MARTINEZ)
TINKER FOUNDATION THE	100	10,000	SUMMER GRADUATE FIELD RESEARCH AWARD
UOFGA FOUNDATION	100	,	UGA FOUNDATION ETHNOBOTANICAL GARDEN GREENHOUSE 40R1450 7114500
US DEPT OF EDUCATION	100	75,322	UNDERGRADUATE MAJOR IN LATIN AMERICAN AND CARRIBEAN STUDIES
BROSIUS, J PETER			
ARIZONA STATE UNIVERSITY	100	39,618	MACARTHUR GRANT SUBCONTRACT: ADVANCING CONSERVATION IN A SOCIAL CONTEXT: CREATING A ROADMAP OF CONSERVATION APPROACHES
ARIZONA STATE UNIVERSITY	100	20,000	MACARTHUR GRANT SUBCONTRACT: ADVANCING CONSERVATION IN A SOCIAL CONTEXT: CREATING A ROADMAP OF CONSERVATION APPROACHES
ARIZONA STATE UNIVERSITY	100	121,250	ADVANCING CONSERVATION IN A SOCIAL CONTEXT: WORKING IN A WORLD OF TRADE OFFS
NATIONAL SCIENCE FOUNDATION	100	12,000	DISSERTATION RESEARCH: LINKING LAND USE HISTORY & CONSERVATION IN PULONG TAU NATL PARK, SARAWAK MALAYSIA
NATIONAL SCIENCE FOUNDATION	100	12,000	DOCTORAL DISSERTATION IMPROVEMENT: HUMAN MOBILITY AND TREE MANAGEMENT IN MOZAMBIQUES LIMPOPO NATL PARK
NATIONAL SCIENCE FOUNDATION	100	12,000	DOCTORAL DISSERTATION RESEARCH: THE SOCIAL LIFE OF WOOD-NATURE, KNOWLEDGE AND COMMODITY FETISHISM IN CHILEAN FOREST CERTIFICATION
US DEPT OF EDUCATION	75	17,453	FULBRIGHT-HAYS DOCTORAL DISSERTATION RESEARCH ABROAD PROGRAM
DUNCAN, PAUL DAVID			
GEORGIA HUMANITIES COUNCIL	100	2,000	FROM GUATEMALA TO GEORGIA: MAYAN CULTURE HERE AND THERE
GARRISON, ERVAN G			
GA DEPT OF NATURAL RESOURCES	100	25,000	COASTAL INCENTIVE GRANT FOR EXCAVATION AND DEVELOPMENT OF EDUCATIONAL MATERIALS FOR GROVES CREEK SITE
S C SEA GRANT CONSORTIUM	50	58,634	COSEE SOUTHEAST EDUCATION
US DEPARTMENT OF AGRICULTURE	100	-1,500	CHALLENGE COST-SHARE AGREEMENT
US DEPARTMENT OF COMMERCE	20	39,926	A CARRYING CAPACITY MODELING STUDY OF GAMAK BAY, S OUTH KOREA
GRAGSON, THEODORE L			
NATIONAL SCIENCE FOUNDATION	50	. ,	SUPPLEMENT TO THE COWEETA LTER
NATIONAL SCIENCE FOUNDATION	80	1,119,000	LTER: CONSEQUENCES OF LAND USE CHANGE IN THE SOUTHERN APPALACHIAN MOUNTAINS
KOWALEWSKI, STEPHEN A			
NATIONAL SCIENCE FOUNDATION	100	12,000	DOCTORAL DISSERTATION IMPROVEMENT GRANT: HUANGUCHENG REGIONAL ARCHAEOLOGICAL SURVEY (XINYU REN)
OBRIEN, COLLEEN MARIE			
AMER ASSN FOR ADVMENT SCIENCE	50	39,000	COLLEEN O'BRIEN: THE ETHNOECOLOGY OF SONORAN DESERT PLANTS AND ANIMALS: APPLICATIONS OF TRADITIONAL ECOLOGICAL KNOWLEDGE
REITZ, ELIZABETH J			
AMER MUSEUM OF NATURAL HISTORY	100	12,000	IDENTIFICATION, ANALYSIS AND REPORTING OF FAUNAL REMAINS EXCAVATED FROM SITES EXCAVATED BY THE AMERICAN MUSEUM OF NATURAL HISTORY ON ST. CATHERINES ISLAND, GEORGIA
RHOADES, ROBERT E			
ENDOWMENT	100	13,807	ENDOWMENT-GRAHAM PERDU-BERLIN

lege/Department/Investigator/Sponsor	% Credit OSP	Total Amount	Title
neger Department in Congress, Sponsor		- Iniouni	110
US AGENCY FOR INATL DEVEL US DEPARTMENT OF AGRICULTURE	2 4	, ,	THE PEANUT COLLABORATIVE SUPPORT RESEARCH PROGRAM CERTIFICATE PROGRAM IN ORGANIC AGRICULTURE AT THE UNIVERSITY OF GEORGI
US DEPARTMENT OF AURICULTURE	4	143,761	CERTIFICATE PROGRAM IN ORGANIC AGRICULTURE AT THE UNIVERSITY OF GEORGI
SARMIENTO, FAUSTO O			
UOFGA FOUNDATION	100	900	UGA FOUNDATION LATIN AMERICAN ETHNOBOTANICAL_GARDN 50R2740 9127400
UOFGA FOUNDATION	100	10,000	UGA FOUNDATION LATIN AMERICAN ETHNOBOTANICAL_GARDN 50R2740 9127400
TUCKER, BRAM TANGE			
NATIONAL SCIENCE FOUNDATION	100	12,000	DOCTORIAL DISSERTATION RESEARCH:CULTURAL MEANINGS AND ACCEPTANCE OF GENETICALLY MODIFIED FOOD AND CROP TECHNOLOGY IN THE US AND NEW ZEALA
NATIONAL SCIENCE FOUNDATION	100	131,111	SUBSISTENCE DECISIONS IN SOUTHWESTERN MADAGASCAR: COPING WITH POVERT AND HUNGER OR SOCIAL LEARNING
WILLIAMS, JOHN MARK			
CESU - PIEDMONT	100	35,000	COOPERATIVE AGREEMENT WITH NATIONAL PARK SERVICE AND TEXAS A&M FOR CURATION AND CATALOGING COLLECTIONS OF THE SOUTHEAST ARCHAEOLOGICAL
GA DEPT OF NATURAL RESOURCES	100	15,000	CENTER GDNR - SITE FILE FY 07
ART			
COLANGELO, CARMON UOFGA FOUNDATION	100	1 950	UGA FOUNDATION PARENT & FAMILY GRANT WEBB-ART DEPT 45R9950 8199500
UOFGA FOUNDATION	100		UGA FOUNDATION PARENT & FAMILY GRANT WEBB-ART DEPT 45R9950 8199500
COLONI CONDINION	100	1,000	COLLEGE DE LA CO
ECKE, MARGOT	400	45.500	
UOFGA RESEARCH FOUNDATION INC	100	17,500	STARTUP FUNDS - MARGOT ECKE
FIRESTONE, EVAN R			
ENDOWMENT	100	,	ENDOWMENT-SANDY BEAVER SS ART
UOFGA FOUNDATION	100		ENDOWMENT-UGA FOUNDATION DODD 40R3580 8335800
UOFGA FOUNDATION	100	-173	ENDOWMENT-UGA FOUNDATION DODD 30F3580 8335800
UOFGA FOUNDATION	100	-463	ENDOWMENT-UGA FOUNDATION DODD 30F3580 8335800
ROSENBAUM, GEROLD A			
UOFGA FOUNDATION	100	-409	UGA FOUNDATION WHEATLEY-ART ROSENBAUM 40R3960 7339600
SAUPE, THEODORE C	400	40.400	
ARCH FOUNDATION ARCH FOUNDATION	100 100		ARCH FOUNDAITON ART EQUIPMENT & FURNISHINGS A810010 ARCH FOUNDAITON ART EQUIPMENT & FURNISHINGS A810010
		2,222	
SPIVEY, JULIE D UOFGA RESEARCH FOUNDATION INC	100	17,500	STARTUP FUNDS - JULIE SPIVEY
STRANGE, GEORGIA KAY			
UOFGA RESEARCH FOUNDATION INC	100	25,000	STARTUP FUNDS - GEORGIA STRANGE
ARTS & SC-SPECIAL PROGRAMS			
BERTSCH, GARY K			
UOFGA FOUNDATION	100	5,000	UGA FOUNDATION CITS FOUNDATION 45R4550 9145500
UOFGA FOUNDATION	100		UGA FOUNDATION CITS FOUNDATION 45R4550 9145500
UOFGA FOUNDATION	100		UGA FOUNDATION CITS FOUNDATION 45R4550 9145500
UOFGA FOUNDATION	100		UGA FOUNDATION CITS FOUNDATION 45R4550 9145500
UOFGA FOUNDATION	100		UGA FOUNDATION CITS FOUNDATION 45R4550 9145500
	100	,	UGA FOUNDATION CITS FOUNDATION 45R4550 9145500
UOFGA FOUNDATION	100	() (/////	

ege/Department/Investigator/Sponsor	% Credit OSP	Total Amount	Title
ARTS & SCIENCES - DEAN'S OFFICE ANDERSON, WYATT W			
	100	15.071	DE AVED C/C DE ANC OFFICE ENDOWMENT
ENDOWMENT	100	,	BEAVER S/S DEANS OFFICE-ENDOWMENT
UOFGA FOUNDATION	100	1,000	
UOFGA FOUNDATION	100	,	UGA FOUNDATION DEVELOPMENT UGA SERVICES 45N5550 8555500
UOFGA FOUNDATION	100	,	UGA FOUNDATION DEVELOPMENT UGA SERVICES 45N5550 8555500
UOFGA FOUNDATION	100	1,000	UGA FOUNDATION FRANKLIN RESIDENTIAL COLLEGE 45R0930 8109300
GARFIELD, MICHELLE NICOLE			
NATIONAL SCIENCE FOUNDATION	100	0	PROGRAM INCOME FOR CONFERENCE REGISTRATION GOES W/ ACCOUNT 1021RR740003
NATIONAL SCIENCE FOUNDATION	100	2,700	PROGRAM INCOME FOR CONFERENCE REGISTRATION GOES W/ ACCOUNT 1021RR74000
NATIONAL SCIENCE FOUNDATION	100	6,350	PROGRAM INCOME FOR CONFERENCE REGISTRATION GOES W/ ACCOUNT 1021RR74000.
KUTAL, CHARLES R			
GA INSTITUTE OF TECHNOLOGY	15	997,853	PARTNERSHIP FOR REFORM IN SCIENCE AND MATHEMATICS (PRISM)
BIOCHEMISTRY & MOLECULAR BIOL			
ADAMS, MICHAEL W			
AMER SOC FOR MICROBIOLOGISTS	100	-2,256	JOURNAL OF BACTERIOLOGY EDITOR
AMER SOC FOR MICROBIOLOGISTS	100	-5,470	JOURNAL OF BACTERIOLOGY EDITOR
AMER SOC FOR MICROBIOLOGISTS	100	-6,647	JOURNAL OF BACTERIOLOGY EDITOR
AMER SOC FOR MICROBIOLOGISTS	100	-6,027	JOURNAL OF BACTERIOLOGY EDITOR
AMER SOC FOR MICROBIOLOGISTS	100	-2,417	JOURNAL OF BACTERIOLOGY EDITOR
AMER SOC FOR MICROBIOLOGISTS	100	-1,885	JOURNAL OF BACTERIOLOGY EDITOR
AMER SOC FOR MICROBIOLOGISTS	100	13,600	JOURNAL OF BACTERIOLOGY EDITOR
NATIONAL INSTITUTES OF HEALTH	57		NOVEL RESPONSES TO OXYGEN TOXICITY BY ANAEROBIC MICROORGANISMS
NATIONAL SCIENCE FOUNDATION	9	1,106,419	MOBILOME GENOMICS: LARGE PLASMIDS OF DIVERSE PROKARYOTIC GROUPS
NATIONAL SCIENCE FOUNDATION	33	420,000	COLLABORATIVE RESEARCH: BIOTRANSFORMATIONS NEAR AND ABOVE 100 DEGREE HYPERTHERMOPHILIC MICROORGANISMS AND ENZYMES FORCONVERSION
NATIONAL SCIENCE FOUNDATION	34	420,000	COLLABORATIVE RESEARCH: BIOTRANSFORMATIONS NEAR AND ABOVE 100 DEGREE HYPERTHERMOPHILIC MICROORGANISMS AND ENZYMES FORCONVERSION
NATIONAL SCIENCE FOUNDATION	33	420,000	COLLABORATIVE RESEARCH: BIOTRANSFORMATIONS NEAR AND ABOVE 100 DEGREE HYPERTHERMOPHILIC MICROORGANISMS AND ENZYMES FORCONVERSION
US DEPARTMENT OF ENERGY	100	133,000	THE METABOLISM OF HYDROGEN BY HYPERTHERMOPHILIC MICROORGANISMS
US DEPARTMENT OF ENERGY	100	270,000	FUNDAMENTAL STUDIES OF RECOMBINANT HYDROGENASES
US DEPARTMENT OF ENERGY	100	,	MOLECULAR ASSEMBLIES, GENES, AND GENOMICS INTEGRATED EFFICIENTLY (MAGG
DAILEY JR, HARRY A			
NATIONAL INSTITUTES OF HEALTH	50	265,201	TERMINAL ENZYMES OF HEME SYNTHESIS
DALTON, STEPHEN			
GEORGIA CANCER COALITION	100	100,000	A PROGRAM IN STEM CELLS AND TUMOR BIOLOGY
LIFESCAN INC	100	200,812	DIFFERENTIATION OF HUMAN EMBRYONIC STEM CELLS
NATIONAL INSTITUTES OF HEALTH	16		INTEGRATED TECHNOLOGY RESOURCE FOR BIOMEDICAL GLYCOMICS
UOFGA RESEARCH FOUNDATION INC	100	, ,	STARTUP FUNDS - STEPHEN DALTON
DERVARTANIAN, DANIEL V			
UOFGA RESEARCH FOUNDATION INC	100	2,482	VARIOUS INCOME FOR BIO-SCI MANUAL
DURE III, LEON S			

HAJDUK, STEPHEN L

	% Credit	Total	
/Department/Investigator/Sponsor	OSP	Amount	Title
NATIONAL INSTITUTES OF HEALTH	100	51,278	NRSA FELLOWSHIP: DETERMINING THE MECHANISM OF TRNA IMPORT INTO THE MITOCHONDRIA OF TRYPANOSOMES (MELISSA LERCH)
NATIONAL INSTITUTES OF HEALTH	100	324,077	MITOCHONDRIAL MRNA EDITING IN TRYPANOSOMES
NATIONAL INSTITUTES OF HEALTH	100	277,909	MECHANISM OF TRNA IMPORT INTO TRYPANOSOME MITOCHONDRIA
NATIONAL INSTITUTES OF HEALTH	100	349,641	MECHANISM OF TRNA IMPORT INTO TRYPANOSOME MITOCHONDRIA
UOFGA RESEARCH FOUNDATION INC	100	11,057	VARIOUS INCOME
UOFGA RESEARCH FOUNDATION INC	100	4,053	VARIOUS INCOME
UOFGA RESEARCH FOUNDATION INC	100	543	VARIOUS INCOME
UOFGA RESEARCH FOUNDATION INC	100	1,590	VARIOUS INCOME
UOFGA RESEARCH FOUNDATION INC	100	4,559	VARIOUS INCOME
UOFGA RESEARCH FOUNDATION INC	100	500,000	STARTUP FUNDS FOR STEPHEN L HAJDUK
LANZILOTTA, WILLIAM N			
AMERICAN CHEMICAL SOCIETY	100	5,000	ACS PRF SUPPLEMENT FOR UNDERREPRESENTED MINORITY RESEARCH: A NOVEL SYSTEM FOR PRODUCTION OF 1,3-PROPANEDIOL FROM RENEWABLE RESOURCES: CHARACTERIZATION OF A B12-INDEPENDENTSYSTEM
NATIONAL INSTITUTES OF HEALTH	10	179,028	REGULATING MICROBIAL BIOFILM FORMATION: A NOVEL PROKARYOTIC MULTI-PROTEIN COMPLEX
NARAYAN, PREMA			
NATIONAL INSTITUTES OF HEALTH	100	-53,234	CONSTITUTIVELY ACTIVE LH RECEPTORS IN TRANSGENIC MICE
PUETT, J DAVID			
NATIONAL INSTITUTES OF HEALTH	100	472,978	HCG LH AND CG RECEPTOR BINDING AND ACTIVATION
NATIONAL INSTITUTES OF HEALTH	100	473,040	HCG LH AND CG RECEPTOR BINDING AND ACTIVATION
NATIONAL INSTITUTES OF HEALTH	100	276,824	BINDING DETERMINANTS OF GLYCOPROTEIN HORMONE RECEPTORS
NATIONAL INSTITUTES OF HEALTH	100	59,170	BINDING DETERMINANTS OF GLYCOPROTEIN HORMONE RECEPTORS
UOFGA FOUNDATION	100	6,814	UGA FOUNDATION DALTON 40R8060 7180600
SABATINI, ROBERT S			
NATIONAL INSTITUTES OF HEALTH	100	257,801	BIOSYNTHESIS AND FUNCTION OF BASE J
UOFGA RESEARCH FOUNDATION INC	100	300,000	START UP FUNDS FOR DR. ROBERT S SABATINI
SCHMIDT JR, WALTER K			
NATIONAL INSTITUTES OF HEALTH	75	39,465	ROLE OF RCE1P IN THE BIOGENESIS OF CAAX PROTEINS
NATIONAL INSTITUTES OF HEALTH	75	226,526	ROLE OF RCELP IN THE BIOGENESIS OF CAAX PROTEINS
SCOTT, ROBERT A			
STANFORD UNIVERSITY	50	22,416	DEVELOPMENT OF HIGH-THROUGHPUT X-RAY ABSORPTION SPECTROSCOPY FOR METALLOPROTEOMICS
TERNS, MICHAEL P			
NATIONAL INSTITUTES OF HEALTH	100	44,896	RESEARCH SUPPLEMENT TO PROMOTE DIVERSITY IN HEALTH RELATED RESEARCH
NATIONAL INSTITUTES OF HEALTH	50	228,899	TELOMERASE TRANSPORT AND TARGETING
NATIONAL INSTITUTES OF HEALTH	50	46,066	TELOMERASE TRANSPORT AND TARGETING
TERNS, REBECCA			
NATIONAL INSTITUTES OF HEALTH	50	228,899	TELOMERASE TRANSPORT AND TARGETING
NATIONAL INSTITUTES OF HEALTH	50	46,066	TELOMERASE TRANSPORT AND TARGETING
VARIOUS-INCOME	100	60,000	VARIOUS RESEARCH GIFTS TO SUPPORT DR. TERNS FOR GENETIC STUDY OF SPINAL MUSCULAR ATROPHY IN CHILDREN.
URBAUER, JEFFREY L			
NATIONAL INSTITUTES OF HEALTH	40	179,028	REGULATING MICROBIAL BIOFILM FORMATION: A NOVEL PROKARYOTIC MULTI-PROTEIN COMPLEX
NATIONAL INSTITUTES OF HEALTH	100	-12,992	STRUCTURE, DYNAMICS AND FUNCTION OF ALGH
NATIONAL INSTITUTES OF HEALTH	50		STRUCTURE AND DYNAMICS OF ASIA AND THE ASIA-SIGMA70 COMPLEX
US DEPT OF ARMY	50	,	MECHANISTIC BASIS OF CALMODULIN MEDIATED ESTROGEN RECEPTOR ALPHA
			ACTIVATION AND ANTIESTROGEN RESISTANCE

	% Credit	Total	
College/Department/Investigator/Sponsor	OSP	Amount	Title
WANG, BI-CHENG			
ARGONNE NATIONAL LABORATORY	100	152,024	PERSONNEL ASSIGNMENT FOR GEROLD ROSENBAUM AT SBC-CAT (YR-4)
RIKEN	100		COLLABORATIVE PROJECTS WITH RIKEN STRUCTURAL GENOMICS/PROTEOMICS INITIATIVE
SCIENCE APPLICATIONS INTL CORP	100	2,555	INTREST INCOME TO COMPANION ACCOUNT 10-21-RR166-432 RF SAIC/NIH, SER-CAT PROJECT
SCIENCE APPLICATIONS INTL CORP	100	713	INTREST INCOME TO COMPANION ACCOUNT 10-21-RR166-432 RF SAIC/NIH, SER-CAT PROJECT
SCIENCE APPLICATIONS INTL CORP	100	615	INTEREST INCOME TO COMPANION ACCOUNT 10-21-RR166-432 RF SAIC/NIH, SER-CAT PROJECT
SCIENCE APPLICATIONS INTL CORP	100	172	INTEREST INCOME TO COMPANION ACCOUNT 10-21-RR166-432 RF SAIC/NIH, SER-CAT PROJECT
UOFGA FOUNDATION	100	92,892	UGA FOUNDATION GRA WANG 40R3980 7139800
VARIOUS-NONGIFT	100	37,110	SOUTHEAST REGIONAL COLLABORATIVE ACCESS TEAM (SER-CAT): VARIOUS OTHER NON-STATE AGENCIES YEAR $\boldsymbol{6}$
XU, YING			
GEORGIA CANCER COALITION	100	100,000	DISTINGUISHED CANCER CLINICIANS & SCIENTISTS PROGRAM
NATIONAL INSTITUTES OF HEALTH	70	280,250	STRUCTURE PREDICTION OF HELICAL TRANSMEMBRANE PROTEINS
NATIONAL SCIENCE FOUNDATION	100	296,000	ITR COLLABORATIVE RESEARCH: COMBINATORIAL ALGORITHMS FOR BIOLOGICAL DATA CLUSTERING
NATIONAL SCIENCE FOUNDATION	100	,	ITR COLLABORATIVE RESEARCH: COMBINATORIAL ALGORITHMS FOR BIOLOGICAL DATA CLUSTERING
NATIONAL SCIENCE FOUNDATION	100	,	COMPUTATIONAL PREDICTION OF BIOLOGICAL NETWORKS IN MICROBES AND APPLICATIONS TO CYANOBACTERIA
NATIONAL SCIENCE FOUNDATION	100	16,000	RET: SUPPLEMENT TO DBJ: COMPUTATIONAL PREDICTION OF BIOLOGICAL NETWORKS IN MICROBES AND APPLICATIONS TO CYANOBACTERIA
NATIONAL SCIENCE FOUNDATION	100	12,800	REU: SUPPLEMENT TO DBI: COMPUTATIONAL PREDICTION OF BIOLOGICAL NETWORKS AND MICROBES AND APPLICATIONS TO CYANOBACTERIA
NATIONAL SCIENCE FOUNDATION	100	8,277	COMPUTATIONAL PREDICTION OF BIOLOGICAL NETWORKS IN MICROBES AND APPLICATIONS TO CYANOBACTERIA
NATIONAL SCIENCE FOUNDATION	100	361,933	COMPUTATIONAL PREDICTION OF BIOLOGICAL NETWORKS IN MICROBES AND APPLICATIONS TO CYANOBACTERIA
NATIONAL SCIENCE FOUNDATION	100	275,000	A NEW PARADIGM OF PROTEIN THREADING: SIMULTANEOUS BACKBONE THREADING $\&$ SIDE-CHAIN PACKING PREDICTION
UOFGA FOUNDATION	100	102,745	UGA FOUNDATION BIOINFORM & COMP BIOL 40R4600 7146000
UOFGA FOUNDATION	100	5,000	UGA FOUNDATION BIOINFORM & COMP BIOL 40R4600 7146000
UOFGA FOUNDATION	100	-3,771	UGA FOUNDATION BIOINFORM & COMP BIOL 40R4600 7146000
UOFGA FOUNDATION	100	10,000	UGA FOUNDATION BIOINFORM & COMP BIOL 40R4600 7146000
ZHAO, SHAYING			
AMERICAN CANCER SOCIETY	100	800,000	IDENTIFICATION OF BONA FIDE COLORECTAL TUMORIGENESIS EVENTS AND GENES
GEORGIA CANCER COALITION	100	50,000	LINKING EVOLUTIONARY GENOMIC INSTABILITY TO COLORECTAL TUMORIGENESIS
BIOLOGICAL SCIENCES			
STANGER-HALL, KATHRIN			
UOFGA RESEARCH FOUNDATION INC	100	10,000	STARTUP FUNDS FOR KATHRIN STANGER-HALL
CELLULAR BIOLOGY			
DOCAMPO, ROBERTO			
BURROUGHS WELLCOME FUND	100	- ,	SYMPOSIUM ON NOVEL ORGANELLES IN PARASITIC PROTOZOA
NATIONAL INSTITUTES OF HEALTH	100	,	THE CONTRACTILE VACUOLE OF TRYPANOSOMA CRUZI
UOFGA FOUNDATION	100	78,000	UGA FOUNDATION GRA ENDOWMENT CELLULAR BIOLOGY TROPICAL & EMERGING 40R1900/7119000

Department/Investigator/Sponsor	% Credit OSP	Total Amount	Title
DOUGAN, SCOTT			
AMERICAN CANCER SOCIETY	100	707,000	THE ROLE OF NODAL-RELATED GENES IN EMBRYONIC PATTERNING
FARMER, MARK A			
MICHIGAN STATE UNIVERSITY	100	65,210	EUGLENOID PROJECT II: RECONSTRUCTING PHYLOGENY AND TAXONOMY
MICHIGAN STATE UNIVERSITY	100	66,387	EUGLENOID PROJECT II: RECONSTRUCTING PHYLOGENY AND TAXONOMY
UOFGA RESEARCH FOUNDATION INC	100	30,000	STARTUP FUNDS - MARK A FARMER
FECHHEIMER, MARCUS			
NATIONAL INSTITUTES OF HEALTH	50	166,201	STUDIES OF HIRANO BODIES IN LIVING CELLS
FURUKAWA, RUTH H			
NATIONAL INSTITUTES OF HEALTH	50	166,201	STUDIES OF HIRANO BODIES IN LIVING CELLS
GAERTIG, JACEK			
NATIONAL SCIENCE FOUNDATION	100	,	ROLE OF KATANIN IN BIOGENESIS OF CILIA
NATIONAL SCIENCE FOUNDATION	100	10,000	ROLE OF KATANIN IN BIOGENESIS OF CILIA (RET SUPPLEMENT)
KEITH, CHARLES H			
NATIONAL INSTITUTES OF HEALTH	33	178,664	INTRINSIC FLUORIMETRIC IMAGING AT THE CELLULAR AND SYSTEM LEVELS
KIPREOS, EDWARD T			
GEORGIA CANCER COALITION	100	55,000	ANALYSIS OF THE HEDHOG PATHWAY AND FEM1A IN BREAST AND OVARIAN CANCER
NATIONAL INSTITUTES OF HEALTH	100	176,640	ESTABLISMENT OF C.ELEGANS TISSUE CULTURE CELL LINES
NATIONAL INSTITUTES OF HEALTH	100	37,757	ESTABLISMENT OF C.ELEGANS TISSUE CULTURE CELL LINES
NATIONAL INSTITUTES OF HEALTH	8	292,875	ROLE OF O-GLCNAC IN METABOLIC SIGNALING
NATIONAL INSTITUTES OF HEALTH	100	250,750	CELL CYCLE REGULATION BY C ELEGANS CUL-2 E3 COMPLEXES
KLONOWSKI, KIMBERLY D			
UOFGA RESEARCH FOUNDATION INC	100	220,000	STARTUP FUNDS KIMBERLY D KLONOWSKI
LAUDERDALE, JAMES D			
CHILDREN'S GLAUCOMA FOUNDATION	100	50,000	CELLULAR AND MOLECULAR MECHANISMS OF CHILDHOOD GLAUCOMA
NATIONAL INSTITUTES OF HEALTH	33	178,664	INTRINSIC FLUORIMETRIC IMAGING AT THE CELLULAR AND SYSTEM LEVELS
MORENO, SILVIA NJ			
MARCH OF DIMES	100	5,000	NINTH INTERNATIONAL CONGRESS OF TOXOPLASMOSIS
NATIONAL INSTITUTES OF HEALTH	100	179,028	THE ISOPRENOID PATHWAY FROM TOXOPLASMA GONDII
NATIONAL INSTITUTES OF HEALTH	100	286,445	NOVEL PHOSPHOLIPASES C IN TRYPANOSOMATIDS
SHEN, PING			
NATIONAL INSTITUTES OF HEALTH	100	201,237	ROLE OF DROSOPHILA NEUROPEPTIDE F IN ETHANOL RESPONSE
NATIONAL INSTITUTES OF HEALTH	100	43,015	ROLE OF DROSOPHILA NEUROPEPTIDE F IN ETHANOL RESPONSE
NATIONAL INSTITUTES OF HEALTH	100	261,919	ROLES OF DROSOPHILA NPY AND INSULIN-LIKE ACTIVITIES IN FOOD RESPONSE
STRIEPEN, BORIS			
NATIONAL INSTITUTES OF HEALTH	100	252,821	IMPDH AS A DRUG TARGET IN CRYPTOSPORIDIUM
NATIONAL INSTITUTES OF HEALTH	100	,	IMPDH AS A DRUG TARGET IN CRYPTOSPORIDIUM
NATIONAL INSTITUTES OF HEALTH	100	,	BIOLOGY OF THE APICOMPLEXAN PLASTID
NATIONAL INSTITUTES OF HEALTH	100	50,342	BIOLOGY OF THE APICOMPLEXAN PLASTID
NATIONAL INSTITUTES OF HEALTH	100	15,000	NINTH INTERNATIONAL CONGRESS ON TOXOPLASMOSIS
TARLETON, RICK L			
NATIONAL INSTITUTES OF HEALTH	100	1,121,187	VACCINE DISCOVERY FOR TRYPANOSOMA CRUZI
NATIONAL INSTITUTES OF HEALTH	100	,	CD8+ T CELLS AND TRYPANOSOMA CRUZI INFECTION
NATIONAL INSTITUTES OF HEALTH	100	368 750	IMMUNOREGULATION IN EXPERIMENTAL CHAGAS DISEASE

ge/Department/Investigator/Sponsor	% Credit OSP	Total Amount	Title
WILLIS, JUDITH H	100	270.144	CUTTOUT AD PROTEING OF ANODHELES CAMBIAE
NATIONAL INSTITUTES OF HEALTH	100	279,144	CUTICULAR PROTEINS OF ANOPHELES GAMBIAE
CHEMISTRY			
ADAMS, NIGEL GRAHAM			
AMERICAN CHEMICAL SOCIETY	100	90,000	KINETICS, REACTION MECHANISMS AND RELATIVE STABILITIES OF HETEROCYCLIC
NATIONAL AFRO & CRACE ADMIN	100	95 (24	RING MOLECULES IN IONIZED ENVIRONMENTS
NATIONAL AERO & SPACE ADMIN	100	85,624	LABORATORY MEASUREMENTS OF RATE CONSTANTS AND PRODUCT DISTRIBUTION FOR MODELING THE IONIZED TITAN ATMOSPHERE
ALLEN, WESLEY D			
US DEPARTMENT OF ENERGY	50	115,050	THEORETICAL STUDIES OF ELEMENTARY HYDROCARBON SPECIES AND THEIR
			REACTIONS
AMSTER, I JONATHAN			
NATIONAL INSTITUTES OF HEALTH	98	251,546	PROTEOMIC ANALYSIS USING FTICR/MS
RENSSELAER POLYTECHNIC INSTITU	100	80,000	SEQUENCING POLYSACCHARIDE COMPONENTS OF PROTEOGLYCANS
CARREIRA, LIONEL A	3 = =	110 ==	DDEDICTION OF CHENICAL DAY OF CHENICAL DAY
US ENVIRONMENTAL PROTECTN ACCY	100		PREDICTION OF CHEMICAL PARAMETERS BY COMPUTER PREDICTION OF CHEMICAL PARAMETERS BY COMPUTER
US ENVIRONMENTAL PROTECTN AGCY	100	49,600	PREDICTION OF CHEMICAL PARAMETERS BY COMPUTER
DLUHY, RICHARD A			
NATIONAL SCIENCE FOUNDATION	50	300,001	INTEGRATION OF ALIGNED NANOROD ARRAY STRUCTURES INTO FIBER RAMAN PRO
US DEPT OF ARMY	33	900,000	NANOSTRUCTED RAMEN SENSORS FOR VIRUS DETECTIONS
DORE, TIMOTHY			
NATIONAL INSTITUTES OF HEALTH	25	39,465	ROLE OF RCE1P IN THE BIOGENESIS OF CAAX PROTEINS
NATIONAL INSTITUTES OF HEALTH	25	226,526	ROLE OF RCELP IN THE BIOGENESIS OF CAAX PROTEINS
DUNGAN ANGWARY			
DUNCAN, MICHAEL A AMERICAN CHEMICAL SOCIETY	100	60 566	EDITORIAL OFFICE FOR THE JOURNAL OF PHYSCIAL CHEMISTRY
NATIONAL SCIENCE FOUNDATION	100	,	INFRARED SPECTROSCOPY OF CATION-MOLECULAR INTERACTIONS
US DEPARTMENT OF ENERGY	100	,	INFRARED SPECTROSCOPY OF TRANSITION METAL- MOLECULAR INTERACTION IN T
			GAS PHASE
US DEPT OF AIR FORCE	100	113,238	FUNDAMENTAL STUDIES AND ISOLATION STRATIGIES FOR METAL COMPOUND NANOCLUSTERS
GENG, YAN			
UOFGA RESEARCH FOUNDATION INC	100	300,000	STARTUP FUNDS YAN GENG
JOHNSON, MICHAEL K			
NATIONAL INSTITUTES OF HEALTH	43	-269,514	NOVEL RESPONSES TO OXYGEN TOXICITY BY ANAEROBIC MICROORGANISMS
NATIONAL INCOMENTAL CONTRACTOR	100	100 505	ACCEMBLY OF DIALOGICAL IDOX OUT FUE OF LOCKED
NATIONAL INSTITUTES OF HEALTH	100	188,593	ASSEMBLY OF BIOLOGICAL IRON-SULFUR CLUSTERS
LOCKLIN, JASON			
UOFGA RESEARCH FOUNDATION INC	100	200,000	STARTUP FUNDS FOR JASON LOCKLIN
PHILLIPS, ROBERT S			
NATIONAL INSTITUTES OF HEALTH	1		PROTEOMIC ANALYSIS USING FTICR/MS
NATIONAL INSTITUTES OF HEALTH	100	,	STRUCTURE AND MECHANISMS OF PLP DEPENDENT LYASES
NATIONAL SCIENCE FOUNDATION	100	76,385	COLLABORATIVE RESEARCH: DESIGN OF THERMOPHILIC ALCOHOL DEHYDROGENA FOR CHIRAL SYNTHESIS
POPIK, VLADIMIR			
GEORGIA CANCER COALITION	100	,	DISTINGUISHED CANCER CLINCIANS AND SCIENTISTS PROGRAM
NATIONAL SCIENCE FOUNDATION	100	138,000	CAREER: TOWARDS SPACE AND TIME RESOLVED GENERATION OF P-BENZYNE DIRADICAL: DEVELOPMENT OF PHOTOSWITCHABLE ANALOGS OF NATURAL
			ANTIBIOTICS

College/Department/Investigator/Sponsor	% Credit OSP	Total Amount	Title
NATIONAL SCIENCE FOUNDATION	100	75,000	CAREER: TOWARDS SPACE AND TIME RESOLVED GENERATION OF P-BENZYNE DIRADICAL: DEVELOPMENT OF PHOTOSWITCHABLE ANALOGS OF NATURALANTIBIOTICS
ROBINSON, GREGORY H			
NATIONAL SCIENCE FOUNDATION	100	490,000	GALLEPINS: A METALLOAROMATIC EXCURSION
SCHAEFER III, HENRY F			
NATIONAL SCIENCE FOUNDATION	100	141,312	MOLECULAR ELECTRONIC STRUCTURE THEORY: METHODS AND APPLICATIONS
UOFGA FOUNDATION	100	24,504	UGA FOUNDATION-ONGOING CHEMISTRY RESEARCH_ALLINGER 50R2880 7128800
UOFGA FOUNDATION	100	2,690	UGA FOUNDATION-ONGOING CHEMISTRY RESEARCH_ALLINGER 50R2880 7128800
UOFGA FOUNDATION	100	5,380	UGA FOUNDATION-ONGOING CHEMISTRY RESEARCH_ALLINGER 50R2880 7128800
UOFGA FOUNDATION	100	5,879	UGA FOUNDATION-ONGOING CHEMISTRY RESEARCH_ALLINGER 50R2880 7128800
US DEPARTMENT OF ENERGY	100	80,000	NEXT GENERATION, EXPLICITLY CORRELATED ELECTRONIC STRUCTURE METHODS
US DEPARTMENT OF ENERGY	50	115,050	THEORETICAL STUDIES OF ELEMENTARY HYDROCARBON SPECIES AND THEIR REACTIONS
US DEPT OF NAVY	100	10,000	MOLECULAR QUANTUM MECHANICS: ANALYTIC GRADIENTS AND BEYOND
SCOTT, ROBERT A			
NATIONAL INSTITUTES OF HEALTH	100	285,500	X-RAY ABSORPTION SPECTROSCOPY OF METALLOENZYMES
STANFORD UNIVERSITY	50	22,416	DEVELOPMENT OF HIGH-THROUGHPUT X-RAY ABSORPTION SPECTROSCOPY FOR METALLOPROTEOMICS
SMITH, GEOFFREY DOUGLAS			
NATIONAL AERO & SPACE ADMIN	100	119,531	MEASURING REACTIVITY AND LIGHT SCATTERING OF COMPLEX ORGANIC AEROSOLS
STAMMER, CHARLES H			
ENDOWMENT	100	18,361	SALARY SUPPLEMENT GRAHAM PURDUE SCHLEYER
STICKNEY, JOHN L			
NATIONAL SCIENCE FOUNDATION	100	181,548	METAL SEMICONDUCTOR INTERFACE GROWTH USING ELECTROCHEMICAL ATOMIC LAYER DEPOSITION (ALD)
UOFGA FOUNDATION	100	15,000	UGA FOUNDATION SURO PARTICIPANT 40S5240 7252400
UOFGA FOUNDATION	100	-3,000	UGA FOUNDATION SURO PARTICIPANT 40S5240 7252400
UOFGA FOUNDATION	100		SCHLEYER COMP CHEM SUPPORT
UOFGA FOUNDATION	100	3,684	SCHLEYER COMP CHEM SUPPORT
URBAUER, JEFFREY L			
NATIONAL INSTITUTES OF HEALTH	40	179,028	REGULATING MICROBIAL BIOFILM FORMATION: A NOVEL PROKARYOTIC MULTI- PROTEIN COMPLEX
NATIONAL INSTITUTES OF HEALTH	50	234,307	STRUCTURE AND DYNAMICS OF ASIA AND THE ASIA-SIGMA70 COMPLEX
US DEPT OF ARMY	50	442,500	MECHANISTIC BASIS OF CALMODULIN MEDIATED ESTROGEN RECEPTOR ALPHA ACTIVATION AND ANTIESTROGEN RESISTANCE
COMPARATIVE LITERATURE			
MOSHI, LIOBA			
US DEPT OF EDUCATION	100	84,000	FULBRIGHT-HAYS GROUP PROJECT ABROAD PROGRAM (GPA) SUMMER INTENSIVE ADVANCED SWAHILI COURSE IN TANZANIA
COMPUTER SCIENCE ARPINAR, ISMAILCEM B			
NATIONAL SCIENCE FOUNDATION	23	-102,295	SEMDIS: DISCOVERING COMPLEX RELATIONSHIPS IN SEMANTIC WEB
NATIONAL SCIENCE FOUNDATION	20	· · · · · ·	SEMDIS: DISCOVERING COMPLEX RELATIONSHIPS IN SEMANTIC WEB
NATIONAL SCIENCE FOUNDATION	20	200,000	SEMDIS: DISCOVERING COMPLEX RELATIONSHIPS IN SEMANTIC WEB
WRIGHT STATE UNIVERSITY	40	68,947	DISCOVERING COMPLEX RELATIONSHIPS IN SEMANTIC WEB

CAI, LIMING

ge/Department/Investigator/Sponsor	% Credit OSP	Total Amount	Title
NATIONAL INSTITUTES OF HEALTH	40	224 885	SEARCHING GENOMES FOR NON-CODING RNAS BY THEIR STRUCTURE
NATIONAL INSTITUTES OF HEALTH	40	234,003	SEARCHING GENOMES FOR NON-CODING KNAS BT THEIR STRUCTURE
DOSHI, PRASHANT J			
VARIOUS-INCOME	100	53,864	VARIOUS RESEARCH GIFTS
KOCHUT, KRZYSZTOF J			
NATIONAL SCIENCE FOUNDATION	17	-102,295	SEMDIS: DISCOVERING COMPLEX RELATIONSHIPS IN SEMANTIC WEB
NATIONAL SCIENCE FOUNDATION	20	-200,000	SEMDIS: DISCOVERING COMPLEX RELATIONSHIPS IN SEMANTIC WEB
NATIONAL SCIENCE FOUNDATION	20	200,000	SEMDIS: DISCOVERING COMPLEX RELATIONSHIPS IN SEMANTIC WEB
WRIGHT STATE UNIVERSITY	40	68,947	DISCOVERING COMPLEX RELATIONSHIPS IN SEMANTIC WEB
KRAEMER, EILEEN T			
UNIVERSITY OF PENNSYLVANIA	30	1,217,537	SUBCONTRACT - INTERGRATED DATABASES FOR APICOMPLEXAN PATHOGENS
MILLER, JOHN A			
NATIONAL SCIENCE FOUNDATION	10	-102,295	SEMDIS: DISCOVERING COMPLEX RELATIONSHIPS IN SEMANTIC WEB
NATIONAL SCIENCE FOUNDATION	10	-200,000	SEMDIS: DISCOVERING COMPLEX RELATIONSHIPS IN SEMANTIC WEB
NATIONAL SCIENCE FOUNDATION	10	200,000	SEMDIS: DISCOVERING COMPLEX RELATIONSHIPS IN SEMANTIC WEB
UNIVERSITY OF PENNSYLVANIA	30	1,217,537	SUBCONTRACT - INTERGRATED DATABASES FOR APICOMPLEXAN PATHOGENS
WRIGHT STATE UNIVERSITY	20	68,947	DISCOVERING COMPLEX RELATIONSHIPS IN SEMANTIC WEB
POTTER, WALTER D			
UOFGA RESEARCH FOUNDATION INC	100	0	UGARF ALLOCATION RETURNS
USDA FOREST SERVICE	50	60,000	NED-3: THE NEXT PHASE OF THE NED-DSS PROJECT
SHETH, AMIT P			
NATIONAL SCIENCE FOUNDATION	50	-102,295	SEMDIS: DISCOVERING COMPLEX RELATIONSHIPS IN SEMANTIC WEB
NATIONAL SCIENCE FOUNDATION	50	-200,000	SEMDIS: DISCOVERING COMPLEX RELATIONSHIPS IN SEMANTIC WEB
NATIONAL SCIENCE FOUNDATION	50	200,000	SEMDIS: DISCOVERING COMPLEX RELATIONSHIPS IN SEMANTIC WEB
TAHA, THIAB R			
NATIONAL SCIENCE FOUNDATION	100	18,000	THE FIFTH IMACS INTERNATIONAL CONFERENCE ON NONLINEAR EVOLUTION EQUATIONS AND WAVE PHENOMINA: COMPUTATION AND THEORY
CTD FOR DEMOTE SENSE & MARSOL			
CTR FOR REMOTE SENSE & MAP SCI			
JORDAN, THOMAS ROBERT CESU - PIEDMONT	40	20.520	SAMPLING STRATEGY FOR ACCURACY ASSESSMENT OF VEGETATION DATABASES F
CESU - PIEDIVIONI	40	20,320	SAMPLING STRATEGT FOR ACCURACT ASSESSMENT OF VEGETATION DATABASES F
FLORIDA DEPT OF ENV PROTECTION	40	27,441	CESU MONITORING, MODELING AND ASSESSMENT OF THE EVERGLADES ECOSYSTEM: R-E
FLORIDA DEPT OF ENV PROTECTION	40	27,441	CESU
MADDEN, MARGUERITE		ŕ	CESU MONITORING, MODELING AND ASSESSMENT OF THE EVERGLADES ECOSYSTEM: R-E PHASE III: VEGETATION COMMUNITY ANALYSIS
	40	ŕ	CESU MONITORING, MODELING AND ASSESSMENT OF THE EVERGLADES ECOSYSTEM: R-E PHASE III: VEGETATION COMMUNITY ANALYSIS
MADDEN, MARGUERITE		ŕ	CESU MONITORING, MODELING AND ASSESSMENT OF THE EVERGLADES ECOSYSTEM: R-E PHASE III: VEGETATION COMMUNITY ANALYSIS MONITORING, MODELING AND ASSESSMENT OF THE EVERGLADES ECOSYSTEM: R-E
MADDEN, MARGUERITE FLORIDA DEPT OF ENV PROTECTION		27,441	CESU MONITORING, MODELING AND ASSESSMENT OF THE EVERGLADES ECOSYSTEM: R-E PHASE III: VEGETATION COMMUNITY ANALYSIS MONITORING, MODELING AND ASSESSMENT OF THE EVERGLADES ECOSYSTEM: R-E
MADDEN, MARGUERITE FLORIDA DEPT OF ENV PROTECTION WELCH, ROY ALLEN	60	27,441	CESU MONITORING, MODELING AND ASSESSMENT OF THE EVERGLADES ECOSYSTEM: R-E PHASE III: VEGETATION COMMUNITY ANALYSIS MONITORING, MODELING AND ASSESSMENT OF THE EVERGLADES ECOSYSTEM: R-E PHASE III: VEGETATION COMMUNITY ANALYSIS
MADDEN, MARGUERITE FLORIDA DEPT OF ENV PROTECTION WELCH, ROY ALLEN UOFGA RESEARCH FOUNDATION INC	60	27,441	MONITORING, MODELING AND ASSESSMENT OF THE EVERGLADES ECOSYSTEM: R-E PHASE III: VEGETATION COMMUNITY ANALYSIS MONITORING, MODELING AND ASSESSMENT OF THE EVERGLADES ECOSYSTEM: R-E PHASE III: VEGETATION COMMUNITY ANALYSIS
MADDEN, MARGUERITE FLORIDA DEPT OF ENV PROTECTION WELCH, ROY ALLEN UOFGA RESEARCH FOUNDATION INC DANCE	60	27,441	CESU MONITORING, MODELING AND ASSESSMENT OF THE EVERGLADES ECOSYSTEM: R-E PHASE III: VEGETATION COMMUNITY ANALYSIS MONITORING, MODELING AND ASSESSMENT OF THE EVERGLADES ECOSYSTEM: R-E PHASE III: VEGETATION COMMUNITY ANALYSIS
MADDEN, MARGUERITE FLORIDA DEPT OF ENV PROTECTION WELCH, ROY ALLEN UOFGA RESEARCH FOUNDATION INC DANCE ANDERSON, WYATT W	60	27,441	CESU MONITORING, MODELING AND ASSESSMENT OF THE EVERGLADES ECOSYSTEM: R-E PHASE III: VEGETATION COMMUNITY ANALYSIS MONITORING, MODELING AND ASSESSMENT OF THE EVERGLADES ECOSYSTEM: R-E PHASE III: VEGETATION COMMUNITY ANALYSIS VARIOUS INCOME
MADDEN, MARGUERITE FLORIDA DEPT OF ENV PROTECTION WELCH, ROY ALLEN UOFGA RESEARCH FOUNDATION INC DANCE ANDERSON, WYATT W UOFGA FOUNDATION	60	27,441	CESU MONITORING, MODELING AND ASSESSMENT OF THE EVERGLADES ECOSYSTEM: R-E PHASE III: VEGETATION COMMUNITY ANALYSIS MONITORING, MODELING AND ASSESSMENT OF THE EVERGLADES ECOSYSTEM: R-E PHASE III: VEGETATION COMMUNITY ANALYSIS VARIOUS INCOME
MADDEN, MARGUERITE FLORIDA DEPT OF ENV PROTECTION WELCH, ROY ALLEN UOFGA RESEARCH FOUNDATION INC DANCE ANDERSON, WYATT W UOFGA FOUNDATION DRAMA AND THEATRE	60	27,441 109 3,320	CESU MONITORING, MODELING AND ASSESSMENT OF THE EVERGLADES ECOSYSTEM: R-E PHASE III: VEGETATION COMMUNITY ANALYSIS MONITORING, MODELING AND ASSESSMENT OF THE EVERGLADES ECOSYSTEM: R-E PHASE III: VEGETATION COMMUNITY ANALYSIS VARIOUS INCOME
MADDEN, MARGUERITE FLORIDA DEPT OF ENV PROTECTION WELCH, ROY ALLEN UOFGA RESEARCH FOUNDATION INC DANCE ANDERSON, WYATT W UOFGA FOUNDATION DRAMA AND THEATRE ANDERSON, WYATT W	60 100 100	27,441 109 3,320	CESU MONITORING, MODELING AND ASSESSMENT OF THE EVERGLADES ECOSYSTEM: R-E PHASE III: VEGETATION COMMUNITY ANALYSIS MONITORING, MODELING AND ASSESSMENT OF THE EVERGLADES ECOSYSTEM: R-E PHASE III: VEGETATION COMMUNITY ANALYSIS VARIOUS INCOME UGA FOUNDATION FRIENDS OF DANCE UGA SERVICES 45R4900 9149000

llege/Department/Investigator/Sponsor	% Credit OSP	Total Amount	Title
RICHMOND, FARLEY P			
COLUMBIA UNIVERSITY	100	6,000	NATIONAL CONSORTIUM FOR TEACHING ABOUT ASIA
FREEMAN FOUNDATION	100	49,984	NATIONAL CONSORTIUM FOR TEACHING ABOUT ASIA (YEARS VII-VIII)
FREEMAN FOUNDATION	100	49,984	NATIONAL CONSORTIUM FOR TEACHING ABOUT ASIA (YEARS VII-VIII)
FREEMAN FOUNDATION	100	-49,984	NATIONAL CONSORTIUM FOR TEACHING ABOUT ASIA
STOKES, GARNETT S			
ENDOWMENT	100	- ,	ENDOWMENT DRAMA GEN SANDY BEAVER
UOFGA FOUNDATION	100	12,326	UGA FOUNDATION WHEATLEY-THEATRE & FILM STUDIES 40R3960 7339600
ENGLISH			
ANDERSON, WYATT W			
UOFGA FOUNDATION	100	15,612	UGA FOUNDATION EIDSON PROFESSORSHIP IN ENGLISH 30F3720 7337200
UOFGA FOUNDATION	100	-632	UGA FOUNDATION EIDSON PROFESSORSHIP IN ENGLISH 30F3720 7337200
UOFGA FOUNDATION	100	-2,850	UGA FOUNDATION EIDSON PROFESSORSHIP IN ENGLISH 30F3720 7337200
UOFGA FOUNDATION	100	13,005	UGA FOUNDATION HAMILTON HOLMES PROF ENGLISH 40R1120 7112000
BABB, VALERIE			
UOFGA FOUNDATION	100	306	RESTRICTED BALLEW LECTURE ACCOUNT
FREER, COBURN			
UOFGA FOUNDATION	100	66,568	SALARY SUPPLEMENT-UGA FOUNDATION LANIER CHAIR OF ENGLISH, HELEN 30F4020/7340200
UOFGA FOUNDATION	100	-6,000	SALARY SUPPLEMENT-UGA FOUNDATION LANIER CHAIR OF ENGLISH, HELEN 30F4020/7340200
UOFGA FOUNDATION	100	-9,500	SALARY SUPPLEMENT-UGA FOUNDATION LANIER CHAIR OF ENGLISH, HELEN 30F4020/7340200
UOFGA FOUNDATION	100	2,556	SALARY SUPPLEMENT-UGA FOUNDATION LANIER CHAIR OF ENGLISH, HELEN $30\mathrm{F}4020/7340200$
HILTON, HOWARD N			
UOFGA FOUNDATION	100	20,000	UGA FOUNDATION ENGLISH DEPARTMENT FUND
KRETZSCHMAR JR, WILLIAM A			
AMERICAN DIALECT SOCIETY	100	6,500	AMERICAN DIALECT SOCIETY
AMERICAN DIALECT SOCIETY	100	15,000	AMERICAN DIALECT SOCIETY
UOFGA FOUNDATION	100	10,000	UGA FOUNDATION WILLSON DISTINGUISHED PROFESSOR 40R8910 7189100
WILLIAMS, ANNE			
ENDOWMENT	100	19,700	ENDOWMENT-SANDY BEAVER SS ENGLISH
UOFGA FOUNDATION	100	30,072	UGA FOUNDATION-STERLING GOODMAN PROFESSORSHIP 40R3920 7139200
UOFGA FOUNDATION	100	-500	UGA FOUNDATION-STERLING GOODMAN PROFESSORSHIP 40R3920 7139200
GENETICS			
ANDERSON, WYATT W			
ENDOWMENT	100		ENDOWMENT-MATH-MCCAY FUND
UOFGA FOUNDATION	100	,	ENDOWMENT-UGA FOUNDATION BARROW PROF MATH 30F3100 7331000
UOFGA RESEARCH FOUNDATION INC	100	10,000	FACULTY RESEARCH GRANT
ARNOLD, JONATHAN	20	1.500.000	DODIH ATION DAGED MILITINGGIN IN DV OTHER OF GENERAL SYLVE
NATIONAL INSTITUTES OF HEALTH	20		POPULATION BASED MULTIDISCIPLINARY STUDY OF CENTENARIANS
NATIONAL INSTITUTES OF HEALTH	20	,	POPULATION BASED MULTIDISCIPLINARY STUDY OF CENTENARIANS
NATIONAL INSTITUTES OF HEALTH	20		POPULATION BASED MULTIDISCIPLINARY STUDY OF CENTENARIANS
NATIONAL SCIENCE FOUNDATION	90	,	REU SITE: GENOMICS AND COMPUTATIONAL BIOLOGY
NATIONAL SCIENCE FOUNDATION	100	12,000	PROGRAM INCOME ACCOUNT FOR ADDITIONAL PARTICIPANTS GOES WITH ACCOUN 1021RR093238
ARNOLD, MICHAEL L			
NATIONAL SCIENCE FOUNDATION	100	80,783	GENETIC ARCHITECTURE AND INTROGRESSION IN LOUISIANA IRIS HYBRID ZONES- ACCOMPLISHMENT BASED RENEWAL

/Department/Investigator/Sponsor	% Credit OSP	Total Amount	Title
BENDER, MICHAEL T NATIONAL INSTITUTES OF HEALTH	100	165,724	GRADUATE TRAINING IN GENETICS
BENNETZEN, JEFFREY LYNN			
NATIONAL SCIENCE FOUNDATION	60	494,548	CHARACTERIZING THE WHEAT GENOME BY RANDOM SAMPLE SEQUENCING
NATIONAL SCIENCE FOUNDATION	33	897,094	GEPR: MAIZE TRANSPOSABLE ELEMENTS: DISCOVERY DESCRIPTION AND FUNCTION CHARACTERIZATION
NATIONAL SCIENCE FOUNDATION	20	741,499	ACQUISITION OF GROWTH CHAMBERS FOR THE UNIVERSITY OF GEORGIA LIFE SCIE PLANT GROWTH FACILITY
UOFGA FOUNDATION	100	63,750	UGA FOUNDATION GRA NORMAN & DORIS GILES EMINENT SCHOLAR IN GENETICS $40\mathrm{R}3670/7136700$
UOFGA FOUNDATION	100	6,250	UGA FOUNDATION GRA NORMAN & DORIS GILES EMINENT SCHOLAR IN GENETICS $40\mathrm{R}3670/7136700$
US DEPARTMENT OF AGRICULTURE	100	225,035	CLONING & CHARACTERIZATION OF THE PC TOXIN RESISTANCE GENE OF SORGHUM BICOLOR
DAWE, R KELLY			
UNIVERSITY OF MISSOURI	25	91,763	FUNCTIONAL GENOMICS OF MAIZE CHROMATIN
HALL, DAVID W			
UOFGA RESEARCH FOUNDATION INC	100	160,000	STARTUP FUNDS FOR DAVID W HALL
IVARIE, ROBERT D			
UOFGA FOUNDATION	100	15,000	UGA FOUNDATION ALTON FELLOWSHIP GENETICS 45R9550 8195500
KANDASAMY, MUTHUGAPATTI K			
UOFGA RESEARCH FOUNDATION INC UOFGA RESEARCH FOUNDATION INC	100 100		ROYALTY ROYALTY
KISSINGER, JESSICA			
NATIONAL INSTITUTES OF HEALTH	100	223,250	INFORMATICS TRAINING FOR BRAZILIAN VECTOR AND PARASITIC DISEASES
NATIONAL INSTITUTES OF HEALTH	100	273,157	GENOME EVOLUTION, INNOVATION AND ADAPTATION IN THE APICOMPLEXA
NATIONAL INSTITUTES OF HEALTH	100	68,289	GENOME EVOLUTION, INNOVATION AND ADAPTATION IN THE APICOMPLEXA
UNIVERSITY OF MINNESOTA	100	81,435	INFORMATICS ANALYSIS OF CRYTOSPORIDIUM GENE EXPRESSION
UNIVERSITY OF PENNSYLVANIA	40	1,217,537	SUBCONTRACT - INTERGRATED DATABASES FOR APICOMPLEXAN PATHOGENS
US DEPARTMENT OF AGRICULTURE	15	575,906	GENOME SEQUENCING AND COMPARATIVE ANALYSIS OF CORONAVIRUSES
KUSHNER, SIDNEY R			
NATIONAL INSTITUTES OF HEALTH	100	323,417	THE ROLE OF POLYADENYLATION IN RNA TURNOVER
MANLEY, NANCY R			
NATIONAL INSTITUTES OF HEALTH	100		GENETIC ANALYSIS OF THYMUS ORGANOGENESIS
NATIONAL INSTITUTES OF HEALTH	100	314,036	REGULATION OF THYMIC EPITHLELIAL CELL DIFFERENTIATION
MAURICIO, RODNEY			
NATIONAL INSTITUTES OF HEALTH	100	41,031	THE GENETICS OF REPRODUCTIVE ISOLATION IN LEAVENWORTHIA: NRSA FELLOW (VANESSA A. KOELLING)
NATIONAL SCIENCE FOUNDATION	20	741,499	ACQUISITION OF GROWTH CHAMBERS FOR THE UNIVERSITY OF GEORGIA LIFE SCIEPLANT GROWTH FACILITY
MCEACHERN, MICHAEL J			
NATIONAL INSTITUTES OF HEALTH	100	277,475	RECOMBINATIONAL TELOMERE_MAINTENANCE
NATIONAL INSTITUTES OF HEALTH	30	234,885	SEARCHING GENOMES FOR NON-CODING RNAS BY THEIR STRUCTURE
MCKINNEY, ELIZABETH COHEN			
UOFGA RESEARCH FOUNDATION INC	100	6	ROYALTY
UOFGA RESEARCH FOUNDATION INC	100	20	ROYALTY

e/Department/Investigator/Sponsor	% Credit OSP	Total Amount	Title
e put then in conguest sponsor	051	- Imount	
MEAGHER, RICHARD B			
INSECTIGEN, INC.	100	46,431	CO-EXPRESSION OF BT AND BT BOOSTER IN PLANTS
NATIONAL INSTITUTES OF HEALTH	100	278,423	DIFFERENTIAL EXPRESSION OF THE DIVERSE PLANT ACTINS
NATIONAL INSTITUTES OF HEALTH	10	49,646	APPLICATION OF ABC TRANSPORTERS TOWARD ENHANCED ARSENIC DETOXIFICATION
UOFGA RESEARCH FOUNDATION INC	100	5	ROYALTY ACCOUNT
UOFGA RESEARCH FOUNDATION INC	100	20	ROYALTY ACCOUNT
UOFGA RESEARCH FOUNDATION INC	100	16	ROYALTY ACCOUNT
UOFGA RESEARCH FOUNDATION INC	100	60	ROYALTY ACCOUNT
US DEPARTMENT OF ENERGY	100		PHYTOREMEDIATION OF IONIC AND METHYLEMERCURY POLLUTION
US DEPARTMENT OF ENERGY	100		PHYTOREMEDIATION OF IONIC AND METHYLMERCURY POLLUTION
PISCHKE, MELISSA SUE			
NATIONAL INSTITUTES OF HEALTH	90	49 646	APPLICATION OF ABC TRANSPORTERS TOWARD ENHANCED ARSENIC DETOXIFICATION
	70	12,010	THE DESIGNATION OF THE PROPERTY OF THE PROPERT
PROMISLOW, DANIEL E L			
ELLISON MEDICAL FOUNDATION	100	213,447	GENE-GENE INTERACTIONS, GENE NETWORKS AND AGING IN NATURAL POPULATION
			DROSOPHILA
WARES, JOHN P			
US-ISRAEL BINATIONAL SCI FDN	100	9,430	SPECIATION AND PHYLOGENY IN CHTHAMALUS GENUS, MOLECULAR AND
		.,	MORPHOLOGICAL ANALYSIS
EOGRAPHY			
BROOK, GEORGE A			
NATIONAL SCIENCE FOUNDATION	100	12,000	DOCTORAL DISSERTATION RESEARCH: MONSOONAL CLIMATE OF CHINA AND THE SOUTHEASTERN USA DURING THE LATE PLEISTOCENE AND HOLOCENE
HEYNEN, NIK			
UOFGA RESEARCH FOUNDATION INC	100	24,500	STARTUP FUNDS FOR NIKOLAS HEYNEN FY07
HOLLOWAY, STEVEN R			
CENTER FOR DISEASE CONTROL	10	480,388	SOCIOCULTURAL AND COMMUNITY RISK AND PROTECTIVE FACTORS FOR CHILD MALTREATMENT AND YOUTH VIOLENCE
CENTER FOR DISEASE CONTROL	10	-277,932	SOCIOCULTURAL AND COMMUNITY RISK AND PROTECTIVE FACTORS FOR CHILD
CENTER FOR DISEASE CONTROL	10	-878	MALTREATMENT AND YOUTH VIOLENCE SOCIOCULTURAL AND COMMUNITY RISK AND PROTECTIVE FACTORS FOR CHILD
			MALTREATMENT AND YOUTH VIOLENCE
CENTER FOR DISEASE CONTROL	10	878	SOCIOCULTURAL AND COMMUNITY RISK AND PROTECTIVE FACTORS FOR CHILD MALTREATMENT AND YOUTH VIOLENCE
CENTER FOR DISEASE CONTROL	10	470,779	SOCIOCULTURAL AND COMMUNITY RISK AND PROTECTIVE FACTORS FOR CHILD
NATIONAL SCIENCE FOUNDATION	100	12 097	MALTREATMENT AND YOUTH VIOLENCE COLLABORATIVE RESEARCH: THE MIXED-RACE HOUSEHOLD IN RESIDENTIAL SPACE
NATIONAL SCIENCE FOUNDATION	100	13,967	NEIGHBORHOOD CONTEXT, SEGREGATION, AND MULTIRACIAL IDENTITIES, 1990-2000
MADDEN, MARGUERITE			
CESU - PIEDMONT	60	20,520	SAMPLING STRATEGY FOR ACCURACY ASSESSMENT OF VEGETATION DATABASES FOR PARKS IN THE APPALACHIAN HIGHLANDS INVENTORY AND MONITORING NETWORK
	100	5,000	CESU GEOGRAPHIC INFORMATION SYSTEMS STUDIES FOR THE WILDLIFE RESOURCES
GA DEPT OF NATURAL RESOURCES			
GA DEPT OF NATURAL RESOURCES UNIVERSITY OF WEST GEORGIA	100		DIVISION GDNR (YEAR 8) GEOGRAPHIC INFORMATION SCIENCE(GISCI)UNDERGRADUATE INTERNSHIP AT THE

ollege/Department/Investigator/Sponsor	% Credit OSP	Total Amount	Title
DADVED ALBERTI			
PARKER, ALBERT J NATIONAL SCIENCE FOUNDATION	50	12,000	DOCTORAL DISSERTATION RESEARCH: GEOMORPHIC AND ANTHROPOGENIC CONTROL ON BASEFLOW DISCHARGE OF SOUTHERN BLUE RIDGE MOUNTAIN STREAMS (KATE PRICE)
US ENVIRONMENTAL PROTECTN AGCY	5	13,119	GEOMORPHIC AND ANTHROPOGENIC CONTROLS ON BASEFLOW DISCHARGE OF SOUTHERN BLUE RIDGE STREAMS_(EPA STAR FELLOW: KATE PRICE)
PARKER, KATHLEEN C			
NATIONAL SCIENCE FOUNDATION	100	6,000	COLLABORATIVE RESEARCH: GENE FLOW ACROSS A LANDSCAPE MOSAIC: BIOGEOGRAPHY AND DOMESTICATION IN STENOCEREUS STELLATUS (CACTACCAE)
NATIONAL SCIENCE FOUNDATION	100	6,000	COLLABORATIVE RESEARCH: GENE FLOW ACROSS A LANDSCAPE MOSAIC: BIOGEOGRAPHY AND DOMESTICATION IN STENOCEREUS STELLATUS (CACTACEAE)
SHEPHERD, JAMES MARSHALL			
NATIONAL AERO & SPACE ADMIN	100	106,974	THE IMPACT OF URBANIZATION ON CLIMATE: INTEGRATED MODELING TO COUPLE URBAN GROWTH, LAND USE CHANGE AND WEATHER CLIMATE
NATIONAL AERO & SPACE ADMIN	100	130,000	IMPACT OF HUMANS ON PRECIPITATION VARIABILITY, CLIMATE AND THE WATER CYCLE
NATIONAL AERO & SPACE ADMIN	100	5,120	UNDERSTANDING THE TITANIAN ATMOSPHERIC AND SURFACE METHANE CYCLE USIN CLOUD MODEL AND REMOTE SENSING TECHNIQUES DEVELOPED FOR THE STUDY OF EARTH'S WATER CYCLE: AN INTEGRATING STUDY
GEOLOGY			
HEIM, NOEL A			
US ENVIRONMENTAL PROTECTN AGCY	95	12,596	COMMUNITY ASSEMBLY, MIGRATION AND BIODIVERSITY AT MULTIPLE SPATIAL SCALES: EXAMPLES FROM CARBONIFEROUS BRACHIOPODS (NOEL HEIM)
HOLLAND, STEVEN M			
US ENVIRONMENTAL PROTECTN AGCY	5	12,596	COMMUNITY ASSEMBLY, MIGRATION AND BIODIVERSITY AT MULTIPLE SPATIAL SCALES: EXAMPLES FROM CARBONIFEROUS BRACHIOPODS (NOEL HEIM)
WRIGHT, JAMES EARL			
NATIONAL SCIENCE FOUNDATION	50	99,105	COLLABORATIVE RESEARCH: CRUST-MANTLE INTERACTIONS AT AN OBLIQUE ARC- CONTINENT COLLISION ZONE: THE SE CARIBBEAN PLATE BOUNDARY
WYLD, SANDRA J			
NATIONAL SCIENCE FOUNDATION	50	99,105	COLLABORATIVE RESEARCH: CRUST-MANTLE INTERACTIONS AT AN OBLIQUE ARC- CONTINENT COLLISION ZONE: THE SE CARIBBEAN PLATE BOUNDARY
HISTORY			
ANDERSON, WYATT W UOFGA FOUNDATION	100	11,398	UGA FOUNDATION BALDWIN PROFESSOR 40R0360 7103600
HAMILTON, SHANE LEE			
NATIONAL SCIENCE FOUNDATION	100	14,201	SCHOLARS AWARD: SUPERMARKET USA: FOOD, TECHNOLOGY AND POWER IN THE AMERICAN CENTURY
INSOCE, JOHN C			
SOUTHERN HISTORICAL ASSN	100	11.000	SOUTHERN HISTORICAL ASSOCIATION MEMBERSHIP PROGRAM
SOUTHERN HISTORICAL ASSN	100	,	SOUTHERN HISTORICAL ASSOCIATION MEMBERSHIP PROGRAM
SOUTHERN HISTORICAL ASSN	100		SOUTHERN HISTORICAL ASSOCIATION MEMBERSHIP PROGRAM
KWASS, MICHAEL A			
AMERICAN PHILOSOPHICAL SOCIETY	100	33,000	LOUIS MANDRIN AND THE POLITICS OF CONSUMPTION IN EIGHTEENTH-CENTURY FRANCE

3.11. (5	% Credit	Total	Train .
College/Department/Investigator/Sponsor	OSP	Amount	Title
PRATT, ROBERT ANTONIO			
UOFGA FOUNDATION	100	2,500	FERDINAND PHINIZY LECTURE
ROBERTS, DAVID D			
UOFGA FOUNDATION	100	36,582	ENDOWMENT UGA FOUNDATION SPALDING PROF HISTORY 40R3790 7137900
UOFGA FOUNDATION	100	13,039	UGA FOUNDATION SAYE PROFESSOR OF HISTORY 40R7770 7177700
STEPHENS, LESTER			
UOFGA FOUNDATION	100	9,933	UGA FOUNDATION M COULTER PROFESSOR OF HISTORY 40R7710 7177100
HUGH HODGSON SCHOOL OF MUSIC			
ANDERSON, WYATT W			
UOFGA FOUNDATION	100	10,256	UGA FOUNDATION PROKASY PROFESSORSHIP IN THE ARTS 40R0410 7104100
BURCHINAL, FREDERICK P			
UOFGA FOUNDATION	100	9,359	UGA FOUNDATION ANDERSON PROFESSORSHIP IN ART 40G1160 7811600
CROWELL, WAYNE A			
UOFGA FOUNDATION	100	8,354	UGA FOUNDATION - HEYWARD PROFESSOR 40R2780 7127800
LOWE, DONALD ROBERT			
UOFGA FOUNDATION	100	8,000	UGA FOUNDATION JAZZ STUDIES 50R8990 9189900
UOFGA FOUNDATION	100	10,000	UGA FOUNDATION JAZZ STUDIES 50R8990 9189900
UOFGA FOUNDATION	100	4,000	UGA FOUNDATION CHORAL ACTIVITIES 50G1410 9814100
UOFGA FOUNDATION	100	2,520	UGA FOUNDATION CHORAL ACTIVITIES 50G1410 9814100
UOFGA FOUNDATION	100	39,592	HODGSON SCHOOL OF MUSIC DEVELOPMENT
SATTERWHITE, DWIGHT			
UOFGA ATHLETIC ASSOCIATION	100	16,600	ATHLETIC GRAHAM
UOFGA ATHLETIC ASSOCIATION	100	10,000	ATHLETIC GRAHAM
ZIMDARS, RICHARD L			
UOFGA FOUNDATION	100		UGA FOUNDATION KARLAS PROFESSOR IN MUSIC 40R7740 7177400
UOFGA FOUNDATION	100		UGA FOUNDATION KARLAS PROFESSOR IN MUSIC 40R7740 7177400
UOFGA FOUNDATION	100		UGA FOUNDATION KARLAS PROFESSOR IN MUSIC 40R7740 7177400
UOFGA FOUNDATION	100	-230	UGA FOUNDATION KARLAS PROFESSOR IN MUSIC 40R7740 7177400
MATHEMATICS ALEXEEV, VALERY			
NATIONAL SCIENCE FOUNDATION	100	57 200	HIGHER-DIMENSIONAL ANALOGS OF STABLE CURVES
NATIONAL SCIENCE FOUNDATION	100	,	CONFERENCE ON CURVES AND ABELIAN VARIETIES
AZOFF, EDWARD A WILKES COUNTY SCHOOL DISTRICT	50	31 777	WASHINGTON WILKES AND UGA MATH SCIENCE PARTNERSHIP
WIERES COOKIT SCHOOL DISTRICT	30	31,777	WASHINGTON WILKES AND CONTINUE SCIENCE FARTHERSHIP
CANTARELLA, JASON			
NATIONAL SCIENCE FOUNDATION	50	369,142	RESEARCH EXPERIENCES FOR UNDERGRADUATES AT UGA
CARLSON, JON F			
NATIONAL SCIENCE FOUNDATION	100	101,151	MODULAR REPRESENTATIONS OF FINITE GROUPS
CHASTKOFSKY, LEONARD			
NATIONAL SCIENCE FOUNDATION	50	369,142	RESEARCH EXPERIENCES FOR UNDERGRADUATES AT UGA
CLANCEY, KEVIN F			
ENDOWMENT	100	9,927	ENDOWMENT-SANDY BEAVER SS MATH
CLARK, PETER LOUIS			
UOFGA RESEARCH FOUNDATION INC	100	15,000	STARTUP FUNDS FOR PETER L CLARK FY07

/Department/Investigator/Sponsor	% Credit OSP	Total Amount	Title
GOOTMAN, ELLIOT C			
WILKES COUNTY SCHOOL DISTRICT	50	31,777	WASHINGTON WILKES AND UGA MATH SCIENCE PARTNERSHIP
IZADI, ELHAM			
NATIONAL SECURITY AGENCY	100	36,421	HODGE STRUCTURES, ABELIAN VARIETIES AND CURVES
KAZANCI, CANER			
UOFGA RESEARCH FOUNDATION INC	100	30,000	STARTUP FUNDS FOR DR CANER KAZANCI FY07
KAZEZ, WILLIAM H			
NATIONAL SCIENCE FOUNDATION	100	16,840	GEORGIA TOPOLOGY CONFERENCE
LORENZINI, DINO J			
NATIONAL SECURITY AGENCY	100	28,088	NERON MODELS AND QUOTIENT SINGULARITIES
LYALL, NEIL			
NATIONAL SCIENCE FOUNDATION	100	71,006	TOPICS IN HARMONIC ANALYSIS AND ADDITIVE COMBINATORICS
NAKANO, DANIEL			
NATIONAL SCIENCE FOUNDATION	100	53,248	COHOMOLOGICAL METHODS IN THE REPRESENTATION THEORY OF ALGEBRAIC GROUPS, QUANTUM GROUPS AND SUPERALGEBRAS
D. T. T. T. D. D. D. T. T. G.			
RUMELY, ROBERT S	100	50.504	ANALYGIG ON BERKONGU GRAGES AND ARITHMETIC DVN ANGS
NATIONAL SCIENCE FOUNDATION	100	50,504	ANALYSIS ON BERKOVICH SPACES AND ARITHMETIC DYNAMICS
SORNBORGER, ANDREW T			
NATIONAL INSTITUTES OF HEALTH	34	1/8,064	INTRINSIC FLUORIMETRIC IMAGING AT THE CELLULAR AND SYSTEM LEVELS
CROBIOLOGY			
COLLEY, DANIEL G			
NATIONAL INSTITUTES OF HEALTH	100	402,386	DETERMINANTS OF RESISTANCE IN HUMAN SCHISTOSOMIASIS
NATIONAL INSTITUTES OF HEALTH	100		DETERMINANTS OF RESISTANCE IN HUMAN SCHISTOSOMIASIS
NATIONAL INSTITUTES OF HEALTH	100	178,775	TRAINING IN TROPICAL AND EMERGING GLOBAL DISEASES
DAILEY JR, HARRY A			
NATIONAL INSTITUTES OF HEALTH	50	265,201	TERMINAL ENZYMES OF HEME SYNTHESIS
KARLS, ANNA CECILIA			
NATIONAL INSTITUTES OF HEALTH	100	29,677	MINORITY PREDOCTORAL FELLOWSHIP PROGRAM
KRAUSE, DUNCAN C			
NATIONAL INSTITUTES OF HEALTH	100	279,144	GENETIC ANALYSIS OF MYCOPLASMA PNEUMONIAE CELL ADHERENCE
MAIER, ROBERT J			
MERIAL	100	98,732	CHARACTERIZATION OF HELICOBACTER STRAINS
UOFGA FOUNDATION	100	120,000	MICROBIAL PHYS MAIER - UGA FOUNDATION 40R2440 7124400
MRAZEK, JAN			
OAK RIDGE ASSOCIATED UNIV INC	100	5,000	PROTOTYPE SOFTWARE ENVIRONMENT FOR AB INITIO DISCOVERY AND INTERPRETATION OF FUNCTIONAL MOTIFS IN DNA SEQUENCES
UOFGA RESEARCH FOUNDATION INC	100	92,000	UGARF FUNDS FOR STARTUP - JAN MRAZEK
NEIDLE, ELLEN LEE			
NATIONAL SCIENCE FOUNDATION	100	3,106	TRANSCRIPTIONAL SYNERGISM IN ACINETOBACTER

ege/Department/Investigator/Sponsor	% Credit OSP	Total Amount	Title
PETERSON, JOY			
GA INSTITUTE OF TECHNOLOGY	100	69.266	CELLULOSIC ETHANOL SUBAWARD
MEADWESTVACO	80		ETHANOL PRODUCTION FROM PULP AND PAPER SLUDGE
SCHELL, MARK A			
INST FOR GENOMIC RSCH-TIGR,THE	100	432 227	QUORUM SENSING IN PATHOGENIC BURKHOLDERIAS
NATIONAL INSTITUTES OF HEALTH	100		EXTRACELLULAR PROTEINS IN VIRULENCE OF B. (PSEUDO) MALLEI
UNIVERSITY OF WISCONSIN	75		RALSTONIA SOLANACEARUM RACE 3 BIOVAR 2:DETECTION, EXCLUSION AND ANALYSOF A SELECT AGENT PATHOGEN
SHIMKETS JR, LAWRENCE J			
VARIOUS-INCOME	100	2,000	VARIOUS MICROBIOLOGY
STABB, ERIC V			
NATIONAL SCIENCE FOUNDATION	100	110,000	CAREER: SYMBIOTIC ROLE OF BACTERIAL BIOLUMINESCENCE
SUMMERS, ANNE O			
INTERNATL ACAD ORAL MED & TOXI	100	5.741	DOES AMALGAM HG EXPOSURE CO-SELECT FOR ANTIBIOTIC MULTIRESISTANCE IN
NATIONAL SCIENCE FOUNDATION	5	,	COMMUNITY ACQUIRED S. AUREUS STRAINS RET SUPPLEMENT: BACTERIAL REGULATION OF ORGANIC SULFUR CYCLING IN THE
NATIONAL GOIFNOE FOUNDATION	02	1 106 410	OCEAN: A GENOMIC APPROACH MOBILOME GENOMICS: LARGE PLASMIDS OF DIVERSE PROKARYOTIC GROUPS
NATIONAL SCIENCE FOUNDATION	82	1,100,419	MOBILOME GENOMICS: LARGE PLASMIDS OF DIVERSE PROKAR TO HE GROUPS
US DEPARTMENT OF ENERGY	98	190,000	INTEGRATING THE MOLECULAR MACHINES OF MERCURY DETOXIFICATION INTO HOS CELL BIOLOGY
US DEPARTMENT OF ENERGY	100	125,000	IDENTIFYING BIOMARKERS AND MECHANISMS OF TOXIC METAL STRESS WITH GLOB PROTEOMICS
WHITMAN, WILLIAM B			
BERGEY'S MANUAL TRUST	100	1	PUBLICATION OF BERGEY'S MANUAL OF SYSTEMATIC BACTERIOLOGY
BERGEY'S MANUAL TRUST	100	2,500	PUBLICATION OF BERGEY'S MANUAL OF SYSTEMATIC BACTERIOLOGY
NATIONAL INSTITUTES OF HEALTH	1	251,546	PROTEOMIC ANALYSIS USING FTICR/MS
NATIONAL SCIENCE FOUNDATION	45	66,007	RET SUPPLEMENT: BACTERIAL REGULATION OF ORGANIC SULFUR CYCLING IN THE OCEAN: A GENOMIC APPROACH
UNIVERSITY OF WASHINGTON	100	61,090	METHANOCOCCUS MARIPALUDIS AS AN EMERGING MODEL ORGANISM
US DEPARTMENT OF ENERGY	100	50,000	BIOCHEMISTRY AND GENETICS OF AUTOTROPHY IN METHANOCOCCUS
WIEGEL, JUERGEN KW			
NATIONAL SCIENCE FOUNDATION	100	96,939	BIOENERGETICS IN NATRONANAEROBIUM ALKALITHERMOPHILUM JW/NM-L6, A MEMBER OF ANAEROBIC HALO-ALKALITHERMOPHILESEXTREMOPHILES
US DEPARTMENT OF ENERGY	100	8,000	A CONFERENCE ENTITLED INCREDIBLE ANAEROBES: FROM PHYSIOLOGY GENOMICS FUELS
US DEPT OF AIR FORCE	100	150,000	LIFE AT THE EDGE: ELUCIDATION OF THE MECHANISMS HOW THE NOVEL TRIPLE EXTREMOPHILES, THE HALO-ALKALITHERMOPHILES, PRODUCE ATP AND COPE_WITH THE COMBINED STRESS OF HIGH SALT TEMPERATURE
MUSEUM OF NATURAL HISTORY			
FREEMAN, BYRON J			
GA DEPT OF NATURAL RESOURCES	100	95,000	POPULATION STRUCTURE AND GENE FLOW BETWEEN PATCHY HABITATS OCCUPIED THE FEDERALLY ENDANGERED AMBER DARTER (PERCINA ANTESELLA)
GA DEPT OF NATURAL RESOURCES	33	27,260	ASSESSING BASELINE ECOLOGICAL CONDITIONS IN THE UPPER ETOWAH RIVER SYST
GA DEPT OF NATURAL RESOURCES	33	27,000	DEVELOPING CONSERVATION AND MANAGEMENT GOALS IN THE CONASAUGA RIVER SYSTEM
UOFGA FOUNDATION	100	2,449	UGA FOUNDATION LAERM FUND NATURAL HISTORY 40R2940 7129400
UOFGA FOUNDATION	100	5,000	UGA FOUNDATION NATURAL HISTORY GENERAL
PHYSICS AND ASTRONOMY			
BAKER, FRANCIS TODD			
UOFGA FOUNDATION	100	872	PHYSICS/ASTRONOMY DEV

Department/Investigator/Sponsor	% Credit OSP	Total Amount	Title
Department/investigator/spoilsor	OSF	Alliount	THE
DENNIS, WILLIAM MICHAEL			
AT&T, CORPORATION	100	-621	ULTRAHORT PULSE PROPAGATION THROUGH OPTICAL SYSTEMS INCORPORATING ORGANIC, BIOLOGICAL AND NANOSEALE COMPOSITE ELEMENTS
AT&T, CORPORATION	100	63,984	ULTRASHORT PULSE PROPAGATION THROUGH OPTICAL SYSTEMS INCORPORATING ORGANIC, BIOLOGICAL AND NANOSCALE COMPOSITE ELEMENTS
AT&T, CORPORATION	100	120,000	ULTRASHORT PULSE PROPAGATION THROUGH OPTICAL SYSTEMS INCORPORATING ORGANIC, BIOLOGICAL AND NANOSCALE COMPOSITE ELEMENTS
UOFGA RESEARCH FOUNDATION INC	100	1,761	VARIOUS INCOME
UOFGA RESEARCH FOUNDATION INC	100	2,223	VARIOUS INCOME
UOFGA RESEARCH FOUNDATION INC	100	862	VARIOUS INCOME
FERTIG, CHAD D			
US DEPT OF ARMY	100	213,000	A HIGH-POWER, WIDELY TUNABLE LASER SYSTEM FOR THE STUDY OF SPINOR BECS IN OPTICAL LATTICES
GELLER, MICHAEL RAY			
UNIVERSITY OF CALIFORNIA	100	29,429	A SCALABLE QUANTUM COMPUTER: SUPERCONDUCTING PHASE QUBITS COUPLED VIA RADIOFREQUENCY RESONATORS
HAPPEK, UWE			
GE GLOBAL RESEARCH	100	25,000	OPTICAL CHARACTERIZATION OF PHOSPHOR MATERIALS
GE GLOBAL RESEARCH	100	37,874	PHOSPHOR SYSTEMS FOR GENERAL ILLUMINATION SOILD STATE LIGHTING (DOE)
GE GLOBAL RESEARCH	100	72,126	PHOSPHOR SYSTEMS FOR GENERAL ILLUMINATION SOILD STATE LIGHTING (DOE)
GE GLOBAL RESEARCH	100	20,000	OPTICAL CHARACTERIZATION OF SCINTILLATOR MATERIALS
GE GLOBAL RESEARCH	100	15,000	OPTICAL CHARACTERIZATION OF LED PHOSPHORS
LANDAU, DAVID P			
NATIONAL AERO & SPACE ADMIN	100	120,000	COMPUTER SIMULATIONS OF CONFINED QUANTUM SYSTEMS IN MICROGRAVITY
NATIONAL INSTITUTES OF HEALTH	15	280,250	STRUCTURE PREDICTION OF HELICAL TRANSMEMBRANE PROTEINS
NATIONAL SCIENCE FOUNDATION	100	20,000	TRAVEL SUPPORT FOR 23RD INTERNATIONAL UNION OF PURE AND APPLIED PHYSICS TRIENNIAL CONFERENCE ON THERMODYNAMICS AND STATISTICAL MECHANICS (STATPHYS-23) GENOA, ITALY, JULY 9-13 2007
US DEPARTMENT OF COMMERCE	100	93,000	QUANTITATIVE MODELING OF ATOMIC SCALE DEFORMATION PROCESSES
UT-BATTELLE LLC	100	28,726	STUDIES ON THE EFFECTS OF CONFINEMENT ON THE DYNAMICS OF ANTIFERROMAGNETIC NANOPARTICLES BASED ON CLASSICAL HEISENBERG MODELS
LEWIS, STEVEN P			
NATIONAL AERO & SPACE ADMIN	50	76,838	TOWARDS ACCURATE MICROPHYSICAL MODELING OF STAR- FORMING AND PHOTODISSOCIATION REGIONS
MAGNANI, LORIS ALBERTO			
NATIONAL AERO & SPACE ADMIN	50	52,700	USING FUSE TO DETERMINE THE HEIGHT OF THE HALO'S O VI-RICH GAS
MELTZER, RICHARD S			
VARIOUS-INCOME	100	200	VARIOUS INCOME
NAKAYAMA, KANZO			
FORSCHUNGSZENTRUM JULICH GMBH	100	128,800	INVESTIGATION OF HEAVY-MESON PRODUCTION IN NN COLLISIONS
PAN, ZHENGWEI			
US DEPT OF NAVY	50	150,313	ZNO-BASED NANO-PHASPHATES FOR TAGGING, TRACKING AND LOCATING
SHELTON, ROBIN L			
NATIONAL AERO & SPACE ADMIN	50	52,700	USING FUSE TO DETERMINE THE HEIGHT OF THE HALO'S O VI-RICH GAS
			SUZAKU XIS OBSERVATIONS OF THE GALACTIC HALO AND LOCAL BUBBLE

ollege/Department/Investigator/Sponsor	% Credit OSP	Total Amount	Title
STANCIL, PHILLIP C NATIONAL AERO & SPACE ADMIN	100	69 190	COMPUTATION OF ATOMIC AND MOLECULAR PARAMETERS FOR COOL AND STRONGL
NATIONAL AERO & SPACE ADMIN	100	00,409	MAGNETIC STELLAR ATMOSPHERES
NATIONAL AERO & SPACE ADMIN	100	31,511	COMPUTATION OF ATOMIC AND MOLECULAR PARAMETERS FOR COOL AND STRONGL MAGNETIC STELLAR ATMOSPHERES
NATIONAL AERO & SPACE ADMIN	50	76,838	TOWARDS ACCURATE MICROPHYSICAL MODELING OF STAR- FORMING AND PHOTODISSOCIATION REGIONS
YEN, WILLIAM M			
UT-BATTELLE LLC	100	39,604	IR-ACTIVE NANOPARTICLES IN SUPPORT OF DIESEL-ENGINE MONITORING
ZHAO, QUN			
NATIONAL INSTITUTES OF HEALTH	5	195,487	MEG STUDIES OF P50 SUPPRESSION IN SCHIZOPHRENIA
ZHAO, YIPING			
NATIONAL SCIENCE FOUNDATION	50	300,001	INTEGRATION OF ALIGNED NANOROD ARRAY STRUCTURES INTO FIBER RAMAN PROB
UNIVERSITY OF CALIFORNIA	100	70,917	HYDROGEN GENERATION USING INTEGRATED PHOTOVOLTAIC AND PHOTOELECTROCHEMICAL CELLS
US DEPARTMENT OF AGRICULTURE	100	,	GRAD STUDENT FOR NANOSCAL BIOSENSOR
US DEPARTMENT OF AGRICULTURE US DEPARTMENT OF AGRICULTURE	100 100		ACQUISITION OF GOODS AND SERVICES ACQUISITION OF GOODS AND SERVICES
US DEPARTMENT OF AGRICULTURE US DEPARTMENT OF ENERGY	100	,	INTEGRATED NANOSCALE METAL HYDRIDECATALYST ARCHITECTURES FOR
		11,111	HYDROGEN STORAGE
US DEPARTMENT OF ENERGY	100	300,000	INTEGRATED NANOSCALE METAL HYDRIDECATALYST ARCHITECTURES FOR HYDROGEN STORAGE
US DEPT OF ARMY	33	900,000	NANOSTRUCTED RAMEN SENSORS FOR VIRUS DETECTIONS
PLANT BIOLOGY			
BURKE, JOHN MICHAEL			
NATIONAL SCIENCE FOUNDATION	100	365,899	IDENTIFYING THE TARGETS OF SELECTION DURING SUNFLOWER DOMESTICATION
NATIONAL SCIENCE FOUNDATION	100	365,899	IDENTIFYING THE TARGETS OF SELECTION DURING SUNFLOWER DOMESTICATION
NATIONAL SCIENCE FOUNDATION	100	-365,899	IDENTIFYING THE TARGETS OF SELECTION DURING SUNFLOWER DOMESTICATION
UOFGA RESEARCH FOUNDATION INC	100	247,991	UGARF STARTUP FUNDS - JOHN BURKE
US DEPARTMENT OF AGRICULTURE	100	245,562	FITNESS-RELATED QTLS AND THE MITIGATION OF CROP-WILD GENE FLOW IN
US DEPARTMENT OF AGRICULTURE	100	29,884	SUNFLOWER GENETICS AND THE DOMESTICATION OF SUNFLOWER
CHANG, SHU-MEI			
NATIONAL SCIENCE FOUNDATION	100	107,691	EVOLUTIONARY AND FUNCTIONAL ANALYSIS OF VARIATION IN POLLEN PRODUCTION FOR THE COMMON MORNING GLORY IPOMOEA PURPUREA
DAWE, R KELLY			
CORNELL UNIVERSITY	100	64,324	FUNCTIONAL ANALYSES OF GENES INVOLVED IN MERISTEM ORGANIZATION AND LEASINITIATION (NSF)
NATIONAL SCIENCE FOUNDATION	33	897,094	GEPR: MAIZE TRANSPOSABLE ELEMENTS: DISCOVERY DESCRIPTION AND FUNCTIONA CHARACTERIZATION
UNIVERSITY OF MISSOURI	75	91,763	FUNCTIONAL GENOMICS OF MAIZE CHROMATIN
UOFGA FOUNDATION	100	10,810	UGA FOUNDATION LJUNGDAHL PROFESSORSHIP 40G1820 7818200
DONOVAN, LISA ALAYNE			
NATIONAL SCIENCE FOUNDATION	100	101,961	EVOLUTIONARY ECOPHYSIOLOGY OF NUTRIENT RELATIONS IN A DESERT SUNFLOWE OF HYBRID ORIGIN
NATIONAL SCIENCE FOUNDATION	100	143,779	EVOLUTIONARY ECOPHYSIOLOGY OF NUTRIENT RELATIONS IN A DESERT SUNFLOWE. OF HYBRID ORIGIN
NATIONAL SCIENCE FOUNDATION	20	741,499	ACQUISITION OF GROWTH CHAMBERS FOR THE UNIVERSITY OF GEORGIA LIFE SCIENCE PLANT GROWTH FACILITY
SIGMA XI SCIENTIFIC RSCH SOC	100	993	PLANT GROWTH FACILITY DETERMINING THE STOMATAL CONTRIBUTION TO NIGHTTIME WATER LOSS IN TWO POPULUS SPECIES
HAMRICK III, JAMES L			
UOFGA FOUNDATION	100	52,000	UGA FOUNDATION PALFREY BOTANY FUND 30F4460 7544600

lege/Department/Investigator/Sponsor	% Credit OSP	Total Amount	Title
rege/Department/Investigator/Sponsor	OSF	Amount	The
USDA FOREST SERVICE	100	3,000	ALLOZYME ANALYSES TO DESCRIBE THE GENETIC STRUCTURE OF MACBRIDEA CAROLINIANA (LAMIACEAE) A RARE FLOOD PLAIN PERENNIAL
HUBBELL, STEPHEN P			
NATIONAL SCIENCE FOUNDATION	100	7,500	THE DYNAMICS OF A NEOTROPICAL FOREST: THE 2005 RECENSUS AND THE ANNUAL SEEDLING AND SMALL SAPLING CENSUS
NATIONAL SCIENCE FOUNDATION	100	9,875	DISSERTATION RESEARCH: REMOTE ANALYSIS OF CANOPY GAM DYNAMICS AND LIMITING SIMILARITY IN A LOWLAND NEOTROPICAL RAIN FOREST (JAMES KELLNER
SMITHSONIAN INSTITUTION	100	75,982	BIODIVERSITY SCIENCE AT THE SMITHSONIAN INSTITUTION
SMITHSONIAN INSTITUTION	100	15,000	VARIATION IN LEAF FUNCTIONAL TRAITS: NICHE STRUCTURE, SPATIAL PATTERNS AT TREE PERFORMANCE IN THE FOREST AT BARRO COLORADO ISLAND, PANAMA (JEFF LAKE)
LEEBENS-MACK, JAMES H			
PENNSYLVANIA STATE UNIVERSITY	100	,	THE ANCESTRAL ANGIOSPERM GENOME PROJECT
UOFGA RESEARCH FOUNDATION INC	100	300,000	STARTUP FUNDS - JAMES LEEBENS-MACK
MALMBERG, RUSSELL L			
NATIONAL INSTITUTES OF HEALTH	30	234,885	SEARCHING GENOMES FOR NON-CODING RNAS BY THEIR STRUCTURE
MOMANY, MICHELLE			
US DEPARTMENT OF ENERGY	100	62,469	IDENTIFICATION OF NOVEL CELL WALL COMPONENTS
PORTER, DAVID			
WILDLIFE TRUST	5	4,000	MAPPING AND MODELING THE SPATIAL SPREAD OF A GLOBALLY INVASIVE WILDLI PATHOGEN: CHYTRIDIOMYCOSIS IN THE INTERNATIONAL LIVE AMPHIBIAN TRADE
SCANLON, MICHAEL J NATIONAL SCIENCE FOUNDATION	100	-859,418	FUNCTIONAL ANALYSES OF GENES INVOLVED IN MERISTEM ORGANIZATION AND LINITIATION
			Manage
VAZQUEZ, VICTORIA MARIA WILDLIFE TRUST	95	4,000	MAPPING AND MODELING THE SPATIAL SPREAD OF A GLOBALLY INVASIVE WILDLI PATHOGEN: CHYTRIDIOMYCOSIS IN THE INTERNATIONAL LIVE AMPHIBIAN TRADE
WESSLER, SUSAN R			
HOWARD HUGHES MEDICAL INST	100	250,000	THE DYNAMIC GENOME: INTRODUCING EVOLUTION TO UNDER GRADUATES
NATIONAL INSTITUTES OF HEALTH	100	244,252	PLANT TRANSPOSASES AND THEIR MITES
NATIONAL SCIENCE FOUNDATION	34	897,094	GEPR: MAIZE TRANSPOSABLE ELEMENTS: DISCOVERY DESCRIPTION AND FUNCTION CHARACTERIZATION
YE, ZHENG-HUA			
CORNELL UNIVERSITY	100	8,832	FUNCTIONAL ANALYSIS OF INITIATION AND LAMINAR EXPANSION OF PLANT LATER
CORNELL UNIVERSITY	100	1,602	ORGANS FUNCTIONAL ANALYSIS OF INITIATION AND LAMINAR EXPANSION OF PLANT LATER ORGANS
NATIONAL SCIENCE FOUNDATION	20	741,499	ACQUISITION OF GROWTH CHAMBERS FOR THE UNIVERSITY OF GEORGIA LIFE SCIE PLANT GROWTH FACILITY
US DEPARTMENT OF ENERGY	100	130,000	SECONDARY WALL FORMATION IN FIBER CELLS
<u>PSYCHOLOGY</u>			
AMIR, NADER NATIONAL INSTITUTES OF HEALTH	100	-232,313	ATTENTION DISENGAGEMENT TRAINING FOR SOCIAL PHOBIA
REACH STEVEN D U			
BEACH, STEVEN R H IOWA STATE UNIVERSITY	60	142,236	VULNERABILITY AND RESILIENCE IN AFRICAN AMERICAN PARENTS
NATIONAL INSTITUTES OF HEALTH	33		PREVENTING DRUG USE IN RURAL AFRICAN AMERICAN (SUPPLEMENT REQUEST)

	% Credit	Total	
e/Department/Investigator/Sponsor	OSP	Amount	Title
BLOUNT, RONALD LYNN			
CHILDREN'S HEALTHCARE ATLANTA	100	55,333	TRANSPLANT ADHERENCE LONGITUDINAL STUDY
YALE UNIVERSITY	100	17,479	PARENT/HEALTH CARE PROVIDER BEHAVIORS AND CHILD ANXIETY (NIH)
CLEMENTZ, BRETT A			
HARVARD UNIVERSITY	34	167,088	THE COGNITIVE NEUROSCIENCE OF CONTROL AND DECISION MAKING IN PROBLEM GAMBLING
NATIONAL INSTITUTES OF HEALTH	65	195,487	MEG STUDIES OF P50 SUPPRESSION IN SCHIZOPHRENIA
EBY, LILLIAN T			
NATIONAL INSTITUTES OF HEALTH	75	511,079	CLINICAL SUPERVISION AND TURNOVER IN SUBSTANCE ABUSE TREATMENT
NATIONAL INSTITUTES OF HEALTH	75	509,630	CLINICAL SUPERVISION AND TURNOVER IN SUBSTANCE ABUSE TX
FRAGASZY, DOROTHY M			
NATIONAL SCIENCE FOUNDATION	100	3,999	COLLABORATIVE RESEARCH: SOCIAL CONVENTIONS, SEXUAL SELECTION AND ACOUSTIC SIGNALS IN WILD BROWN CAPUCHINS
GOODIE, ADAM S			
HARVARD UNIVERSITY	33	167,088	THE COGNITIVE NEUROSCIENCE OF CONTROL AND DECISION MAKING IN PROBLEM GAMBLING
NATIONAL INSTITUTES OF HEALTH	100	107,806	BEHAVIORAL AND NEUROSCIENCE STUDIES OF RISK TAKING AND PERCEIVED CONTROL
NATIONAL INSTITUTES OF HEALTH	100	104,680	BEHAVIORAL AND NEUROSCIENCE STUDIES OF RISK TAKING AND PERCEIVED CONTRO
HAMMOND JR, BILLY R			
COGNIS CORPORATION	100	135,386	CAROTENOIDS AND AGE-RELATED LOSSES IN TEMPORAL VISION
HOFFMAN, BRIAN J			
UOFGA RESEARCH FOUNDATION INC	100	15,000	STARTUP FUNDS - BRIAN J HOFFMAN
HOHMANN, ANDREA G			
NATIONAL INSTITUTES OF HEALTH	100	446,634	AN ENDOCANNABINOID MECHANISM FOR STRESS INDUCED ANALGESIA
NATIONAL INSTITUTES OF HEALTH	100	161,862	ENDOCANNABINOID ANALGESIA: AN IN VIVO GENE TRANSFER LIPIDOMICS APPROACE
UNIV OF CALIFORNIA/IRVINE	100	52,944	ROLE OF ENDOCANNABINOIDS IN THE BEHAVIORAL CONSEQUENCES OF SOCIAL ISOLATION
HOLMES, PHILIP V			
EMORY UNIVERSITY	100	12,313	MECHANISM OF DISULFIRAM-INDUCED COCAINE ABSTINENCE
EMORY UNIVERSITY	100	12,683	MECHANISM OF DISULFIRAM-INDUCED COCAINE ABSTINENCE
KUHNERT, KARL W			
UOFGA FOUNDATION	100	39,000	UGA FOUNDATION APPLIED PSYCHOLOGY FUND 50R9160 9191600
MCDOWELL, JENNIFER E			
HARVARD UNIVERSITY	33	167,088	THE COGNITIVE NEUROSCIENCE OF CONTROL AND DECISION MAKING IN PROBLEM GAMBLING
NATIONAL INSTITUTES OF HEALTH	100	73,750	NEURAL CIRCUITRY PLASTICITY RESULTING FROM SACCADIC PRACTICE IN SCHIZOPHRENIA
MILLER, LLOYD STEPHEN			
NATIONAL INSTITUTES OF HEALTH	15	195,487	MEG STUDIES OF P50 SUPPRESSION IN SCHIZOPHRENIA
MILLER, PATRICIA			
ARCH FOUNDATION	100	6,250	ARCH FOUNDATION PSYCH FOUNDATION FUNDS PAYROLL A911310
UOFGA FOUNDATION	100		OWENS FELLOWSHIP
SUVEG, CYNTHIA M			
UOFGA RESEARCH FOUNDATION INC	100	43,372	STARTUP FUNDS - CYNTHIA SUVEG
THOMAS, KECIA M			

	% Credit	Total	
ollege/Department/Investigator/Sponsor	OSP	Amount	Title
AMERICAN PSYCHOLOGICAL ASSN	100	500	GRADUATE RESEARCH AND ENGAGEMENT IN DIVERSITY G-RED ORGANIZATION
UNSWORTH, DAVID I			
NATIONAL INSTITUTES OF HEALTH	15	195,487	MEG STUDIES OF P50 SUPPRESSION IN SCHIZOPHRENIA
UOFGA RESEARCH FOUNDATION INC	100	50,000	STARTUP FUNDS - DAVID I (NASH) UNSWORTH
WILLIAMSON, GAIL M			
NATIONAL INSTITUTES OF HEALTH	100	570,669	QUALITY OF INFORMAL CARE AND CAREGIVING TRANSITIONS
RELIGION			
ANDERSON, WYATT W	100	2.450	ENDONA COM VICTORIO DEL COM
ENDOWMENT	100	2,478	ENDOWMENT MCCAY FUND RELIGION
FRIEDMAN, RICHARD ELLIOTT			
UOFGA FOUNDATION	100	10,391	UGA FOUNDATION DAVIS PROFESSORSHIP IN JEWISH STUDY 40R8720 7187200
SCHOOL OF MARINE PROGRAMS			
ALBER, MERRYL			
GA DEPT OF NATURAL RESOURCES	100	80,623	GEORGIA COASTAL RESEARCH COUNCIL: DEVELOPMENT OF A WATERSHED- COMPARABLE NITROGEN MODEL FOR THE ALTAMAHA RIVER ESTUARY
NATIONAL SCIENCE FOUNDATION	50	15,000	LTER GEORGIA LAND AND OCEAN MARGIN ECOSYSTEM BASIC SUPPORT FOR THE ONGOING SLTER PROGRAM OF GCE
NATIONAL SCIENCE FOUNDATION	25	819,999	LTER-GCEII: GEORGIA LAND/OCEAN MARGIN ECOSYSTEM
US DEPARTMENT OF COMMERCE	50	125,000	MARINE RESOURCES UTILIZATION IN GEORGIA - DEVELOPMENT OF A RESEARCH PL FOR THE SOUTH ATLANTIC REGION
BURD, ADRIAN BENEDICT			
NATIONAL SCIENCE FOUNDATION	15	819,999	LTER-GCEII: GEORGIA LAND/OCEAN MARGIN ECOSYSTEM
NATIONAL SCIENCE FOUNDATION	100	54,512	CAREER: MODELING OCEAN PARTICLE EXPORT FLUX BY COMBINING PARTICLE AGGREGATION AND BIOGEOCHEMICAL MODELS
CAI, WEI-JUN			
OBERLIN COLLEGE	100	10,000	MECHANISMS AND RATES OF PRESERVATION OF BIOGENIC REMAINS IN CONTINENT SHELF AND SLOPE ENVIRONMENTS (NSF)
UNIV OF SOUTHERN MISSISSIPPI	100	74,944	SATELLITE ASSESSMENTS OF REGIONAL PC02 DISTRIBUTIONS AND AIR-SEA FLUXES CORBON DIOXIDE IN A RIVER-DOM
DI IORIO, DANIELA			
NATIONAL SCIENCE FOUNDATION	100	87,954	CAREER: HYDROTHERMAL VENT FLOW AND TURBULENCE MEASURED WITH AN IN SACOUSTIC SCINTILLATION INSTRUMENT
NATIONAL SCIENCE FOUNDATION	15	819,999	LTER-GCEII: GEORGIA LAND/OCEAN MARGIN ECOSYSTEM
HOLLIBAUGH, JAMES T			
GA DEPT OF NATURAL RESOURCES	100	35,861	COASTAL INCENTIVE GRANT CYCLE VIII: NUTRIENT DELIVERY TO THE COASTAL ZOBY THE ALTAMAHA RIVER
NATIONAL SCIENCE FOUNDATION	50	15,000	LTER GEORGIA LAND AND OCEAN MARGIN ECOSYSTEM BASIC SUPPORT FOR THE ONGOING SLTER PROGRAM OF GCE
NATIONAL SCIENCE FOUNDATION	100	36,340	REU SUPPLEMENT: LTER-GEORGIA LAND/OCEAN MARGIN ECOSYSTEM
NATIONAL SCIENCE FOUNDATION	15	819,999	LTER-GCEII: GEORGIA LAND/OCEAN MARGIN ECOSYSTEM
US DEPARTMENT OF COMMERCE	100	,	MARINE RESOURCES UTILIZATION IN GEORGIA-2006 SHIPTIME FUNDING
US DEPARTMENT OF COMMERCE	100	,	MARINE RESOURCES UTILIZATION IN GEORGIA-2006 SHIPTIME FUNDING
US DEPARTMENT OF COMMERCE	100		MARINE RESOURCES UTILIZATION IN GEORGIA - 2006-2008 SUBMISSION
US DEPARTMENT OF COMMERCE	100	793,561	MARINE RESOURCES UTILIZATION IN GEORGIA - 2006-2008 SUBMISSION

ge/Department/Investigator/Sponsor	% Credit OSP	Total Amount	Title
IOVE CAMANIENA D			
JOYE, SAMANTHA B NATIONAL SCIENCE FOUNDATION	15	910.000	LTER-GCEII: GEORGIA LAND/OCEAN MARGIN ECOSYSTEM
TEXAS A&M UNIV CORPUS CHRISTI	100	,	SEEPS OF THE INTER-AMERICAN SEA: BIOGEOCHEMICAL EXPLORATION FOR
TEAAS A&M UNIV CORFUS CIIRISTI	100	37,777	CHEMOSYNTHETIC LIFE OFFSHORE TRINIDAD
UNIVERSITY OF MISSISSIPPI	100	139,038	ABUNDANCE, IDENTITY AND ACTIVITY OF MICROORGANISMS ASSOCIATED WITH GU OF MEXICO GAS HYDRATES
MEILE, CHRISTOF D			
INDIANA UNIVERSITY	100	3,126	INTERCELLULAR GENOMICS OF SUBSURFACE MICROBIAL COLONIES
INDIANA UNIVERSITY	100	51,657	INTERCELLULAR GENOMICS OF SUBSURFACE MICROBIAL COLONIES
NATIONAL SCIENCE FOUNDATION	15	819,999	LTER-GCEII: GEORGIA LAND/OCEAN MARGIN ECOSYSTEM
MILLER, WILLIAM LYNN			
GA DEPT OF NATURAL RESOURCES	100	13,811	VARIOUS INCOME
GA DEPT OF NATURAL RESOURCES	100	557	VARIOUS INCOME
GA DEPT OF NATURAL RESOURCES	100	6,345	VARIOUS INCOME
GA DEPT OF NATURAL RESOURCES	100	9,670	VARIOUS INCOME
GA DEPT OF NATURAL RESOURCES	100	7,865	VARIOUS INCOME
GA DEPT OF NATURAL RESOURCES	100	-7,865	VARIOUS INCOME
GA DEPT OF NATURAL RESOURCES	100	-80	VARIOUS INCOME
GA DEPT OF NATURAL RESOURCES	100	80	VARIOUS INCOME
GA DEPT OF NATURAL RESOURCES	100	9,318	VARIOUS INCOME
GA DEPT OF NATURAL RESOURCES	100	1,419	PROGRAM INCOME LEASE AGREEMENT
GA DEPT OF NATURAL RESOURCES	100	4,044	PROGRAM INCOME LEASE AGREEMENT
GA DEPT OF NATURAL RESOURCES	100	4,844	PROGRAM INCOME LEASE AGREEMENT
GA DEPT OF NATURAL RESOURCES	100	11,941	PROGRAM INCOME LEASE AGREEMENT
NATIONAL AERO & SPACE ADMIN	100	148,578	DOC, CDOM DYNAMICS, OPTICAL PROPERTIES AND THEIR RELATION TO OCEAN COLDATA IN THE CANADIAN ARTIC
US DEPT OF NAVY	100	55,246	EXPLORING THE TEMPORAL AND SPATIAL DYNAMICS OF UV ATTENUATION AND CDIN THE SURFACE OCEAN USING NEW ALGORITHMS
MORAN, MARY A	400		
NATIONAL SCIENCE FOUNDATION	100	9,750	RET SUPPLEMENT: BACTERIAL REGULATION OF ORGANIC SULFUR CYCLING IN THE OCEAN: A GENOMIC APPROACH
NATIONAL SCIENCE FOUNDATION	50	66,007	RET SUPPLEMENT: BACTERIAL REGULATION OF ORGANIC SULFUR CYCLING IN THE OCEAN: A GENOMIC APPROACH
UOFGA FOUNDATION	100	7,064	INTEREST INCOME ACCOUNT FOR 1021RR100400
UOFGA FOUNDATION	100	931	INTEREST INCOME ACCOUNT FOR 1021RR100400
UOFGA FOUNDATION	100	4,903	INTEREST INCOME ACCOUNT FOR 1021RR100400
UOFGA FOUNDATION	100	5,996	INTEREST INCOME ACCOUNT FOR 1021RR100400
TILBURG, CHARLES EDWARD			
US DEPARTMENT OF COMMERCE	40	39,926	A CARRYING CAPACITY MODELING STUDY OF GAMAK BAY, S OUTH KOREA
SOCIOLOGY			
CLAY-WARNER, JODY			
NATIONAL SCIENCE FOUNDATION	50	150,378	COLLABORATIVE RESEARCH EXAMINING THE RELATIONSHIP BETWEEN IDENTITY, INJUSTICE AND EMOTION
GRANT, LINDA M			
AMERICAN SOCIOLOGICAL ASSN	100	10,000	CAREER AND FAMILY TRANSITIONS: IN AND OUT OF ACADEMIA
MCNULTY, THOMAS L			
CENTER FOR DISEASE CONTROL	10	480,388	SOCIOCULTURAL AND COMMUNITY RISK AND PROTECTIVE FACTORS FOR CHILD MALTREATMENT AND YOUTH VIOLENCE
CENTER FOR DISEASE CONTROL	10	-277,932	SOCIOCULTURAL AND COMMUNITY RISK AND PROTECTIVE FACTORS FOR CHILD MALTREATMENT AND YOUTH VIOLENCE
CENTER FOR DISEASE CONTROL	10	-878	SOCIOCULTURAL AND COMMUNITY RISK AND PROTECTIVE FACTORS FOR CHILD MALTREATMENT AND YOUTH VIOLENCE

ge/Department/Investigator/Sponsor	% Credit OSP	Total Amount	Title
v A			
CENTER FOR DISEASE CONTROL	10	470,779	SOCIOCULTURAL AND COMMUNITY RISK AND PROTECTIVE FACTORS FOR CHILD MALTREATMENT AND YOUTH VIOLENCE
REYNOLDS, JEREMY			
A P SLOAN FOUNDATION	100	38,623	THE PURSUIT OF WORK HOUR PREFERENCES
ROBINSON, DAWN T			
NATIONAL SCIENCE FOUNDATION	50	150,378	COLLABORATIVE RESEARCH EXAMINING THE RELATIONSHIP BETWEEN IDENTITY, INJUSTICE AND EMOTION
ROMAN, PAUL M			
NATIONAL INSTITUTES OF HEALTH	33	179,677	COMPARISON OF METHADONE UNITS WITHIN AND OUTSIDE THE CTN
NATIONAL INSTITUTES OF HEALTH	99	305,515	SMOKING CESSATION PRACTICES IN COMMUNITY TX PROGRAMS
NATIONAL INSTITUTES OF HEALTH	100	569,260	ADOPTION OF INNOVATIONS IN PRIVATE A&D TREATMENT CENTERS
NATIONAL INSTITUTES OF HEALTH	25	511,079	CLINICAL SUPERVISION AND TURNOVER IN SUBSTANCE ABUSE TREATMENT
NATIONAL INSTITUTES OF HEALTH	25	509 630	CLINICAL SUPERVISION AND TURNOVER IN SUBSTANCE ABUSE TX
NATIONAL INSTITUTES OF HEALTH	100		DIFFUSION, ADOPTION AND IMPLEMENTATION OF PHARMACOTHERAPIES IN ALCOH
ROBERT WOOD JOHNSON FOUNDATION	100	1 899 620	TX-AMANDA J ABRAHAM (F32) ADVANCING RECOVERY: NATIONAL EVALUATION PLAN
ROBERT WOOD JOHNSON FOCKETHION	100	1,055,020	TEVERO ABOUTER ANTIONE EVILORITORIES
SIMONS, RONALD L			
CENTER FOR DISEASE CONTROL	20	480,388	SOCIOCULTURAL AND COMMUNITY RISK AND PROTECTIVE FACTORS FOR CHILD MALTREATMENT AND YOUTH VIOLENCE
CENTER FOR DISEASE CONTROL	20	-277,932	SOCIOCULTURAL AND COMMUNITY RISK AND PROTECTIVE FACTORS FOR CHILD MALTREATMENT AND YOUTH VIOLENCE
CENTER FOR DISEASE CONTROL	20	-878	SOCIOCULTURAL AND COMMUNITY RISK AND PROTECTIVE FACTORS FOR CHILD
CENTER FOR DISEASE CONTROL	20	878	MALTREATMENT AND YOUTH VIOLENCE SOCIOCULTURAL AND COMMUNITY RISK AND PROTECTIVE FACTORS FOR CHILD MALTREATMENT AND YOUTH VIOLENCE
CENTER FOR DISEASE CONTROL	20	470,779	SOCIOCULTURAL AND COMMUNITY RISK AND PROTECTIVE FACTORS FOR CHILD
IOWA STATE UNIVERSITY	5	142,236	MALTREATMENT AND YOUTH VIOLENCE VULNERABILITY AND RESILIENCE IN AFRICAN AMERICAN PARENTS
PEECH COMMUNICATION			
BARGE, J KEVIN			
GA DEPT OF HUMAN RESOURCES	70	199,487	RISK COMMUNICATION TRAINING
CONDIT, CELESTE MICHELE			
NATIONAL INSTITUTES OF HEALTH	90	335,111	LAY AND EXPERT MODELS OF GENE-ENVIRONMENT INTERACTION
US DEPT OF HEALTH & HUMAN SVCS	15		THE SOUTHERN CENTER ON COMMUNICATION, HEALTH AND POVERTY (PRONOUNCE)
US DEPT OF HEALTH & HUMAN SVCS	15	1,146,881	"SCOPE") THE SOUTHERN CENTER ON COMMUNICATION, HEALTH AND POVERTY (PRONOUNG "SCOPE")
			,
FREIMUTH, VICKI S			
GA DEPT OF HUMAN RESOURCES US DEPT OF HEALTH & HUMAN SVCS	30 55		RISK COMMUNICATION TRAINING THE SOUTHERN CENTER ON COMMUNICATION, HEALTH AND POVERTY (PRONOUNCE)
			"SCOPE")
US DEPT OF HEALTH & HUMAN SVCS	55		THE SOUTHERN CENTER ON COMMUNICATION, HEALTH AND POVERTY (PRONOUNG "SCOPE")
US DEPT OF HEALTH & HUMAN SVCS	75	206,423	THE SOUTHERN CENTER ON COMMUNICATION, HEALTH AND POVERTY (PRONOUNG "SCOPE")
US DEPT OF HEALTH & HUMAN SVCS	25	54,577	THE SOUTHERN CENTER ON COMMUNICATION, HEALTH AND POVERTY (PRONOUNG "SCOPE")
HALE, JEROLD L			
UOFGA FOUNDATION	100	4,857	UGA FOUNDATION SPEECH COMMUNICATION EDITING FUND
HARRIS, TINA M			
NATIONAL INSTITUTES OF HEALTH	10	335,111	LAY AND EXPERT MODELS OF GENE-ENVIRONMENT INTERACTION
US DEPT OF HEALTH & HUMAN SVCS	5	107,671	THE SOUTHERN CENTER ON COMMUNICATION, HEALTH AND POVERTY (PRONOUNC "SCOPE")

	% Credit	Total	
College/Department/Investigator/Sponsor	OSP	Amount	Title
MONAHAN, JENNIFER L			
US DEPT OF HEALTH & HUMAN SVCS	15	107,671	THE SOUTHERN CENTER ON COMMUNICATION, HEALTH AND POVERTY (PRONOUNCED "SCOPE")
US DEPT OF HEALTH & HUMAN SVCS	15	1,146,881	THE SOUTHERN CENTER ON COMMUNICATION, HEALTH AND POVERTY (PRONOUNCED "SCOPE")
RUBIN, DONALD L			
BD OF REGENTS/UNIV SYS OF GA	100	47,357	GLOSSARI: GEORGIA LEARNING OUTCOMES OF STUDENTS STUDYING ABROAD RESEARCH INITIATIVE
EDUCATIONAL TESTING SERVICE	100	88,939	RELATIVE IMPACT OF RATER INTERCULTURAL & LANGUAGE BACKGROUND RATER ATTITUDES RATER TRAINING AND MEASURABLE ELEMENTS OF PRONUNCIATION ON TOEFL IBT SPEAKING PROFICIENCY SCORING
US DEPT OF HEALTH & HUMAN SVCS	10	107,671	THE SOUTHERN CENTER ON COMMUNICATION, HEALTH AND POVERTY (PRONOUNCED "SCOPE")
US DEPT OF HEALTH & HUMAN SVCS	5	1,146,881	THE SOUTHERN CENTER ON COMMUNICATION, HEALTH AND POVERTY (PRONOUNCED "SCOPE")
STATISTICS .			
AHN, JEONGYOUN			
UOFGA RESEARCH FOUNDATION INC	100	25,000	STARTUP FUNDS FOR JEONGYOUN AHN
HALL, DANIEL B			
NATIONAL INSTITUTES OF HEALTH	10	73,750	SUPPLEMENTAL ZINC AND BONE TURNOVER IN EARLY PUBERTAL FEMALES
LAZAR, NICOLE			
NATIONAL SCIENCE FOUNDATION	20	80,000	ACQUISITION OF LINUX CLUSTER MEET MODERN COMPUTATIONAL NEEDS FOR
			STATISTICAL RESEARCH @ UGA
LI, YEHUA			
UOFGA RESEARCH FOUNDATION INC	100	17,500	UGARF STARTUP FUNDS FOR YEHULA LI
MEYER, MARY C			
NATIONAL SCIENCE FOUNDATION	20	80,000	ACQUISITION OF LINUX CLUSTER MEET MODERN COMPUTATIONAL NEEDS FOR STATISTICAL RESEARCH @ UGA
REEVES, JAXK H			
NATIONAL SCIENCE FOUNDATION	20	80,000	ACQUISITION OF LINUX CLUSTER MEET MODERN COMPUTATIONAL NEEDS FOR STATISTICAL RESEARCH @ UGA
SCHLIEKELMAN, PAUL			
NATIONAL SCIENCE FOUNDATION	20	80,000	ACQUISITION OF LINUX CLUSTER MEET MODERN COMPUTATIONAL NEEDS FOR
			STATISTICAL RESEARCH @ UGA
STUFKEN, JOHN			
NATIONAL SCIENCE FOUNDATION	100	28,268	COLLABORATIVE RESEARCH: OPTIMAL DESIGN OF EXPERIMENTS FOR CATEGORICAL DATA
YIN, XIANGRONG			
NATIONAL SCIENCE FOUNDATION	20	80,000	ACQUISITION OF LINUX CLUSTER MEET MODERN COMPUTATIONAL NEEDS FOR STATISTICAL RESEARCH @ ${\tt UGA}$
WOMENS STUDIES			
CUOMO, CHRIS JUNE			
UOFGA RESEARCH FOUNDATION INC	100	15,000	STARTUP FUNDS FOR CHRIS CUOMO
COLLEGE OF EDUCATION			
COMM SCI & SPECIAL ED			
AYRES, KEVIN	40	72.000	CENTED ON TECHNOLOGY AND STANDARDS RASED REPORT FOR STUDENTS WITH
UNIVERSITY OF OREGON	40	/2,000	CENTER ON TECHNOLOGY AND STANDARDS-BASED REFORM FOR STUDENTS WITH DISABILITIES

/Department/Investigator/Sponsor	% Credit OSP	Total Amount	Title
AYRES, KEVIN M			
US DEPT OF EDUCATION	33	5,500	SPECIAL EDUCATION TRAINING ON THE WEB UNDERGRADUATE CERTIFICATION MENTOR PROGRAM
BANDALOS, DEBORAH L			
US DEPT OF HEALTH & HUMAN SVCS	25	291,900	HEALTHY TEENS: UNDERSTANDING SOCIAL DEVELOPMENT FROM MIDDLE TO HIS SCHOOL
BOTHE, ANNE KATHERINE			
NATIONAL INSTITUTES OF HEALTH	10	9,051	PHONATED INTERVALS DURING FLUENCY-INDUCING CONDITIONS (JASON DAVID
COOPER, DIANE L			
UOFGA FOUNDATION	100	15,437	UGA FOUNDATION PARENTS COUNCIL OF UGA PARENTS AND FAMILIES ASSOCIA GRANT 50R9970/9199700
UOFGA FOUNDATION	100	6,500	UGA FOUNDATION EMPOWERED YOUTH PROJECT 50G1470 9814700
UOFGA FOUNDATION	100	4,872	UGA FOUNDATION EMPOWERED YOUTH PROJECT 50G1470 9814700
UOFGA FOUNDATION	100	5,347	UGA FOUNDATION EMPOWERED YOUTH PROJECT 50G1470 9814700
UOFGA FOUNDATION	100	350	UGA FOUNDATION EMPOWERED YOUTH PROJECT 50G1470 9814700
CRAMER, STEPHEN E			
GA DEPT OF EDUCATION	100	-41,250	COLLECTION, SUMMARIZATION, AND REPORTING OF GKAP-R DATA FOR THE 2003 SCHOOL YEAR.
DAVIDOW, JASON H			
NATIONAL INSTITUTES OF HEALTH	90	9,051	PHONATED INTERVALS DURING FLUENCY-INDUCING CONDITIONS (JASON DAVID
DAVIS, ALICIA B			
US DEPT OF EDUCATION	33	5,500	SPECIAL EDUCATION TRAINING ON THE WEB UNDERGRADUATE CERTIFICATION MENTOR PROGRAM
DECHICCHIS, ALBERT R			
OGLETHORPE COUNTY SCHOOL SYS	100	34,950	MEMORANDUM OF AGREEMENT BETWEEN THE BOARD OF REGENTS OF THE UNIVERSITY SYSTEM OF GEORGIA BY AND ON BEHALF OF THE UNIVERSITYSYS
GAST, DAVID L			
US DEPT OF EDUCATION	100	197,180	COPPA: COLLABORATIVE PERSONNEL PREPARATION IN AUTISM
US DEPT OF EDUCATION	100	198,092	COPPA: COLLABORATIVE PERSONNEL PREPARATION IN AUTISM
IYER, SUNEETI NATHANI			
UNIVERSITY OF MEMPHIS, THE	100	72,825	INFANT VOCALIZATIONS AND THE FOUNDATIONS FOR SPEECH
LANGONE JR, JOHN			
SOPRIS WEST	100	· ·	MEMORANDUM OF AGREEMENT
UNIVERSITY OF OREGON	60	72,000	CENTER ON TECHNOLOGY AND STANDARDS-BASED REFORM FOR STUDENTS WITDISABILITIES
US DEPT OF EDUCATION	100	492,157	SPECIAL EDUCATION TRAINING ON THE WEB UNDERGRADUATE CERTIFICATION MENTOR PROGRAM
US DEPT OF EDUCATION	34	5,500	SPECIAL EDUCATION TRAINING ON THE WEB UNDERGRADUATE CERTIFICATION MENTOR PROGRAM
OREY III, MICHAEL A	100	28.620	CHANGING PERSPECTIVES: TECHNOLOGY INTERGRATION AND THE MULTICULTU
US DEPT OF EDUCATION	100	-,-	CLASSROOM
· · · · · · · · · · · · · · · · · · ·	100	.,.	CLASSROOM

ollege/Department/Investigator/Sponsor	% Credit OSP	Total Amount	Title
VAIL, CYNTHIA O US DEPT OF EDUCATION	70	195,274	REED: RESPONSIVE EARLY EDUCATION DIVERSITY
		•	
COUNSELING & HUMAN DEVEL			
BAILEY, DERYL F BD OF REGENTS/UNIV SYS OF GA	100	18 750	GENTLEMEN ON THE MOVE
BB of RESERVE, CARY 515 of GA	100	10,750	OLVIELNES ON THE MOVE
CALHOUN, GEORGIA B			
GA DEPT OF JUVENILE JUSTICE	50	18,000	JUVENILE COUNSELING AND ASSESSMENT PROGRAM (JCAP) AND G.I.R.L.S GENDER SPECIFIC PROGRAM
			SI LEIT IC I ROGRAM
GLASER, BRIAN A			
GA DEPT OF JUVENILE JUSTICE	50	18,000	JUVENILE COUNSELING AND ASSESSMENT PROGRAM (JCAP) AND G.I.R.L.S GENDER SPECIFIC PROGRAM
			SI LEIT ET ROOKAW
SAMDAHL, DIANE M			
GA DEPT OF JUVENILE JUSTICE	100	19,513	DESIGN & IMPLEMENTATION OF RECREATIONAL THERAPY PROGRAM
ED PSYCHOLOGY & INST TECH			
CAMPBELL, JONATHAN M			
ORGANIZATION FOR AUTISM RESRCH	100	2,000	EVALUATING THE EFFICACY OF PARENT-CHILD INTERACTION THERAPY FOR FAMILIE
			OF CHILDREN WITH AUTISM SPECTRUM DISORDERS (SARAH VESS)
CASTENELL, LOUIS ANTHONY			
UOFGA FOUNDATION	100	-2,000	UGA FOUNDATION LUCAS MEMORIAL FUND
KAMPHAUS, RANDY W			
ARCH FOUNDATION	100		EPIT DISCRETIONARY
ARCH FOUNDATION ARCH FOUNDATION	100 100		EPIT DISCRETIONARY EPIT DISCRETIONARY
MOORE, JULIE A			
COUNTY OF BARROW	50	50,723	TEACHER LEARNING COMMUNITIES EMPOWERING SCIENCE & MATHEMATICS(TLC)
GA PROFESSIONAL STANDARDS COMM	40	90,000	BRIDGE FOR TAPP INTERNS
NEUHARTH-PRITCHETT, STACEY			
CLARKE COUNTY SCHOOL DISTRICT	100	14,324	POSITIVE YOUTH DEVELOPMENT: MENTORING OF YOUTH APPRENTICES IN EARLY
GA DEPT OF FARM VIGARE & LEARNING	50	501.042	HEAD START
GA DEPT OF EARLY CARE & LEARNG	50	501,943	ECONOMIC IMPACT/WORKFORCE DEVELOPMENT ISSUES OF THE CHILDCARE INDUSTR IN GEORGIA
SCHWANENFLUGEL, PAULA J			
SERVE INC	60	87,399	ACCELERATING VOCABULARY LEARNING IN KINDERGARTEN
EDUCATION - DEAN'S OFFICE			
CASTENELL, LOUIS A. ARCH FOUNDATION	100	10,000	ARCH FOUNDATION CLASE PROFESSIONAL DEVELOPMENT A9115100
ARCH FOUNDATION	100	-10,000	ARCH FOUNDATION CLASE PROFESSIONAL DEVELOPMENT A9115100
CASTENELL, LOUIS ANTHONY			
US DEPT OF EDUCATION	100	450	IMPROVING TEACHER QUALITY GRANTS - SAHES EIS COMPTV 2006 PROGRAM INCOME
			ACCOUNT FOR 10-11-RH216-182
CHO, SUN-JOO			
COLLEGE BOARD	90	24,500	USING MULTILEVEL MIXTURE IRT MODEL WITH COVARIATE FOR IDENTIFYING
			COMPARABLE COMPARISON GROUP (SUN-JOO CHO)
COHEN, ALLAN S			
COLLEGE BOARD	10	24,500	USING MULTILEVEL MIXTURE IRT MODEL WITH COVARIATE FOR IDENTIFYING
GA DEPT OF EDUCATION	25	600 000	COMPARABLE COMPARISON GROUP (SUN-JOO CHO) GEORGIA TEACHER SUCCESS MODEL: AN EVIDENCE-BASED APPROACH
OA DEFT OF EDUCATION	23	000,000	OLONGIA TLACHEN SUCCESS WODEL. AN EVIDENCE-DASED AFFROACH

	% Credit	Total	
e/Department/Investigator/Sponsor	OSP	Amount	Title
NATIONAL SCIENCE FOUNDATION	33	361,179	DOES IT WORK? BUILDING METHODS FOR UNDERSTANDING EFFECTS OF PROFESSIONA DEVELOPMENT
CRAMER, STEPHEN E			
CTB MCGRAW HILL	100	30,109	CTB/CLAYTON COUNTY BENCHMARK ASSESSMENTS
GA DEPT OF EDUCATION	100	969,000	SCORING AND REPORTING OF THE GEORGIA WRITING ASSSSMENT PROGRAM FOR THE 2006-2007 SCHOOL YEAR
GA DEPT OF EDUCATION	100	148,000	SCORING AND REPORTING OF THE GEORGIA HS GRADUATION TEST FOR THE 2006-2007 SCHOOL YEAR
GA DEPT OF EDUCATION	100	41,170	SPECIAL EDUCATION SURVEY FOR GEORGIA DEPARTMENT OF EDUCATION
GA DEPT OF EDUCATION	100	173,250	PROPOSAL FOR THE EXPLORATORY PHASE OF THE DEVELOPMENT OF THE GA KINDERGARTEN INVENTORY OF DEVELOPING SKILLS (GKIDS)
GA DEPT OF NATURAL RESOURCES	100	50,000	GA DNR EP
GWINNETT COUNTY SCHOOL SYSTEM	100	261,453	GWINNETT GATEWAY ASSESSMENT CONTRACT WITH GWINNETT COUNTY PUBLIC SCHOOLS
PEARSON EDUCATION, INC	100	225,000	SCORING AND REPORTING OF THE GEORGIA HIGH SCHOOL GRADUATION TEST FOR THE 2007-2008 SCHOOL YEAR
GILBERT, LINDA S			
GA PROFESSIONAL STANDARDS COMM	60	90,000	BRIDGE FOR TAPP INTERNS
HANNAFIN, KATHLEEN M			
GA DEPT OF EDUCATION	50	126,000	TITLE II - D EMATH GRANT FY07
HANNAFIN, MICHAEL			
GA DEPT OF EDUCATION	50	126,000	TITLE II - D EMATH GRANT FY07
GA DEPT OF EDUCATION	25	600,000	GEORGIA TEACHER SUCCESS MODEL: AN EVIDENCE-BASED APPROACH
UOFGA FOUNDATION	100	204,344	UGA FOUNDATION WHEATLEY GRA CHAIR 40R3990 7139900
MATTHEWS, PAUL H			
ARCH FOUNDATION	100	5,360	ARCH FOUNDATION CLASE SUPPORT FUND A911510
ARCH FOUNDATION	100	9,665	ARCH FOUNDATION CLASE SUPPORT FUND A911510
ARCH FOUNDATION	100	171,000	ARCH FOUNDATION CLASE SUPPORT FUND A911510
UOFGA FOUNDATION	100	-4,000	UGA FOUNDATION CLASE PROFESSIONAL DEVELOPMENT 50G1660 98166000
UOFGA FOUNDATION	100	48,000	UGA FOUNDATION GOUIZUETA CHAIR HISPANC EDU 7179800/40R7980
MEWBORN, DENISE S			
INDIANA UNIVERSITY	100	93,053	MULTI-LEVEL ASSESSMENT FOR ENHANCING MATHEMATICAL DISCOURSE CURRICULUM AND ACHIEVEMENT IN DIVERSE ELEMENTARY SCHOOL CLASSROOMS
ORRILL, CHANDRA			
NATIONAL SCIENCE FOUNDATION	34	361,179	DOES IT WORK? BUILDING METHODS FOR UNDERSTANDING EFFECTS OF PROFESSIONAL DEVELOPMENT
RICHMOND COUNTY BOE	100	17,524	RICHMOND COUNTY MATHEMATICS AND SCIENCE PARTNERSHIP
WILKES COUNTY SCHOOL DISTRICT	100	23,274	WASHINGTON WILKES AND UGA MATH SCIENCE PARTNERSHIP
ORRILL, CHANDRA H			
CITY OF JEFFERSON	100	24,524	JEFFERSON CITY BOARD OF EDUCATION PARTNERSHIP - THE DRAGON CONNECTION
GA INSTITUTE OF TECHNOLOGY	60	182,516	GPS PROFESSIONAL DEVELOPMENT
PADILLA, MICHAEL J			
GA INSTITUTE OF TECHNOLOGY	85	997,853	PARTNERSHIP FOR REFORM IN SCIENCE AND MATHEMATICS (PRISM)
GA INSTITUTE OF TECHNOLOGY	100	144,000	UNIVERSITY OF GEORGIA - PRISM SATELLITE
KASETSART UNIVERSITY	100	8,700	AGREEMENT FOR COLLABORATION BETWEEN FACULTY OF EDUCATION, KASETSART
LIGECA EQUINDATION	100	2.000	UNIVERSITY AND FACULTY OF EDUCATION CENTER FOR HISDANIC EDUCATIONAL ADVANCEMENT LICA FOLINDATION 45D 2070
UOFGA FOUNDATION	100	2,998	CENTER FOR HISPANIC EDUCATIONAL ADVANCEMENT UGA FOUNDATION 45R7970

College/Department/Investigator/Sponsor	% Credit OSP	Total Amount	Title
RECESSO, ARTHUR M			
GA DEPT OF EDUCATION	50	600,000	GEORGIA TEACHER SUCCESS MODEL: AN EVIDENCE-BASED APPROACH
WATKINS, KAREN E			
NE GA REG EDUC SERVICE AGENCY	50	24,241	SUPPORTING DISTRICT-LEVEL LEADERSHIP AND ORGANIZATIONAL DEVELOPMENT WITHIN THE NORTHEAST GEORGIA RESA: A PROPOSAL TO THE NORTHEAST GEORGIA REGIONAL EDUCATION SERVICES AGENCY
ELEMENTARY & SOCIAL STUDIES			
ALLEXSAHT-SNIDER, MARTHA HIGHER EDUCATION FOR DEVELOPMT	45	100,000	TEACHERS TRAINING TEACHERS: A MEXICO-U.S. HIGHER EDUCATION PARTERNSHIP TO IMPROVE SCIENCE, ENGLISH AND MATHEMATICS EDUCATION
BISPLINGHOFF, BETTY SHOCKLEY			
COUNTY OF BARROW	50	50,723	TEACHER LEARNING COMMUNITIES EMPOWERING SCIENCE & MATHEMATICS(TLC)
HOGE, JOHN			
CENTER FOR CIVIC EDUCATION	100	41,113	GEORGIA STATE IN-SERVICE TEACHER TRAINING PLAN
NEUHARTH-PRITCHETT, STACEY			
SERVE INC	40	87,399	ACCELERATING VOCABULARY LEARNING IN KINDERGARTEN
KINESIOLOGY			
BROWN, CATHLEEN NICOLE			
UOFGA RESEARCH FOUNDATION INC	100	84,310	STARTUP FUNDS FOR CATHY BROWN FY07
CURETON, KIRK J			
UOFGA FOUNDATION	100	37,158	UGA FOUNDATION SOULE SCHOLARSHIP 30F4590
UOFGA FOUNDATION	100	,	UGA FOUNDAITON KINDIG RESEARCH AWARD 40A0140 7901400
UOFGA FOUNDATION	100	,	KINESIOLOGY FUND
UOFGA FOUNDATION	100	- ,	LEWIS FUND
UOFGA FOUNDATION	100		HEALTH AND HUMAN PERF. FUND
UOFGA FOUNDATION	100	,	HEALTH AND HUMAN PERFORMANCE FUND
UOFGA FOUNDATION	100	9,100	LEWIS FUND
DEJOY, DAVID M			
CENTER FOR DISEASE CONTROL	25		WAGES: WORKPLACE ACTIVITY BY EMPLOYEE GOAL SETTING
CORNELL UNIVERSITY	50	,	ENVIRONMENTAL APPROACHES FOR OBESITY MANAGEMENT AT DOW
NATIONAL INSTITUTES OF HEALTH	25	71,870	EXPLAINING FRUIT & VEGETABLE INTAKE WITH A CONSUMER MARKETING TOOL
DISHMAN, RODNEY K			
CENTER FOR DISEASE CONTROL	50	401,276	WAGES: WORKPLACE ACTIVITY BY EMPLOYEE GOAL SETTING
UNIVERSITY OF HAWAII	100	62,507	TESTING THE TRANSTHEORETICAL MODEL OF BEHAVIOR CHANGE (NIH)
FERRARA, MICHAEL S			
NATL COLLEGIATE ATHLETIC ASSOC	100	28,996	MONITORING ENVIRONMENTAL CONDITIONS AND INJURY RATES OF SELECTED FALL SPORTS AT NCAA DIVISION III INSTITUTIONS
UOFGA FOUNDATION	100	18,391	UGA FOUNDATION-SCHOOL OF HHP ST MARYS FERRARA 45R7410 8174100
UOFGA FOUNDATION	100	7,000	UGA FOUNDATION-SCHOOL OF HHP ST MARYS FERRARA 45R7410 8174100
UOFGA FOUNDATION	100	4,292	UGA FOUNDATION HHP ATHENS ORTHO EX SCIENCE 50R7990 9179900
UOFGA FOUNDATION	100	-481	UGA FOUNDATION HHP ATHENS ORTHO EX SCIENCE 50R7990 9179900
UOFGA FOUNDATION	100	200	UGA FOUNDATION HHP ATHENS ORTHO EX SCIENCE 50R7990 9179900
UOFGA FOUNDATION	100	11,725	UGA FOUNDATION HHP ATHENS ORTHO EX SCIENCE 50R7990 9179900
MCCULLY, KEVIN K			
MEDICAL COLLEGE OF GEORGIA	100	10,162	CYTOCINE MODULATION BY FOLLICLE-STIMULATING HORMONE
NESTLE PURINA PET CARE COMPANY	10	258,030	MECHANISMS OF INSULIN RESISTANCE IN CATS
OCONNOR PATRICK I			

ve/Denartment/Investigator/Sponsor	% Credit OSP	Total Amount	Title
ge/Department/Investigator/Sponsor	OSP	Amount	THE
INTERNATIONAL LIFE SCI INST	70	19,994	INFLUENCE OF BREAKFAST AND CAFFEINE ON COGNITIVE PERFORMANCE AND MOOD DIMENSIONS OF MENTAL ENERGY: AN EXAMINATION OF THE SENSITIVITY OF SELECTED MEASURES OF MOOD AND COGNITION
ORPINAS, PAMELA LORETO			
US DEPT OF HEALTH & HUMAN SVCS	50	291,900	HEALTHY TEENS: UNDERSTANDING SOCIAL DEVELOPMENT FROM MIDDLE TO HIGH SCHOOL
RAZOR, JACK E			
UOFGA FOUNDATION	100	80,000	UGA FOUNDATION - HHP RAMSEY FUND 40R2650 7126500
SCHEMPP, PAUL G			
PROFESSIONAL GOLFERS ASSN(PGA)	100	1,400	PROGRAM INCOME ACCOUNT FOR PGA #1011RH234175
PROFESSIONAL GOLFERS ASSN(PGA)	100		PROGRAM INCOME ACCOUNT FOR PGA #1011RH234175
PROFESSIONAL GOLFERS ASSN(PGA)	100	-2,310	PROGRAM INCOME ACCOUNT FOR PGA #1011RH234175
SIGURDSSON, PETUR			
OSSUR INC	30	1,875	HOW DOES STIFFNESS OF A SHOCK ABSORBING PROSTHETIC FOOT INFLUENCE THE BIOMECHANICS OF GAIT
SIMPSON, KATHY JEAN			
OSSUR INC	70	1,875	HOW DOES STIFFNESS OF A SHOCK ABSORBING PROSTHETIC FOOT INFLUENCE THE BIOMECHANICS OF GAIT
TOMPOROWSKI, PHILLIP D			
INTERNATIONAL LIFE SCI INST	30	19,994	INFLUENCE OF BREAKFAST AND CAFFEINE ON COGNITIVE PERFORMANCE AND MOOD DIMENSIONS OF MENTAL ENERGY: AN EXAMINATION OF THE SENSITIVITY OF SELECTED MEASURES OF MOOD AND COGNITION
WILSON, MARK G			
CENTER FOR DISEASE CONTROL	25	401,276	WAGES: WORKPLACE ACTIVITY BY EMPLOYEE GOAL SETTING
CORNELL UNIVERSITY	50	285,980	ENVIRONMENTAL APPROACHES FOR OBESITY MANAGEMENT AT DOW
ANGUAGE & LITERACY ED			
ALLEN, JOYCE E			
NATIONAL WRITING PROJECT	100	16,500	RED CLAY WRITING PROJECT
NATIONAL WRITING PROJECT	50	45,000	RED CLAY WRITING PROJECT
ALVERMANN, DONNA E			
ARCH FOUNDATION	100	200	ARCH FOUNDATION READING RESEARCH QUARTERLY A910830
GA DEPT OF EDUCATION	33	348,883	EVALUATION OF READING FIRST IN GEORGIA, 2006-07
CALLAHAN, REBECCA MARIE			
UNIVERSITY OF TEXAS	100	7,182	LANGUAGE, SCHOOL CONTEXT AND HISPANIC STUDENT ACHIEVEMENT AND INTEGRATION IN TEXAS
COMMEYRAS, MICHELLE			
GA DEPT OF EDUCATION	33	348,883	EVALUATION OF READING FIRST IN GEORGIA, 2006-07
INTERNATIONAL READING ASSN	100	5,000	A REVIEW OF THE LANGUAGES OF LITERACY EDUCATION IN BOTSWANA
FECHO, ROBERT ANTHONY			
NATIONAL WRITING PROJECT	50	45,000	RED CLAY WRITING PROJECT
KILPATRICK, JEREMY			
NATIONAL SCIENCE FOUNDATION	30	1,844,900	CENTER FOR PROFICIENCY IN TEACHING MATHEMATICS
RYMES, BETSY R			
	100	98,985	TRANSITION TO TEACHING PROGRAM LOCAL
US DEPT OF EDUCATION	100		
US DEPT OF EDUCATION US DEPT OF EDUCATION	100	5,500	TRANSITION TO TEACHING PROGRAM LOCAL
		5,500	TRANSITION TO TEACHING PROGRAM LOCAL

Wago (Downstrant Hayactigator) (**	% Credit	Total	Tido
llege/Department/Investigator/Sponsor	OSP	Amount	Tiue
ARCH FOUNDATION	100	2,120	ARCH FOUNDATION READING RESEARCH QUARTERLY A910830
ARCH FOUNDATION	100	1,000	ARCH FOUNDATION READING RESEARCH QUARTERLY A910830
WILSON, JAMES W			
NATIONAL SCIENCE FOUNDATION	20	1,844,900	CENTER FOR PROFICIENCY IN TEACHING MATHEMATICS
LIFELONG ED, ADMIN & POLICY			
CERVERO, RONALD M			
ARCH FOUNDATION	100	2,000	LIFELONG EDU., ADMIN. & POLICY
GA DEPT OF EDUCATION	100	17,384	MIGRANT EDUCATION-COMPREHENSIVE NEEDS ASSESSMENT SURVEYS
UOFGA FOUNDATION	100	2,000	ADULT EDUCATION ENDOWMENT
UOFGA FOUNDATION	100	2,000	EDUCATIONAL ADMINISTRATION & POLICY
COURTENAY, BRADLEY C			
GA DEPT OF TECH AND ADULT ED	60	69,302	AN ASSESSMENT OF THE MIDDLE AND HIGH SCHOOL INITIATIVE - STAY IN SCHOOL PERFORMANCE GRANT PROJECT (PHASE 2)
HOUCK, ERIC A			
NE GA REG EDUC SERVICE AGENCY	50	24 241	SUPPORTING DISTRICT-LEVEL LEADERSHIP AND ORGANIZATIONAL DEVELOPMENT
NE DA RED EDUC SERVICE ADENCI	30	24,241	WITHIN THE NORTHEAST GEORGIA RESA: A PROPOSAL TO THE NORTHEAST GEORGIA REGIONAL EDUCATION SERVICES AGENCY
SANDMANN, LORILEE R			
VIRGINIA POLYTECHNIC INSTITUTE	100	22,585	DEVELOPMENT AND EVALUATION OF THE NATIONAL ENGAGEMENT LEADERSHIP ACADEMY
MATHEMATICS & SCIENCE ED			
HATFIELD, LARRY L			
UOFGA FOUNDATION	100	0	MATH ED SCLRSHP
IZSAK, ANDREW G			
NATIONAL SCIENCE FOUNDATION	33	361,179	DOES IT WORK? BUILDING METHODS FOR UNDERSTANDING EFFECTS OF PROFESSION DEVELOPMENT
KOBALLA JR, THOMAS R			
GA INSTITUTE OF TECHNOLOGY	40	182,516	GPS PROFESSIONAL DEVELOPMENT
US DEPT OF EDUCATION	100	994,635	IMPROVING TEACHER QUALITY GRANTS - SAHES
US DEPT OF EDUCATION	100	1,014,205	IMPROVING TEACHER QUALITY GRANTS - SAHES
WHITE, DOROTHY YAZIDAH			
NORTH CAROLINA STATE UNIV	100	233,351	NURTURING MATHEMATICS DREAMKEEPERS (NMD)
NORTH CAROLINA STATE UNIV	100	-155,735	NURTURING MATHEMATICS DREAMKEEPERS (NMD)
WKFORCE LEADERSHIP & SOC FND			
HARNISH, DOROTHY			
GA DEPT OF EDUCATION	34	348,883	EVALUATION OF READING FIRST IN GEORGIA, 2006-07
GA DEPT OF EDUCATION	100		EVALUATION OF COMPREHENSIVE SCHOOL REFORM (CSR) IN GEORGIA 2006-07
GA DEPT OF EDUCATION	100	114,870	EVALUATION OF GEORGIA SUPPLEMENTAL EDUCATIONAL SERVICES, 2006-07
HILL, ROGER BRIAN			
GA DEPT OF EDUCATION	100	26,065	GEORGIA TECHNOLOGY EDUCATION PROGRAM CERTIFICATION COORDINATOR
OLIDER FOR EDUCATION			
GA DEPT OF EDUCATION	100	16,500	MEDIA MATERIALS FOR INTRODUCING ENGINEERING AND TECHNOLOGY EDUCATION PERFORMANCE STANDARDS

	% Credit	Total	
College/Department/Investigator/Sponsor	% Credit OSP	Amount	Title
JONES, KAREN H			
GA DEPT OF EDUCATION	100	26,219	PROPOSAL FOR REVISION OF THE RELATED VOCATIONAL INSTRUCTION COORDINATOR'S HANDBOOK
ROJEWSKI, JAY W			
GA DEPT OF TECH AND ADULT ED	40	69,302	AN ASSESSMENT OF THE MIDDLE AND HIGH SCHOOL INITIATIVE - STAY IN SCHOOL PERFORMANCE GRANT PROJECT (PHASE 2)
SMITH, CLIFTON LEE			
GA DEPT OF EDUCATION	100	22,000	GEORGIA MARKETING EDUCATION INDUSTRY CERTIFICATION AND CREDENTIALING PROGRAM
SWAN, WILLIAM W			
GA DEPT OF EDUCATION	100	51,783	EXTERNAL EVALUATION INITIATIVE
VALENTINE, THOMAS			
GA DEPT OF TECH AND ADULT ED	100	197,003	IMPROVING THE PERFORMANCE AND ACCOUNTABILITY OF GEORGIA'S ADULT LITERACY PROGRAMS
WICKLEIN, ROBERT C	25	10 < 002	NATIONAL GENTLE FOR ENGINEERING AND TEGUNOLOGY ENGATION
UTAH STATE UNIVERSITY	25	196,982	NATIONAL CENTER FOR ENGINEERING AND TECHNOLOGY EDUCATION
COLLEGE OF ENVIRONMENT & DESIGN COLLEGE ENVIRONMENT & DESIGN CROWLEY, JOHN GA DEPT OF COMMUNITY AFFAIRS	ESIGN 100	90,000	DESIGN ASSISTANCE FOR MAIN STREET AND BETTER HOMETOWN CITIES
MORRISON, DARREL UOFGA FOUNDATION	100	17,433	UGA FOUNDATION DRAPER CHAIR CONVERTED FROM 1011RH250017 ON 6/28/04 30F3680
SCHOOL OF ENVIRONMENTAL DESIGN			
CASSITY JR, PRATT W			
GA DEPT OF NATURAL RESOURCES	100	42,000	CERTIFIED LOCAL GOVERNMENT PROGRAM
NATL ALLIANCE FOR PRESERVA COM	100	98,811	NATIONAL ALLIANCE OF PRESERVATION COMMISSIONS SUPPORT SERVICES
CROWLEY, JOHN			
UOFGA FOUNDATION	100	250	UGA FOUNDATION ODUM WATERSHED MAINTENANCE 40R0290 7102900
UOFGA FOUNDATION	100	3,437	FUNDING FROM THE DAN B. FRANKLIN PROFESSORSHIP
UOFGA FOUNDATION	100	4,277	UGA FOUNDATION MARGUERITE WILLIAMS ASSISTANTSHIP 7185600/40R8560
UOFGA FOUNDATION	100	200	UGA FOUNDATION MARGUERITE WILLIAMS ASSISTANTSHIP 7185600/40R8560
HENDRIX, PAUL F			
NATIONAL SCIENCE FOUNDATION	100	6,000	NATIVE EARTHWORMS REDUCE IMPACTS OF EXOTIC EARTHWORM INVASIONS ON SOIL PROCESSES IN WILDLAND ECOSYSTEMS
COLLEGE OF FAMILY & CONSUM CHILD & FAMILY DEVELOPMENT	SCI		
BALES, DIANE W			DESCRIPTION OF A DESCRIPTION OF A MANAGEMENT ASSESSMENT
GA DEPT OF EARLY CARE & LEARNG	100		BRIGHT START COMP 1 PROGRAM INCOME ACCOUNT
GA DEPT OF EARLY CARE & LEARNG	100		BRIGHT START COMP 1 PROGRAM INCOME ACCOUNT
GA DEPT OF EARLY CARE & LEARNG	100		BRIGHT START COMP 1 PROGRAM INCOME ACCOUNT
GA DEPT OF EARLY CARE & LEARNG	100	220	
GA DEPT OF EARLY CARE & LEARNG	100	2,460	
GA DEPT OF EARLY CARE & LEARNG	100	1,690	BRIGHT START COMP 1 PROGRAM INCOME ACCOUNT

e/Department/Investigator/Sponsor	% Credit OSP	Total Amount	Title
•			
UNIVERSITY OF ILLINOIS	10	12,582	RESPONDING TO THE QUESTIONS AND CONCERNS OF PARENTS: LINKING RESEARCHERS AND PRACTITIONERS TO PARENTS THROUGH THE JUST IN TIME PARENTING COMMUNITY OF PRACTICE INITIATIVE
VARIOUS-INCOME	100	20	VARIOUS BALES SUPPORT OF BETTERS BRAINS FOR BABIES INITIATIVE
VARIOUS-INCOME	100	-5,996	VARIOUS BALES SUPPORT OF BETTERS BRAINS FOR BABIES INITIATIVE
BOWER, DONALD W			
CLARKE COUNTY DFCS	4	15,000	LIFE SKILLS LITERACY: WORKING TO ALLEVIATE FAMILY POVERTY
GOVERNORS OFF OF HIGHWAY SAFTY	100	987,800	GEORGIA TRAFFIC INJURY PREVENTION INSTITUTE
UNIVERSITY OF ILLINOIS	33	19,400	RESPONDING TO THE QUESTIONS AND CONCERNS OF PARENTS: LINKING RESEARCHERS AND PRACTITIONERS TO PARENTS THROUGH THE JUST IN TIME PARENTING COMMUNITY OF PRACTICE INITIATIVE
UNIVERSITY OF ILLINOIS	30	12,582	RESPONDING TO THE QUESTIONS AND CONCERNS OF PARENTS: LINKING RESEARCHERS AND PRACTITIONERS TO PARENTS THROUGH THE JUST IN TIME PARENTING COMMUNITY OF PRACTICE INITIATIVE
BRODY, GENE H			
CENTER FOR DISEASE CONTROL	20	480,388	SOCIOCULTURAL AND COMMUNITY RISK AND PROTECTIVE FACTORS FOR CHILD MALTREATMENT AND YOUTH VIOLENCE
CENTER FOR DISEASE CONTROL	20	-277,932	SOCIOCULTURAL AND COMMUNITY RISK AND PROTECTIVE FACTORS FOR CHILD MALTREATMENT AND YOUTH VIOLENCE
CENTER FOR DISEASE CONTROL	20	-878	SOCIOCULTURAL AND COMMUNITY RISK AND PROTECTIVE FACTORS FOR CHILD MALTREATMENT AND YOUTH VIOLENCE
CENTER FOR DISEASE CONTROL	20	878	SOCIOCULTURAL AND COMMUNITY RISK AND PROTECTIVE FACTORS FOR CHILD MALTREATMENT AND YOUTH VIOLENCE
CENTER FOR DISEASE CONTROL	20	470,779	SOCIOCULTURAL AND COMMUNITY RISK AND PROTECTIVE FACTORS FOR CHILD MALTREATMENT AND YOUTH VIOLENCE
GA CHILDRENS TRUST FUND COMM	100	193,800	HEALTHY FAMILIES GEORGIA INFORMATION DATABASE AND EVALUATION SYSTEM
IOWA STATE UNIVERSITY	100	,	NIMH CENTER FOR RESEARCH IN RURAL MENTAL HEALTH: FAMILY & COMMUNITY HEALTH STUDY (GIBBONS)
IOWA STATE UNIVERSITY	18		VULNERABILITY AND RESILIENCE IN AFRICAN AMERICAN PARENTS
NATIONAL INSTITUTES OF HEALTH NATIONAL INSTITUTES OF HEALTH	50 50	· · · · · ·	PREVENTION PROGRAMS FOR RURAL AFRICAN AMERICAN FAMILIES PREVENTION PROGRAMS FOR RURAL AFRICAN AMERICAN FAMILIES
NATIONAL INSTITUTES OF HEALTH	100	,	PREVENTION PROGRAMS FOR RURAL AFRICAN AMERICAN FAMILIES (AAMHRS
			SUPPLEMENT)
NATIONAL INSTITUTES OF HEALTH	50	,	PREVENTION PROGRAMS FOR RURAL AFRICAN AMERICAN FAMILIES
NATIONAL INSTITUTES OF HEALTH	34	93,806	PREVENTING DRUG USE IN RURAL AFRICAN AMERICAN (SUPPLEMENT REQUEST)
NATIONAL INSTITUTES OF HEALTH	50	631,488	PREVENTING DRUG USE IN RURAL AFRICAN AMERICAN
NATIONAL INSTITUTES OF HEALTH	100	619,983	PREVENTING ALCOHOL USE AMONG RURAL AFRICAN AMERICAN YOUTHS YEAR 2
NATIONAL INSTITUTES OF HEALTH	50	600,322	PREVENTING ALCOHOL USE AMONG AFRICAN AMERICAN YOUTHS
NATIONAL INSTITUTES OF HEALTH	33	166,497	HIV RISK BEHAVIOR IN OUT-OF-SCHOOL RURAL AF. AM. YOUNG ADULTS
NATIONAL INSTITUTES OF HEALTH	50	, , ,	PREVENTING SUBSTANCE USE AND RISKY BEHAVIOR AMONG RURAL AFRICAN AMERICAN YOUTH
NATIONAL INSTITUTES OF HEALTH	34	,	PREVENTING SUBSTANCE USE AND RISKY BEHAVIOR AMONG RURAL AFRICAN AMERICAN YOUTH
WILLIAM T GRANT FOUNDATION	34	213,997	INFORMAL MENTORING, RURAL AFRICAN AMERICAN EMERGING ADULTS AND SUBSTANCE USE
COLEMAN, THOMAS M			
GA DEPT OF EARLY CARE & LEARNG	33	356,225	DEVELOPING RESOURCE KITS TO SUPPORT ACTIVITIES FOR EARLY CHILDHOOD OBESITY PREVENTION
GA DEPT OF EARLY CARE & LEARNG	50	70,710	BRIGHT FROM THE START PRE-K PROGRAM
FUTRIS, THEODORE G			
AUBURN UNIVERSITY	100	17,463	BUILDING THE CAPACITY OF EXTENSION EDUCATORS TO SUPPORT THE DEVELOPMENT AND MAINTENANCE OF HEALTHY RELATIONSHIPS AND MARRIAGES
UNIVERSITY OF ILLINOIS	60	12,582	RESPONDING TO THE QUESTIONS AND CONCERNS OF PARENTS: LINKING RESEARCHERS AND PRACTITIONERS TO PARENTS THROUGH THE JUST IN TIME PARENTING COMMUNITY OF PRACTICE INITIATIVE

/Department/Investigator/Sponsor	% Credit OSP	Total Amount	Title
IOUNGON I EE N			
JOHNSON, LEE N CLARKE COUNTY DFCS	50	15,000	LIFE SKILLS LITERACY: WORKING TO ALLEVIATE FAMILY POVERTY
MURRY, VELMA MCBRIDE			
IOWA STATE UNIVERSITY	50	-245,885	NIMH CENTER FOR RESEARCH IN RURAL MENTAL HEALTH: FAMILY & COMMUNITY HEALTH STUDY
IOWA STATE UNIVERSITY	50	112,130	NIMH CENTER FOR RESEARCH IN RURAL MENTAL HEALTH: FAMILY & COMMUNITY HEALTH STUDY
IOWA STATE UNIVERSITY	17	142,236	VULNERABILITY AND RESILIENCE IN AFRICAN AMERICAN PARENTS
NATIONAL INSTITUTES OF HEALTH	50	-268,661	PREVENTION PROGRAMS FOR RURAL AFRICAN AMERICAN FAMILIES
NATIONAL INSTITUTES OF HEALTH	50	268,661	PREVENTION PROGRAMS FOR RURAL AFRICAN AMERICAN FAMILIES
NATIONAL INSTITUTES OF HEALTH	50	513,179	PREVENTION PROGRAMS FOR RURAL AFRICAN AMERICAN FAMILIES
NATIONAL INSTITUTES OF HEALTH	33	93,806	PREVENTING DRUG USE IN RURAL AFRICAN AMERICAN (SUPPLEMENT REQUEST)
NATIONAL INSTITUTES OF HEALTH	50	631,488	PREVENTING DRUG USE IN RURAL AFRICAN AMERICAN
NATIONAL INSTITUTES OF HEALTH	50	600,322	PREVENTING ALCOHOL USE AMONG AFRICAN AMERICAN YOUTHS
NATIONAL INSTITUTES OF HEALTH	33	166,497	HIV RISK BEHAVIOR IN OUT-OF-SCHOOL RURAL AF. AM. YOUNG ADULTS
NATIONAL INSTITUTES OF HEALTH	50	762,462	PREVENTING SUBSTANCE USE AND RISKY BEHAVIOR AMONG RURAL AFRICAN AMERICAN YOUTH
NATIONAL INSTITUTES OF HEALTH	33	812,123	PREVENTING SUBSTANCE USE AND RISKY BEHAVIOR AMONG RURAL AFRICAN AMERICAN YOUTH
WILLIAM T GRANT FOUNDATION	33	213,997	INFORMAL MENTORING, RURAL AFRICAN AMERICAN EMERGING ADULTS AND SUBSTANCE USE
SIMONS, LESLIE GORDON			
CENTER FOR DISEASE CONTROL	20	480,388	SOCIOCULTURAL AND COMMUNITY RISK AND PROTECTIVE FACTORS FOR CHILD MALTREATMENT AND YOUTH VIOLENCE
CENTER FOR DISEASE CONTROL	20	-277,932	SOCIOCULTURAL AND COMMUNITY RISK AND PROTECTIVE FACTORS FOR CHILD MALTREATMENT AND YOUTH VIOLENCE
CENTER FOR DISEASE CONTROL	20	-878	SOCIOCULTURAL AND COMMUNITY RISK AND PROTECTIVE FACTORS FOR CHILD MALTREATMENT AND YOUTH VIOLENCE
CENTER FOR DISEASE CONTROL	20	878	SOCIOCULTURAL AND COMMUNITY RISK AND PROTECTIVE FACTORS FOR CHILD MALTREATMENT AND YOUTH VIOLENCE
CENTER FOR DISEASE CONTROL	20	470,779	SOCIOCULTURAL AND COMMUNITY RISK AND PROTECTIVE FACTORS FOR CHILD MALTREATMENT AND YOUTH VIOLENCE
SIMONS, RONALD L			
CENTER FOR DISEASE CONTROL	20	480,388	SOCIOCULTURAL AND COMMUNITY RISK AND PROTECTIVE FACTORS FOR CHILD MALTREATMENT AND YOUTH VIOLENCE
CENTER FOR DISEASE CONTROL	20	-277,932	SOCIOCULTURAL AND COMMUNITY RISK AND PROTECTIVE FACTORS FOR CHILD MALTREATMENT AND YOUTH VIOLENCE
CENTER FOR DISEASE CONTROL	20	-878	SOCIOCULTURAL AND COMMUNITY RISK AND PROTECTIVE FACTORS FOR CHILD MALTREATMENT AND YOUTH VIOLENCE
CENTER FOR DISEASE CONTROL	20	878	SOCIOCULTURAL AND COMMUNITY RISK AND PROTECTIVE FACTORS FOR CHILD MALTREATMENT AND YOUTH VIOLENCE
CENTER FOR DISEASE CONTROL	20	470,779	SOCIOCULTURAL AND COMMUNITY RISK AND PROTECTIVE FACTORS FOR CHILD
CENTER FOR DISEASE CONTROL			MALTREATMENT AND YOUTH VIOLENCE
			MALIREAIMENI AND YOUTH VIOLENCE
SMITH, ANITA PAYNE GA DEPT OF EARLY CARE & LEARNG	100	168,000	GEORGIA INTERMEDIATE AND ADVANCED LEVELS OF TRAINING AND TECHNICAL ASSISTANCE INITIATIVE
SMITH, ANITA PAYNE GA DEPT OF EARLY CARE & LEARNG	100	168,000	GEORGIA INTERMEDIATE AND ADVANCED LEVELS OF TRAINING AND TECHNICAL
SMITH, ANITA PAYNE	100		GEORGIA INTERMEDIATE AND ADVANCED LEVELS OF TRAINING AND TECHNICAL
SMITH, ANITA PAYNE GA DEPT OF EARLY CARE & LEARNG SOUTO-MANNING, MARIANA			GEORGIA INTERMEDIATE AND ADVANCED LEVELS OF TRAINING AND TECHNICAL ASSISTANCE INITIATIVE
SMITH, ANITA PAYNE GA DEPT OF EARLY CARE & LEARNG SOUTO-MANNING, MARIANA US DEPT OF EDUCATION		195,274	GEORGIA INTERMEDIATE AND ADVANCED LEVELS OF TRAINING AND TECHNICAL ASSISTANCE INITIATIVE
SMITH, ANITA PAYNE GA DEPT OF EARLY CARE & LEARNG SOUTO-MANNING, MARIANA US DEPT OF EDUCATION STONEMAN, ZOLINDA	30	195,274 153,022	GEORGIA INTERMEDIATE AND ADVANCED LEVELS OF TRAINING AND TECHNICAL ASSISTANCE INITIATIVE REED: RESPONSIVE EARLY EDUCATION DIVERSITY
SMITH, ANITA PAYNE GA DEPT OF EARLY CARE & LEARNG SOUTO-MANNING, MARIANA US DEPT OF EDUCATION STONEMAN, ZOLINDA GA DEPT OF COMMUNITY AFFAIRS	30 100	195,274 153,022 10,520	GEORGIA INTERMEDIATE AND ADVANCED LEVELS OF TRAINING AND TECHNICAL ASSISTANCE INITIATIVE REED: RESPONSIVE EARLY EDUCATION DIVERSITY GEORGIA PERSONAL ASSISTANCE SERVICE CORPS
SMITH, ANITA PAYNE GA DEPT OF EARLY CARE & LEARNG SOUTO-MANNING, MARIANA US DEPT OF EDUCATION STONEMAN, ZOLINDA GA DEPT OF COMMUNITY AFFAIRS GA DEPT OF COMMUNITY AFFAIRS	30 100 100	195,274 153,022 10,520 -10,520	GEORGIA INTERMEDIATE AND ADVANCED LEVELS OF TRAINING AND TECHNICAL ASSISTANCE INITIATIVE REED: RESPONSIVE EARLY EDUCATION DIVERSITY GEORGIA PERSONAL ASSISTANCE SERVICE CORPS GEORGIA PERSONAL ASSISTANCE SERVICE CORPS
SMITH, ANITA PAYNE GA DEPT OF EARLY CARE & LEARNG SOUTO-MANNING, MARIANA US DEPT OF EDUCATION STONEMAN, ZOLINDA GA DEPT OF COMMUNITY AFFAIRS GA DEPT OF COMMUNITY AFFAIRS	30 100 100 100	195,274 153,022 10,520 -10,520 984	GEORGIA INTERMEDIATE AND ADVANCED LEVELS OF TRAINING AND TECHNICAL ASSISTANCE INITIATIVE REED: RESPONSIVE EARLY EDUCATION DIVERSITY GEORGIA PERSONAL ASSISTANCE SERVICE CORPS
SMITH, ANITA PAYNE GA DEPT OF EARLY CARE & LEARNG SOUTO-MANNING, MARIANA US DEPT OF EDUCATION STONEMAN, ZOLINDA GA DEPT OF COMMUNITY AFFAIRS GA DEPT OF COMMUNITY AFFAIRS GA DEPT OF COMMUNITY AFFAIRS	30 100 100 100 100	195,274 153,022 10,520 -10,520 984 156,000	GEORGIA INTERMEDIATE AND ADVANCED LEVELS OF TRAINING AND TECHNICAL ASSISTANCE INITIATIVE REED: RESPONSIVE EARLY EDUCATION DIVERSITY GEORGIA PERSONAL ASSISTANCE SERVICE CORPS TO PROVIDE TRAINING & TECHNICAL ASSISTANCE SUPPORT TO BABIES CAN'T WAIT

	% Credit	Total	
College/Department/Investigator/Sponsor	OSP	Amount	Title
STATEWIDE ILC OF GEORGIA, INC	100	157,584	JOBS FOR ALL: OLMSTEAD INITIATIVE
WALLINGA, CHARLOTTE R			
COMMUNITY DEV INST HEAD START	100	43,918	UGA HEAD START CONTRACT 10/2006-2/2007
COMMUNITY DEV INST HEAD START	100	39,038	UGA HEAD START CONTRACT 10/2006-6/2007
COMMUNITY DEV INST HEAD START	100	,	PROGRAM INCOME FOR HEADSTART ACCT 1031RE580358
COMMUNITY DEV INST HEAD START	100	370	PROGRAM INCOME FOR HEADSTART ACCT 1031RE580358
GA DEPT OF EARLY CARE & LEARNG	33	356,225	DEVELOPING RESOURCE KITS TO SUPPORT ACTIVITIES FOR EARLY CHILDHOOD OBESITY PREVENTION
GA DEPT OF EARLY CARE & LEARNG	50	70,710	BRIGHT FROM THE START PRE-K PROGRAM
COLLEGE OF FAMILY & CONSUM SCI			
ATILES, JORGE HORACIO			
FAMILY CONN PARTNERSHIP, INC.	50	20,000	FAMILY CONNECTION COMMUNITY COLLABORATIVES
GA DEPT OF COMMUNITY AFFAIRS	100	137,626	UGA RADON EDUCATIONAL PROGRAM
GA DEPT OF COMMUNITY AFFAIRS	100	192,000	UGA RADON EDUCATION PROGRAM - 2007
GEORGIA PUBLIC SERVICE COMMISN	100	536,778	NATURAL GAS CUSTOMER EDUCATION
GANTT, TONIA AUSTIN			
UOFGA RESEARCH FOUNDATION INC	100	60,000	STARTUP FUNDS - FAMILY AND CONSUMER SCIENCE
HATHCOTE, JAN M			
ARCH FOUNDATION	100	13,000	ARCH FOUNDATION FAMILY & CONSUMER SCIENCES A881100
ARCH FOUNDATION	100	4,700	ARCH FOUNDATION FAMILY & CONSUMER SCIENCES A881100
ARCH FOUNDATION	100	20,348	RESIDENTIAL PROPERTY MANAGEMENT EDUCATIONAL ENHANCEMENT FUND
ARCH FOUNDATION	100	1,994	RESIDENTIAL PROPERTY MANAGEMENT EDUCATIONAL ENHANCEMENT FUND
ARCH FOUNDATION	100	1,108	RESIDENTIAL PROPERTY MANAGEMENT EDUCATIONAL ENHANCEMENT FUND
ARCH FOUNDATION	100	1,500	TMI ARCH FOUNDATION COMPANION
UOFGA FOUNDATION	100	1	FACS EXTENSION DISCRETIONARY
UOFGA FOUNDATION	100	9,000	FACS EXTENSION DISCRETIONARY
UOFGA FOUNDATION	100	2,100	JEAN M. HEAD FUND FOR DAWSON HALL
NICKOLS, SHARON YVONNE			
ARCH FOUNDATION	100	13,000	UGA FOUNDATION FACS DISCRETIONARY_ACCOUNT A881100
UOFGA FOUNDATION	100	2,350	UGA FOUNDATION 50R2490-HCE DISC
UOFGA FOUNDATION	100	2,500	UGA FOUNDATION 50R2490-HCE DISC
UOFGA FOUNDATION	100	-1,574	UGA FOUNDATION 50R2490-HCE DISC
UOFGA FOUNDATION	100	3,000	UGA FOUNDATION FACS - TMI DISC_SOFT GOODS EDU 50G1380 9813800
UOFGA FOUNDATION	100	2,055	ENDOWMENT-CFD DISC - UGA FOUNDATION
UOFGA FOUNDATION	100	6,321	UGA FOUNDATION-FDN DISC 50R9830 9198300
UOFGA FOUNDATION	100	,	UGA FOUNDATION-FDN DISC 50R9830 9198300
UOFGA FOUNDATION	100	,	UGA FOUNDATION GOLDKIST LATINO PROGRAM ASSISTANT 50R7270 9172700
UOFGA FOUNDATION	100	3,000	UGA FOUNDATION GOLDKIST LATINO PROGRAM ASSISTANT 50R7270 9172700
UOFGA FOUNDATION	100	10,000	UGA FOUNDATION FACS DISCRETIONARY_ACCOUNT 45D6840 8568400
UOFGA FOUNDATION	100		UGA FOUNDATION FACS DISCRETIONARY_ACCOUNT 45D6840 8568400 027028-15 WAS
			AWARDED AS ARCH MUST BE REV
UOFGA FOUNDATION	100	4,300	UGA FOUNDATION FACS DISCRETIONARY_ACCOUNT 45D6840 8568400 027028-15 WAS AWARDED AS ARCH MUST BE REV
UOFGA FOUNDATION	100	5,303	UGA FOUNDATION FACS DISCRETIONARY_ACCOUNT 45D6840 8568400 027028-15 WAS AWARDED AS ARCH MUST BE REV
UOFGA FOUNDATION	100	161	UGA FOUNDATION FACS DISCRETIONARY_ACCOUNT 45D6840 8568400 027028-15 WAS AWARDED AS ARCH MUST BE REV
UOFGA FOUNDATION	100	17,000	UGA FOUNDATION JMB DIST PROFESSORSHIP 40R3250 7132500
CEECELINI EODDECE E			
STEGELIN, FORREST E VARIOUS-INCOME	100	1,000	VARIOUS INCOME

FOOD & NUTRITION

Department/Investigator/Sponsor	% Credit OSP	Total Amount	Title
BRIGMAN, TRACEY			
GA DEPT OF EDUCATION	100	26,665	SUMMER CULINARY INSTITUTE
GA DEPT OF EDUCATION	100	,	PROGRAM INCOME ACCOUNT FOR 10-11-RH581-396
	100	Ü	The Grammare on Energy of the Control of Market 1970
FISCHER, JOAN G			
GA DEPT OF HUMAN RESOURCES	20	130,000	GOVERNORS WELLNESS INITIATIVE AND LIVE HEALTHY GEORGIA SENIORS TAKIN CHARGE
NE GA AREA AGCY ON AGING	20	6 663	AAA1-STATE CBS-EXERCISE
NE GA AREA AGCY ON AGING	20	,	AAA2-STATE CBS-WELLNESS
NE GA AREA AGCY ON AGING	20	,	AAA3-FEDERAL OAA HEALTH PROMOTION
NE GA AREA AGCY ON AGING	20		AAA4-FEDERAL-OAA MEDICATION MANAGEMENT
NE GA AREA AGCY ON AGING	20		AAA5-STATE CBS WELLNESS TAKE CHARGE OF YOUR HEALTH
NE GA REGIONAL DEVL CENTER	20	,	AAA3 FEDERAL OAA HEALTH PROMOTION
		_,,,,,	
GRIDER, ARTHUR			
NATIONAL INSTITUTES OF HEALTH	5	- ,	NEUROMUSCULAR TARGETS OF BOTULINUM TOXIN
NATIONAL INSTITUTES OF HEALTH	5	73,750	SUPPLEMENTAL ZINC AND BONE TURNOVER IN EARLY PUBERTAL FEMALES
HARGROVE, JAMES LEE			
GEORGIA CENTERS OF INNOVATION	33	60,000	COMMERCIAL PRODUCTION PROCESS FOR A HIGH VALUE-ADDED CONCENTRATED
			LIQUID EXTRACT FROM MUSCADINE GRAPE POMACE
HARRIS, RUTH B			
NATIONAL INSTITUTES OF HEALTH	100	245 647	LEPTIN AND PERIPHERAL GLUCOSE METABOLISM
NATIONAL INSTITUTES OF HEALTH	100	,	CHRONIC EFFECTS OF ACUTE STRESS IN RATS
WITHOUTE INSTITUTES OF THE ALTH	100	231,231	CHROME ELLECTS OF ACCITES TREASE IN MAIS
HAUSMAN, DOROTHY			
NATIONAL INSTITUTES OF HEALTH	20	1,562,696	POPULATION BASED MULTIDISCIPLINARY STUDY OF CENTENARIANS
NATIONAL INSTITUTES OF HEALTH	20	-100,238	POPULATION BASED MULTIDISCIPLINARY STUDY OF CENTENARIANS
NATIONAL INSTITUTES OF HEALTH	20	100,238	POPULATION BASED MULTIDISCIPLINARY STUDY OF CENTENARIANS
JOHNSON, MARY ANN			
GA DEPT OF HUMAN RESOURCES	80	130,000	GOVERNORS WELLNESS INITIATIVE AND LIVE HEALTHY GEORGIA SENIORS TAKIN
GA DEL I GI HOMAN RESOURCES	80	130,000	CHARGE
NATIONAL INSTITUTES OF HEALTH	20	1,562,696	POPULATION BASED MULTIDISCIPLINARY STUDY OF CENTENARIANS
NATIONAL INSTITUTES OF HEALTH	20	-100,238	POPULATION BASED MULTIDISCIPLINARY STUDY OF CENTENARIANS
NATIONAL INSTITUTES OF HEALTH	20	100,238	POPULATION BASED MULTIDISCIPLINARY STUDY OF CENTENARIANS
NE GA AREA AGCY ON AGING	80	6,663	AAA1-STATE CBS-EXERCISE
NE GA AREA AGCY ON AGING	80	24,849	AAA2-STATE CBS-WELLNESS
NE GA AREA AGCY ON AGING	100	4,294	AAA2-STATE CBS-WELLNESS
NE GA AREA AGCY ON AGING	80	26,018	AAA3-FEDERAL OAA HEALTH PROMOTION
NE GA AREA AGCY ON AGING	80	9,478	AAA4-FEDERAL-OAA MEDICATION MANAGEMENT
NE GA AREA AGCY ON AGING	80	28,000	AAA5-STATE CBS WELLNESS TAKE CHARGE OF YOUR HEALTH
NE GA REGIONAL DEVL CENTER	80	,	AAA3 FEDERAL OAA HEALTH PROMOTION
LAING, EMMA E			
NATIONAL INSTITUTES OF HEALTH	35	73,750	SUPPLEMENTAL ZINC AND BONE TURNOVER IN EARLY PUBERTAL FEMALES
LEWIS, RICHARD D			
BAYLOR COLLEGE OF MEDICINE	100	8,919	SOY ISOFLAVONE SUPPLEMENTATION AND MAMMOGRAPHIC DENSITY IN
NATIONAL INSTITUTES OF HEALTH	50	72.750	POSTMENOPAUSAL WOMEN
NATIONAL INSTITUTES OF HEALTH	50	15,750	SUPPLEMENTAL ZINC AND BONE TURNOVER IN EARLY PUBERTAL FEMALES
MULLIS, REBECCA MCNEILL			
CLARKE COUNTY DFCS	15	15,000	LIFE SKILLS LITERACY: WORKING TO ALLEVIATE FAMILY POVERTY
GA DEPT OF EDUCATION	100	,	SCHOOL NUTRITION PROGRAM
GA STATE UNIVERSITY	100	,	PREVENTING CHILDHOOD OVERWEIGHT AND INCREASING PHYSICAL ACTIVITY AN
the state of the s		, 0	

ge/Department/Investigator/Sponsor	% Credit OSP	Total Amount	Title
с. 2 сүл. алынын тоондагол гэроноог	051	Amount	
IOUSING & CONSUMER ECONOMICS			
BACHTEL, DOUGLAS	40	14.505	MODERCA CE EURO DE MOCRA DIMOS PROJECT
INTERTHINX	40	14,707	MORTGAGE FUND DEMOGRAPHICS PROJECT
CARSWELL, ANDREW THOMAS			
CLARKE COUNTY DFCS	4	15,000	LIFE SKILLS LITERACY: WORKING TO ALLEVIATE FAMILY POVERTY
CONSUMER CREDIT CNS SVC GR ATL	100	1,000	ASSESSING THE EFFECTS OF PRE-PURCHASE HOUSING COUNSELING
INTERTHINX	60	14,707	MORTGAGE FUND DEMOGRAPHICS PROJECT
CUDE, BRENDA J			
GA GOV OFFICE OF CONS. AFFAIRS	100	13,992	2006-07 GOVERNOR'S OFFICE OF CONSUMER AFFAIRS CONSUMER EDUCATION
		- ,	CAMPAIGN
KOONCE, JOAN			
CLARKE COUNTY DFCS	4	15 000	LIFE SKILLS LITERACY: WORKING TO ALLEVIATE FAMILY POVERTY
UNIVERSITY OF ARIZONA	25	,	INTERGENERATIONAL TRANSMISSION OF SAVINGS BEHAVIOR AND FAMILY
CIVILISH I OF ANIZONA	23	3,300	COMMUNICATIONS
MALII DIN TEDESA A			
MAULDIN, TERESA A	4	15 000	LIEE CUILL CLITED ACV, WODDING TO ALL EVIATE FAMILY DOVEDTY
CLARKE COUNTY DFCS	4	,	LIFE SKILLS LITERACY: WORKING TO ALLEVIATE FAMILY POVERTY
UNIVERSITY OF ARIZONA	25	3,500	INTERGENERATIONAL TRANSMISSION OF SAVINGS BEHAVIOR AND FAMILY COMMUNICATIONS
MIMURA, YOKO			
UNIVERSITY OF ARIZONA	25	3,500	INTERGENERATIONAL TRANSMISSION OF SAVINGS BEHAVIOR AND FAMILY
			COMMUNICATIONS
PALMER, LANCE			
CLARKE COUNTY DFCS	4	15,000	LIFE SKILLS LITERACY: WORKING TO ALLEVIATE FAMILY POVERTY
RODGERS, THOMAS F			
SOUTHWEST GA REG DEV AUTHORITY	50	8 000	CITY OF MOULTRIE HOUSING EMPLOYEE SURVEY
SOCITIVEST ON REG BEV NOTHORITI	50	0,000	CITT OF MODELINE HOUSING EMILECTEE SORVET
SABIA, JOSEPH JOHN			
EMPLOYMENT POLICIES INSTITUTE	100	20,100	THE EFFECT OF MINIMUM WAGE INCREASES ON TEENAGE, RETAIL AND SMALL
EMPLOYMENT POLICIES INSTITUTE	100	21,000	BUSINESS EMPLOYMENT THE EFFECT OF MINIMUM WAGE INCREASES ON SINGLE MOTHERS: EVIDENCE FRO
EMPLOTMENT POLICIES INSTITUTE	100	21,000	THE CURRENT POPULATION SURVEY
SWEANEY, ANNE L	100	5.55	HOA FOUNDATION HODG DISORPTIONARY APPLIES STATES
UOFGA FOUNDATION	100	562	UGA FOUNDATION HDRC DISCRETIONARY 45R1150 8111500
TINSLEY, KAREN LEE			
ARCH FOUNDATION	100	25,000	GA INITIATIVE FOR COMMUNITY HOUSING (TINSLEY)
SOUTHWEST GA REG DEV AUTHORITY	50	8,000	CITY OF MOULTRIE HOUSING EMPLOYEE SURVEY
UOFGA FOUNDATION	100	6,087	UGA FOUNDATION HDRC DISCRETIONARY 45R1150 81115000
UOFGA FOUNDATION	100	25,000	UGA FOUNDATION HDRC DISCRETIONARY 45R1150 8111500
UOFGA FOUNDATION	100	15,000	GICH SUPPORT TINSLEY
TURNER, PAMELA R			
US DEPT OF HOUSING & URBAN DEV	100	24,807	EDUCATION AND COUNSELING HOUSING OUTREACH(ECHO)
			` '
NST ON HUMAN DEV & DISABILITY			
STONEMAN, ZOLINDA	100	1 240	DDOCD AM INCOME FOR ACCOUNT 10 21 PEFOA 200
GA DEPT OF COMMUNITY AFFAIRS	100	1,348	PROGRAM INCOME FOR ACCOUNT 10-31-RE584-366

College/Department/Investigator/Sponsor	% Credit OSP	Total Amount	Title
TEXTILES, MERCH. AND INTERIORS			
LEONAS, KAREN K			
CLARKE COUNTY DFCS	15	15,000	LIFE SKILLS LITERACY: WORKING TO ALLEVIATE FAMILY POVERTY
NICKOLS, SHARON YVONNE			
UOFGA FOUNDATION	100	5,000	UGA FOUNDATION-GEORGIA POWER PROFESSOR 40R1230 7112300
UOFGA FOUNDATION	100	1,500	UGA FOUNDATION TMI FOUNDATION COMPANION ACCOUNT 50R5540 9155400
UOFGA FOUNDATION	100	10,000	UGA FOUNDATION TMI FOUNDATION COMPANION ACCOUNT 50R5540 9155400
UOFGA FOUNDATION	100	1,000	UGA FOUNDATION TMI FOUNDATION COMPANION ACCOUNT 50R5540 9155400
COLLEGE OF PHARMACY			
CLINICAL AND ADMIN PHARMACY			
EL-REMESSY, AZZA B			
AMERICAN HEART ASSN	100	160,020	MOLECULAR MECHANISMS OF VEGF-INDUCED ANGIOGENESIS: ROLE OF PEROXYNITRITE
UOFGA RESEARCH FOUNDATION INC	100	200,000	STARTUP FUNDS FOR AZZA EL-REMESSY
ERGUL, ADVIYE			
NATIONAL INSTITUTES OF HEALTH	100	221 362	VASCULAR PROTECTION & ENDOTHELIN B RECEPTORS IN DIABETES
NATIONAL INSTITUTES OF HEALTH	100	,	VASCULAR PROTECTION & ENDOTHELIN B RECEPTORS IN DIABETES
PFIZER INC	10	<i>'</i>	VASCULAR PROTECTION WITH ATORVASTATIN AFTER ACUTE ISCHEMIC STROKE
PHILIP MORRIS	100	197,715	MICROVASCULAR REMODELING AND CEREBROVASCULAR COMPLICATIONS IN DIABETES
FAGAN, SUSAN C			
MEDICAL COLLEGE OF GEORGIA	100	66,896	MINOCYCLINE TO IMPROVE NEUROLOGIC OUTCOME
MEDICAL UNIVERSITY OF S C	100	5,136	NEUROPROTECTION IN PARKINSONS DISEASE - DRUG REVIEW
PFIZER INC	90	62,942	VASCULAR PROTECTION WITH ATORVASTATIN AFTER ACUTE ISCHEMIC STROKE
VETERANS' ADMIN MEDICAL CENTER	100	58,944	IPA: MECHANISMS AND CONSEQUENCES OF HYPERTENSION AFTER ACUTE ISCHEMIC STROKE
FRANIC, DUSKA M			
PHRMA FOUNDATION	100	30,000	THE USE OF PREFERENCES TO MEASURE THE BENEFIT AND BURDEN OF TWO TREATMENT APPROACHES IN STUTTERING: PROLONGED SPEECH VERSUS MODIFYING PHONATION INTERVALS PROGRAM
KWONG, WINGHAN JACQUELINE			
PHRMA FOUNDATION	100	30,000	CONTINUITY OF MIGRAINE HEADACHE CARE FOLLOWING EMERGENCY DEPARTMENT VISITS: EFFECTS ON HEALTH CARE RESOURCE USE AND EXPENDITURES
PERRI III, MATTHEW			
AMER FOUND FOR PHAR EDUC	100	6,000	2007 AFPE PRE-DOCTORAL FELLOWSHIP (AMY WALTHOUR)
AMER FOUND FOR PHAR EDUC	100	6,000	PRE-DOCTORAL FELLOWSHIP 2007 - BRENT L. ROLLINS
OREGON DEPARTMENT OF JUSTICE	35	396,490	DEVELOPMENT AND DISSEMINATION OF A MULTIMEDIA CRITICAL PRESCRIBING SKILLS CURRICULUM
SHEPHERD, JOHN GREENE			
MEDICAL COLLEGE OF GEORGIA	100	40,000	BASIC DISASTER LIFE SUPPORT, HOSPITAL EDUCATION AND TRAINING IN THE HANDLING OF CONTAMINATED PATIENTS AND ADVANCED DISASTER LIFE SUPPORT COURSES
MEDICAL COLLEGE OF GEORGIA	100	47,500	MCG DISASTER TRAINING - 2007
TACKETT, RANDALL L			
OREGON DEPARTMENT OF JUSTICE	35	396,490	DEVELOPMENT AND DISSEMINATION OF A MULTIMEDIA CRITICAL PRESCRIBING SKILLS CURRICULUM

ollege/Department/Investigator/Sponsor	% Credit OSP	Total Amount	Title
onege/Department/Investigator/Sponsor	031	Amount	Title
COLLEGE OF PHARMACY PROOFS PAUL I			
BROOKS, PAUL J OREGON DEPARTMENT OF JUSTICE	20	396,490	DEVELOPMENT AND DISSEMINATION OF A MULTIMEDIA CRITICAL PRESCRIBING SKILLS
WARIOUS INCOME	100	71.025	CURRICULUM VARIOUS INCOME VARIOUS
VARIOUS INCOME	100		VARIOUS INCOME VARIOUS
VARIOUS-INCOME VARIOUS-INCOME	100 100		VARIOUS INCOME VARIOUS
VARIOUS-INCOME VARIOUS-INCOME			VARIOUS INCOME VARIOUS VARIOUS INCOME VARIOUS
VARIOUS-INCOME VARIOUS-INCOME	100 100		
	100		VARIOUS INCOME VARIOUS
VARIOUS-INCOME VARIOUS-INCOME	100		VARIOUS INCOME VARIOUS VARIOUS INCOME VARIOUS
VARIOUS-INCOME VARIOUS-INCOME	100		VARIOUS INCOME VARIOUS VARIOUS INCOME VARIOUS
VARIOUS-INCOME VARIOUS-INCOME	100		VARIOUS INCOME VARIOUS VARIOUS INCOME VARIOUS
VARIOUS-INCOME VARIOUS-INCOME	100		VARIOUS INCOME VARIOUS INCOME
VARIOUS-INCOME VARIOUS-INCOME	100		VARIOUS INCOME
VARIOUS-INCOME VARIOUS-INCOME	100	,	VARIOUS INCOME
VARIOUS-INCOME	100		VARIOUS INCOME
FAGAN, SUSAN C			
UOFGA FOUNDATION	100	10,000	UGA FOUNDATION HAYES PHARMACY ENDOWMENT CAP INTERIM DEPARTMENT HEAD $40R0380/7103800$
FINCHAM, JACK			
UOFGA FOUNDATION	100	12,399	UGA FOUNDATION JOWDY PROFESSORSHIP IN PHARMACY 40R0610 7106100
UOFGA FOUNDATION	100	5,000	UGA FOUNDATION JOWDY PROFESSORSHIP IN PHARMACY 40R0610 7106100
GAMMILL, CHARLES G			
FOREST PHARMACEUTICALS INC	100	1,000	2007 NATIONAL SYMPOSIUM FOR CO-OCCURRING DISORDERS
LEFFERT, PAMELA T			
ASTRAZENECA	100	1,000	26TH NATIONAL SYMPOSIUM FOR PSYCHIATRIC PRACTITIONERS
MCDUFFIE, CHARLES H			
OREGON DEPARTMENT OF JUSTICE	10	396,490	DEVELOPMENT AND DISSEMINATION OF A MULTIMEDIA CRITICAL PRESCRIBING SKILLS CURRICULUM
OIE, SVEIN			
UOFGA FOUNDATION	100	33,601	UGA FOUNDATION PHARMACY GENERAL DISCRETIONARY 45R6850
UOFGA FOUNDATION	100	3,000	UGA FOUNDATION PHARMACY GENERAL DISCRETIONARY 45R6850
UOFGA FOUNDATION	100	2,993	UGA FOUNDATION PHARMACY PRESIDENT'S VENTURE FUND 45R6850 8168500
UOFGA FOUNDATION	100	12,255	DEANS PHARMACY SPECIAL PROJECT
UOFGA FOUNDATION	100	5,025	RC WILSON PHARMACY FUND
UOFGA FOUNDATION	100	1,000	MORRIS PHARMACY PRACTICE SUPPORT
UOFGA FOUNDATION	100	1,000	PHARMACY CARE FUND
UOFGA FOUNDATION	100	1,000	LAIRD & AMY MILLER ENDOWED FD
UOFGA FOUNDATION	100	750	WHITE ACADEMIC SUPPORT FUND
UOFGA FOUNDATION	100	5,000	ECKERD ENDOWED FUND IN PHARMACY
UOFGA FOUNDATION	100	1,500	RANDY ELLISON COMMUNITY PHARM
UOFGA FOUNDATION	100	2,000	RANDY ELLISON CANCER RESEARCH
PHARMACEUTICAL & BIOMED SCIENC			
BARTLETT, MICHAEL GRIFFITH			
MEDICAL COLLEGE OF GEORGIA	100	15,502	AXONAL TRANSPORT AND MEMORY
PFIZER INC	100		QUANTITATION OF MACROMOLECULES
US ENVIRONMENTAL PROTECTN AGCY	10		REDUCING UNCERTAINTY IN CHILDREN'S RISK ASSESMENT: DEVELOPMENT OF A QUANTITATIVE APPROACH FOR ASSESSING INTERNAL DOSIMETRY THROUGHMODELING

BRUCKNER, JAMES V

Department/Investigator/Sponsor	% Credit OSP	Total Amount	Title
менели теондини горонові	031	Amount	
US ENVIRONMENTAL PROTECTN AGCY	50	65,673	REDUCING UNCERTAINTY IN CHILDREN'S RISK ASSESMENT: DEVELOPMENT OF A QUANTITATIVE APPROACH FOR ASSESSING INTERNAL DOSIMETRY THROUGHMODELING
CAPOMACCHIA, ANTHONY C			
SLOAN FOUNDATION	100	2,000	MINORITY PH.D. RECRUITMENT AND RETENTION IN PHARMACEUTICAL BIOMEDICAL SCIENCES AT UNIVERSITY OF GEORGIA
CHU, CHUNG K			
AUBURN UNIVERSITY	100	448,518	CARBOCYCLIC NUCLEOSIDES FOR EMERGING VIRAL DISEASES
NATIONAL INSTITUTES OF HEALTH	100	491,584	SYNTHESIS AND BIOTRANSFORMATION OF ANTI-HIV PRODRUGS
UNIVERSITY OF ALABAMA	100	105,161	CHEMOTHERAPY AND TOXOPLASMA ADENOSINE KINASE
UOFGA RESEARCH FOUNDATION INC	100	-6,339	VARIOUS PHARMACY RESEARCH
UOFGA RESEARCH FOUNDATION INC	100	6,339	VARIOUS PHARMACY RESEARCH
UOFGA RESEARCH FOUNDATION INC	100	720	ROYALTY RSCH/CHU
UOFGA RESEARCH FOUNDATION INC	100	3,044	ROYALTY RSCH/CHU
UOFGA RESEARCH FOUNDATION INC	100	4	ROYALTY RSCH/CHU
UOFGA RESEARCH FOUNDATION INC	100	62,126	ROYALTY RSCH/CHU
UOFGA RESEARCH FOUNDATION INC	100	48,140	ROYALTY RSCH/CHU
CUMMINGS, BRIAN S			
GEORGIA CANCER COALITION	100	50,000	ROLE OF CA2+-INDEPENDENT PHOSPHOLIPASE A2 IN CHEMOTHERAPEUTIC-INDUCED CANCER CELL DEATH
GEORGIA CANCER COALITION	30	55,000	INDENTIFICATION OF NEW ANTI-CANCER DRUGS FROM MARINE ORGANISMS
DALLAS CHAME			
DALLAS, CHAM E GA DEPT OF HUMAN RESOURCES	100	304,000	HOSPITAL SURGE CAPACITY & EMERGENCY EVENT PREPAREDNESS EXCERCISES
GA DEPT OF HUMAN RESOURCES	100	605 000	HOSPITAL SURGE CAPACITY AND EMERGENCY EVENT RESPONSE
GA DEPT OF HUMAN RESOURCES	100	,	HOSPITAL SURGE CAPACITY AND EMERGENCY EVENT RESPONSE
MEDICAL COLLEGE OF GEORGIA	100	,	BIOTERRORISM TRAINING AND CURRICULUM DEVELOPMENT PROGRAM
FRANKLIN, JAMES LEE			
NATIONAL INSTITUTES OF HEALTH	100	212 736	FREE RADICALS AND MITOCHONDRIA IN NEURONAL APOPTOSIS
NATIONAL INSTITUTES OF HEALTH	100		FREE RADICALS AND MITOCHONDRIA IN NEURONAL APOPTOSIS
GREENSPAN, PHILLIP			
GEORGIA CENTERS OF INNOVATION	33	60,000	COMMERCIAL PRODUCTION PROCESS FOR A HIGH VALUE-ADDED CONCENTRATED
GEORGIA CENTERS OF INNOVATION	33	00,000	LIQUID EXTRACT FROM MUSCADINE GRAPE POMACE
US DEPARTMENT OF AGRICULTURE	50	32,000	DEVELOPMENT OF SORGHUM WAX AS A NUTRACEUTICAL FOOD SUPPLEMENT AND
			FUNCTIONAL FOOD INGREDIENT
VARIOUS-INCOME	100	0	GIFT FROM MUSCADINE PRODUCTS CORP TO BE COMBINED WITH OTHER FUNDS TO PURCHASE PORCUPINE DRYER
HARTLE, DIANE K			
GEORGIA CENTERS OF INNOVATION	34	60.000	COMMERCIAL PRODUCTION PROCESS FOR A HIGH VALUE-ADDED CONCENTRATED
oboxon esixsib er nive vinier	٠.	00,000	LIQUID EXTRACT FROM MUSCADINE GRAPE POMACE
US DEPARTMENT OF AGRICULTURE	50	32,000	DEVELOPMENT OF SORGHUM WAX AS A NUTRACEUTICAL FOOD SUPPLEMENT AND FUNCTIONAL FOOD INGREDIENT
	.	200	GTA DELLA ELLA ELLA ELLA ELLA ELLA ELLA EL
LONG, TIMOTHY EDWARD	100	200,000	STARTUP FUNDS FOR TIMOTHY LONG
UOFGA RESEARCH FOUNDATION INC			
UOFGA RESEARCH FOUNDATION INC	2	190,000	INTEGRATING THE MOLECULAR MACHINES OF MERCURY DETOXIFICATION INTO HOCELL BIOLOGY
UOFGA RESEARCH FOUNDATION INC MOMANY, CORY US DEPARTMENT OF ENERGY	2	190,000	
UOFGA RESEARCH FOUNDATION INC MOMANY, CORY US DEPARTMENT OF ENERGY NAIR, VASU		,	CELL BIOLOGY
UOFGA RESEARCH FOUNDATION INC MOMANY, CORY US DEPARTMENT OF ENERGY NAIR, VASU AUBURN UNIVERSITY	100	390,148	CELL BIOLOGY NUCLEOSIDE THERAPEUTICS FOR POX AND FILO VIRUSES
UOFGA RESEARCH FOUNDATION INC MOMANY, CORY US DEPARTMENT OF ENERGY NAIR, VASU		390,148 720	

	% Credit	Total	
College/Department/Investigator/Sponsor	OSP	Amount	Title
UOFGA RESEARCH FOUNDATION INC	100	62 126	PIRF MED CHEM
UOFGA RESEARCH FOUNDATION INC	100	,	PIRF MED CHEM
VARIOUS-INCOME	100	-, -	VARIOUS INCOME
VARIOUS-INCOME VARIOUS-INCOME	100		VARIOUS INCOME VARIOUS INCOME
VARIOUS-INCOME	100		
VARIOUS-INCOME	100		VARIOUS INCOME
PENCE, SHELLEY HOOKS AMER FOUND FOR PHAR EDUC	100	6 000	PRE-DOCTORAL FELLOWSHIP 2007 (JILLIAN HURST)
NATIONAL INSTITUTES OF HEALTH	100		REGULATION OF DOPAMINE SIGNALING BY STRIATAL RGS9-2 MECHANISMS AND SPECIFICITY
WEST, LYNDON MICHAEL			
GEORGIA CANCER COALITION	70	55,000	INDENTIFICATION OF NEW ANTI-CANCER DRUGS FROM MARINE ORGANISMS
NATIONAL INSTITUTES OF HEALTH	100	317,625	GENERATION OF A DRUG-LIKE MARINE NATURAL PRODUCTS LIBRARY
UOFGA RESEARCH FOUNDATION INC	100	,	UGARF FUNDS FOR STARTUP
WHITE, CATHERINE A			
US ENVIRONMENTAL PROTECTN AGCY	10	65,673	REDUCING UNCERTAINTY IN CHILDREN'S RISK ASSESMENT: DEVELOPMENT OF A QUANTITATIVE APPROACH FOR ASSESSING INTERNAL DOSIMETRY THROUGHMODELING
COLLEGE OF PUBLIC HEALTH COLLEGE PUBLIC HEALTH DEAN OFF SHELNUTT, KATHY H			
UOFGA RESEARCH FOUNDATION INC	100		UGARF F&A RETURNS FOR COLLEGE OF PUBLIC HEALTH
UOFGA RESEARCH FOUNDATION INC	100	0	UGARF ALLOCATION ACCOUNT
GERONTOLOGY GLASS, ANNE P			
RETIREMENT RESEARCH FOUNDATION	100	94,753	ELDERSPIRIT COMMUNITY: BIRTH OF A NEW MOVEMENT
POON, LEONARD W			
NATIONAL INSTITUTES OF HEALTH	40	1,562,696	POPULATION BASED MULTIDISCIPLINARY STUDY OF CENTENARIANS
NATIONAL INSTITUTES OF HEALTH	40	-100,238	POPULATION BASED MULTIDISCIPLINARY STUDY OF CENTENARIANS
NATIONAL INSTITUTES OF HEALTH	40	100,238	POPULATION BASED MULTIDISCIPLINARY STUDY OF CENTENARIANS
UOFGA FOUNDATION	100	12,000	UGA FOUNDATION GERONTOLOGY CENTER STUDENT CONV 50R0650 9106500
UOFGA FOUNDATION	100	10,000	UGA FOUNDATION GERONTOLOGY CENTER STUDENT CONV 50R0650 9106500
HEALTH POLICY AND MANAGEMENT			
CORSO, PHAEDRA SHAFFER			
CENTER FOR DISEASE CONTROL	100	23 117	IPA WITH CDC
JAMES BELL ASSOCIATES INC	100		OCAN
UOFGA RESEARCH FOUNDATION INC	100		STARTUP FUNDS FOR PHAEDRA COURSO
EEDTIC ANCELAD			
FERTIG, ANGELA R GA DEPT OF EARLY CARE & LEARNG	50	501,943	ECONOMIC IMPACT/WORKFORCE DEVELOPMENT ISSUES OF THE CHILDCARE INDUSTRY IN GEORGIA
GAUGHAN, MONICA MARIE			
NATIONAL SCIENCE FOUNDATION	100	60,956	CAREER: UNIVERSITY DETERMINANTS OF WOMEN'S ACADEMIC CAREER SUCCESS
NATIONAL SCIENCE FOUNDATION	100	122,622	CAREER: UNIVERSITY DETERMINANTS OF WOMEN'S ACADEMIC CAREER SUCCESS
UOFGA RESEARCH FOUNDATION INC	100	10,000	STARTUP FUNDS FOR MONICA GAUGHAN
IANC WONCHEOL			
JANG, WONCHEOL UOFGA RESEARCH FOUNDATION INC	100	10,000	STARTUP FUNDS FOR WONCHOOL JANG

ollege/Department/Investigator/Sponsor	% Credit OSP	Total Amount	Title
JENSEN, MARK A			
UOFGA RESEARCH FOUNDATION INC	100	100,000	STARTUP ACCOUNT FOR MARK JENSEN
ROBB, CLAIRE			
NATIONAL INSTITUTES OF HEALTH	100	80,608	HEALTH AND PERSONAL RESOURCES IN OLDER CANCER PATIENTS UNDERGOING CHEMOTHERAPY
UOFGA RESEARCH FOUNDATION INC	100	10,000	STARTUP FUNDS FOR CLAIRE ROBB
SONG, XIAO			
UOFGA RESEARCH FOUNDATION INC	100	10,000	STARTUP FUNDS FOR MENG KOK TAN
VALEIKA, STEVEN RAYMOND			
UOFGA RESEARCH FOUNDATION INC	100	10,000	STARTUP FUNDS FOR STEVEN VALEIKA
HEALTH PROMOTION & BEHAVIOR			
COTTON, CAROL PHILLIPS GOVERNORS OFF OF HIGHWAY SAFTY	90	309.400	GEORGIA HIGHWAY SAFETY PROGRAMS EVALUATION
US DEPT OF TRANSPORTATION	90	,	DATA ANALYSIS AND EVALUATION
CS DELT OF THE HISTORY	20	50,255	DIMINICAL PROPERTY.
DAVIS, MARSHA A			
NATIONAL INSTITUTES OF HEALTH	100		DIETARY CHANGE IN FAMILIES OF PRESCHOOL CHILDREN
UOFGA RESEARCH FOUNDATION INC	100	10,000	STARTUP FUNDS FOR MARSHA DAVIS
FORS, STUART W			
GOVERNORS OFF OF HIGHWAY SAFTY	10	,	GEORGIA HIGHWAY SAFETY PROGRAMS EVALUATION
US DEPT OF TRANSPORTATION	10	50,235	DATA ANALYSIS AND EVALUATION
GODETTE, DIONNE			
UOFGA RESEARCH FOUNDATION INC	100	10,000	STARTUP FUNDS FOR DIONNE GODETTE
HOU, SU-I			
CLARKE COUNTY BOARD OF HEALTH	100	9,536	2007 - 2008 RYAN WHITE HIV/AIDS COMPREHENSIVE NEEDS ASSESSMENT FOR NE GEORGIA
MUILENBURG, JESSICA LEGGE			
UOFGA RESEARCH FOUNDATION INC	100	10,000	STARTUP FUNDS FOR JESSICA MUILENBURG
WILSON, MARK G			
UOFGA FOUNDATION	100	1,800	UGA FOUNDATION - WHG SUPPORT FUND 50R8350 9183500
OLLEGE OF VETERINARY MEDICI	'NF		
ANATOMY AND RADIOLOGY	142		
HOGAN, ROBERT JEFF			
EMORY UNIVERSITY	30	1,387,811	NIAID CENTERS OF EXCELLENCE FOR INFLUENZA RESEARCH AND SURVEILLANCE
MURPHY-BROWN LLC	33	186,038	VACCINATION AND THERAPEUTIC DRUG TREATMENT APPROACHES FOR PRRSV, SIV AND PCV2
SOUTHERN RESEARCH INSTITUTE	100	311,322	THE INFLUENCES OF N- AND O-LINKED GLYCOSYLATION ON THE IMMUNOGENICITY THE EBOLA VIRUS GLYCOPROTEIN
UOFGA RESEARCH FOUNDATION INC	100	25,000	UGARF FUNDS FOR STARTUP - JEFF HOGAN
WESTERN ILLINOIS UNIVERSITY	100	3,688	PRODUCTION OF A FILOVIRUS GLYCOPROTEIN SUBUNIT VACCINE COMPONENT
WINN FELINE FOUNDATION	25	15,000	CHARACTERIZATION OF FELINE IMMUNE RESPONSES TO RECOMBINANT DNA VACCI AGAINST AVIAN H5N1 INFLUENZA VIRUS
Philipopy Thomas			
KRUNKOSKY, THOMAS M			

OF ACUTE LAMINITIS

47,979 ACUTE INFLAMMATORY CHANGES IN SKIN AND LAMINAR TISSUE DURING THE ONSET

29,852 LEUKOCYTE AND VASCULAR FUNCTION IN ENDOTOXEMIA AND LAMINITIS

20

15

AMERICAN QUARTER HORSE ASSN

GRAYSON-JOCKEY CLUB RSCH FNDTN

	% Credit	Total	
gge/Department/Investigator/Sponsor	OSP	Amount	Title
DEDON JOHN E			
PERONI, JOHN F AMERICAN QUARTER HORSE ASSN	20	47.070	ACUTE INFLAMMATORY CHANGES IN SKIN AND LAMINAR TISSUE DURING THE ONSE
AMERICAN QUARTER HURSE ASSIN	20	47,979	OF ACUTE LAMINITIS
RIGGS, LAURA M			
AMERICAN QUARTER HORSE ASSN	60	47,979	ACUTE INFLAMMATORY CHANGES IN SKIN AND LAMINAR TISSUE DURING THE ONSE OF ACUTE LAMINITIS
ATHENS DIAGNOSTIC LAB			
BLAS-MACHADO, URIEL			
MERIAL	80	41,273	MERIAL STUDY 05-148: EVALUATION OF THE RESPONSE TO CHALLENGE WITH PORCI CIRCOVIRUS TYPE 2(PCV2) IN PCVS-SERONEGATIVE PIGLETS OBTAINED BY SEGREGATED EARLY WEANING(SEW)
BROWN, CATHY ANN			
UOFGA RESEARCH FOUNDATION INC	100	953	INVENTOR'S RESEARCH DISTRIBUTION PROGRAM
UOFGA RESEARCH FOUNDATION INC	100	313	INVENTOR'S RESEARCH DISTRIBUTION PROGRAM
VARIOUS-INCOME	100	0	DEPARTMENTS SHARE OF ROYALTY RECEIPTS
MILLER, DORIS MARIE			
GA DEPT OF AGRICULTURE	100	0	
GA DEPT OF AGRICULTURE	100		ATHENS/TIFTON PROGRAM INCOME ACCOUNT FOR 2008
US DEPARTMENT OF AGRICULTURE	100	86,472	BSE TESTING
US DEPARTMENT OF AGRICULTURE	100	,	BSE TESTING
US DEPARTMENT OF AGRICULTURE	100	18,984	BSE TESTING
US DEPARTMENT OF AGRICULTURE	100	,	BSE TESTING
US DEPARTMENT OF AGRICULTURE	100	23,316	BSE TESTING
US DEPARTMENT OF AGRICULTURE	50		NATIONAL ANIMAL HEALTH LABORATORY NETWORK:GA
US DEPARTMENT OF AGRICULTURE	100		BSE SURVEILLANCE - MAINTENANCE
US DEPARTMENT OF AGRICULTURE	100	,	BSE SURVEILLANCE - MAINTENANCE
US DEPARTMENT OF AGRICULTURE	100	19,262	BSE SURVEILLANCE - MAINTENANCE
SALIKI, JEREMIAH T	400		
AM ASSN OF VET LAB DIAGNOSTICN	100	93,750	EDITORIAL SUPPORT FOR THE JOURNAL OF VETERINARY DIAGNOSTIC INVESTIGATION
AM ASSN OF VET LAB DIAGNOSTICN	100	23,250	EDITORIAL SUPPORT FOR THE JOURNAL OF VETERINARY DIAGNOSTIC INVESTIGATION
MERIAL	80	85,160	CURRENT MOLECULAR EPIDEMIOLOGY OF CANINE PARVOVIRUS IN THE UNITED STATES
SANCHEZ, SUSAN			
MERIAL	20	85,160	CURRENT MOLECULAR EPIDEMIOLOGY OF CANINE PARVOVIRUS IN THE UNITED STATES
INFECTIOUS DISEASES			
DZIMIANSKI, MICHAEL T			
NATIONAL INSTITUTES OF HEALTH	10	434,988	FILARIASIS RESEARCH REAGENT RESOURCE CENTER
NATIONAL INSTITUTES OF HEALTH	30	448,242	FILARIASIS RESEARCH REAGENT RESOURCE CENTER
NATIONAL INSTITUTES OF HEALTH	15	144,361	FURNISH BRUGIA MALAYI ADULT WORMS AND/OR B. MALAYI INFECTIVE LARVAE
HODGE, THOMAS			
AVATAR BIOSCI INC	100	150,000	DETERMINATION OF MECHANISM OF ACITON FOR ADAM 10 AND ERK 1/2 PATHWAY I VIRAL PATHOGENESIS
HUDSON-ALPHA INST FOR BIOTECHN	100	287,500	IDENTIFICATION OF HOST GENES REQUIRED FOR VIRAL PATHOGENESIS
HONDALUS, MARY K			
HARVARD UNIVERSITY	100	10,353	NEEDLE FREE VACCINATION VIA NANOPARTICLE AEROSOLS
HARVARD UNIVERSITY	100	51,764	NEEDLE FREE VACCINATION VIA NANOPARTICLE AEROSOLS
			LIDLY FINGE OF THE OPPORTUNISTIC BUTTLE OF DISCOURTS FOR
NATIONAL INSTITUTES OF HEALTH	100	264,960	VIRULENCE OF THE OPPORTUNISTIC PATHOGEN RHODOCOCCIS EQUI

ge/Department/Investigator/Sponsor	% Credit OSP	Total Amount	Title
KAPLAN, RAY MATTHEW	40	44.405	DECLARATE VOE OF A NUMBER MANAGE DEGLOTANTE CASTER OF THE CONTROLLED IN
MORRIS ANIMAL FOUNDATION	40	44,495	PREVALENCE OF ANTHELMINTIC RESISTANT GASTROINTESTINAL NEMATODES IN CAMELIDS
NATIONAL INSTITUTES OF HEALTH	20	434 988	FILARIASIS RESEARCH REAGENT RESOURCE CENTER
NATIONAL INSTITUTES OF HEALTH	70		FILARIASIS RESEARCH REAGENT RESOURCE CENTER
NATIONAL INSTITUTES OF HEALTH	70		FURNISH BRUGIA MALAYI ADULT WORMS AND/OR B. MALAYI INFECTIVE LARVAE
UNIV OF ALABAMA AT BIRMINGHAM	100	20,000	TRANSFECTION AND PROMOTER ANALYSIS OF BRUGIA MALAYI (MODULAR SUBCONTRACTOR FOR UAB)
KARLS, RUSSELL KENNETH		40.000	
AMERICAN LUNG ASSOCIATION	50	,	TESTING A NOVEL TUBERCULOSIS MUCOSAL VACCINE
SE CENTER EMERGING BIO THREATS	50	24,970	ALPHA-CRYSTALLIN AS A MARKER OF MYCOBACTERIUM TUBERCULOSIS LATENCE
US DEPT OF HEALTH & HUMAN SVCS	50	31,574	ROLE OF MYCOBACTERIUM AVIUM SSP. PARATUBERCULOSIS (MAP) AS AN IMMUN MODULATOR IN THE DEVELOPMENT OF CHRONIC ENTEROPATHY
LAFONTAINE, ERIC R			
NATIONAL INSTITUTES OF HEALTH	100	288,068	IDENTIFICATION OF B. PSEUDOMALLEI AND B. MALLEI ADHESINS
NATIONAL INSTITUTES OF HEALTH	100	,	ADHERENCE MECHANISMS OF MORAXELLA CATARRHALIS
UOFGA RESEARCH FOUNDATION INC	100	. ,-	STARTUP FUNDS FOR ERIC LAFONTAINE
MCCALL, JOHN W	5 0	424.000	FILADIA DIG DEGEA DOM DE A GENTE DEGOLID CE GENTERE
NATIONAL INSTITUTES OF HEALTH	70	434,988	FILARIASIS RESEARCH REAGENT RESOURCE CENTER
MOORE, JULIE MARIELLE			
NATIONAL INSTITUTES OF HEALTH	95	286,206	IMMUNOPATHOGENESIS OF SEVERE MALARIA DURING PREGNANCY
QUINN, FREDERICK DAVID			
AMERICAN LUNG ASSOCIATION	50	40,000	TESTING A NOVEL TUBERCULOSIS MUCOSAL VACCINE
SE CENTER EMERGING BIO THREATS	50	,	ALPHA-CRYSTALLIN AS A MARKER OF MYCOBACTERIUM TUBERCULOSIS LATENC
	50	2.,,,,	
US DEPT OF HEALTH & HUMAN SVCS	50	31,574	ROLE OF MYCOBACTERIUM AVIUM SSP. PARATUBERCULOSIS (MAP) AS AN IMMUN MODULATOR IN THE DEVELOPMENT OF CHRONIC ENTEROPATHY
STALL ENECHT DAVID E			
STALLKNECHT, DAVID E MORRIS ANIMAL FOUNDATION	75	7 900	HPAI WILD BIRDS: POTENTIAL FOR A NEW WILDLIFE DISEASE OR DEAD END
MORRIS ANNIAL POUNDATION	73	7,500	THE ALCOHOLD DIRECT TO THE WILDER E DISEASE OR DEAD END
US DEPARTMENT OF AGRICULTURE	100	50,000	DETERMINE BASELINE RATE OF AVIAN PATHOGENS IN WILD BIRDS OF MIDWESTE AND SOUTHEASTERN U.S. FOR HOMELAND SECURITY SURVEILLANCE
SUPAKORNDEJ, PRASIT			
NATIONAL INSTITUTES OF HEALTH	15	144,361	FURNISH BRUGIA MALAYI ADULT WORMS AND/OR B. MALAYI INFECTIVE LARVAE
TOMPKINS, STEPHEN M			
ALNYLAM PHARMACEUTICALS	50	133,930	SIRNA INTERVENTION STRATEGIES FOR INFLUENZA INFECTION
CENTER FOR DISEASE CONTROL	10	663,801	AVIAN INFLUENZA VIRUSES IN THE ENVIRONMENT: WHAT IS THE PROBABILITY OF HUMAN CONTACT AND TRANSMISSION?
CENTER FOR DISEASE CONTROL	10	211,165	HUMAN CONTACT AND TRANSMISSION? AVIAN INFLUENZA VIRUSES IN THE ENVIRONMENT: WHAT IS THE PROBABILITY O HUMAN CONTACT AND TRANSMISSION
CREARE INC	50	54,325	IMPACTOR TESTING
EMORY UNIVERSITY	30	,	NIAID CENTERS OF EXCELLENCE FOR INFLUENZA RESEARCH AND SURVEILLANCE
MURPHY-BROWN LLC	33	186,038	VACCINATION AND THERAPEUTIC DRUG TREATMENT APPROACHES FOR PRRSV, S AND PCV2
NATIONAL INSTITUTES OF HEALTH	50	20,000	IMMUNOBIOLOGY OF INFLUENZA VIRUS: APPROACHES FOR AN EMERGING ZOONO DISEASE (CONFERENCE SUPPORT)
UOFGA RESEARCH FOUNDATION INC	100	37,500	UGARF FUNDS FOR STARTUP - MARK TOMPKINS
		15,000	CHADACTEDIZATION OF FELINE BAMBINE DECRONGER TO DECOMBINANT DNA MAC
WINN FELINE FOUNDATION	25	15,000	CHARACTERIZATION OF FELINE IMMUNE RESPONSES TO RECOMBINANT DNA VAC

TRIPP. RAIPH A AINYLAM PHARMACEUTICALS BEORY UNIVERSITY 30 L\$43.51 BRACTOR TISTING BEORY UNIVERSITY 30 L\$43.52 BRACTOR TISTING BRACTOR TISTING BRACTOR TISTING BRACTORY SYNCYTIAL VIRIS OF BOR PHRAY. SIV AND DEVY. ANDROY. ANTHONY INIBITION OF BESTRATIOORY SYNCYTIAL VIRIS OF FROTEIN ACTIVITY NATIONAL INSTITITIES OF HEALTH 40 20 20 ANTHONY INIBITION OF BESTRATIOORY SYNCYTIAL VIRIS OF FROTEIN ACTIVITY NATIONAL INSTITITIES OF HEALTH 40 21 22 23 23 24 ANTHONY INIBITION OF BESTRATIOORY SYNCYTIAL VIRIS OF FROTEIN ACTIVITY NATIONAL INSTITITIES OF HEALTH 40 20 20 20 MARKINGO OFF OF TOTAL TISTICAL SERVICATION AND THE APPROACHES FOR AN PABERGING FOONOTE DISSASS (COMPRISED SALE) ARCH POLINDATION 40 AR	College/Department/Investigator/Sponsor	% Credit OSP	Total Amount	Title
ALINYLAM PHARMACEUTICALS ALINYLAM PHARMACEUTICALS ALINYLAM PHARMACEUTICALS CREARE INC 50 5-43.29 IMPACTOR ESTINO CREARE INC 50 5-43.29 IMPACTOR ESTINO CREARE INC MURPHY-BROWN LLC 31 1886.00 VACCINATION AND DELIVERY STRATEGIES FOR ISY IN PECTION AND INCIDENT AND INCIDENT STRATEGIES FOR ISY IN PECTION AND INCIDENT STRATEGIES FOR ISY IN STRAIN STRATEGIES FOR ISY IN PECTION AND INCIDENT STRATEGIES FOR ISY IN STRAIN	One of management About	351	· mount	
ALINYLAM PHARMACEUTICALS CREARE INC SA 54.35 MARIPITA BROWN LC MARRIPL BROWN LC AND PACTOR TESTING AND CENTERS OF EXCELLENCE FOR INFLUENCE ARRESEARCH AND SURVEILLANCE MERPITA BROWN LLC AND AND PACTOR TESTING NATIONAL INSTITUTES OF HEALTH 100 208,590 ANTHORY INTERNATION OF RESPIRATION YS YNCYTLAL VIRLUS G PROTING ACTIVITY NATIONAL INSTITUTES OF HEALTH 100 208,590 ANTHORY INTERNATION OF RESPIRATION YS YNCYTLAL VIRLUS G PROTING ACTIVITY NATIONAL INSTITUTES OF HEALTH 101 202,000 AND STRUCTED RAMIN SHIPTON OF RESPIRATION YS YNCYTLAL VIRLUS G PROTING ACTIVITY NATIONAL INSTITUTES OF HEALTH 102 202,000 MARIPOSIC OF RESPIRATION YS YNCYTLAL VIRLUS G PROTING ACTIVITY NATIONAL INSTITUTES OF HEALTH 202,000 MARIPOSIC OF RESPIRATION YS YNCYTLAL VIRLUS G PROTING ACTIVITY NATIONAL PROTICAS ALENDAR MARIPOSIC OF THE STRUCK OF RESPIRATION YS YNCYTLAL VIRLUS G PROTING ACTIVITY NATIONAL PROTICAS ARCH POLDADATION 100 200,000 ARCH PUT MED TRACHING HOSPITAL ARCH POLDADATION 100 200,000 ARCH PUT MED TRACHING HOSPITAL MARIPOSICAL STRUCK OF ACTIVITY AND CLU OF VEH INTERNAL MED FIND 600 12,573 RELATIVE ADRENAL INSUFFICIENCY IN CRITICALLY ILL NEUNATAL POALS MORRIS ANIMAL FOUNDATION 500 204,000 EVALUATION OF A NEW ASSAY FOR THE DETECTION OF ENDOTONIN IN HORSES WITH COLE, BANA J US DEPARTMENT OF COMMERCE 51 221,601 USING CLIMATE AND WEATHER VARIABBILITY TO MODEL HUMAN OUTBREAKS OF SALVENER HE DETECTION OF ENDOTONIN IN HORSES WITH COLE, BANA J 400-00 OF VEH INTERNAL MED FIND 300 300 300 300 300 300 300 3				
CREARE INC IMORY LINIVERSITY 30 1, \$37,811 1, \$10,000 LEVELLE PICK TO RESTRING IMORY LINIVERSITY 1, \$10,000 LEVELLE PICK TOR INSTITUTES OF REALTH AND SUR VITIL LANCE MURPHY-RROWN LLC AND ROV2 NATIONAL AND THERAPOUTIC ORDG TREATMENT APPROACHES FOR PRESSY, SIV AND ROV2 NATIONAL INSTITUTES OF HEALTH 100 288,950 ANTIBODY INHIBITION OF RESPIRATIONRY SYNCYTIAL VIRUS G PROTEIN ACTIVITY NATIONAL INSTITUTES OF HEALTH 100 67,228 ANTIBODY INHIBITION OF RESPIRATIONRY SYNCYTIAL VIRUS G PROTEIN ACTIVITY NATIONAL INSTITUTES OF HEALTH 100 100 100 FOR PRESSY 100 100 FOR PRESSY 100 100 100 FOR PRESSY 100 100 100 100 100 100 100 100 100 10			,	
HARRY UNIVERSITY 30 L, \$87,811 MIAD CENTERS OF EXCEL PACE FOR INFLUENZA BESTARCH AND SURVIPLIA ANCE. MURPHY-BROWN ALC. 31 186,005 VACCINATION AND THEBERPULIC ORNO TREATMENT APPROACHES FOR PIECK, SIV AND FOVE. NATIONAL INSTITUTES OF HEALTH 100 26,890 ANTIBODY INHIBITION OF RESPIRATOORY SYNCYTIAL VIRUS OF PROTEIN ACTIVITY. NATIONAL INSTITUTES OF HEALTH 100 (7,228 ANTIBODY INHIBITION OF RESPIRATOORY SYNCYTIAL VIRUS OF PROTEIN ACTIVITY. NATIONAL INSTITUTES OF HEALTH 30 20,000 MIADSONIOLOGY OF INSLIENCE APPROACHES FOR AN EMERCING ZOONOTE DISEASE (CONFIDENCE SUPPORT) US DEFT OF ARMY LARGE ANMAL MEDICINE ALLEN IR, DOUCLAS ARCH POINDATION 100 6,000 LARGE ANMAL FUND ARCH POINDATION 100 100 100 MAIN ARCH POINDATION 100 LONG MAIL AND MAIN ARCH POINDATION 100 100,000 MAIL ANMAIN ARTHORY. BARTON, MICHELLE HENRY AM COL OF VET INTERNAL MED FIND 60 12,2573 RELATIVE ADBIENAL INSUFFICIENCY IN CRITICALLY BLL INEDINATAL FOALS MORRIS ANMAL FOUNDATION 50 4,000 EVALULATION OF A NEW ASSAY FOR THE DETECTION OF ENDOTOXIN IN HORSES WITH COLC. AND POALS WITH SUPPLICEMEN (PER LOWER) FOR DUSTIN BRYANT DAVIS) ROWEN, JOHN M ENDOWMENT 100 364,422 BRYON F SNYDER TR 4: COLE, DANA J US DEPARTMENT OF COMMERCE 53 224,645 USING CLIMATE AND WEATHER VARIABILITY TO MODEL HUMAN OUTBREAKS OF SAM MORBIL A AND CAMPPI ORACTER AND THEIR REVIRONMENTAL FROM THE PROVINCIAL PREVALENCE IN WATERSHILD HART, KELSEY A AM COL OF VET INTERNAL MED FIND 30 12,2573 RELATIVE ADRIBAL INSUFFICIENCY IN CRITICALLY BLL INFONATAL FOALS MOORE, JAMEN S ADENOSINE HERAFFETTICS, LLC 100 74,000 ANTI-INFLAMMATORY EFFECT OF ADENOSINE AZA RECEPTOR AGONISTS IN HORSES AND ADENOSINE HERAFFETTICS. LLC 100 74,000 ANTI-INFLAMMATORY EFFECT OF ADENOSINE AZA RECEPTOR AGONISTS IN HORSES AND ADENOSINE HERAFFETTICS. LLC 100 74,000 ANTI-INFLAMMATORY EFFECT OF ADENOSINE AZA RECEPTOR AGONISTS IN HORSES AND ADENOSINE HERAFFETTICS. LLC 100 74,000 ANTI-INFLAMMATORY EFFECT OF ADENOSINE AZA RECEPTOR AGONISTS IN HORSES AND ADENOSINE HERAFFETTICS. LLC 100 74,000 ANTI-INFLAMMATORY EFFECT OF	ALNYLAM PHARMACEUTICALS	100	74,641	SIRNA INTERVENTION AND DELIVERY STRATEGIES FOR RSV INFECTION
MURPHY-BROWN LIC 14 186.038 VACCINATION AND THERAPPLITE ORLIG TREATMENT APPROACHES FOR PRRSV, SIV AND RCV2 NATIONAL INSTITUTES OF HEALTH 100 28.6890 ANTHRODY INHIBITION OF RESPIRATOORY SYNCYTIAL VIRUS G PROTEIN ACTIVITY NATIONAL INSTITUTES OF HEALTH 100 67.228 ANTIBODY INHIBITION OF RESPIRATOORY SYNCYTIAL VIRUS G PROTEIN ACTIVITY NATIONAL INSTITUTES OF HEALTH 101 50.2000 BAMILRODIO ORY OF INTLINYA VIRUS APPROACHES FOR AN EMERGING 700NOTTE DISNASH (CONTRENAL SEPTIOLES APPROACHES FOR AN EMERGING 700NOTTE DISNASH (CONTRENAL SERVICE) NANOSTRUCTED RAMEN SENSORS FOR VIRUS DETECTIONS LARCH FORDMATION 100 1.000 SMALL ANMAL FUND ARCH FORDMATION 101 20,000 ARCH VIRUS DETECTIONS LARCE ANMAL FUND ARCH FORDMATION 101 10,000 VIT MID TRACHING ROSPITAL BARTON, MICHELLE HENRY AMOU, OF VEIT INTERNAL MED FIND MORRIS ANIMAL FOUNDATION 101 34,622 BRYON F SNYDER THE COLE, DANA J US DEPARTMENT OF COMMERCE 30 244,643 ENGLIFICATION OF A NINE ASSAY FOR THE DETECTION OF ENDOTOXININ DIORESS WITH COLE, DANA J US DEPARTMENT OF COMMERCE 31 24,645 ENGLIFICATION AND THERAPPLICAMIA (PELLOWSHIP FOR DUSTIN BRYANT DAVES) MOORE, JAMES N ADMONISH THERAPPLITICS, LLC 100 74,000 ANTIENDS AND EXPECTED OF ADENOSINE ADAR ECEPTOR AGONISTS IN HORSES NOTE: AND ADDRESS AND THE RENVERONMENTAL PROLESS NOTE: AND ADDRESS AND THE RENVERONMENTAL PROLESS WITH AMERICAN QUARTER HORSE ASSN 20 50,800 IN VITEO MORRIS AND EQUIDS SERSIS ADENOSINE THERAPPLITICS, LLC 100 74,000 ANTIENDELAMINATORY EFFECT OF ADENOSINE ADAR ECEPTOR AGONISTS IN HORSES ADENOSINE THERAPPLITICS, LLC 101 74,000 ANTIENDELAMINATORY EFFECT OF ADENOSINE ADAR ECEPTOR AGONISTS IN HORSES NOTED MORRIS ANIMAL FOUNDATION 20 29,15 A2A ADENOSINE RECEPTORS AND EQUIDS SERSIS 10 NITED MORRIS ANIMAL FOUNDATION 21 AND ADENOSINE THE REPORT OF PROTOXIN IN HORSES WITH COLLIC AND PROCESSES IN THE FABLY PATHOGRNISHS OF HEALTH 10 AND ADENOSINE THE REPORT OF PROTOXIN IN MORRIS SWITH EXPIREDITION OF PROTOXIN IN HORSES WITH COLLIC AND PROCESSES WITH FABLY PATHOGRNISHS OF LIFE AS SYN			,	
NATIONAL INSTITUTES OF HEALTH NATIONAL INSTITUTES OF HEALTH 100 26.8595 ANTIBODY INHIBITION OF RESPIRATOORY SYNCYTIAL VIRUS OF PROTEIN ACTIVITY NATIONAL INSTITUTES OF HEALTH 20 20.000 IMMUNOBIOLOGY OF INFLUENZA VIRUS APPROACHES FOR AN EMERGING ZOONOTIC DISEASE; COMPERENCE SUPPORT) UN DEPT OF ARMY 3 90.000 IMMUNOBIOLOGY OF INFLUENZA VIRUS APPROACHES FOR AN EMERGING ZOONOTIC DISEASE; COMPERENCE SUPPORT) UN DEPT OF ARMY 3 90.000 IMMUNOBIOLOGY OF INFLUENZA VIRUS APPROACHES FOR AN EMERGING ZOONOTIC DISEASE; COMPERENCE SUPPORT) UN DEPT OF ARMY 3 90.000 IMMUNOBIOLOGY OF INFLUENZA VIRUS APPROACHES FOR AN EMERGING ZOONOTIC DISEASE; COMPERENCE SUPPORT) LUS DEPT OF ARMY 3 90.000 IMMUNOBIOLOGY OF INFLUENZA VIRUS APPROACHES FOR AN EMERGING ZOONOTIC DISEASE; COMPERENCE SUPPORT) LUS DEPT OF ARMY 3 90.000 IMMUNOBIOLOGY OF INFLUENZA VIRUS APPROACHES FOR AN EMERGING ZOONOTIC DISEASE; COMPERENCE SUPPORT) 4 ANGERIS AND AN EMERCIAN AND AND AND AND AND AND AND AND AND A	EMORY UNIVERSITY	30	1,387,811	NIAID CENTERS OF EXCELLENCE FOR INFLUENZA RESEARCH AND SURVEILLANCE
NATIONAL INSTITUTES OF HEALTH 90 20,000 IMMUNOBIOLOGY OF INFLUENZA VIRUS. APPROACHES FOR AN EMERGING ZOONOTE DISINASE (CONTIERNES, SUPPORT) US DEPT OF ARMY 34 900,000 NANOSTRUCTED RAMEN SENSORS FOR VIRUS DETECTIONS LARGE ANIMAL MEDICINE ALLEN JR, DOUGLAS ARCH POLINDATION 100 6,000 LARGE ANIMAL FUND ARCH POLINDATION 100 100,000 NANOSTRUCTED RAMEN SENSORS FOR VIRUS DETECTIONS LARGE ANIMAL MEDICINE ALLEN JR, DOUGLAS ARCH POLINDATION 100 100,000 NALL VIRT MED TEACHING HOSPITAL. ARCH POLINDATION 100 100,000 VIRT MED TEACHING HOSPITAL. BARTON, MICHELLE HENRY AM COL. OF VIRT INTERNAL MED IND 50 4,000 EVALUATION OF A NEW ASSAY FOR THE DETECTION OF ENDOTOTION IN NIORSES WITH COLLC AND FOALS WITH SEPTICEMIA (FELLOWSHIP FOR DUSTIN BRYANT DAVIS) BOWEN, JOHN M ENDOWMENT 100 346,422 BRYON F SNYDER TR -E COLE, DANA J US DEPARTMENT OF COMMERCE 53 234,645 USING CLIMATE AND WEATHER VARIABILITY TO MODEL HUMAN OUTBREAKS OF SALMONELLA AND CAMPYLOB ACTER AND THEIR ENVIRONMENTAL FREVALENCE IN WATHERSHIP) MOORE, JAMES N ADENOSINE THERAFEUTICS, LLC ADENOSINE THERAFEUTICS	MURPHY-BROWN LLC	34	186,038	
NATIONAL INSTITUTES OF HEALTH 19 20.000 IMMUNOBIOLOGY OF INFLUENZA VIRUS. APPROACHES FOR AN EMERGING ZOONOTIC DISTANCE (CONTRIBUNCE SUPPORT) US DEPT OF ARMY 34 90.000 NANOSTRUCTED RAMEN SENSORS FOR VIRUS DETECTIONS LARGE ANIMAL MEDICINE ALLEN JR, DOUGLAS ARCH FOUNDATION 100 6.000 LARGE ANIMAL FUND ARCH FOUNDATION 100 100 100 MALL ARMAN EMERGING DOSPITAL ARCH FOUNDATION 100 100 MALL ARMAN AMEDICINE BARTON, MICHELLE HENRY AM COL OF VET INTERNAL MED DEAD MORRIS ANIMAL FOUNDATION 100 12,573 RELATIVE ADRIBAL INSUFFICIENCY IN CRITICALLY ILL INFONATAL FOALS BOWEN, JOHN M ENDOWMENT 100 346,422 BRYON F SNYDER TR -E COLE, DANA J US DEPARTMENT OF COMMERCE 33 234,645 USING CLIMATE AND WEATHER VARIABILITY TO MODEL HUMAN OUTBREAKS OF SALMONELLA AND CAMPYLOBACTER AND THEIR ENVIRONMENTAL PREVALENCE IN WATERSHIPD MOORE, JAMES N ADENOSINE THERAFEUTICS, LLC 100 74,000 ANTI-INFLAMMATORY EFFECT OF ADENOSINE AZA RECEPTOR AGONISTS IN HORSES AMERICAN QUARTER HOUSE ASSN 20 50,900 IN VITRO MODELS OF CELLULAR LAYER PROCESSES IN THE EARLY PATHOGENISM ON KNOWN AS ANABURIN IN MODULATING MONOCYTE AND NEUTROPHILL ACTIVATION IN MOORES, AND CAMPYLOGENS ON THE PARTY PATHOGENISM ON CONSTRUCTE AND COLLEGA PROPORTION IN MOORES WITH OLOGISM ON COMPANY AND RESERVED FOR AND NEUTROPHILL ACTIVATION IN MOORES SENSIS AMERICAN QUARTER HOUSE ASSN 20 50,900 IN VITRO MODELS OF CELLULAR LAYER PROCESSES IN THE EARLY PATHOGENISM ON KNOWN AS ANABURIN IN MODULATING MONOCYTE AND NEUTROPHILL ACTIVATION IN DOOS AND HORSES FARNAM COMPANIES INC 33 35,998 IN VITRO MODELS OF CELLULAR LAYER PROTECTION OF ENDITORNIN IN GORSES WITH COLL CAMP DOOS AND HORSES FOR THE ORDER OF THE ACTIVATION OF A NEW ASSAY FOR THE DETECTION OF ENDITORNIN IN GORSES WITH COLL CAMP DOOS AND HORSES EN VITRO MOORES AND ECUTE THE ACTIVITY OF N. BUTTERYL CLICCOS AMINE (GLORBO) KNOWN AS ANABURIN IN MODULATION OF A NEW ASSAY FOR THE DETECTION OF ENDOTORS IN HORSES WITH COLL CAMP DOOS AND HORSES EN VITRO MOORES AND THE ACTIVITY OF N. BUTTERYL CLICCOS AMINE (GLORBO) KNOWN AS ANABUR	NATIONAL INSTITUTES OF HEALTH	100	268,950	ANTIBODY INHIBITION OF RESPIRATOORY SYNCYTIAL VIRUS G PROTEIN ACTIVITY
LIS DEPT OF ARMY 34 900.000 NANOSTRUCTED RAMEN SENSORS FOR VIRUS DETECTIONS LARGE ANIMAL MEDICINE	NATIONAL INSTITUTES OF HEALTH	100	67,238	ANTIBODY INHIBITION OF RESPIRATOORY SYNCYTIAL VIRUS G PROTEIN ACTIVITY
ALLEN IR, DOUGLAS ARCH FOUNDATION 100 5,000 LARGE ANIMAL FUND ARCH FOUNDATION 100 20,000 ARCH VET MED TEACHING HOSPITAL ARCH FOUNDATION 100 1,500 SMALL ANIMAL MEDICINE BARTON, MICHELLE HENRY AM COL OF VET INTERNAL MED FIND 60 12,573 RELATIVE ADRENAL INSUFFICIENCY IN CRITICALLY ILL NEONATAL FOALS MORRIS ANIMAL FOUNDATION 50 4,000 EVALUATION OF A NEW ASSAY FOR THE DETECTION OF ENDOTOXIN IN HORSES WITH COLC AND FOALS WITH SEPTICEMIA (FELLOWSHIP FOR DUSTIN BRYANT DAVIS) BOWEN, JOHN M ENDOWMENT 100 346,422 BRYON F SNYDER TR -E COLE, DANA J US DEPARTMENT OF COMMERCE 53 234,645 USING CLIMATE AND WEATHER VARIABILITY TO MODEL HUMAN OUTBREAKS OF SALMONELLA AND CAMPYLOBACTER AND THEIR ENVIRONMENTAL PREVALENCE IN WATERSHED HART, KELSEY A AM COL OF VET INTERNAL MED FIND 30 12,573 RELATIVE ADRENAL INSUFFICIENCY IN CRITICALLY ILL NEONATAL FOALS MOORE, JAMES N ADENOSINE THERAPEUTICS, LLC 100 74,000 ANTI-INFLAMMATORY EFFECT OF ADENOSINE A2A RECEPTOR AGONISTS IN HORSES ADENOSINE THERAPEUTICS, LLC 100 29,356 A2A ADENOSINE RECEPTORS AND EQUINE SERSING AMERICAN QUARTER HORSE ASSN 20 50,899 IN YITRO MODELS OF CELLULAR LEVEL PROCESSES IN THE BEARLY PATHOGENESIS OF SALMONICAL MEDICAL MUSTURY OF NEUTYPYL GLUCOSAMINE (GLUNBU) KNOWN AS ANABITI IN MODULATION MONOCYTE AND NEUTROPHILL ACTIVATION ID DOGS AND HORSES GRAYSON-JOCKEY CLUB RSCH FINDIN 30 29,852 LEUKOCYTE AND VASCULAR FUNCTION IN ENDOTOXINI IN HORSES WITH COLL AND FOALS WITH SUPERCIPAL ON FINAL AND LAUNINITIES OF HEALTH 11 33,0440 ELLICIDATION OF A NEW ASSESSMENT OF THE DETECTION OF ENDOTOXIN IN HORSES WITH COLL AND FOALS WITH SUPPLICABLY OF REALTH AND ALMINITIES OF HEALTH UNIV OF KENTUCKY RESEARCH FON 10 18,000 EQUINE MICROORARY OF DEVEN HIS PROPOSONINI IN HORSES WITH COLL AND FOALS WITH SUPPLICATION IN HORSES WITH COLL AND FOALS WITH SUPPLICATION OF A NEW ASSESSMENT OF THE DETECTION OF ENDOTOXIN IN HORSES WITH COLL AND FOALS WITH SUPPLICAMINAL MICROVASCULAR BURNER OF A SALMANDAL BURNER OF A SALMANDAL BURNER OF A SALMANDAL BURNER OF A SALMANDAL BUR	NATIONAL INSTITUTES OF HEALTH	50	20,000	
ALLEN DR. DOUCLAS ARCH FOUNDATION 100 5.000 LARGE ANIMAL FUND ARCH FOUNDATION 100 20,000 ARCH VET MED TEACHING HOSPITAL ARCH FOUNDATION 100 10,0000 VET MED TEACHING HOSPITAL ARCH FOUNDATION 100 100,000 VET MED TEACHING HOSPITAL BARTON, MICHELLE HENRY AM COL OF VET INTERNAL MED FND 60 12,573 RELATIVE ADRENAL INSUFFICIENCY IN CRITICALLY ILL NEONATAL FOALS MORRIS ANIMAL FOUNDATION 50 4,000 EVALUATION OF A NEW ASSAY FOR THE DETECTION OF ENDOTOXIN IN HORSES WITH COLLC AND FOALS WITH SEPTICEMIA (FELLOWSHIP FOR DUSTIN BRY ANT DAVIS) BOWEN, JOHN M ENDOWMENT 100 346,422 BRYON F SNYDER TR -E COLE, DANA 1 US DEPARTMENT OF COMMERCE 53 234,645 USING CLIMATE AND WEATHER VARIABILITY TO MODEL HUMAN OUTBREAKS OF SALMONIELLA AND CAMPYLOBACTER AND THEIR ENVIRONMENTAL PREVALENCE IN WATERSHED HART, KELSEY A AM COL OF VET INTERNAL MED FND 30 12,573 RELATIVE ADRENAL INSUFFICIENCY IN CRITICALLY ILL NEONATAL FOALS MOORE, JAMES N ADROSINE THERAPEUTICS, LLC 100 74,000 ANTI-INFLAMMATORY EFFECT OF ADENOSINE AZA RECEPTOR AGONISTS IN HORSES ADENOSINE THERAPEUTICS, LLC 100 29,136 ADA ADENOSINE RECEPTORS AND FOUNDESSES IN THE BEARLY PATHOGENESIS OF BIACK WAILNIT INDUCED LAMINITIS FARNAM COMPANIES INC 33 53,096 IN VITRO MODELS OF CELLULAR LEVEL PROCESSES IN THE BEARLY PATHOGENESIS OF BIACK WAILNIT INDUCED LAMINITIS MORRIS ANIMAL FOUNDATION 30 29,852 LEUKOCYTE AND NASCALE FUNCTION IN ENDOTOXIM IN HORSES WITH COLL AND THE MARKED AND AND AND AND AND AND AND AND AND AN	US DEPT OF ARMY	34	900,000	NANOSTRUCTED RAMEN SENSORS FOR VIRUS DETECTIONS
ARCH FOUNDATION 100 20,000 ARCH VET MED TEACHING HOSPITAL ARCH FOUNDATION 100 10.0000 VET MED TEACHING HOSPITAL ARCH FOUNDATION 100 100,000 VET MED TEACHING HOSPITAL BARTON, MICHELLE HENRY AM COL OF VET INTERNAL MED FND 60 12,573 RELATIVE ADRENAL INSUFFICIENCY IN CRITICALLY ILL NEONATAL FOALS MORRIS ANIMAL FOUNDATION 50 4.000 EVALUATION OF A NEW ASSAY FOR THE DETECTION OF ENDOTOXINI IN HORSES WITH COLLC AND FOALS WITH SEPTICEMIA (FELLOWSHIP FOR DUSTIN ERYANT DAVIS) BOWEN, JOHN M ENDOWMENT 100 346.422 BRYON F SNYDER TR -E COLE, DANA J US DEPARTMENT OF COMMERCE 53 224.645 USING CLIMATE AND CAMPYLOBACTER AND THEIR ENVIRONMENTAL PREVALENCE IN WATERSHED HART, KELSEY A AM COL OF VET INTERNAL MED FND 30 12,573 RELATIVE ADRENAL INSUFFICIENCY IN CRITICALLY ILL NEONATAL FOALS MOORE, JAMES N ADENOSINE THERAPEUTICS, LLC 100 74,000 ANTI-INFLAMMATORY EFFECT OF ADENOSINE A2A RECEPTOR AGONISTS IN HORSES ASSINGED FOR AMERICAN QUARTER HORSE ASSIN 20 50,590 IN VITRO MODBELS OF CELLUL ARL LEVEL PROCESSES IN THE EARLY PATHOGENESIS OF BLACK WALLUL THOUGH LAMINITIS FARNAM COMPANIES INC 33 53,060 IN VITRO MODBELS OF CELLUL ARL LEVEL PROCESSES IN THE EARLY PATHOGENESIS OF BLACK WALLUL THOUGH LAMINITIS GRAYSON-JOCKEY CLUB RSCH FNDTIN 30 29,852 LEUKOCYTE AND NASCULAR FUNCTION IN ENDOTOXEMIA AND LAMINITIS MORRIS ANIMAL FOUNDATION 50 4.000 EVALUATION OF A NEW ASSAY FOR THE DETECTION OF ENDOTOXIN IN HORSES WITH COLLC AND FROAL WALLUL THOUGH AND MONOCYTE AND NEUTROPHILL ACTIVATION IN DOOLS AND HORSES UNTO COLL AND FIRST OF THE ACTIVATION OF A NEW ASSAY FOR THE DETECTION OF ENDOTOXIN IN HORSES WITH COLLC AND FOALS WITH SEPTICEMIA (FELLOWSHIP FOR DUSTIN BRYANT DAVIS) UNIVO OF KENTUCKY RESEARCH FON 100 18,000 EQUINE MICROARRAY DEVELOPMENT 100 EACH APPROACH 100 FARMS 5088989 9189400 US DEPARTMENT OF AGRICULTURE 22 23 424024 SIGNAL TRANSDICTION OF A PARMS 5088989 9189400	LARGE ANIMAL MEDICINE			
ARCH FOUNDATION 100 200.000 ARCH VET MED TEACHING HOSPITAL ARCH FOUNDATION 100 1500 SMALL ANIMAL MEDICINE UOFGA FOUNDATION 100 150000 VET MED TEACHING HOSPITAL BARTON, MICHELLE HENRY AM COL OF VET INTERNAL MED FND 60 12,573 RELATIVE ADRENAL INSUFFICIENCY IN CRITICALLY ILL NEONATAL FOALS MORRIS ANIMAL FOUNDATION 50 4,000 EVALUATION OF A NEW ASSAY FOR THE DETECTION OF ENDOTOXIN IN HORSES WITH COLIC AND FOALS WITH SEPTICEMIA (FELLOWSHIP FOR DUSTIN BRYANT DAVIS) BOWEN, JOHN M ENDOWMENT 100 346,422 BRYON F SNYDER TR -E COLE, DANA J US DEPARTMENT OF COMMERCE 53 234,645 USING CLIMATE AND WEATHER VARIABILITY TO MODEL HUMAN OUTBREAKS OF SALMONELLA AND CAMPYLOBACTER AND THEIR ENVIRONMENTAL PREVALENCE IN WATERSHED HART, KELSEY A AM COL OF VET INTERNAL MED FND 30 12,573 RELATIVE ADRENAL INSUFFICIENCY IN CRITICALLY ILL NEONATAL FOALS MOORE, JAMES N ADENOSINE THERAPEUTICS, LLC 100 74,000 ANTI-INFLAMMATORY EFFECT OF ADENOSINE A2A RECEPTOR AGONISTS IN HORSES. ADENOSINE THERAPEUTICS, LLC 100 29,136 A2A ADENOSINE RECEPTORS AND EQUINE SEPSIS AMERICAN QUARTER HORSE ASSN 20 50,890 IN WITRO MODELS OF CELLULAR LEVEL PROCESSES IN THE EARLY PATHOGENESIS OF BRACK WALNUT INDUCED LAMNITUS FARNAM COMPANIES INC 33 53,096 IN WITRO MODELS OF CELLULAR LEVEL PROCESSES IN THE EARLY PATHOGENESIS OF BRACK WALNUT INDUCED LAMNITUS GRAYSON-JOCKEY CLUB RSCH FNDTN 30 29,852 LEUKOCYTE AND VASCULAR FUNCTION IN ENDOTOXYMIN AND LAWRITTED APPROACH UNIV OF KENTUCKY RESEARCH FDN 100 18,000 EQUINE MICROPHILA CITIVATION IN DOCS AND HORSES WITH COLIC AND POALS WITH SEPTICEMIA (FELLOWSHIP FOR DUSTIN BRYANT DAVIS) UNTO YER KENTUCKY RESEARCH FDN 100 18,000 EQUINE MICROPHILA CITIVATION IN HORSES WITH COLIC AND POALS WITH SEPTICEMIA (FELLOWSHIP FOR DUSTIN BRYANT DAVIS) NATIONAL INSTITUTES OF HEALTH 11 330,440 ELICIDATING STRUCTURE-FUNCTION RELATIONSHIPS OF LIPID A:A SYNTHETIC APPROACH UNIV OF KENTUCKY RESEARCH FDN 100 1800 EQUINE MICROPARTS UNDERLYING LAMINAR MICROVASCULAR	ALLEN JR, DOUGLAS			
ARCH FOUNDATION 100 1.500 SMALL ANIMAL MEDICINE UOFGA FOUNDATION 100 100.000 VET MED TEACHING HOSPITAL BARTON, MICHELLE HENRY AM COL OF VET INTERNAL MED FND 60 12,573 RELATIVE ADRENAL INSUFFICIENCY IN CRITICALLY ILL NEONATAL FOALS MORRIS ANIMAL FOUNDATION 50 4.000 EVALUATION OF A NEW ASSAY FOR THE DETECTION OF ENDOTOXIN IN HORSES WITH COLIC AND FOALS WITH SEPTICEMIA (FELLOWSHIP FOR DUSTIN BRYANT DAVIS) BOWEN, JOHN M ENDOWMENT 100 346.422 BRYON F SNYDER TR -E COLE, DANA J US DEPARTMENT OF COMMERCE 53 234.645 USING CLIMATE AND WEATHER VARIABILITY TO MODEL HUMAN OUTBREAKS OF SALMONELLA AND CAMPYLOB ACTER AND THEIR ENVIRONMENTAL PREVALENCE IN WATERSHED HART, KELSEY A AM COL OF VET INTERNAL MED FND 30 12.573 RELATIVE ADRENAL INSUFFICIENCY IN CRITICALLY ILL NEONATAL FOALS MOORE, JAMES N ADENOSINE THERAPEUTICS, LLC 100 74.000 ANTI-INFLAMMATORY EFFECT OF ADENOSINE A2A RECEPTOR AGONISTS IN HORSES ADENOSINE THERAPEUTICS, LLC 100 29.136 A2A ADENOSINE RECEPTORS AND EQUINE SEPSIS AMERICAN QUARTER HORSE ASSN 20 SUBJECT OF CILLULAR LEVEL PROCESSES IN THE EARLY PATHOGENESIS OF BELACK WALN'TI INJUCED LAMINITY OF NEUTRYPYL GLUCOS AMINE (GLORBU) KNOWN AS ANABUTION DO AND ASSESSMENT OF THE ACTIVITY OF NEUTRYPYL GLUCOS AMINE (GLORBU) KNOWN AS ANABUTIN MODELLA TIME MOONCYTE AND SETTION HORSES WITH COLIC AND FOALS WITH SEPTICEMIA (FELLOWSHIP FOR DUSTIN BRYANT DAVIS) NATIONAL INSTITUTES OF HEALTH 11 330.40 ELUCIDATING STRUCTURE-FUNCTION RELATIONSHIPS OF LIPID A:A SYNTHETIC APPROACH UNIV OF KENTUCKY RESEARCH FDN 100 18000 EQUINE MICROGARRAY DEVELOPMENT UOFGA FOUNDATION HIGHOST HAVEN UNDERLY ING LAMINAR MICROVASCULAR	ARCH FOUNDATION	100	6,000	LARGE ANIMAL FUND
BARTON, MICHELLE HENRY AM COL OF VET INTERNAL MED FND 60 12.573 RELATIVE ADRENAL INSUFFICIENCY IN CRITICALLY ILL NEONATAL FOALS MORRIS ANIMAL FOUNDATION 50 4.000 EVALUATION OF A NEW ASSAY FOR THE DETECTION OF ENDOTOXIN IN HORSES WITH COLIC AND FOALS WITH SEPTICEMIA (FELLOWSHIP FOR DUSTIN BRYANT DAVIS) BOWEN, JOHN M ENDOWMENT 100 346.422 BRYON F SNYDER TR -E COLE, DANA J US DEPARTMENT OF COMMERCE 53 234.645 USING CLIMATE AND WEATHER VARIABILITY TO MODEL HUMAN OUTBREAKS OF SALMONELLA AND CAMPYLOBACTER AND THEIR ENVIRONMENTAL PREVALENCE IN WATERSHED HART, KELSEY A AM COL OF VET INTERNAL MED FND 30 12.573 RELATIVE ADRENAL INSUFFICIENCY IN CRITICALLY ILL NEONATAL FOALS MOORE, JAMES N ADENOSINE THERAPEUTICS, LLC 100 29.136 AMERICAN QUARTER HORSE ASSN 20 9.0890 N WITKO MODELS OF CELLULAR LEVEL PROCESSES IN THE EARLY PATHIOGENESIS OF BLACK WALNUT INDUCED LAMINITIS FARNAM COMPANIES INC 33 52.096 FARNAM COMPANIES INC 34 FARNAM COMPANIES INC 35 FARNAM COMPANIES INC 36 FARNAM COMPANIES INC 37 FARNAM COMPANIES INC 38 FARNAM COMPANIES INC 39 FARNAM COMPANIES INC 31 FARNAM COMPANIES INC 31 FARNAM COMPANIES INC 32 FARNAM COMPANIES INC 33 FARNAM COMPANIES INC 34 FARNAM COMPANIES INC 35 FARNAM COMPANIES INC 36 FARNAM COMPANIES INC 37 FARNAM COMPANIES INC 38 FARNAM COMPANIES INC 39 FARNAM COMPANIES INC 30 FARNAM COMPANIES INC 31 FARNAM COMPANIES INC 32 FARNAM COMPANIES INC 33 FARNAM COMPANIES INC 34 FARNAM COMPANIES INC 35 FARNAM COMPANIES INC 36 FARNAM COMPANIES INC 37 FARNAM COMPANIES INC 38 FARNAM COMPANIES INC 39 FARNAM COMPANIES INC 30 FARNAM COMPANIES INC 31 FARNAM COMPANIES INC 32 FARNAM COMPANIES INC 33 FARNAM COMPANIES INC 34 FARNAM COMPANIES INC 35 FARNAM COMPANIES INC 36 FARNAM COMPANIES INC 37 FARNAM COMPANIES INC 38 FARNAM COMPA	ARCH FOUNDATION	100	200,000	ARCH VET MED TEACHING HOSPITAL
BARTON, MICHELLE HENRY AM COL OF VET INTERNAL MED FND 60 12,573 RELATIVE ADRENAL INSUFFICIENCY IN CRITICALLY ILL NEONATAL FOALS MORRIS ANIMAL FOUNDATION 50 4,000 EVALUATION OF A NEW ASSAY FOR THE DETECTION OF ENDOTOXIN IN HORSES WITH COLIC AND FOALS WITH SEPTICEMIA (FELLOWSHIP FOR DUSTIN BRYANT DAVIS) BOWEN, JOHN M ENDOWMENT 100 346,422 BRYON F SNYDER TR -E COLE, DANA J US DEPARTMENT OF COMMERCE 53 224,645 USING CLIMATE AND WEATHER VARIABILITY TO MODEL HUMAN OUTBREAKS OF SALMONELLA AND CAMPYLOBACTER AND THEIR ENVIRONMENTAL PREVALENCE IN WATERSHED HART, KELSEY A AM COL OF VET INTERNAL MED FND 30 12,573 RELATIVE ADRENAL INSUFFICIENCY IN CRITICALLY ILL NEONATAL FOALS MOORE, JAMES N ADENOSINE THERAFEUTICS, LLC 100 74,000 ANTI-INFLAMMATORY EFFECT OF ADENOSINE A2A RECEPTOR AGONISTS IN HORSES ADENOSINE THERAFEUTICS, LLC 100 29,136 AMERICAN QUARTER HORSE ASSN 20 50,890 IN VITRO MODELS OF CELLULAR LEVEL PROCESSES IN THE EARLY PATHOGENESIS OF BACK WALNUT INDUCED LAMBINITS FARNAM COMPANIES INC 33 53,066 IN VITRO MODELS OF CELLULAR LEVEL PROCESSES IN THE EARLY PATHOGENESIS OF IN VITRO MOSSES GRAYSON-JOCKEY CLUB RSCH FNDTN 30 29,852 ELEMOCYTE AND VASCULAR FUNCTION IN ENDOTOXEMIA AND LAMINITIS MORRIS ANIMAL FOUNDATION 50 4,000 EVALUATION OF A NEW ASSAY FOR THE DETECTION OF ENDOTOXIN IN HORSES WITH COLLC AND FOALS WITH SEPTICEMIA (FELLOWSHIP FOR DUSTIN BRYANT DAVIS) NATIONAL INSTITUTES OF HEALTH 11 330,440 EULIDATING STRUCTURE-FUNCTION RELATIONSHIPS OF LIPID A:A SYNTHETIC APPROACH UNIV OF KENTUCKY RESEARCH FON 100 10 SDEPARTMENT OF AGRICULTURE 23 240,240 SIGNAL TRANSDUCTION PATHWAYS UNDERLYING LAMINAR MICROVASCULAR	ARCH FOUNDATION	100	1,500	SMALL ANIMAL MEDICINE
AM COL OF VET INTERNAL MED FND 60 12,573 RELATIVE ADRENAL INSUFFICIENCY IN CRITICALLY ILL NEONATAL FOALS MORRIS ANIMAL FOUNDATION 50 4,000 EVALUATION OF A NEW ASSAY FOR THE DETECTION OF ENDOTOXIN IN HORSES WITH COLIC AND FOALS WITH SEPTICEMIA (FELLOWSHIP FOR DUSTIN BRYANT DAVIS) BOWEN, JOHN M ENDOWMENT 100 346,422 BRYON F SNYDER TR -E COLE, DANA J US DEPARTMENT OF COMMERCE 53 234,645 USING CLIMATE AND WEATHER VARIABILITY TO MODEL HUMAN OUTBREAKS OF SALMONELLA AND CAMPYLOBACTER AND THEIR ENVIRONMENTAL PREVALENCE IN WATERSHED HART, KELSEY A AM COL OF VET INTERNAL MED FND 30 12,573 RELATIVE ADRENAL INSUFFICIENCY IN CRITICALLY ILL NEONATAL FOALS MOORE, JAMES N ADENOSINE THERAPEUTICS, LLC 100 74,000 ANTI-INFLAMMATORY EFFECT OF ADENOSINE AZA RECEPTOR AGONISTS IN HORSES ADENOSINE THERAPEUTICS, LLC 100 29,136 A2A ADENOSINE RECEPTORS AND EQUINE SEPSIS AMERICAN QUARTER HORSE ASSN 20 50,890 IN VITRO MODELS OF CELLULAR LEVEL PROCESSES IN THE EARLY PATHOGENESIS OF BLACK WALNUT INDUCED LAMINITIS FARNAM COMPANIES INC 33 50,996 IN VITRO MODELS OF CELLULAR LEVEL PROCESSES IN THE EARLY PATHOGENESIS OF BLACK WALNUT INDUCED LAMINITIS GRAYSON-JOCKEY CLUB RSCH FNDTN 30 29,852 LEUKOCYTE AND VASCULAR FUNCTION IN ENDOTOXEMIA AND LAMINITIS MORRIS ANIMAL FOUNDATION 50 4,000 EVALUATION OF A NEW ASSAY FOR THE DETECTION OF ENDOTOXIN IN HORSES WITH COLIC AND FOALS WITH SEPTICEMIA (FELLOWSHIP FOR DUSTIN BRY ANT DAVIS) NATIONAL INSTITUTES OF HEALTH 11 33,0440 ELUCIDATING STRUCTURE-FUNCTION RELATIONSHIPS OF LIPID A:A SYNTHETIC APPROACH UNIVO OF KENTUCKY RESEARCH FDN 100 15,0000 EQUINE MICROARRAY DEVELOPMENT 100FA FOUNDATION 100 15,0000 EQUIND MICROARRAY DEVELOPMENT 100FA FOUNDATION 100 15,0000 EQUIND MICROARRAY DEVELOPMENT 100FA FOUNDATION 100 15,0000 EQUIND MICROARRAY DEVELOPMENT 100FA FOUNDATION UNDERSENCED 100FA FOUNDATION WITHER ON THE PROTOCTION PATHY THEY PROTOCH AND NEW ASSORMAND SORSAND	UOFGA FOUNDATION	100	100,000	VET MED TEACHING HOSPITAL
MORRIS ANIMAL FOUNDATION 50 4,000 EVALUATION OF A NEW ASSAY FOR THE DETECTION OF ENDOTOXIN IN HORSES WITH COLIC AND FOALS WITH SEPTICEMIA (FELLOWSHIP FOR DUSTIN BRYANT DAVIS) BOWEN, JOHN M ENDOWMENT 100 346,422 BRYON F SNYDER TR -E COLE, DANA J US DEPARTMENT OF COMMERCE 53 234,645 USING CLIMATE AND WEATHER VARIABILITY TO MODEL HUMAN OUTBREAKS OF SALMONELLA AND CAMPYLOBACTER AND THEIR ENVIRONMENTAL PREVALENCE IN WATERSHED HART, KELSEY A AM COL OF VET INTERNAL MED FIND 30 12,573 RELATIVE ADRENAL INSUFFICIENCY IN CRITICALLY ILL NEONATAL FOALS MOORE, JAMES N ADENOSINE THERAPEUTICS, LLC 100 74,000 ANTI-INFLAMMATORY EFFECT OF ADENOSINE AZA RECEPTOR AGONISTS IN HORSES ADENOSINE THERAPEUTICS, LLC 100 29,136 AZA ADENOSINE RECEPTORS AND EQUINE SEPSIS IN THE EARLY PATHOGENESIS OF BLACK WALNUT INDUCED LAMINITIS FARNAM COMPANIES INC 33 53,06 IN VITRO MODELS OF CELLULAR LEVEL PROCESSES IN THE EARLY PATHOGENESIS OF BLACK WALNUT INDUCED LAMINITIS GRAYSON-JOCKEY CLUB RSCH FINDTN 30 29,852 LEUKOCYTE AND VASCULAR FUNCTION IN ENDOTOXEMIA AND LAMINITIS MORRIS ANIMAL FOUNDATION 50 4,000 EVALUATION OF A NEW ASSAY FOR THE DETECTION OF ENDOTOXIN IN HORSES WITH COLIC AND FOALS WITH SEPTICEMIA (FELLOWSHIP FOR DUSTIN BRYANT DAVIS) NATIONAL INSTITUTES OF HEALTH 11 33,0440 ELUCIDATING STRUCTURE-FUNCTION RELATIONSHIPS OF LIPID A:A SYNTHETIC APPROACH UNIV OF KENTUCKY RESEARCH FON 100 18,000 EQUINE MICROARRAY DEVELOPMENT UNFOA FOUNDATION 100 150,000 EQUINE MICROARRAY DEVELOPMENT UNFOA FOUNDATION ELAMINAR MICROVASCULAR	•			
BOWEN, JOHN M ENDOWMENT 100 346,422 BRYON F SNYDER TR -E COLE, DANA J US DEPARTMENT OF COMMERCE 53 234,645 USING CLIMATE AND WEATHER VARIABILITY TO MODEL HUMAN OUTBREAKS OF SALMONELLA AND CAMPYLOBACTER AND THEIR ENVIRONMENTAL PREVALENCE IN WATERSHED HART, KELSEY A AM COL OF VET INTERNAL MED FND 30 12,573 RELATIVE ADRENAL INSUFFICIENCY IN CRITICALLY ILL NEONATAL FOALS MOORE, JAMES N ADENOSINE THERAPEUTICS, LLC 100 74,000 ANTI-INFLAMMATORY EFFECT OF ADENOSINE A2A RECEPTOR AGONISTS IN HORSES ADENOSINE THERAPEUTICS, LLC 100 29,136 A2A ADENOSINE RECEPTORS AND EQUINE SEPSIS AMERICAN QUARTER HORSE ASSN 20 50,890 IN VITRO MODELS OF CELLULAR LEVEL PROCESSES IN THE EARLY PATHOGENESIS OF BLACK WALNUT INDUCED AUMINITIS FARNAM COMPANIES INC 33 53,096 IN VITRO ASSESSMENT OF THE ACTIVITY OF N-BUTYRYL GLUCOSAMINE (GLCNBU) KNOWN AS ANABUTM IN MODULATING MONOCYTE AND NEUTROPHIL ACTIVATION I DOGS AND HORSES OF A SANABUTM IN MODULATION OF THE ACTIVITY OF N-BUTYRYL GLUCOSAMINE (GLCNBU) KNOWN AS ANABUTM IN THE DETECTION OF ENDOTOXIN IN HORSES WITH COLIC AND FOALS WITH SEPTICEMIA (FELLOWSHIP FOR DUSTIN BRYANT DAVIS) NATIONAL INSTITUTES OF HEALTH 11 330,440 ELUCIDATING STRUCTURE-FUNCTION RELATIONSHIPS OF LIPID A:A SYNTHETIC APPROACH UNIV OF KENTUCKY RESEARCH FON 100 18,000 EQUINE MICROARRAY DEVELOPMENT UOFGA FOUNDATION 100 18,000 EQUINE MICROARRAY DEVELOPMENT UOFGA FOUNDATION 100 150,000 UGA FOUNDATION WHITEFOX FARMS 5088940 9189400 US DEPARTMENT OF AGRICULTURE 25 324,024 SIGNAL TRANSDUCTION PATHWAYS UNDERLYING LAMINAR MICROVASCULAR	AM COL OF VET INTERNAL MED FND	60	12,573	RELATIVE ADRENAL INSUFFICIENCY IN CRITICALLY ILL NEONATAL FOALS
ENDOWMENT 100 346,422 BRYON F SNYDER TR -E COLE, DANA J US DEPARTMENT OF COMMERCE 53 234,645 USING CLIMATE AND WEATHER VARIABILITY TO MODEL HUMAN OUTBREAKS OF SALMONELLA AND CAMPYLOBACTER AND THEIR ENVIRONMENTAL PREVALENCE IN WATERSHED HART, KELSEY A AM COL OF VET INTERNAL MED FND 30 12,573 RELATIVE ADRENAL INSUFFICIENCY IN CRITICALLY ILL NEONATAL FOALS MOORE, JAMES N ADENOSINE THERAPEUTICS, LLC 100 74,000 ANTI-INFLAMMATORY EFFECT OF ADENOSINE A2A RECEPTOR AGONISTS IN HORSES ADENOSINE THERAPEUTICS, LLC 100 29,136 A2A ADENOSINE RECEPTORS AND EQUINE SEPSIS AMERICAN QUARTER HORSE ASSN 20 50,890 IN VITRO MODELS OF CELLULAR LEVEL PROCESSES IN THE EARLY PATHOGENESIS OF BLACK WALMUT INDUCED LAMINITIS FARNAM COMPANIES INC 33 53,096 IN VITRO MODELS OF CELLULAR LEVEL PROCESSES IN THE EARLY PATHOGENESIS OF KNOWN AS ANABUTM IN MODULATING MONOCYTE AND NEUTROPHIL ACTIVATION I DOGS AND HORSES GRAYSON-JOCKEY CLUB RSCH FNDTN 30 29,852 LEUKOCYTE AND VASCULAR FUNCTION IN ENDOTOXEMIA AND LAMINITIS MORRIS ANIMAL FOUNDATION 50 4,000 EVALUATION OF A NEW ASSAY FOR THE DETECTION OF ENDOTOXIN IN HORSES WITH COLIC AND FOALS WITH SEPTICEMIA (FELLOWSHIP FOR DUSTIN BRYANT DAVIS) NATIONAL INSTITUTES OF HEALTH 11 330,440 ELUCIDATING STRUCTURE-FUNCTION RELATIONSHIPS OF LIPID A:A SYNTHETIC APPROACH UNIV OF KENTUCKY RESEARCH FDN 100 18,000 EQUINE MICROARRAY DEVELOPMENT UOFGA FOUNDATION 100 150,000 UGA FOUNDATION WHITEFOX FARMS 50R8940 9189400 US DEPARTMENT OF AGRICULTURE 25 324,024 SIGNAL TRANSDUCTION PATHWAYS UNDERLYING LAMINAR MICROVASCULAR	MORRIS ANIMAL FOUNDATION	50	4,000	
COLE, DANA J US DEPARTMENT OF COMMERCE 53 234,645 USING CLIMATE AND WEATHER VARIABILITY TO MODEL HUMAN OUTBREAKS OF SALMONELLA AND CAMPYLOBACTER AND THEIR ENVIRONMENTAL PREVALENCE IN WATERSHED HART, KELSEY A AM COL OF VET INTERNAL MED FND 30 12,573 RELATIVE ADRENAL INSUFFICIENCY IN CRITICALLY ILL NEONATAL FOALS MOORE, JAMES N ADENOSINE THERAPEUTICS, LLC 100 74,000 ANTI-INFLAMMATORY EFFECT OF ADENOSINE A2A RECEPTOR AGONISTS IN HORSES ADENOSINE THERAPEUTICS, LLC 100 29,136 A2A ADENOSINE RECEPTORS AND EQUINE SEPSIS AMERICAN QUARTER HORSE ASSN 20 50,890 BLACK WALNUT INDUCED LAMINITIS FARNAM COMPANIES INC 31 32 33 53,096 IN VITRO MODELS OF CELLULAR LEVEL PROCESSES IN THE EARLY PATHOGENESIS OF BLACK WALNUT INDUCED LAMINITIS GRAYSON-JOCKEY CLUB RSCH FNDTN 30 29,852 LEUKOCYTE AND VASCULAR FUNCTION IN ENDOTOXEMIA AND LAMINITIS MORRIS ANIMAL FOUNDATION 50 4,000 EVALUATION OF A NEW ASSAY FOR THE DETECTION OF ENDOTOXIN IN HORSES WITH COLIC AND FOALS WITH SEPTICEMIA (FELLOWSHIP FOR DUSTIN BRYANT DAVIS) NATIONAL INSTITUTES OF HEALTH 11 330,440 EVALUATION OF A NEW ASSAY FOR THE DETECTION OF ENDOTOXIN IN HORSES WITH COLIC AND FOALS WITH SEPTICEMIA (FELLOWSHIP FOR DUSTIN BRYANT DAVIS) NATIONAL INSTITUTES OF HEALTH 11 330,440 EVALUATION OF A NEW ASSAY FOR THE DETECTION OF ENDOTOXIN IN HORSES WITH COLIC AND FOALS WITH SEPTICEMIA (FELLOWSHIP FOR DUSTIN BRYANT DAVIS) NATIONAL INSTITUTES OF HEALTH 11 330,440 EVALUATION OF A PRINCETURE FUNCTION RELATIONSHIPS OF LIPID A:A SYNTHETIC APPROACH UNIV OF KENTUCKY RESEARCH FDN 100 100 100 100 100 100 100 1	BOWEN, JOHN M			
US DEPARTMENT OF COMMERCE 53 234,645 USING CLIMATE AND WEATHER VARIABILITY TO MODEL HUMAN OUTBREAKS OF SALMONELLA AND CAMPYLOBACTER AND THEIR ENVIRONMENTAL PREVALENCE IN WATERSHED HART, KELSEY A AM COL OF VET INTERNAL MED FND 30 12,573 RELATIVE ADRENAL INSUFFICIENCY IN CRITICALLY ILL NEONATAL FOALS MOORE, JAMES N ADENOSINE THERAPEUTICS, LLC 100 74,000 ANTI-INFLAMMATORY EFFECT OF ADENOSINE A2A RECEPTOR AGONISTS IN HORSES ADENOSINE THERAPEUTICS, LLC 100 29,136 A2A ADENOSINE RECEPTORS AND EQUINE SEPSIS AMERICAN QUARTER HORSE ASSN 20 50,890 IN VITRO MODELS OF CELLULAR LEVEL PROCESSES IN THE EARLY PATHOGENESIS OF BLACK WALNUT INDUCED LAMINITIS FARNAM COMPANIES INC 33 53,096 IN VITRO ASSESSMENT OF THE ACTIVITY OF N-BUTYRYL GLUCOSAMINE (GLCNBU) KNOWN AS ANABUTM IN MODULATING MONOCYTE AND NEUTROPHIL ACTIVATION I DOGS AND HORSES GRAYSON-JOCKEY CLUB RSCH FNDTN 30 29,852 LEUKOCYTE AND VASCULAR FUNCTION IN ENDOTOXEMIA AND LAMINITIS MORRIS ANIMAL FOUNDATION 50 4,000 EVALUATION OF A NEW ASSAY FOR THE DETECTION OF ENDOTOXIN IN HORSES WITT COLIC AND FOALS WITH SEPTICEMIA (FELLOWSHIP FOR DUSTIN BRYANT DAVIS) NATIONAL INSTITUTES OF HEALTH 11 330,440 ELUCIDATING STRUCTURE-FUNCTION RELATIONSHIPS OF LIPID A:A SYNTHETIC APPROACH UNIV OF KENTUCKY RESEARCH FDN 100 18,000 100 GLOF FOUNDATION WHITEFOX FARMS 50R8940 9189400 US DEPARTMENT OF AGRICULTURE 25 324,024 SIGNAL TRANSDUCTION PATHWAYS UNDERLYING LAMINAR MICROVASCULAR	ENDOWMENT	100	346,422	BRYON F SNYDER TR -E
HART, KELSEY A AM COL OF VET INTERNAL MED FND 30 12,573 RELATIVE ADRENAL INSUFFICIENCY IN CRITICALLY ILL NEONATAL FOALS MOORE, JAMES N ADENOSINE THERAPEUTICS, LLC 100 74,000 ANTI-INFLAMMATORY EFFECT OF ADENOSINE A2A RECEPTOR AGONISTS IN HORSES ADENOSINE THERAPEUTICS, LLC 100 29,136 A2A ADENOSINE RECEPTORS AND EQUINE SEPSIS AMERICAN QUARTER HORSE ASSN 20 50,890 IN VITRO MODELS OF CELLULAR LEVEL PROCESSES IN THE EARLY PATHOGENESIS OF BLACK WALLIAMINITIS FARNAM COMPANIES INC 33 53,096 IN VITRO ASSESSMENT OF THE ACTIVITY OF N-BUTTYRYL GLUCOSAMINE (GLUCOSAMINE (GLUCOSAMINE) AND ANABUTM IN MODULATING MONOCYTE AND NEUTROPHIL ACTIVATION I DOGS AND HORSES GRAYSON-JOCKEY CLUB RSCH FNDTN 30 29,852 LEUKOCYTE AND VASCULAR FUNCTION IN ENDOTOXEMIA AND LAMINITIS MORRIS ANIMAL FOUNDATION 50 4,000 EVALUATION OF A NEW ASSAY FOR THE DETECTION OF ENDOTOXIN IN HORSES WITH COLIC AND FOALS WITH SEPTICEMIA (FELLOWSHIP FOR DUSTIN BRYANT DAVIS) NATIONAL INSTITUTES OF HEALTH 11 330,440 ELUCIDATING STRUCTURE-FUNCTION RELATIONSHIPS OF LIPID A:A SYNTHETIC APPROACH UNIV OF KENTUCKY RESEARCH FDN 100 100 18,000 EQUINE MICROARRAY DEVELOPMENT UOFGA FOUNDATION 101 102 103 FOUNDATION WHITEFOX FARMS 50R8940 9189400 US DEPARTMENT OF AGRICULTURE 25 324,024 SIGNAL TRANSDUCTION PATHWAYS UNDERLYING LAMINAR MICROVASCULAR	COLE, DANA J			
MOORE, JAMES N ADENOSINE THERAPEUTICS, LLC 100 74,000 ANTI-INFLAMMATORY EFFECT OF ADENOSINE A2A RECEPTOR AGONISTS IN HORSES ADENOSINE THERAPEUTICS, LLC 100 29,136 A2A ADENOSINE RECEPTORS AND EQUINE SEPSIS AMERICAN QUARTER HORSE ASSN 20 50,890 IN VITRO MODELS OF CELLULAR LEVEL PROCESSES IN THE EARLY PATHOGENESIS OF BLACK WALNUT INDUCED LAMINITIS FARNAM COMPANIES INC 33 53,096 IN VITRO ASSESSMENT OF THE ACTIVITY OF N-BUTYRYL GLUCOSAMINE (GLCNBU) KNOWN AS ANABUTM IN MODULATING MONOCYTE AND NEUTROPHIL ACTIVATION I DOGS AND HORSES GRAYSON-JOCKEY CLUB RSCH FNDTN 30 29,852 LEUKOCYTE AND VASCULAR FUNCTION IN ENDOTOXEMIA AND LAMINITIS MORRIS ANIMAL FOUNDATION 50 4,000 EVALUATION OF A NEW ASSAY FOR THE DETECTION OF ENDOTOXIN IN HORSES WITH COLIC AND FOALS WITH SEPTICEMIA (FELLOWSHIP FOR DUSTIN BRYANT DAVIS) NATIONAL INSTITUTES OF HEALTH 11 330,440 ELUCIDATING STRUCTURE-FUNCTION RELATIONSHIPS OF LIPID A:A SYNTHETIC APPROACH UNIV OF KENTUCKY RESEARCH FDN 100 18,000 EQUINE MICROARRAY DEVELOPMENT UOFGA FOUNDATION 100 150,000 UGA FOUNDATION WHITEFOX FARMS 5078940 9189400 US DEPARTMENT OF AGRICULTURE 25 324,024 SIGNAL TRANSDUCTION PATHWAYS UNDERLYING LAMINAR MICROVASCULAR	US DEPARTMENT OF COMMERCE	53	234,645	SALMONELLA AND CAMPYLOBACTER AND THEIR ENVIRONMENTAL PREVALENCE IN C
MOORE, JAMES N ADENOSINE THERAPEUTICS, LLC 100 74,000 ANTI-INFLAMMATORY EFFECT OF ADENOSINE A2A RECEPTOR AGONISTS IN HORSES ADENOSINE THERAPEUTICS, LLC 100 29,136 A2A ADENOSINE RECEPTORS AND EQUINE SEPSIS AMERICAN QUARTER HORSE ASSN 20 50,890 IN VITRO MODELS OF CELLULAR LEVEL PROCESSES IN THE EARLY PATHOGENESIS OF BLACK WALNUT INDUCED LAMINITIS FARNAM COMPANIES INC 33 53,096 IN VITRO ASSESSMENT OF THE ACTIVITY OF N-BUTYRYL GLUCOSAMINE (GLCNBU) KNOWN AS ANABUTM IN MODULATING MONOCYTE AND NEUTROPHIL ACTIVATION IDOGS AND HORSES GRAYSON-JOCKEY CLUB RSCH FNDTN 30 29,852 LEUKOCYTE AND VASCULAR FUNCTION IN ENDOTOXEMIA AND LAMINITIS MORRIS ANIMAL FOUNDATION 50 4,000 EVALUATION OF A NEW ASSAY FOR THE DETECTION OF ENDOTOXIN IN HORSES WITH COLIC AND FOALS WITH SEPTICEMIA (FELLOWSHIP FOR DUSTIN BRYANT DAVIS) NATIONAL INSTITUTES OF HEALTH 11 330,440 ELUCIDATING STRUCTURE-FUNCTION RELATIONSHIPS OF LIPID A:A SYNTHETIC APPROACH UNIV OF KENTUCKY RESEARCH FDN 100 18,000 EQUINE MICROARRAY DEVELOPMENT UOFGA FOUNDATION 100 150,000 UGA FOUNDATION WHITEFOX FARMS 50R8940 9189400 US DEPARTMENT OF AGRICULTURE 25 324,024 SIGNAL TRANSDUCTION PATHWAYS UNDERLYING LAMINAR MICROVASCULAR	HART, KELSEY A			
ADENOSINE THERAPEUTICS, LLC 100 74,000 ANTI-INFLAMMATORY EFFECT OF ADENOSINE A2A RECEPTOR AGONISTS IN HORSES ADENOSINE THERAPEUTICS, LLC 100 29,136 A2A ADENOSINE RECEPTORS AND EQUINE SEPSIS AMERICAN QUARTER HORSE ASSN 20 50,890 IN VITRO MODELS OF CELLULAR LEVEL PROCESSES IN THE EARLY PATHOGENESIS OF BLACK WALNUT INDUCED LAMINITIS FARNAM COMPANIES INC 33 53,096 IN VITRO ASSESSMENT OF THE ACTIVITY OF N-BUTYRYL GLUCOSAMINE (GLCNBU) KNOWN AS ANABUTM IN MODULATING MONOCYTE AND NEUTROPHIL ACTIVATION I DOGS AND HORSES GRAYSON-JOCKEY CLUB RSCH FNDTN 30 29,852 LEUKOCYTE AND VASCULAR FUNCTION IN ENDOTOXEMIA AND LAMINITIS MORRIS ANIMAL FOUNDATION 50 4,000 EVALUATION OF A NEW ASSAY FOR THE DETECTION OF ENDOTOXIN IN HORSES WITH COLIC AND FOALS WITH SEPTICEMIA (FELLOWSHIP FOR DUSTIN BRYANT DAVIS) NATIONAL INSTITUTES OF HEALTH 11 330,440 ELUCIDATING STRUCTURE-FUNCTION RELATIONSHIPS OF LIPID A:A SYNTHETIC APPROACH UNIV OF KENTUCKY RESEARCH FDN 100 18,000 EQUINE MICROARRAY DEVELOPMENT UOFGA FOUNDATION 100 150,000 UGA FOUNDATION WHITEFOX FARMS 50R8940 9189400 US DEPARTMENT OF AGRICULTURE 25 324,024 SIGNAL TRANSDUCTION PATHWAYS UNDERLYING LAMINAR MICROVASCULAR	AM COL OF VET INTERNAL MED FND	30	12,573	RELATIVE ADRENAL INSUFFICIENCY IN CRITICALLY ILL NEONATAL FOALS
ADENOSINE THERAPEUTICS, LLC 100 29,136 A2A ADENOSINE RECEPTORS AND EQUINE SEPSIS AMERICAN QUARTER HORSE ASSN 20 50,890 IN VITRO MODELS OF CELLULAR LEVEL PROCESSES IN THE EARLY PATHOGENESIS OF BLACK WALNUT INDUCED LAMINITIS FARNAM COMPANIES INC 33 53,096 IN VITRO ASSESSMENT OF THE ACTIVITY OF N-BUTYRYL GLUCOSAMINE (GLCNBU) KNOWN AS ANABUTM IN MODULATING MONOCYTE AND NEUTROPHIL ACTIVATION IDOGS AND HORSES GRAYSON-JOCKEY CLUB RSCH FNDTN 30 29,852 LEUKOCYTE AND VASCULAR FUNCTION IN ENDOTOXEMIA AND LAMINITIS MORRIS ANIMAL FOUNDATION 50 4,000 EVALUATION OF A NEW ASSAY FOR THE DETECTION OF ENDOTOXIN IN HORSES WITH COLIC AND FOALS WITH SEPTICEMIA (FELLOWSHIP FOR DUSTIN BRYANT DAVIS) NATIONAL INSTITUTES OF HEALTH 11 330,440 ELUCIDATING STRUCTURE-FUNCTION RELATIONSHIPS OF LIPID A:A SYNTHETIC APPROACH UNIV OF KENTUCKY RESEARCH FDN 100 18,000 EQUINE MICROARRAY DEVELOPMENT UOFGA FOUNDATION 100 150,000 UGA FOUNDATION WHITEFOX FARMS 50R8940 9189400 US DEPARTMENT OF AGRICULTURE 25 324,024 SIGNAL TRANSDUCTION PATHWAYS UNDERLYING LAMINAR MICROVASCULAR	MOORE, JAMES N			
AMERICAN QUARTER HORSE ASSN 20 50,890 IN VITRO MODELS OF CELLULAR LEVEL PROCESSES IN THE EARLY PATHOGENESIS OF BLACK WALNUT INDUCED LAMINITIS FARNAM COMPANIES INC 33 53,096 IN VITRO ASSESSMENT OF THE ACTIVITY OF N-BUTYRYL GLUCOSAMINE (GLCNBU) KNOWN AS ANABUTM IN MODULATING MONOCYTE AND NEUTROPHIL ACTIVATION I DOGS AND HORSES GRAYSON-JOCKEY CLUB RSCH FNDTN 30 29,852 LEUKOCYTE AND VASCULAR FUNCTION IN ENDOTOXEMIA AND LAMINITIS MORRIS ANIMAL FOUNDATION 50 4,000 EVALUATION OF A NEW ASSAY FOR THE DETECTION OF ENDOTOXIN IN HORSES WITH COLIC AND FOALS WITH SEPTICEMIA (FELLOWSHIP FOR DUSTIN BRYANT DAVIS) NATIONAL INSTITUTES OF HEALTH 11 330,440 ELUCIDATING STRUCTURE-FUNCTION RELATIONSHIPS OF LIPID A:A SYNTHETIC APPROACH UNIV OF KENTUCKY RESEARCH FDN 100 18,000 EQUINE MICROARRAY DEVELOPMENT UOFGA FOUNDATION 110 150,000 UGA FOUNDATION WHITEFOX FARMS 50R8940 9189400 US DEPARTMENT OF AGRICULTURE 25 324,024 SIGNAL TRANSDUCTION PATHWAYS UNDERLYING LAMINAR MICROVASCULAR	ADENOSINE THERAPEUTICS, LLC	100	74,000	ANTI-INFLAMMATORY EFFECT OF ADENOSINE A2A RECEPTOR AGONISTS IN HORSES
BLACK WALNUT INDUCED LAMINITIS FARNAM COMPANIES INC 33 53,096 IN VITRO ASSESSMENT OF THE ACTIVITY OF N-BUTYRYL GLUCOSAMINE (GLCNBU) KNOWN AS ANABUTM IN MODULATING MONOCYTE AND NEUTROPHIL ACTIVATION IDOGS AND HORSES GRAYSON-JOCKEY CLUB RSCH FNDTN 30 29,852 LEUKOCYTE AND VASCULAR FUNCTION IN ENDOTOXEMIA AND LAMINITIS MORRIS ANIMAL FOUNDATION 50 4,000 EVALUATION OF A NEW ASSAY FOR THE DETECTION OF ENDOTOXIN IN HORSES WITH COLIC AND FOALS WITH SEPTICEMIA (FELLOWSHIP FOR DUSTIN BRYANT DAVIS) NATIONAL INSTITUTES OF HEALTH 11 330,440 ELUCIDATING STRUCTURE-FUNCTION RELATIONSHIPS OF LIPID A:A SYNTHETIC APPROACH UNIV OF KENTUCKY RESEARCH FDN 100 18,000 EQUINE MICROARRAY DEVELOPMENT UOFGA FOUNDATION 101 150,000 UGA FOUNDATION WHITEFOX FARMS 50R8940 9189400 US DEPARTMENT OF AGRICULTURE 25 324,024 SIGNAL TRANSDUCTION PATHWAYS UNDERLYING LAMINAR MICROVASCULAR	ADENOSINE THERAPEUTICS, LLC	100	29,136	A2A ADENOSINE RECEPTORS AND EQUINE SEPSIS
FARNAM COMPANIES INC 33 53,096 IN VITRO ASSESSMENT OF THE ACTIVITY OF N-BUTYRYL GLUCOSAMINE (GLCNBU) KNOWN AS ANABUTM IN MODULATING MONOCYTE AND NEUTROPHIL ACTIVATION I DOGS AND HORSES GRAYSON-JOCKEY CLUB RSCH FNDTN 30 29,852 LEUKOCYTE AND VASCULAR FUNCTION IN ENDOTOXEMIA AND LAMINITIS MORRIS ANIMAL FOUNDATION 50 4,000 EVALUATION OF A NEW ASSAY FOR THE DETECTION OF ENDOTOXIN IN HORSES WITT COLIC AND FOALS WITH SEPTICEMIA (FELLOWSHIP FOR DUSTIN BRYANT DAVIS) NATIONAL INSTITUTES OF HEALTH 11 330,440 ELUCIDATING STRUCTURE-FUNCTION RELATIONSHIPS OF LIPID A:A SYNTHETIC APPROACH UNIV OF KENTUCKY RESEARCH FDN 100 18,000 EQUINE MICROARRAY DEVELOPMENT UOFGA FOUNDATION 100 150,000 UGA FOUNDATION WHITEFOX FARMS 50R8940 9189400 US DEPARTMENT OF AGRICULTURE 25 324,024 SIGNAL TRANSDUCTION PATHWAYS UNDERLYING LAMINAR MICROVASCULAR	AMERICAN QUARTER HORSE ASSN	20	50,890	
GRAYSON-JOCKEY CLUB RSCH FNDTN 30 29,852 LEUKOCYTE AND VASCULAR FUNCTION IN ENDOTOXEMIA AND LAMINITIS MORRIS ANIMAL FOUNDATION 50 4,000 EVALUATION OF A NEW ASSAY FOR THE DETECTION OF ENDOTOXIN IN HORSES WITH COLIC AND FOALS WITH SEPTICEMIA (FELLOWSHIP FOR DUSTIN BRYANT DAVIS) NATIONAL INSTITUTES OF HEALTH 11 330,440 ELUCIDATING STRUCTURE-FUNCTION RELATIONSHIPS OF LIPID A:A SYNTHETIC APPROACH UNIV OF KENTUCKY RESEARCH FDN 100 18,000 EQUINE MICROARRAY DEVELOPMENT UOFGA FOUNDATION 100 150,000 UGA FOUNDATION WHITEFOX FARMS 50R8940 9189400 US DEPARTMENT OF AGRICULTURE 25 324,024 SIGNAL TRANSDUCTION PATHWAYS UNDERLYING LAMINAR MICROVASCULAR	FARNAM COMPANIES INC	33	53,096	
NATIONAL INSTITUTES OF HEALTH 11 330,440 ELUCIDATING STRUCTURE-FUNCTION RELATIONSHIPS OF LIPID A:A SYNTHETIC APPROACH UNIV OF KENTUCKY RESEARCH FDN 100 18,000 EQUINE MICROARRAY DEVELOPMENT UOFGA FOUNDATION 100 150,000 UGA FOUNDATION WHITEFOX FARMS 50R8940 9189400 US DEPARTMENT OF AGRICULTURE 25 324,024 SIGNAL TRANSDUCTION PATHWAYS UNDERLYING LAMINAR MICROVASCULAR	GRAYSON-JOCKEY CLUB RSCH FNDTN	30	29,852	
NATIONAL INSTITUTES OF HEALTH 11 330,440 ELUCIDATING STRUCTURE-FUNCTION RELATIONSHIPS OF LIPID A:A SYNTHETIC APPROACH UNIV OF KENTUCKY RESEARCH FDN 100 18,000 EQUINE MICROARRAY DEVELOPMENT UOFGA FOUNDATION 100 150,000 UGA FOUNDATION WHITEFOX FARMS 50R8940 9189400 US DEPARTMENT OF AGRICULTURE 25 324,024 SIGNAL TRANSDUCTION PATHWAYS UNDERLYING LAMINAR MICROVASCULAR			ŕ	
APPROACH UNIV OF KENTUCKY RESEARCH FDN 100 18,000 EQUINE MICROARRAY DEVELOPMENT UOFGA FOUNDATION 100 150,000 UGA FOUNDATION WHITEFOX FARMS 50R8940 9189400 US DEPARTMENT OF AGRICULTURE 25 324,024 SIGNAL TRANSDUCTION PATHWAYS UNDERLYING LAMINAR MICROVASCULAR	MOMMS ANIMAL POUNDATION	50	4,000	
UNIV OF KENTUCKY RESEARCH FDN 100 18,000 EQUINE MICROARRAY DEVELOPMENT UOFGA FOUNDATION 100 150,000 UGA FOUNDATION WHITEFOX FARMS 50R8940 9189400 US DEPARTMENT OF AGRICULTURE 25 324,024 SIGNAL TRANSDUCTION PATHWAYS UNDERLYING LAMINAR MICROVASCULAR	NATIONAL INSTITUTES OF HEALTH	11	330,440	
US DEPARTMENT OF AGRICULTURE 25 324,024 SIGNAL TRANSDUCTION PATHWAYS UNDERLYING LAMINAR MICROVASCULAR	UNIV OF KENTUCKY RESEARCH FDN	100	18,000	
, ,				
DISPONCTION IN THE EARLY STAGES OF ACUTE LAWINITIS	US DEPARTMENT OF AGRICULTURE	25	324,024	SIGNAL TRANSDUCTION PATHWAYS UNDERLYING LAMINAR MICROVASCULAR DYSFUNCTION IN THE EARLY STAGES OF ACUTE LAMINITIS

ollege/Department/Investigator/Sponsor	% Credit OSP	Total Amount	Title
	* **		
PERONI, JOHN F	10	20.052	LEWIS CHARE AND ALL COLL AD ELINGTHON BY END OTTOWN ALL AND A ANTHURY
GRAYSON-JOCKEY CLUB RSCH FNDTN	10	29,852	LEUKOCYTE AND VASCULAR FUNCTION IN ENDOTOXEMIA AND LAMINITIS
US DEPARTMENT OF AGRICULTURE	25	324,024	SIGNAL TRANSDUCTION PATHWAYS UNDERLYING LAMINAR MICROVASCULAR DYSFUNCTION IN THE EARLY STAGES OF ACUTE LAMINITIS
REBER, ADRIAN J			
AMERICAN QUARTER HORSE ASSN	30	50,890	IN VITRO MODELS OF CELLULAR LEVEL PROCESSES IN THE EARLY PATHOGENESIS OF BLACK WALNUT INDUCED LAMINITIS
VANDENPLAS, MICHEL LOUIS			
NATIONAL INSTITUTES OF HEALTH	11	330,440	ELUCIDATING STRUCTURE-FUNCTION RELATIONSHIPS OF LIPID A:A SYNTHETIC APPROACH
WILLIAMSON, LISA H			
MORRIS ANIMAL FOUNDATION	60	44,495	PREVALENCE OF ANTHELMINTIC RESISTANT GASTROINTESTINAL NEMATODES IN CAMELIDS
WOOLUMS, AMELIA RAYE			
MERIAL	30	41,862	BOVINE CLOSTRIDIAL TRANSDERMAL: SAFETY AND SEROLOGIC RESPONSE OF A COMBINATION COMMERCIAL BOVINE CLOSTRIDIAL VACCINE ADMINISTERED TO NAI CALVES VIA THE TRANSDERMAL ROUTE
PATHOLOGY			
BOYD, KELLI			
UOFGA RESEARCH FOUNDATION INC	100	45,000	STARTUP FUNDS FOR KELLI BOYD
BROWN, CORRIE C			
MORRIS ANIMAL FOUNDATION	100	43,200	DETECTION OF KEY FACTORS IN THE DEVELOPMENT OF FIBROPAPILLOMAS IN SEA TURTLES; PUERTO RICO
NATIONAL INSTITUTES OF HEALTH	25	110,819	PATHOGENESIS OF NIPAH VIRUS INFECTION IN GUINEA PIGS
US DEPARTMENT OF AGRICULTURE	100	10,000	MOLECULAR PATHOGENESIS OF VESICULAR STOMATITIS VIRUS IN CATTLE
US DEPARTMENT OF AGRICULTURE	100	-1,710	RESEARCH SUPPORT 2006- VET SCHOOL
US DEPARTMENT OF AGRICULTURE	100	10,322	DELIVERING TRAINING ON NECROPSY PROCEDURES AND SAMPLE COLLECTIONS, AFGHANISTAN
US DEPARTMENT OF AGRICULTURE	100	83,507	PATHOGENESIS OF SELECTED NEWCASTLE DISEASE VIRUS FIELD ISOLATES AND RECOMBINANTS
US DEPARTMENT OF AGRICULTURE	100	5,749	ACQUISITION OF GOODS AND SERVICES; INVESTIGATIONS INTO ANTIMICROBIAL SENSITIVITY
US DEPARTMENT OF AGRICULTURE	100	11,334	ACQUISITION OF GOODS AND SERVICES; INVESTIGATIONS INTO ANTIMICROBIAL SENSITIVITY
US DEPARTMENT OF AGRICULTURE	100	287	ACQUISITION OF GOODS AND SERVICES; INVESTIGATIONS INTO ANTIMICROBIAL SENSITIVITY
US DEPARTMENT OF AGRICULTURE	100	22,624	ACQUISITION OF GOODS AND SERVICES; INVESTIGATIONS INTO ANTIMICROBIAL SENSITIVITY
US DEPARTMENT OF AGRICULTURE	100	5,421	DEVELOPMENT OF NECROPSY KITS FOR PATHOLOGY PROGRAM IN AFGHANISTAN
US DEPARTMENT OF AGRICULTURE	100	15,401	NECROPSY TRAINING COURSES AND SEMINAR, AFGHANISTAN
WASHINGTON STATE UNIVERSITY	100	10,120	DEVELOPMENT OF PATHOLOGY TRAINING MATERIALS FOR DELIVERY IN AFGHANIST
CAMUS, ALVIN C			
UOFGA RESEARCH FOUNDATION INC	100	40,000	STARTUP FUNDS FOR ALVIN CAMUS
CARMICHAEL, KAREN PAIGE			
TUSKEGEE UNIVERSITY	50	28,675	TRAINING IN CLINICAL OPHTHALMOLOGY AND PATHOLOGY (FELLOWSHIP FOR
TUSKEGEE UNIVERSITY	50	29,200	SHANNON BOVELAND) TRAINING IN CLINICAL OPHTHALMOLOGY AND PATHOLOGY (FELLOWSHIP FOR
		40.00-	SHANNON BOVELAND)
US DEPARTMENT OF AGRICULTURE	33	48,000	MSP/STUDENT EXPERIENTIAL LEARNING: PROVIDING OPPORTUNITIES FOR TO-BE- RECRUITED USDA MULTICULTURAL SCHOLARS TO ACQUIRE PUBLIC HEALTH TRAININ

	% Credit	Total	
lege/Department/Investigator/Sponsor	OSP	Amount	Title
EMORY UNIVERSITY	10	1,387,811	NIAID CENTERS OF EXCELLENCE FOR INFLUENZA RESEARCH AND SURVEILLANCE
HARMON, BARRY G			
UOFGA RESEARCH FOUNDATION INC	100	953	TO DISBURSE FUNDS TO THE INVENTORS RESEARCH PROGRAM THAT WERE EARNED FROM ROYALTIES FOR DR. HARMON
UOFGA RESEARCH FOUNDATION INC	100	0	DEPARTMENT SHARE ROYALTY RECEIPTS
HOWERTH, ELIZABETH W			
CENTER FOR DISEASE CONTROL	10	663,801	AVIAN INFLUENZA VIRUSES IN THE ENVIRONMENT: WHAT IS THE PROBABILITY OF HUMAN CONTACT AND TRANSMISSION?
CENTER FOR DISEASE CONTROL	10	211,165	AVIAN INFLUENZA VIRUSES IN THE ENVIRONMENT: WHAT IS THE PROBABILITY OF HUMAN CONTACT AND TRANSMISSION
GA DEPT OF HUMAN RESOURCES	5	61,012	VECTOR-BORNE DISEASE SURVEILLANCE - WILD BIRD AND MOSQUITO DIAGNOSTIC SUPPORT
US DEPARTMENT OF AGRICULTURE	30	280,000	DETERMINATION OF THE FREQUENCY, PATHOLOGY AND ENVIRONMENTAL PERSISTENCE OF AVIAN INFLUENZA VIRUSES OF WILD BIRDS
US DEPARTMENT OF AGRICULTURE	30	280,000	DETERMINATION OF THE FREQUENCY, PATHOLOGY AND ENVIRONMENTAL PERSISTENCE OF AVIAN INFLUENZA VIRUSES OF WILD BIRDS
LATIMER, KENNETH S			
UOFGA RESEARCH FOUNDATION INC	100	254	TO DISBURSE FUNDS EARNED FROM ROYALTY TO THE INVENTORS RESEARCH PROJ
UOFGA RESEARCH FOUNDATION INC	100	132	TO DISBURSE FUNDS EARNED FROM ROYALTY TO THE INVENTORS RESEARCH PROJ
UOFGA RESEARCH FOUNDATION INC	100	169	TO DISBURSE FUNDS EARNED FROM ROYALTY TO THE INVENTORS RESEARCH PROJ
UOFGA RESEARCH FOUNDATION INC	100	275	TO DISBURSE FUNDS EARNED FROM ROYALTY TO THE INVENTORS RESEARCH PROJ
UOFGA RESEARCH FOUNDATION INC	100	132	TO DISBURSE FUNDS EARNED FROM ROYALTY TO THE INVENTORS RESEARCH PROJ
UOFGA RESEARCH FOUNDATION INC	100	169	TO DISBURSE FUNDS EARNED FROM ROYALTY TO THE INVENTORS RESEARCH PROJ
LEROY, BRUCE E			
NATIONAL INSTITUTES OF HEALTH	5	286,206	IMMUNOPATHOGENESIS OF SEVERE MALARIA DURING PREGNANCY
TORRES-VELEZ, FERNANDO	7.5	110.010	DATIVO GENERAL OF MENALLA MINISTRA DE CARROLINA GUINETA DEG
NATIONAL INSTITUTES OF HEALTH	75	110,819	PATHOGENESIS OF NIPAH VIRUS INFECTION IN GUINEA PIGS
UHL, ELIZABETH W			
WINN FELINE FOUNDATION	25	15,000	CHARACTERIZATION OF FELINE IMMUNE RESPONSES TO RECOMBINANT DNA VACC AGAINST AVIAN H5N1 INFLUENZA VIRUS
PHYSIOLOGY AND PHARMACOLOGY			
BRACKETT, BENJAMIN G			W DYGYG DYGG VE
UOFGA RESEARCH FOUNDATION INC	100	1,185	VARIOUS INCOME
COFFIELD, JULIE A		a	
NATIONAL INSTITUTES OF HEALTH	90	341,385	NEUROMUSCULAR TARGETS OF BOTULINUM TOXIN

ge/Department/Investigator/Sponsor	% Credit OSP	Total Amount	Title
			-
EDWARDS, GAYLEN L	_	241.205	NEVPONINGEN AND TARGETS OF DOTAIN DAILY TOWN
NATIONAL INSTITUTES OF HEALTH	5	341,385	NEUROMUSCULAR TARGETS OF BOTULINUM TOXIN
HOENIG, MARGARETHE E			
NESTLE PURINA PET CARE COMPANY	100	20,250	A NON-INVASIVE METHOD TO EVALUATE GLUCOSE AND LIPID METABOLISM
NESTLE PURINA PET CARE COMPANY	90	258,030	MECHANISMS OF INSULIN RESISTANCE IN CATS
MCGRAW, ROYAL A	400		W. PAGNA PAGGA (F.
UOFGA RESEARCH FOUNDATION INC	100		VARIOUS INCOME
UOFGA RESEARCH FOUNDATION INC	100		VARIOUS INCOME
UOFGA RESEARCH FOUNDATION INC UOFGA RESEARCH FOUNDATION INC	100 100	,	VARIOUS INCOME
UUFGA RESEARCH FOUNDATION INC	100	802	VARIOUS INCOME
ROBERTSON, THOMAS PHILLIP			
GRAYSON-JOCKEY CLUB RSCH FNDTN	30	29,852	LEUKOCYTE AND VASCULAR FUNCTION IN ENDOTOXEMIA AND LAMINITIS
US DEPARTMENT OF AGRICULTURE	50	324,024	SIGNAL TRANSDUCTION PATHWAYS UNDERLYING LAMINAR MICROVASCULAR DYSFUNCTION IN THE EARLY STAGES OF ACUTE LAMINITIS
CANCHEZ CUCAN			
SANCHEZ, SUSAN NATIONAL INSTITUTES OF HEALTH	100	30 483	GEORGIA VETERINARY SCHOLAR SUMMER RESEARCH PROGRAM
NATIONAL INSTITUTES OF REALTH	100	39,463	GEORGIA VETERINART SCHOLAR SUMIVIER RESEARCH FROGRAM
WAGNER, JOHN J			
NATIONAL INSTITUTES OF HEALTH	100	139,572	COCAINE-INDUCED MATAPLASTICITY IN THE HIPPOCAMPUS
NATIONAL INSTITUTES OF HEALTH	100		COCAINE-INDUCED MATAPLASTICITY IN THE HIPPOCAMPUS
OPULATION HEALTH			
BERGHAUS, ROY D	2.4	420.055	PREDICTING SALMONEY A LOADS ON PROUED SANGES FROM PRE MADVEST.
NORTH CAROLINA STATE UNIV	34	438,075	PREDICTING SALMONELLA LOADS ON BROILER CARCASSES FROM PRE-HARVEST SALMONELLA DATA COLLECTED IN BROILER HOUSES
UOFGA RESEARCH FOUNDATION INC	100	30,000	STARTUP FUNDS FOR ROY BERGHAUS
ENSLEY, DOUG			
MERIAL	30	41,862	BOVINE CLOSTRIDIAL TRANSDERMAL: SAFETY AND SEROLOGIC RESPONSE OF A COMBINATION COMMERCIAL BOVINE CLOSTRIDIAL VACCINE ADMINISTERED TO N CALVES VIA THE TRANSDERMAL ROUTE
US DEPARTMENT OF AGRICULTURE	10	36.100	GEORGIA JOHNE'S DISEASE DEMONSTRATION HERD PROJECT
US DEPARTMENT OF AGRICULTURE	10		GEORGIA JOHNE'S DEMONSTRATION HERD PROJECT
US DEPARTMENT OF AGRICULTURE	10		GEORGIA JOHNE'S DEMONSTRATION HERD PROJECT
FERGUSON, NAOLA M			
US POULTRY & EGG ASSOCIATION	20	15,985	DEVELOPMENT OF REAL TIME PCR PROCEDURES FOR MYCOPLASMA SYNOVIAE, M. MELEAGRIDIS AND M. IOWAE
GARCIA, MARICARMEN			
CENTER FOR DISEASE CONTROL	10	663,801	AVIAN INFLUENZA VIRUSES IN THE ENVIRONMENT: WHAT IS THE PROBABILITY OF
CENTER FOR DISEASE CONTROL	10	211 165	HUMAN CONTACT AND TRANSMISSION? AVIAN INFLUENZA VIRUSES IN THE ENVIRONMENT: WHAT IS THE PROBABILITY OF
Zamana da Santa da Maria	10	_11,103	HUMAN CONTACT AND TRANSMISSION
UNIVERSITY OF MARYLAND	90	90,160	DEVELOPING AVIAN INFLUENZA SEROLOGICAL TESTS FOR DIFFERENTIATING INFEGROM VACCINATED ANIMALS (DIVA)
GLISSON, JOHN R			
UOFGA RESEARCH FOUNDATION INC	100	4,009	VARIOUS INCOME
UOFGA RESEARCH FOUNDATION INC	100	4,034	VARIOUS INCOME
UOFGA RESEARCH FOUNDATION INC	100	369	VARIOUS INCOME
UOFGA RESEARCH FOUNDATION INC	100	3,239	VARIOUS INCOME
UOFGA RESEARCH FOUNDATION INC	100	3,733	VARIOUS INCOME

/Department/Investigator/Sponsor	% Credit OSP	Total Amount	Title
HOFACRE, CHARLES L			
NORTH CAROLINA STATE UNIV	33	438,075	PREDICTING SALMONELLA LOADS ON BROILER CARCASSES FROM PRE-HARVEST SALMONELLA DATA COLLECTED IN BROILER HOUSES
US DEPARTMENT OF AGRICULTURE	30	410,000	BIOLOGICAL TESTING OF LOW PATHOGENICITY AVIAN INFLUENZA VIRUSES IN DOMESTIC AVIAN SPECIES AND ON FARM BIOSECURITY RISKS ASSOCIATED WITH SPREAD OF AVIAN INFLUENZA
HURLEY, DAVID JOHN			
AMERICAN QUARTER HORSE ASSN	50	50,890	IN VITRO MODELS OF CELLULAR LEVEL PROCESSES IN THE EARLY PATHOGENESIS BLACK WALNUT INDUCED LAMINITIS
FARNAM COMPANIES INC	33	53,096	IN VITRO ASSESSMENT OF THE ACTIVITY OF N-BUTYRYL GLUCOSAMINE (GLCNBU) KNOWN AS ANABUTM IN MODULATING MONOCYTE AND NEUTROPHIL ACTIVATIODOGS AND HORSES
GRAYSON-JOCKEY CLUB RSCH FNDTN	15	29,852	LEUKOCYTE AND VASCULAR FUNCTION IN ENDOTOXEMIA AND LAMINITIS
MERIAL	40	41,862	BOVINE CLOSTRIDIAL TRANSDERMAL: SAFETY AND SEROLOGIC RESPONSE OF A COMBINATION COMMERCIAL BOVINE CLOSTRIDIAL VACCINE ADMINISTERED TO NECALVES VIA THE TRANSDERMAL ROUTE
MERIAL	100	60,000	ASSESSMENT OF CELL MEDIATED AND ANTIBODY MEDIATED CYTOTOXICITY ACTINDUCED BY A DNA VACCINE IN DOGS AGAINST TYROSINASE
NATIONAL INSTITUTES OF HEALTH	11	330,440	ELUCIDATING STRUCTURE-FUNCTION RELATIONSHIPS OF LIPID A:A SYNTHETIC APPROACH
JACKWOOD, MARK W			
CENTER FOR DISEASE CONTROL	10	663,801	AVIAN INFLUENZA VIRUSES IN THE ENVIRONMENT: WHAT IS THE PROBABILITY O HUMAN CONTACT AND TRANSMISSION?
CENTER FOR DISEASE CONTROL	10	211,165	AVIAN INFLUENZA VIRUSES IN THE ENVIRONMENT: WHAT IS THE PROBABILITY OF HUMAN CONTACT AND TRANSMISSION
REPLIKINS LTD	100	12,393	TESTING REPLIKINS' PEPTIDES IN AN AVIAN VACINE CHALLENGE STUDY USING IB
REPLIKINS LTD	100	29,757	TESTING REPLIKINS' PEPTIDES IN AN AVIAN VACINE CHALLENGE STUDY USING LOPATHOGENIC AVIAN INFLUENZA
UNIVERSITY OF MARYLAND	10	90,160	DEVELOPING AVIAN INFLUENZA SEROLOGICAL TESTS FOR DIFFERENTIATING INFEFROM VACCINATED ANIMALS (DIVA)
UOFGA RESEARCH FOUNDATION INC	100		ROYALTY INCOME FOR DR. JACKWOOD - INVENTORS SHARE
US DEPARTMENT OF AGRICULTURE	45	575,906	GENOME SEQUENCING AND COMPARATIVE ANALYSIS OF CORONAVIRUSES
US DEPARTMENT OF AGRICULTURE	70	410,000	BIOLOGICAL TESTING OF LOW PATHOGENICITY AVIAN INFLUENZA VIRUSES IN DOMESTIC AVIAN SPECIES AND ON FARM BIOSECURITY RISKS ASSOCIATED WITH SPREAD OF AVIAN INFLUENZA
US POULTRY & EGG ASSOCIATION	100	67,850	ARKANSAS INFECTIONS BRONCHITIS VIRUS PERSISTENCE IN COMMERCIAL CHICK
KLEVEN, STANLEY H			
UOFGA RESEARCH FOUNDATION INC	100	8,019	VARIOUS
UOFGA RESEARCH FOUNDATION INC	100	8,192	VARIOUS
UOFGA RESEARCH FOUNDATION INC	100	457	VARIOUS
UOFGA RESEARCH FOUNDATION INC	100	790	VARIOUS
UOFGA RESEARCH FOUNDATION INC	100	6,683	VARIOUS
UOFGA RESEARCH FOUNDATION INC	100	332	VARIOUS
UOFGA RESEARCH FOUNDATION INC	100	7,467	VARIOUS
US POULTRY & EGG ASSOCIATION	40	15,985	DEVELOPMENT OF REAL TIME PCR PROCEDURES FOR MYCOPLASMA SYNOVIAE, M MELEAGRIDIS AND M. IOWAE
LEE, MARGIE D			
US DEPARTMENT OF AGRICULTURE	33	48,000	MSP/STUDENT EXPERIENTIAL LEARNING: PROVIDING OPPORTUNITIES FOR TO-BE- RECRUITED USDA MULTICULTURAL SCHOLARS TO ACQUIRE PUBLIC HEALTH TRAI
MUNDT, EGBERT S			
MERIAL	100	150,000	EVALUATION OF PARAMYXOVIRUSES AS A POSSIBLE VECTOR PLATFORM
UNIVERSITY OF MARYLAND	90	79,375	DEVELOPMENT OF A SPECIES-INDEPENDENT ELISA FOR THE DETECTION OF INFLUENCE A HA5 AND HA7 ANTIBODIES

College/Department/Investigator/Sponsor	% Credit OSP	Total Amount	Title
.onege/Department/Investigator/Sponsor	USP	Amount	Title
PENCE, MELVIN E			
GA DEPT OF AGRICULTURE	100	27,475	GEORGIA JOHNE'S WORK PLAN FOR FY07
US DEPARTMENT OF AGRICULTURE	90	36,100	GEORGIA JOHNE'S DISEASE DEMONSTRATION HERD PROJECT
US DEPARTMENT OF AGRICULTURE	90	13,285	GEORGIA JOHNE'S DEMONSTRATION HERD PROJECT
US DEPARTMENT OF AGRICULTURE	90	39,854	GEORGIA JOHNE'S DEMONSTRATION HERD PROJECT
RAVIV, ZIV			
US POULTRY & EGG ASSOCIATION	40	15,985	DEVELOPMENT OF REAL TIME PCR PROCEDURES FOR MYCOPLASMA SYNOVIAE, M. MELEAGRIDIS AND M. IOWAE
REEVES, DAVID E			
GA DEPT OF CORRECTIONS	100	419,420	MANAGEMENT OF ROGERS STATE PRISON DIARY AND SWINE UNITS
SELLERS, HOLLY S			
US POULTRY & EGG ASSOCIATION	100	35,190	IDENTIFICATION AND CHARACTERIZATION OF NOVEL ASTRO AND REOVIRUSES ASSOCIATED WITH RUNTING STUNTING SYNDROME AND THE DEVELOPMENT OF REAGENTS FOR DIAGNOSTIC DETECTION IN THE FIELD
STALLKNECHT, DAVID E			
UNIVERSITY OF MARYLAND	10	79,375	DEVELOPMENT OF A SPECIES-INDEPENDENT ELISA FOR THE DETECTION OF INFLUENZA A HA5 AND HA7 ANTIBODIES
THAYER, STEPHAN G			
NORTH CAROLINA STATE UNIV	33	438,075	PREDICTING SALMONELLA LOADS ON BROILER CARCASSES FROM PRE-HARVEST SALMONELLA DATA COLLECTED IN BROILER HOUSES
VILLEGAS, PEDRO N			
UOFGA RESEARCH FOUNDATION INC	100	3,401	VARIOUS INCOME
UOFGA RESEARCH FOUNDATION INC	100	3,687	VARIOUS INCOME
UOFGA RESEARCH FOUNDATION INC	100	3,239	VARIOUS INCOME
UOFGA RESEARCH FOUNDATION INC	100	3,376	VARIOUS INCOME
SMALL ANIMAL MEDICINE			
ALLEN, SHEILA W			
UOFGA RESEARCH FOUNDATION INC	100	89,051	VARIOUS
UOFGA RESEARCH FOUNDATION INC	100	113,096	VARIOUS
UOFGA RESEARCH FOUNDATION INC	100	457	VARIOUS
UOFGA RESEARCH FOUNDATION INC	100	127,722	VARIOUS
UOFGA RESEARCH FOUNDATION INC	100	132	VARIOUS
UOFGA RESEARCH FOUNDATION INC	100	136,912	VARIOUS
UOFGA RESEARCH FOUNDATION INC	100		VARIOUS
UOFGA RESEARCH FOUNDATION INC	100	145,993	VARIOUS
BROWN, SCOTT A			
VETOQUINOL USA	100	41,027	IPAKATINE EFFICACY IN FELINE RENAL INSUFFICIENCY
BUDSBERG, STEVEN C			
BOEHRINGER INGELHEIM INC.	100	150,875	A FEASIBILITY STUDY OF A SELECTIVE GLUTOCORTICORD RECEPTOR MODULATOR (BI 607812) ADMINISTERED ORALLY IN A SODIUM URATE-INDUCED ARTHRITIS IN DOGS
FARNAM COMPANIES INC	34	53,096	IN VITRO ASSESSMENT OF THE ACTIVITY OF N-BUTYRYL GLUCOSAMINE (GLCNBU) KNOWN AS ANABUTM IN MODULATING MONOCYTE AND NEUTROPHIL ACTIVATION IN DOGS AND HORSES
SCHERING-PLOUGH ANIMAL HEALTH	100	165,020	ASSESSMENT OF THE EFFECTS OF NONSTEROIDAL ANTI-INFLAMMATORY DRUGS ON GASTRIC HEALING IN A GASTRIC MUCOSAL INJURY MODEL
DIETRICH-HENSEL, URSULA			
TUSKEGEE UNIVERSITY	25	28,675	TRAINING IN CLINICAL OPHTHALMOLOGY AND PATHOLOGY (FELLOWSHIP FOR SHANNON BOVELAND)
TUSKEGEE UNIVERSITY	25	29,200	TRAINING IN CLINICAL OPHTHALMOLOGY AND PATHOLOGY (FELLOWSHIP FOR SHANNON BOVELAND)

	% Credit	Total	
College/Department/Investigator/Sponsor	OSP	Amount	Title
LIGECA DECEARCH EQUINDATION INC	100	40	TO DISDLIBSE PUNDS EARNED FROM DOVALTY TO THE INVESTIGAT DEPT
UOFGA RESEARCH FOUNDATION INC UOFGA RESEARCH FOUNDATION INC	100 100	49 183	TO DISBURSE FUNDS EARNED FROM ROYALTY TO THE INVESTORS DEPT. TO DISBURSE FUNDS FROM ROYALTY TO THE INVESTORS RESEARCH PROJECT.
UUFGA RESEARCH FOUNDATION INC	100	103	TO DISDURSE FUNDS FROM ROTALTT TO THE INVESTORS RESEARCH PROJECT.
UOFGA RESEARCH FOUNDATION INC	100	49	TO DISBURSE FUNDS FROM ROYALTY TO THE INVESTORS RESEARCH PROJECT.
UOFGA RESEARCH FOUNDATION INC	100	114	TO DISBURSE FUNDS FROM ROYALTY TO THE INVESTORS RESEARCH PROJECT.
HENSEL, PATRICK			
AB SCIENCE	100	15 844	PIVOTAL MULTICENTRIC RANDOMIZED, DOUBLE-BLIND AND PLACEBO-CONTROLLED
TIB SCIENCE	100	13,011	CLINICAL FIELD STUDY OF AB1010 IN THE TREATMENT OF ATOPIC DERMATITIS IN DOGS
MOORE, PHILLIP A			
TUSKEGEE UNIVERSITY	25	28,675	TRAINING IN CLINICAL OPHTHALMOLOGY AND PATHOLOGY (FELLOWSHIP FOR
			SHANNON BOVELAND)
TUSKEGEE UNIVERSITY	25	29,200	TRAINING IN CLINICAL OPHTHALMOLOGY AND PATHOLOGY (FELLOWSHIP FOR SHANNON BOVELAND)
PESTI, DENISE A			
UOFGA RESEARCH FOUNDATION INC	100	49	TO DISBURSE FUNDS EARNED FROM ROYALTY TO THE INVESTORS DEPARTMENT.
UOFGA RESEARCH FOUNDATION INC	100	96	TO DISBURSE FUNDS EARNED FROM ROYALTY TO THE INVESTORS DEPARTMENT.
UOFGA RESEARCH FOUNDATION INC	100	183	TO DISBURSE FUNDS EARNED FROM ROYALTY TO THE INVESTORS DEPT.
UOFGA RESEARCH FOUNDATION INC	100	49	TO DISBURSE FUNDS EARNED FROM ROYALTY TO THE INVESTORS DEPT.
UOFGA RESEARCH FOUNDATION INC	100	114	TO DISBURSE FUNDS EARNED FROM ROYALTY TO THE INVESTORS DEPT.
PLATT, SIMON R			
UOFGA RESEARCH FOUNDATION INC	100	25,000	STARTUP FUNDS FOR SIMON PLATT
DUTCHIE DRANGON W			
RITCHIE, BRANSON W	100	64.000	FOR DR DITIONE. DREWOUGLY COWAN INTERPRET A COTTLICADE A CREED TO DAY 674V
UOFGA RESEARCH FOUNDATION INC	100	64,000	FOR DR RITCHIE - PREVIOUSLY COWAN INTEREST ACCT UGARF AGREED TO PAY \$64K ANNUALLY PER NOTES IN FILE DATED JAN 2005. AWARD AND BILL EACH JULY.
UOFGA RESEARCH FOUNDATION INC	100	20,585	VARIOUS INCOME
UOFGA RESEARCH FOUNDATION INC	100	10,223	VARIOUS INCOME
UOFGA RESEARCH FOUNDATION INC	100	13,641	VARIOUS INCOME
UOFGA RESEARCH FOUNDATION INC	100	0	ROYALTY ACCOUNT FOR INVENTORS THAT WAIVED THEIR SHARE PER BARBARA CHILDS
VARIOUS-NON-CORP GRANTS	100	13,000	RESEARCH ASSOCIATE IN EXOTIC/ZOO INFECTIOUS DISEASE AND PATHOLOGY
VARIOUS-NON-CORP GRANTS	100	13,000	RESEARCH ASSOCIATE IN EXOTIC/ZOO INFECTIOUS DISEASE AND PATHOLOGY
VARIOUS-NON-CORP GRANTS	100	10,000	RESEARCH ASSOCIATE IN EXOTIC/ZOO INFECTIOUS DISEASE AND PATHOLOGY
SCHATZBERG, SCOTT J			
UOFGA RESEARCH FOUNDATION INC	100	20,000	STARTUP FUNDS FOR S SCHATZBERG
WARD, CYNTHIA R			
MORRIS ANIMAL FOUNDATION	100	14,976	ENVIRONMENTAL INFLUENCES ON SIGNAL TRANSDUCTION ABNORMALITIES IN FELINE
		,	HYPERTHYROIDISM
TIFTON DIAGNOSTIC LAB			
BALDWIN, CHARLES A			
CARIBBEAN CONSERVATION CORP	25	17,168	INVESTIGATING BLOOD MERCURY AND SELENIUM LEVELS AND PROTEIN ELECTROPHORESIS IN NESTING FEMALE LEATHERBACK SEA TURTLES (DERMOCHELYS CORIACEA) AND THE RELATIONSHIP TO NEST SUCCESS IN FLORIDA
GA DEPT OF AGRICULTURE	100	0	COMPANION PROGRAM INCOME ACCOUNT FOR 3331RE535075
US DEPARTMENT OF AGRICULTURE	45		NATIONAL ANIMAL HEALTH LABORATORY NETWORK:GA
22 2 2 1 1 1 1 1 1 1 1 1 1 1 1 1 1 1 1	15	200,000	

MILLER, DEBRA LEE

/D 4 4/15 42 1/15	% Credit	Total	T-4
ege/Department/Investigator/Sponsor	OSP	Amount	Title
CARIBBEAN CONSERVATION CORP	50	17,168	INVESTIGATING BLOOD MERCURY AND SELENIUM LEVELS AND PROTEIN ELECTROPHORESIS IN NESTING FEMALE LEATHERBACK SEA TURTLES (DERMOCHEL CORIACEA) AND THE RELATIONSHIP TO NEST SUCCESS IN FLORIDA
THOMPSON, LARRY J CARIBBEAN CONSERVATION CORP	25	17,168	INVESTIGATING BLOOD MERCURY AND SELENIUM LEVELS AND PROTEIN ELECTROPHORESIS IN NESTING FEMALE LEATHERBACK SEA TURTLES (DERMOCHEL CORIACEA) AND THE RELATIONSHIP TO NEST SUCCESS IN FLORIDA
VETERINARY MEDICINE-DEAN'S OFF			
ALLEN JR, DOUGLAS			
ARCH FOUNDATION	100		ARCH FOUNDATION VET MED SUPPORT FUND A881120
ARCH FOUNDATION	100	30,000	ARCH FOUNDATION VET MED SUPPORT FUND A881120
ARCH FOUNDATION	100	4,000	ARCH FOUNDATION COMPARATIVE MEDICAL RESEARCH FUND VET MED A911920
ARCH FOUNDATION	100	200	ARCH FOUNDATION COMPARATIVE MEDICAL RESEARCH FUND VET MED A911920
ARCH FOUNDATION	100	6,000	ARCH FOUNDATION COMPARATIVE MEDICAL RESEARCH FUND VET MED A911920
ARCH FOUNDATION	100	1,000	ARCH FOUNDATION COMPARATIVE MEDICAL RESEARCH FUND VET MED A911920
ARCH FOUNDATION	100	3,500	ARCH FOUNDATION VET MED ORIENTATION FUND A911370
UOFGA FOUNDATION	100	2,000	UGA FOUNDATION G.R.A.C.E. FUND 40R7280
UOFGA FOUNDATION	100	4,000	UGA FOUNDATION DE JOURNO EXOTICS & WILDLIFE_ENDOW 40G1070 7810700
UOFGA FOUNDATION	100	10,000	UGA FOUNDATION SUNDOWN SURGERY ENDOWMENT 40R6200 7106200
UOFGA FOUNDATION	100	58,968	UGA FOUNDATION GRA EDISON CHAIR IN POULTRY MEDICINE 7118700
UOFGA RESEARCH FOUNDATION INC	100	1,683	ROYALTY ACCOUNT FROM RESEARCH
UOFGA RESEARCH FOUNDATION INC	100	4,890	ROYALTY ACCOUNT FROM RESEARCH
UOFGA RESEARCH FOUNDATION INC	100	28,339	ROYALTY ACCOUNT FROM RESEARCH
UOFGA RESEARCH FOUNDATION INC	100	26,652	ROYALTY ACCOUNT FROM RESEARCH
ALLEN, SHEILA W			
ENDOWMENT	100	25,908	ENDOWMENT VET MED DEVELOPMENT SUPPORT FUND 7551GN375750
US DEPARTMENT OF AGRICULTURE	5	300,000	NATIONAL ANIMAL HEALTH LABORATORY NETWORK:GA
US DEPARTMENT OF AGRICULTURE	34	48,000	MSP/STUDENT EXPERIENTIAL LEARNING: PROVIDING OPPORTUNITIES FOR TO-BE-RECRUITED USDA MULTICULTURAL SCHOLARS TO ACQUIRE PUBLIC HEALTH TRAIN
US DEPARTMENT OF AGRICULTURE	100	114,583	SECTION 1433 ANIMAL HEALTH AND DISEASE RESEARCH FU NDS FY2007
DICKERSON JR, HARRY W			
MERCK COMPANY FOUNDATION	100	20,000	THE UNIVERSITY OF GEORGIA 2007 VETERINARY SCHOLARS PROGRAM: A RESEARCH TRAINING EXPERIENCE FOR VETERINARY STUDENTS
TETRAGENETICS, INC	100	5,000	CLININCAL VACCINE TRAIL TO TEST TETRAHYMENA AS A PROTECTIVE VACCINE AGAINST ICHTHYOPHTHIRIUS IN KOI III CHALLENGE
GLISSON, JOHN R			
UOFGA FOUNDATION	100	500	UGA FOUNDATION SA/WILDLIFE TREATMENT FUND 50R8150 9181500
UOFGA FOUNDATION	100		UGA FOUNDATION SA/WILDLIFE TREATMENT FUND 50R8150 9181500
UOFGA FOUNDATION	100		UGA FOUNDATION WHITEFOX FARMS 50R8940 9189400
UOFGA FOUNDATION	100	76,704	UGA FOUNDATION GRA CHAIR HEALTH/VACCCINE DEV_TRIPP 40R1840 7118400
MAHAFFEY, EDWARD A			
UOFGA FOUNDATION	100	10 000	UGA FOUNDATION-SMALL ANIMAL MEDICINE FUND 45R0690 8106900
UOFGA FOUNDATION	100	,	UGA FOUNDATION-SMALL ANIMAL MEDICINE FUND 4580000 8100000 UGA FOUNDATION-GA CANCER RES FOR PETS FUND 45R7030
NESBIT, RYAN A			
	100	400 000	RYAN NESBIT/CHIP SEMERJIAN VET MED BIODIGESTOR
ENDOWMENT	100	100,000	

	% Credit	Total	
College/Department/Investigator/Sponsor	OSP	Amount	Title
ENDOWMENT	100	50,000	COLL OF VET MED COM-ENDOWMENT 75-51-GN375-779
ENDOWMENT	100	150,000	COLL OF VET MED COM-ENDOWMENT 75-51-GN375-779
UOFGA FOUNDATION	100	200,000	ENDOWMENT-UGA FOUNDATION VET MED ALUMNI FUND 45D6950 8569500
UOFGA FOUNDATION	100	14,128	WARFIELD AVIAN MED SF - UGA FOUNDATION 40S9600 7296000
UOFGA FOUNDATION	100	547	UGA FOUNDATION-VETERINARY DIAGNOSTIC LAB TIFTON 50R5410 9154100
UOFGA FOUNDATION	100	-662	ENDOWMENT-UGA FOUNDATION SUNDOWN SURGERY FUND 45R5800 8158000
UOFGA FOUNDATION	100	29,297	UGA FOUNDATION-AVIAN MEDICINE SUPPORT FUND 45R3420 8134200
UOFGA FOUNDATION	100	13,700	UGA FOUNDATION-AVIAN MEDICINE SUPPORT FUND 45R3420 8134200
TOLBERT, PAULA C			
SREB BD CONTROL SOUTHERN RGN	100	18 600	SREB ALLOCATION
UOFGA FOUNDATION	100	,	VET MED TEACHING HOSPITAL DISCRETIONARY FUND
WILDLIFE DISEASE STUDY			
CORN, JOSEPH L	20	150,000	WILDLIEF GEDVICEG DIGE AGE TO A DUNC
US DEPARTMENT OF AGRICULTURE US DEPARTMENT OF AGRICULTURE	20 20	,	WILDLIFE SERVICES DISEASE TRAINING COOPERATIVE AGREEMENT FOR DEVELOPING AND EVALUATION OF DATA RELATIVE
US DEPARTMENT OF AGRICULTURE	20	350,000	TO DISEASE RELATIONSHIPS THAT MAY SIMULTANEOUSLY INVOLVE WILDLIFE, DOMESTIC LIVESTOCK AND POULTRY
US DEPARTMENT OF AGRICULTURE	99	200,000	EXOTIC ANTHROPOD SURVEILLANCE IN THE SOUTHEASTERN UNITED STATES AND PUERTO RICO
US DEPARTMENT OF AGRICULTURE	90	103,092	DISTRIBUTION OF PSEUDORABIES VIRUS AND BRUCELLA SUIS IN FERAL SWINE
FISCHER, JOHN R			
GA DEPT OF HUMAN RESOURCES	5	61,012	VECTOR-BORNE DISEASE SURVEILLANCE - WILD BIRD AND MOSQUITO DIAGNOSTIC SUPPORT
MORRIS ANIMAL FOUNDATION	25	7,900	HPAI WILD BIRDS: POTENTIAL FOR A NEW WILDLIFE DISEASE OR DEAD END
US DEPARTMENT OF AGRICULTURE	40	150,000	WILDLIFE SERVICES DISEASE TRAINING
US DEPARTMENT OF AGRICULTURE	40	350,000	
			TO DISEASE RELATIONSHIPS THAT MAY SIMULTANEOUSLY INVOLVE WILDLIFE, DOMESTIC LIVESTOCK AND POULTRY
US DEPARTMENT OF AGRICULTURE	1	200,000	EXOTIC ANTHROPOD SURVEILLANCE IN THE SOUTHEASTERN UNITED STATES AND PUERTO RICO
US DEPARTMENT OF AGRICULTURE	5	103,092	DISTRIBUTION OF PSEUDORABIES VIRUS AND BRUCELLA SUIS IN FERAL SWINE
US DEPARTMENT OF INTERIOR	25	231,500	INVESTIGATION OF AND ASSISTANCE WITH WILDLIFE DISEASE PROBLEMS IN THE SOUTHEASTERN REGION OF THE UNITED STATES
US DEPARTMENT OF INTERIOR	25	8,761	INVESTIGATIONS OF AND ASSISTANCE WITH WILDLIFE DISEASE PROBLEMS IN THE SOUTHEASTERN REGION OF THE UNITED STATES
US DEPARTMENT OF INTERIOR	50	51,762	DISEASE TRAINING OF WILDLIFE BIOLOGISTS
US DEPARTMENT OF INTERIOR	100	1,196	PROGRAM INCOME ACCOUNT FOR 1031RE694082 BROKE PROPOSAL SEQUENCE TO SEPERATE FROM OVPR AWARDS
US DEPARTMENT OF INTERIOR	100	-1,196	PROGRAM INCOME ACCOUNT FOR 1031RE694082 BROKE PROPOSAL SEQUENCE TO SEPERATE FROM OVPR AWARDS
US DEPARTMENT OF INTERIOR	100	2,188	PROGRAM INCOME ACCOUNT FOR 1031RE694082 BROKE PROPOSAL SEQUENCE TO SEPERATE FROM OVPR AWARDS
US DEPARTMENT OF INTERIOR	100	6,885	PROGRAM INCOME ACCOUNT FOR 1031RE694082 BROKE PROPOSAL SEQUENCE TO SEPERATE FROM OVPR AWARDS
US DEPARTMENT OF INTERIOR	100	6,097	PROGRAM INCOME ACCOUNT FOR 1031RE694082 BROKE PROPOSAL SEQUENCE TO SEPERATE FROM OVPR AWARDS
US DEPARTMENT OF INTERIOR	100	2,643	PROGRAM INCOME ACCOUNT FOR 1031RE694082 BROKE PROPOSAL SEQUENCE TO SEPERATE FROM OVPR AWARDS
VARIOUS OTHER STATES	40	235,980	SOUTHEASTERN COOPERATIVE WILDLIFE DISEASE STUDY
VARIOUS OTHER STATES	40	21,080	SOUTHEASTERN COOPERATIVE WILDLIFE DISEASE STUDY
VARIOUS OTHER STATES	40	115,795	SOUTHEASTERN COOPERATIVE WILDLIFE DISEASE STUDY
VARIOUS OTHER STATES	40	15,000	SOUTHEASTERN COOPERATIVE WILDLIFE DISEASE STUDY
VARIOUS OTHER STATES	40	17,500	SOUTHEASTERN COOPERATIVE WILDLIFE DISEASE STUDY
VARIOUS OTHER STATES	40	52,860	SOUTHEASTERN COOPERATIVE WILDLIFE DISEASE STUDY

 $\mathbf{KEEL}, \mathbf{M} \ \mathbf{KEVIN}$

US DEPARTMENT OF AGRICULTURE US DEPARTMENT OF AGRICULTURE US DEPARTMENT OF AGRICULTURE US DEPARTMENT OF INTERIOR US DEPARTMENT OF INTERIOR	20 20	,	WILDLIFE SERVICES DISEASE TRAINING
US DEPARTMENT OF AGRICULTURE US DEPARTMENT OF INTERIOR		,	
US DEPARTMENT OF INTERIOR	20	250,000	G0.0000 + MV. M. + O0.000 MV. M. + C
US DEPARTMENT OF INTERIOR			COOPERATIVE AGREEMENT FOR DEVELOPING AND EVALUATION OF DATA RELATI
		220,000	TO DISEASE RELATIONSHIPS THAT MAY SIMULTANEOUSLY INVOLVE WILDLIFE,
			DOMESTIC LIVESTOCK AND POULTRY
US DEPARTMENT OF INTERIOR	25	231,500	INVESTIGATION OF AND ASSISTANCE WITH WILDLIFE DISEASE PROBLEMS IN THE
US DEPARTMENT OF INTERIOR			SOUTHEASTERN REGION OF THE UNITED STATES
	25	8,761	INVESTIGATIONS OF AND ASSISTANCE WITH WILDLIFE DISEASE PROBLEMS IN THE
			SOUTHEASTERN REGION OF THE UNITED STATES
US DEPARTMENT OF INTERIOR	50	51,762	DISEASE TRAINING OF WILDLIFE BIOLOGISTS
VARIOUS OTHER STATES	20	235,980	SOUTHEASTERN COOPERATIVE WILDLIFE DISEASE STUDY
VARIOUS OTHER STATES	20	,	SOUTHEASTERN COOPERATIVE WILDLIFE DISEASE STUDY
VARIOUS OTHER STATES	20		SOUTHEASTERN COOPERATIVE WILDLIFE DISEASE STUDY
VARIOUS OTHER STATES	20	,	SOUTHEASTERN COOPERATIVE WILDLIFE DISEASE STUDY
VARIOUS OTHER STATES	20	,	SOUTHEASTERN COOPERATIVE WILDLIFE DISEASE STUDY
VARIOUS OTHER STATES	20	52,860	SOUTHEASTERN COOPERATIVE WILDLIFE DISEASE STUDY
MEAD, DANIEL G			
CENTER FOR DISEASE CONTROL	20	663,801	AVIAN INFLUENZA VIRUSES IN THE ENVIRONMENT: WHAT IS THE PROBABILITY OF
			HUMAN CONTACT AND TRANSMISSION?
CENTER FOR DISEASE CONTROL	20	211,165	AVIAN INFLUENZA VIRUSES IN THE ENVIRONMENT: WHAT IS THE PROBABILITY OF
			HUMAN CONTACT AND TRANSMISSION
GA DEPT OF HUMAN RESOURCES	65	61,012	VECTOR-BORNE DISEASE SURVEILLANCE - WILD BIRD AND MOSQUITO DIAGNOSTIC
			SUPPORT
US DEPARTMENT OF AGRICULTURE	49	40,000	THE ROLE OF INSECT VECTOR TRANSMISSION IN THE PATHOGENESIS OF VESICULA
			STOMATITIS VIRUS
US DEPARTMENT OF AGRICULTURE	10	350,000	COOPERATIVE AGREEMENT FOR DEVELOPING AND EVALUATION OF DATA RELATI
			TO DISEASE RELATIONSHIPS THAT MAY SIMULTANEOUSLY INVOLVE WILDLIFE,
			DOMESTIC LIVESTOCK AND POULTRY
US DEPARTMENT OF AGRICULTURE	30	280,000	DETERMINATION OF THE FREQUENCY, PATHOLOGY AND ENVIRONMENTAL
			PERSISTENCE OF AVIAN INFLUENZA VIRUSES OF WILD BIRDS
US DEPARTMENT OF AGRICULTURE	30	280,000	DETERMINATION OF THE FREQUENCY, PATHOLOGY AND ENVIRONMENTAL
		,	PERSISTENCE OF AVIAN INFLUENZA VIRUSES OF WILD BIRDS
US DEPARTMENT OF INTERIOR	25	231 500	INVESTIGATION OF AND ASSISTANCE WITH WILDLIFE DISEASE PROBLEMS IN THE
OS DEL ARTMENT OF INTERIOR	23	231,300	SOUTHEASTERN REGION OF THE UNITED STATES
US DEPARTMENT OF INTERIOR	25	8 761	INVESTIGATIONS OF AND ASSISTANCE WITH WILDLIFE DISEASE PROBLEMS IN THE
US DEFARTMENT OF INTERIOR	23	0,701	SOUTHEASTERN REGION OF THE UNITED STATES
VARIOUS OTHER STATES	20	225.090	SOUTHEASTERN COOPERATIVE WILDLIFE DISEASE STUDY
		,-	
VARIOUS OTHER STATES	20	,	SOUTHEASTERN COOPERATIVE WILDLIFE DISEASE STUDY
VARIOUS OTHER STATES	20		SOUTHEASTERN COOPERATIVE WILDLIFE DISEASE STUDY
VARIOUS OTHER STATES	20	15,000	SOUTHEASTERN COOPERATIVE WILDLIFE DISEASE STUDY
VARIOUS OTHER STATES	20	17,500	SOUTHEASTERN COOPERATIVE WILDLIFE DISEASE STUDY
VARIOUS OTHER STATES	20	52,860	SOUTHEASTERN COOPERATIVE WILDLIFE DISEASE STUDY
STALLKNECHT, DAVID E			
CENTER FOR DISEASE CONTROL	30	663 801	AVIAN INFLUENZA VIRUSES IN THE ENVIRONMENT: WHAT IS THE PROBABILITY OF
CEIVIER FOR DISEASE COIVIRGE	30	003,001	HUMAN CONTACT AND TRANSMISSION?
CENTED FOR DISEASE CONTROL	20	211 165	
CENTER FOR DISEASE CONTROL	30	211,103	AVIAN INFLUENZA VIRUSES IN THE ENVIRONMENT: WHAT IS THE PROBABILITY OF HUMAN CONTACT AND TRANSMISSION
GA DEPT OF HUMAN RESOURCES	25	61.012	VECTOR-BORNE DISEASE SURVEILLANCE - WILD BIRD AND MOSQUITO DIAGNOSTIC
GA DEFT OF HOMAN RESOURCES	23	01,012	SUPPORT
MODDIC ANIMAL EQUINDATION	100	20.797	
MORRIS ANIMAL FOUNDATION	100	30,787	THE ROLE OF AQUATIC ENVIRONMENT IN AVIAN INFLUENZA VIRUS PERSISTENCE A SUBTYPE DIVERSITY
LIC DEDARTMENT OF A CRICILITUDE	2	40.000	
US DEPARTMENT OF AGRICULTURE	2	40,000	THE ROLE OF INSECT VECTOR TRANSMISSION IN THE PATHOGENESIS OF VESICULA STOMATITIS VIRUS
HE DEDARTMENT OF ACRICULTURE	10	250,000	
US DEPARTMENT OF AGRICULTURE	10	350,000	COOPERATIVE AGREEMENT FOR DEVELOPING AND EVALUATION OF DATA RELATI
			TO DISEASE RELATIONSHIPS THAT MAY SIMULTANEOUSLY INVOLVE WILDLIFE,
THE DEDARDENGE OF A CONCURRENCE	40	200.000	DOMESTIC LIVESTOCK AND POULTRY DETERMINATION OF THE ERECHENCY, PATHOLOGY, AND ENVIRONMENTAL
US DEPARTMENT OF AGRICULTURE	40	280,000	DETERMINATION OF THE FREQUENCY, PATHOLOGY AND ENVIRONMENTAL
			PERSISTENCE OF AVIAN INFLUENZA VIRUSES OF WILD BIRDS
US DEPARTMENT OF AGRICULTURE	40	200.00-	DETERMINATION OF THE FREQUENCY, PATHOLOGY AND ENVIRONMENTAL

	% Credit	Total	
College/Department/Investigator/Sponsor	OSP	Amount	Title
US DEPARTMENT OF AGRICULTURE	5	103,092	DISTRIBUTION OF PSEUDORABIES VIRUS AND BRUCELLA SUIS IN FERAL SWINE
YABSLEY, MICHAEL JOHN			
US DEPARTMENT OF AGRICULTURE	20	150,000	WILDLIFE SERVICES DISEASE TRAINING
US DEPARTMENT OF INTERIOR	25	231,500	INVESTIGATION OF AND ASSISTANCE WITH WILDLIFE DISEASE PROBLEMS IN THE SOUTHEASTERN REGION OF THE UNITED STATES
US DEPARTMENT OF INTERIOR	25	8,761	INVESTIGATIONS OF AND ASSISTANCE WITH WILDLIFE DISEASE PROBLEMS IN THE SOUTHEASTERN REGION OF THE UNITED STATES
COOPERATIVE EXTENSION SERVICE	Z.		
AG & APPLIED ECONOMICS-CES			
FONSAH, ESENDUGUE GREG			
UNIVERSITY OF FLORIDA	25	114,763	ORGANIC PRODUCTION OF BLUEBERRIES IN THE SOUTHEASTERN UNITED STATES: DEVELOPMENT OF BEST MANAGEMENT PRACTICES (USDA)
US DEPARTMENT OF AGRICULTURE	5	565,245	ASSISTING VEGETABLE GROWERS IN THE ADOPTION OF METHYL BROMIDE ALTERNATIVES FOR WEEDS, DISEASES AND NEMATODES
LACY, RICHARD CURTIS			
US DEPARTMENT OF AGRICULTURE	25	9,841	HELPING COW-CALF PRODUCERS IN GEORGIA MANAGE RISK THROUGH INCREASED USE OF TECHNOLOGY TO INCREASE PRODUCTION EFFICIENCY
VARIOUS-INCOME	100	3,000	VARIOUS RESEARCH DOZIER
MCKISSICK, JOHN C			
NATIONAL PEANUT BOARD	25	35,000	SCREENING OF BIODIESEL FROM CURRENTLY UTILIZED PEANUT VARIETIES
SHURLEY JR, WILLIAM D			
GA COMMODITY COMM COTTON	100	15,000	CONSERVATION, PROFITABILITY AND POLICY
SMITH, NATHANIEL B			
GA COMMODITY COMM PEANUTS	100	18,000	ECONOMIC ANALYSIS OF THE PRODUCTION RESEARCH FOR THE SOUTHEAST PEANUT PRODUCERS
ANIMAL SCIENCE - CES			
BASS, THOMAS M			
GA DEPT OF AGRICULTURE	51	2,500	ANIMAL FEEDING OPERATION PROGRAMS-EDUCATION AND TECHNICAL SUPPORT RE: MOU WITH GA EPD: RULES GOVERNING AFO RULES 40-16-5
GA DEPT OF NATURAL RESOURCES	5	434,720	AGRICULTURAL POLLUTION PREVENTION PROGRAM
US DEPARTMENT OF AGRICULTURE	25	104,606	USING ENVIRONMENT MANAGEMENT SYSTEMS TO ENHANCE FARMER ENVIRONMENTAL AWARENESS AND IMPLEMENT OF INNOVATIVE RESOURCE CONSERVATION PRACTICES
ELY, LANE O			
UNIVERSITY OF FLORIDA	100	2,750	DAIRY BUSINESS ANALYSIS PROJECT-GEORGIA 2006
UNIVERSITY OF FLORIDA	10	20,000	ANIONIC SALTS PRE-PARTUM AND SUPPLEMENTAL FAT POST PARTUM TO IMPROVE HEALTH AND PRODUCTIVITY OF LACTATING DAIRY CATTLE
UNIVERSITY OF FLORIDA	100	2,750	DIARY BUSINESS ANALYSIS PROJECT - GEORGIA - 2007

	% Credit	Total	
ege/Department/Investigator/Sponsor	OSP	Amount	Title
GRAVES, WILLIAM M			
UNIVERSITY OF FLORIDA	5	20,000	ANIONIC SALTS PRE-PARTUM AND SUPPLEMENTAL FAT POST PARTUM TO IMPROVE HEALTH AND PRODUCTIVITY OF LACTATING DAIRY CATTLE
HEUSNER, GARY L			
AM COL OF VET INTERNAL MED FND	10	12,573	RELATIVE ADRENAL INSUFFICIENCY IN CRITICALLY ILL NEONATAL FOALS
ROSSI, JOHNNY E			
US DEPARTMENT OF AGRICULTURE	75	9,841	HELPING COW-CALF PRODUCERS IN GEORGIA MANAGE RISK THROUGH INCREASED U. OF TECHNOLOGY TO INCREASE PRODUCTION EFFICIENCY
VARIOUS-INCOME	100	800	VARIOUS RESEARCH GIFTS IN SUPPORT OF DR. ROSSI'S RESEARCH PROGRAM.
SILCOX, RONALD E			
GA DEPT OF AGRICULTURE	100	198,918	ENHANCEMENT OF LIVESTOCK PRODUCER AWARENESS OF NATIONAL ANIMAL IDENTIFICATION SYSTERM (NAIS)
ASSISTANT DEAN/GRIFFIN CAMPUS			
BAUSKE, ELLEN M			
US DEPARTMENT OF AGRICULTURE	20	64,426	COMPOUNDING THE IMPACT: TRAIN THE TRAINER URBAN FORESTRY EDUCATION
US DEPARTMENT OF LABOR	40	163,554	SAFETY TRANING FOR THE LANDSCAPE INDUSTRY: TARGETING HISPANIC WORKERS AND MIDDLE MANAGEMENT
US DEPARTMENT OF LABOR	100	0	PROGRAM INCOME ACCOUNT W/ 2631RE675147
LANDRY JR, GILBERT W			
US DEPARTMENT OF AGRICULTURE	20	64,426	COMPOUNDING THE IMPACT: TRAIN THE TRAINER URBAN FORESTRY EDUCATION
ASSOC DEAN FOR EXTENSION GARBER, MELVIN P			
ASSN COUNTY COMM'S OF GEORGIA	50	25 000	ACCG-CE LIAISON POSITION
CLEMSON UNIVERSITY	100		SOUTHERN REGION WATER QUALITY COORDINATION PROJECT
VARIOUS OTHER STATES	100		CHILDREN'S ENVIRONMENTAL HEALTH STATE COORDINATOR DEVELOPMENT.
VARIOUS OTHER STATES	100	13,101	OUTREACH AND EDUCATION PROGRAM(EPA)
HUBBARD, WILLIAM G			
US DEPARTMENT OF AGRICULTURE	100	30,000	THE FOREST ENVIRONMENTAL THREAT HYPERTEXT ENCYCLOPEDIA PROJECT
US DEPARTMENT OF AGRICULTURE	80	21,000	UFSE PROGRAMMING SUPPORT AND ENHANCEMENTS - 2006
US DEPARTMENT OF AGRICULTURE	5	64,426	COMPOUNDING THE IMPACT: TRAIN THE TRAINER URBAN FORESTRY EDUCATION
US DEPARTMENT OF AGRICULTURE	25	135,488	DEVELOPMENT AND IMPLEMENTATION OF A PROTOTYPE FOR NATIONWIDE URBAN FOREST DATABASE: A PROTOTYPE FOR THE SOUTHEASTERN US
US DEPARTMENT OF AGRICULTURE	100	50,000	RNGR INFORMATION TECHONOLOGY PROJECT
USDA FOREST SERVICE	100	285,780	THE SOUTHERN PINE BEETLE HYPERTEXT ENCYCLOPEDIA PROJECT
USDA FOREST SERVICE	80	21,000	UFSE WEBSITE ENHANCEMENTS AND SUPPORT: PHASE II
USDA FOREST SERVICE	100	40,000	SOUTHERN REGIONAL EXTENSION FORESTER TRAVEL AND SUPPORT GRANT
CDADIZC DEVEDIA			
SPARKS, BEVERLY	100	110 570	COLUTHED N DECIONAL EVTENDION CORECTED
VARIOUS OTHER STATES VARIOUS OTHER STATES	100 100		SOUTHERN REGIONAL EXTENSION FORESTER SOUTHERN REGIONAL EXTENSION FORESTER
TYSON, ANTHONY WILLIE			
US DEPARTMENT OF AGRICULTURE	16	211,600	UTILIZING WIND AND SOLAR POWER FOR ALTERNATIVE WATER SUPPLY FOR CATTLE
			COASTAL GEORGIA

BELLOWS, BARBARA CAROL GA DEPT OF NATURAL RESOURCES US DEPARTMENT OF AGRICULTURE CZARICK III, MICHAEL US POULTRY & EGG ASSOCIATION VARIOUS-INCOME VARIOUS-INCOME GASKIN, JULIA WEBB GA DEPT OF NATURAL RESOURCES NORTH CAROLINA STATE UNIV	16 25 15 100 100	104,606	AGRICULTURAL POLLUTION PREVENTION PROGRAM USING ENVIRONMENT MANAGEMENT SYSTEMS TO ENHANCE FARMER ENVIRONMENTAL AWARENESS AND IMPLEMENT OF INNOVATIVE RESOURCE CONSERVATION PRACTICES
GASKIN, JULIA WEBB GA DEPT OF NATURAL RESOURCES US DEPARTMENT OF AGRICULTURE CZARICK III, MICHAEL US POULTRY & EGG ASSOCIATION VARIOUS-INCOME GASKIN, JULIA WEBB GA DEPT OF NATURAL RESOURCES	25 15 100	104,606	USING ENVIRONMENT MANAGEMENT SYSTEMS TO ENHANCE FARMER ENVIRONMENTAL AWARENESS AND IMPLEMENT OF INNOVATIVE RESOURCE
GA DEPT OF NATURAL RESOURCES US DEPARTMENT OF AGRICULTURE CZARICK III, MICHAEL US POULTRY & EGG ASSOCIATION VARIOUS-INCOME VARIOUS-INCOME GASKIN, JULIA WEBB GA DEPT OF NATURAL RESOURCES	25 15 100	104,606	USING ENVIRONMENT MANAGEMENT SYSTEMS TO ENHANCE FARMER ENVIRONMENTAL AWARENESS AND IMPLEMENT OF INNOVATIVE RESOURCE
US DEPARTMENT OF AGRICULTURE CZARICK III, MICHAEL US POULTRY & EGG ASSOCIATION VARIOUS-INCOME VARIOUS-INCOME GASKIN, JULIA WEBB GA DEPT OF NATURAL RESOURCES	25 15 100	104,606	USING ENVIRONMENT MANAGEMENT SYSTEMS TO ENHANCE FARMER ENVIRONMENTAL AWARENESS AND IMPLEMENT OF INNOVATIVE RESOURCE
US POULTRY & EGG ASSOCIATION VARIOUS-INCOME VARIOUS-INCOME GASKIN, JULIA WEBB GA DEPT OF NATURAL RESOURCES	100	45,571	
VARIOUS-INCOME VARIOUS-INCOME GASKIN, JULIA WEBB GA DEPT OF NATURAL RESOURCES	100	45,571	
VARIOUS-INCOME GASKIN, JULIA WEBB GA DEPT OF NATURAL RESOURCES			MONITORING AMMONIA AND PARTICULATE MATTER CONCENTRATIONS AT PROPERCE LINES (WINTER MEASUREMENTS)
GASKIN, JULIA WEBB GA DEPT OF NATURAL RESOURCES	100	1,000	VARIOUS GIFTS
GA DEPT OF NATURAL RESOURCES		2,000	VARIOUS GIFTS
NORTH CAROLINA STATE UNIV	25	434,720	AGRICULTURAL POLLUTION PREVENTION PROGRAM
	12	17,090	USE OF CHAR AND ACTIVE CARBON FOR THE REDUCTION OF NH3 EMISSIONS FROM POULTRY WASTES
HARRISON, KERRY A			
ALBANY STATE UNIVERSITY	50	316,122	AGRICULTURAL WATER CONSERVATION GIS MAPPING PROJECT FOR GEORGIA SO WATER CONSERVATION COMMISSION
HAWKINS, GARY L			
GA COMMODITY COMM PEANUTS	30	10,000	COMPARING SOIL MOISTURE SENSORS FOR PEANUT IRRIGATION SCHEDULING
GA DEPT OF NATURAL RESOURCES	17	434,720	AGRICULTURAL POLLUTION PREVENTION PROGRAM
US DEPARTMENT OF AGRICULTURE	25	104,606	USING ENVIRONMENT MANAGEMENT SYSTEMS TO ENHANCE FARMER ENVIRONMENTAL AWARENESS AND IMPLEMENT OF INNOVATIVE RESOURCE CONSERVATION PRACTICES
US DEPARTMENT OF AGRICULTURE	20	211,600	UTILIZING WIND AND SOLAR POWER FOR ALTERNATIVE WATER SUPPLY FOR CAT COASTAL GEORGIA
US DEPARTMENT OF AGRICULTURE	90	15,237	CONSERVATION WORKSHOPS AND FIELD DAYS FOR PROMOTING BETTER USE OF NATURAL RESOURCES
RAINS, GLEN C			
US DEPARTMENT OF AGRICULTURE	100	146,668	AGRABILITY IN GEORGIA: ASSISTIVE TECHNOLOGY PROGRAM FOR FARMERS WIT DISABILITIES
RISSE, LAWRENCE MARK			
AMERICAN SOC OF MECHANICAL ENG	50	1,500	ASME SCHOLARSHIP ACCOUNT
GA DEPT OF AGRICULTURE	25	,	ANIMAL FEEDING OPERATION PROGRAMS-EDUCATION AND TECHNICAL SUPPORT MOU WITH GA EPD: RULES GOVERNING AFO RULES 40-16-5
GA DEPT OF HUMAN RESOURCES	30	,	DHR ENVIRONMENTAL HEALTH SPECIALIST TRAINING PROGRAM
GA DEPT OF NATURAL RESOURCES	20	,	AGRICULTURAL POLLUTION PREVENTION PROGRAM
GA INSTITUTE OF TECHNOLOGY	100	,	INVESTIGATING THE USE OF COMPOST IN SEDIMENT AND EROSION CONTROL UNICONCENTRATED FLOW CONDITIONS
GA SOIL/WATER CONSERVATION COM	50		POULTRY LITTER TRADING STUDY ED ACTION ATION AND DYDOL YOU TO PRODUCE ENERGY EFFICIENT VALUE ADDRESS.
NORTH CAROLINA STATE UNIV	34		FRACTIONATION AND PYROLYSIS TO PRODUCE ENERGY EFFICIENT VALUE ADDED PRODUCTS FROM POULTRY LITTER SOUTHERN DECION EXTENSION WATER QUALITY PROJECT USDA. GENEES
TEXAS COOPERATIVE EXTENSION	100		SOUTHERN REGION EXTENSION WATER QUALITY PROJECT USDA - CSREES
TEXAS COOPERATIVE EXTENSION	10	,	SOUTHERN REGION DOWN-WELL CAMERA TEAM
TEXAS COOPERATIVE EXTENSION TEXAS COOPERATIVE EXTENSION	25 5		SOUTHERN REGION EXTENSION WATER QUALITY PROJECT USDA - CSREES: FIELD SCALE TESTING OF MATURE WASTEWATER DRAINFIELD SYSTEMS VIDEO EDUCATION AND MARKETING FOR SOIL TESTING AS A BEST MANAGEMEN'
US DEPARTMENT OF AGRICULTURE	25	,	PRACTICE IN THE SOUTHERN REGION USING ENVIRONMENT MANAGEMENT SYSTEMS TO ENHANCE FARMER
		ŕ	ENVIRONMENTAL AWARENESS AND IMPLEMENT OF INNOVATIVE RESOURCE CONSERVATION PRACTICES
US ENVIRONMENTAL PROTECTN AGCY	26	58,000	ENERGY AND BIO-OIL PRODUCTION FROM POULTRY LITTER USING FRACTIONATION AND PYROLSIS
SEYMOUR, ROSE MARY			
GA DEPT OF NATURAL RESOURCES	17	424 700	AGRICULTURAL POLLUTION PREVENTION PROGRAM

	% Credit	Total	
College/Department/Investigator/Sponsor	OSP	Amount	Title
SUMNER, PAUL E			
GA COMMODITY COMM FOR CORN	50	3,000	AGENT AND GROWER TRAINING FOR POST-HARVEST HANDLING CORN
GA COMMODITY COMM FOR CORN	50	4,000	NON-CHEMICAL METHOD FOR CONTROLLING MAIZE WEEVILS IN STORED CORN
GA FRUIT AND VEGETABLE FDN	10	7,500	MULTI-DISCIPLINE RESEARCH TO BE CONDUCTED AT THE TIFTON VEGETABLE PARK DURING THE SPRING AND FALL OF 2007
US DEPARTMENT OF AGRICULTURE	5	565,245	ASSISTING VEGETABLE GROWERS IN THE ADOPTION OF METHYL BROMIDE ALTERNATIVES FOR WEEDS, DISEASES AND NEMATODES
WORLEY, JOHN W			
GA DEPT OF AGRICULTURE	24	2,500	ANIMAL FEEDING OPERATION PROGRAMS-EDUCATION AND TECHNICAL SUPPORT RE: MOU WITH GA EPD: RULES GOVERNING AFO RULES 40-16-5
GA ENV FACILITIES AUTHORITY	100	70,000	CONSERVATION OF ENERGY IN AGRICULTURE - 2007
NORTH CAROLINA STATE UNIV	33	20,000	FRACTIONATION AND PYROLYSIS TO PRODUCE ENERGY EFFICIENT VALUE ADDED PRODUCTS FROM POULTRY LITTER
US ENVIRONMENTAL PROTECTN AGCY	25	58,000	ENERGY AND BIO-OIL PRODUCTION FROM POULTRY LITTER USING FRACTIONATION AND PYROLSIS
US POULTRY & EGG ASSOCIATION	5	45,571	MONITORING AMMONIA AND PARTICULATE MATTER CONCENTRATIONS AT PROPERTY FENCE LINES (WINTER MEASUREMENTS)
VARIOUS-INCOME	100	300	VARIOUS INCOME
CAES BUSINESS OFFICE-CES EASON, MARCUS A			
VARIOUS-INCOME	100	13,000	VARIOUS INCOME
VARIOUS-INCOME	100	,	VARIOUS INCOME
PRICE, GREGORY C			
ASSN COUNTY COMM'S OF GEORGIA	50	25,000	ACCG-CE LIAISON POSITION
ASSIVED IN LEGITING SOF GEORGIA	30	23,000	ACCO-CE LIAISON FOSITION
SPARKS, BEVERLY			
FORT VALLEY STATE UNIVERSITY	100	21,966	PROGRAM DEVELOPMENT AND ACCOUNTABILITY COORDINATOR
CROP AND SOIL SCIENCES-CES			
BEASLEY, JOHN P			
AUBURN UNIVERSITY	100	76,179	TRI-STATE JOINT PEANUT RESEARCH-AL
GA COMMODITY COMM PEANUTS	100	7,000	A SYSTEM-BASED APPROACH TO EVALUATING THE BENEFITS OF CONSERVATION TILLAGE IN THE SOUTHERN COASTAL PLAIN
GA COMMODITY COMM PEANUTS	2	15,000	LARGE-SEEDED RUNNER-TYPE CULTIVAR RESPONSE TO SUPPLEMENTAL CALCIUM
GA COMMODITY COMM PEANUTS	100	25,000	EVALUATION OF NEWLY RELEASED CULTIVARS FOR ADAPTABILITY TO SOUTHEAST GROWERS FIELDS
GA COMMODITY COMM PEANUTS	100	10,000	INFLUENCE OF KILL DATE, TILLAGE AND TEMIK ON PEANUTS AFTER BAHIAGRASS
GA COMMODITY COMM PEANUTS	10	15,000	DETERMINATION OF CO2 NOCTURNAL RESPIRATION AND MICROCLIMATIC PARAMETERS FOR USE IN AN EARLY WARNING DETECTION OF ENVIRONMENTAL STRESS IN PEANUTS
GA COMMODITY COMM PEANUTS	100	5,000	INFLUENCE OF KILL DATE (FALL VS. SPRING) AND TILLAGE ON PEANUTS AFTER BAHLAGRASS
GA COMMODITY COMM PEANUTS	100	10,000	TRI-STATES PROJECT TO EVALUATE THE NEED FOR PEANUT INOCULUM IN THE NON-TRADITIONAL AREAS OF PEANUT PRODUCTION
GA COMMODITY COMM PEANUTS	100	6,000	
VARIOUS-INCOME	100	4,500	VARIOUS RESEARCH GIFTS FOR DR. BEASLEY
BROWN, STEVEN M			
GA COMMODITY COMM COTTON	100	12,570	COTTON IRRIGATION AND DEFOLIATION MANAGEMENT USING REMOTE SENSING
GA COMMODITY COMM COTTON	100	51,000	COTTON CROP MANAGEMENT AND PHYSIOLOGY
US DEPARTMENT OF AGRICULTURE	50	101,090	ACQUISITION OF GOODS AND SERVICES
US DEPARTMENT OF AGRICULTURE	100	5,000	ACQUISTION OF GOODS AND SERVICES
US DEPARTMENT OF AGRICULTURE	100	-5,000	ACQUISTION OF GOODS AND SERVICES

CULPEPPER, ALFRED STANLEY

/Department/Investigator/Sponsor	% Credit OSP	Total Amount	Title
COTTON FDN/NATL COTTON COUNCIL	34	18.000	MANAGING GLYPHOSATE-RESISTANT PALMER AMARANTH IN GEORGIA COTTON
COTTON TEN/NATE COTTON COONCIL	34	18,000	MANAGING GETT HOSATE-RESISTANT FALMER AMARANTIT IN GEORGIA COTTON
COTTON INCORPORATED	100	17,500	MANAGING GLYPHOSATE-RESISTANT PALMER AMARANTH IN GEORGIA
GA COMMODITY COMM COTTON	100	35,000	MANAGING GLYPHOSATE-RESISTANT PALMER AMARANTH IN GEORGIA COTTON(TI GREY AND TED WEBSTER)
GA FRUIT AND VEGETABLE FDN	40	7,500	MULTI-DISCIPLINE RESEARCH TO BE CONDUCTED AT THE TIFTON VEGETABLE PAREDURING THE SPRING AND FALL OF 2007
MONSANTO	100	15,000	DICAMBA TOLERANT COTTON - LEVEL O EFFICACY TESTING
NORTH CAROLINA STATE UNIV	20	15,000	DEVELOPMENT OF A PMSP FOR TOMATO AND PEPPER IN GA AND SC IN PREPARATION FOR RAMP
UNIVERSITY OF FLORIDA	100	2,500	IR-4 LIAISON SUPPORT TO PROVIDE TRAINING TO STATE PARTICIPANTS
UNIVERSITY OF FLORIDA	100	8,000	HERBICIDE EVALUATION IN CABBAGE, TURNIP AND MUSTARD
US DEPARTMENT OF AGRICULTURE	50	565,245	ASSISTING VEGETABLE GROWERS IN THE ADOPTION OF METHYL BROMIDE ALTERNATIVES FOR WEEDS, DISEASES AND NEMATODES
VARIOUS-INCOME	100	27,500	VARIOUS INCOME
VARIOUS-INCOME	100	27,500	VARIOUS INCOME
VARIOUS-INCOME	100	20,000	VARIOUS INCOME
VARIOUS-INCOME	100	2,500	VARIOUS INCOME
VARIOUS-INCOME	100	18,065	VARIOUS INCOME
VARIOUS-INCOME	100	9,000	VARIOUS INCOME
VARIOUS-INCOME	100		VARIOUS INCOME
VARIOUS-INCOME	100		VARIOUS INCOME
THROOD-INCOME	100	55,000	THROOD I TEOME
HARRIS JR, GLENDON H			
GA COMMODITY COMM PEANUTS	42	15,000	LARGE-SEEDED RUNNER-TYPE CULTIVAR RESPONSE TO SUPPLEMENTAL CALCIUM
VARIOUS-INCOME	100	1,500	VARIOUS INCOME
JOST, PHILIP H			
NORTH CAROLINA STATE UNIV	25	79,560	NATIONAL LEGUME RISK MANAGEMENT TOOL DEVELOPMENT PROJECT
VARIOUS-INCOME	100	8,600	VARIOUS RESEARCH GIFT FOR SUPPORT OF EXTENSION PROGRAM
VARIOUS-INCOME	100	-15,841	VARIOUS RESEARCH GIFT FOR SUPPORT OF EXTENSION PROGRAM
LEE, R DEWEY			
GA COMMODITY COMM FOR CORN	100	21,000	EVALUATION OF MAIZE GERMPLASM FOR RESISTANCE TO INFECTION BY ASPERGIL FLAVUS AND CONTAMINATION WITH AFLATOXIN
GA COMMODITY COMM FOR CORN	100	14,250	UNIVERSITY OF GEORGIA CORN EXTENSION EDUCATION PROGRAM AND APPLIED RESEARCH SUPPORT REQUEST 2007
GA COMMODITY COMM FOR CORN	100	40,100	TECHNICAL SUPPORT FOR THE CORN IMPROVEMENT TEAM 2007
GA COMMODITY COMM FOR CORN	100	3,400	EVALUATION OF TWO WINTER LEGUMES AS AN ALTERNATIVE SUPPLEMENTAL NITROGEN SOURCE FOR CORN IN GEORGIA
MCVAY, KENT A			
TEXAS COOPERATIVE EXTENSION	25	3,318	SOUTHERN REGION EXTENSION WATER QUALITY PROJECT USDA - CSREES: FIELD SCALE TESTING OF MATURE WASTEWATER DRAINFIELD SYSTEMS
MOORE, J MICHAEL			
GA COMMODITY COMM TOBACCO	100	-3,000	FUNDING FOR PRINTING EXTENSION TOBACCO PUBLICATION AND PRINTING AND LAMINATION OF EDUCATIONAL POSTERS
GA COMMODITY COMM TOBACCO	100	3,000	FUNDING IN SUPPORT OF EXTENSION TOBACCO TEAM PROGRAM EFFORTS
GA COMMODITY COMM TOBACCO	100	3,000	PRINTING EXTENSION TOBACCO PUBLICATIONS
GA COMMODITY COMM TOBACCO	100	6,000	SUPPORT OF EXTENSION TOBACCO TEAM PROGRAM EFFORTS
GA COMMODITY COMM TOBACCO	100	6,188	FLUE CURED TOBACCO VARIETY EVALUATION IN GEORGIA
GA COMMODITY COMM TOBACCO	100	4,300	REGIONAL CHEMICAL SUCKER CONTROL TEST
PHILIP MORRIS	100		TOBACCO EDUCATION PROGRAM
TOBACCO EDUC & RSCH COUNCIL IN	100		EXTENSION PROGRAMMING TO DEVELOP, DEMONSTRATE AND IMPLEMENT TOMAT SPOTTED WILT VIRUS (TSWV) MANAGEMENT STRATEGIES
UNIVERSITY OF FLORIDA	100	17,000	COOPERATIVE AGREEMENT BETWEEN THE UNIVERSITY OF FLORIDA AND THE UNIVERSITY OF GEORGIA TO PROVIDE SUPPORT FOR EXTENSION AND GROWER PROGRAMS IN FLORIDA
UNIVERSITY OF FLORIDA	100	18,000	COOPERATIVE AGREEMENT BETWEEN THE UNIVERSITY OF FLORIDA AND THE UNIVERSITY OF GEORGIA TO PROVIDE SUPPORT FOR EXTENSION AND GROWER PROGRAMS IN FLORIDA

	% Credit	Total	
College/Department/Investigator/Sponsor	OSP	Amount	Title
VARIOUS-INCOME	100	350	VARIOUS INCOME
VARIOUS-INCOME	100	100	VARIOUS INCOME
VARIOUS-INCOME	100	1,200	
MURPHY, TIMOTHY R			
VARIOUS-INCOME	100	-300	VARIOUS INCOME
VARIOUS-INCOME	100	-10,000	
VARIOUS-INCOME	100	-19,000	
VARIOUS-INCOME	100	,	VARIOUS INCOME
VARIOUS-INCOME	100	61,100	
VARIOUS-INCOME	100	20,000	VARIOUS INCOME
VARIOUS-INCOME	100	-20,000	VARIOUS INCOME
VARIOUS-INCOME	100	-14,500	VARIOUS INCOME
VARIOUS-INCOME	100	14,500	VARIOUS INCOME
VARIOUS-INCOME	100	9,500	VARIOUS INCOME
VARIOUS-INCOME	100	-9,500	VARIOUS INCOME
VARIOUS-INCOME	100	-49,000	VARIOUS INCOME
VARIOUS-INCOME	100	49,000	VARIOUS INCOME
VARIOUS-INCOME	100	7,400	VARIOUS INCOME
VARIOUS-INCOME	100	-7,400	VARIOUS INCOME
VARIOUS-INCOME	100	-9,200	VARIOUS INCOME
VARIOUS-INCOME	100	9,200	VARIOUS INCOME
VARIOUS-INCOME	100	16,100	VARIOUS INCOME
VARIOUS-INCOME	100	3,000	VARIOUS INCOME
PROSTKO, ERIC P			
GA COMMODITY COMM FOR CORN	100	4,000	GLTYPHOSATE AND ALS-RESISTANT PALMER AMARANTH (PIGWEED) CONTROL IN FIELL CORN
GA COMMODITY COMM PEANUTS	50	6,000	
GA COMMODITY COMM PEANUTS	33	8,000	PEANUT RESPONSE TO LATE-SEASON GLYPHOSATE APPLICATIONS
GA COMMODITY COMM PEANUTS	100	2,000	INFLUENCE OF GRAMOXONE TIMINGS ON EARLY, MID AND LATE-SEASON PEANUT CULTIVARS
GA COMMODITY COMM PEANUTS	100	3,000	TROPICAL SPIDERWORT BIOLOGY AND MANAGEMENT
VARIOUS-INCOME	100	10,000	VARIOUS - PROSTKO
VARIOUS-INCOME	100	1,400	VARIOUS - PROSTKO
VARIOUS-INCOME	100	2,500	VARIOUS - PROSTKO
VARIOUS-INCOME	100	,	VARIOUS - PROSTKO
VARIOUS-INCOME	100	1,400	VARIOUS - PROSTKO
SHILLING, DONN G			
GA CROP IMPROVEMENT ASSN	100	25,000	GA CROP IMPROVEMENT
WALTZ JR, FREDDIE CLINTON			
VARIOUS-INCOME	100	,	VARIOUS RESEARCH FOR CLINT WALTZ
VARIOUS-INCOME	100	4,500	VARIOUS RESEARCH FOR CLINT WALTZ
VARIOUS-INCOME	100	18,500	VARIOUS RESEARCH FOR CLINT WALTZ
VARIOUS-INCOME	100		VARIOUS RESEARCH FOR CLINT WALTZ
VARIOUS-INCOME	100		VARIOUS RESEARCH FOR CLINT WALTZ
VARIOUS-INCOME	100		VARIOUS RESEARCH FOR CLINT WALTZ
VARIOUS-INCOME	100	8,250	VARIOUS RESEARCH FOR CLINT WALTZ
WEST, LARRY T			
GA DEPT OF HUMAN RESOURCES	100	0	PROGRAM INCOME ACCCT FOR OUTSIDE TRAINING PARTICIPANTS GOES WITH ACCT 2631RE671394
CTR OF AGRIBUS & ECO DEVEL CES			
FLANDERS, WILLIAM A			
GA COMMODITY COMM COTTON	100	9,500	SIMULATION ANALYSIS AND ECONOMIC IMPACT OF THE GEORGIA COTTON INDUSTRY

ge/Department/Investigator/Sponsor	% Credit OSP	Total Amount	Title
NTOMOLOGY-CES			
BROWN, STEVE L	50	2 000	A GENTE AND GROWED TO A DIRECT OR DOOR WAR DATEST VANDA IN GROOM
GA COMMODITY COMM FOR CORN	50	3,000	AGENT AND GROWER TRAINING FOR POST-HARVEST HANDLING CORN
DELAPLANE, KEITH S			
VARIOUS-INCOME	100	7,029	VARIOUS INCOME
DOUCE, G KEITH			
GA DEPT OF AGRICULTURE	100	63,840	COOPERATIVE AGRICULTURAL PEST SURVEY-2006
GA DEPT OF AGRICULTURE	100	63,840	COOPERATIVE AGRICULTURE PEST SURVEY - 2007
GA FORESTRY COMMISSION	50	12,000	GEORGIA COGONGRASS AWARENESS AND TRAINING INITIATIVE
US DEPARTMENT OF AGRICULTURE	50	20,000	DEVELOPING AND EXTENDING THROUGH PUBLIC AWARENESS AND OUTREACH FH HEALTHY FOREST/INVASIVE SPECIES INFORMATION AND PROGRAMS USING THE BUGWOOD NETWORK
US DEPARTMENT OF AGRICULTURE	100	15,000	CAPS AND HOMELAND SECURITY PRIORITY PEST IMAGE ARCHIVE
GUILLEBEAU, LEE P			
GA DEPT OF AGRICULTURE	50	50,000	DEVELOPMENT OF A CD-ROM TO TRAIN GEORGIA CERTIFIED PESTICIDE APPLICATOR
PRIVATE	100	3,802	MIS PUBLICATION
PRIVATE	100	3,638	MIS PUBLICATION
PRIVATE	100	3,477	MIS PUBLICATION
PRIVATE	100	3,452	MIS PUBLICATION
PRIVATE	100	14,048	MIS PUBLICATION
PRIVATE	100	-7,126	MIS PUBLICATION
PRIVATE	100	1,216	MIS PUBLICATION
PRIVATE	100	0	MIS PUBLICATION
PRIVATE	100	12,789	MIS PUBLICATION
PRIVATE	100	0	MIS PUBLICATION
PRIVATE	100	4,846	MIS PUBLICATION
PRIVATE	100	10,512	MIS PUBLICATION
PRIVATE	100	8,364	MIS PUBLICATION
PRIVATE	100	4,607	MIS PUBLICATION
US DEPARTMENT OF AGRICULTURE	100	31,649	PESTICIDE APPLICATOR TRAINING FOR FISCAL YEAR 2006
HINKLE, NANCY C			
VARIOUS-INCOME	100	500	VARIOUS RESEARCH GIFTS FOR DR. HINKLE
VARIOUS-INCOME	100	4,100	VARIOUS RESEARCH GIFTS FOR DR. HINKLE
VARIOUS-INCOME	100	600	VARIOUS RESEARCH GIFTS FOR DR. HINKLE
VARIOUS-INCOME	100	2,000	VARIOUS RESEARCH GIFTS FOR DR. HINKLE
HORTON, DAN L			
SOUTHERN REGION SM FRUIT CONS	100	4,000	MULTI-DISCIPLINARY EXPANSION ON AN ON-LINE INSECTICIDE/ACARICIDE LABEL REFERENCE SITE FOR SOUTHEASTERN FRUIT CROPS
UNIVERSITY OF FLORIDA	100	15,600	ENTOMOPATHOGENIC NEMATODES AS A REDUCED RISK ALTERNATIVE_TO ORGANOPHOSPHATES FOR CONTROL OF BORERS(LEPIDOPTERA:SESIIDAE) ATTACK PEACH
US DEPARTMENT OF AGRICULTURE	4	145,781	CERTIFICATE PROGRAM IN ORGANIC AGRICULTURE AT THE UNIVERSITY OF GEORG
VARIOUS-INCOME	100		VARIOUS INCOME
VARIOUS-INCOME	100	4,000	VARIOUS INCOME
VARIOUS-INCOME	100	3,000	VARIOUS INCOME

College/Department/Investigator/Sponsor	% Credit OSP	Total Amount	Title
HUDSON III, WILLIAM G	20	0.000	DECANANTES VIII ATTENA CITANTIC A DINICITING ODDAY VOLUME A DDING ODDAY
GA COMMODITY COMM FOR PECANS	20	8,800	PECAN WEEVIL ATTRACTANTS, ADJUSTING SPRAY VOLUME, ADDING SPRAY ADJUVANTS AND ENHANCEMENTS OF MULTI COLORED ASIAN LADYBEETLE IN THE PECAN ORCHARD
VARIOUS-INCOME	100	6,000	VARIOUS INCOME
VARIOUS-INCOME	100		VARIOUS INCOME
HUDSON, RANDALL D			
VARIOUS-INCOME	100	1.500	VARIOUS INCOME
VARIOUS-INCOME	100		VARIOUS INCOME
NOBLET, RAYMOND			
VARIOUS-INCOME	100	35,000	VARIOUS INCOME
VARIOUS-INCOME	100	1,000	VARIOUS INCOME
VARIOUS-INCOME	100	21,000	VARIOUS INCOME
VARIOUS-INCOME	100		VARIOUS INCOME
VARIOUS-INCOME	100		VARIOUS INCOME
PETTIS, GRETCHEN V			
GA DEPT OF AGRICULTURE	50	50,000	DEVELOPMENT OF A CD-ROM TO TRAIN GEORGIA CERTIFIED PESTICIDE APPLICATORS
RILEY, DAVID G			
GA FRUIT AND VEGETABLE FDN	10	7,500	MULTI-DISCIPLINE RESEARCH TO BE CONDUCTED AT THE TIFTON VEGETABLE PARK
			DURING THE SPRING AND FALL OF 2007
ROBERTS, PHILLIP M			
GA COMMODITY COMM COTTON	30	22,000	INSECTICIDE-RESISTANCE MONITORING OF HELIOTHINES IN COTTON
SPARKS JR, ALTON N			
GA FRUIT AND VEGETABLE FDN	10	7,500	MULTI-DISCIPLINE RESEARCH TO BE CONDUCTED AT THE TIFTON VEGETABLE PARK DURING THE SPRING AND FALL OF 2007
VARIOUS-INCOME	100	16,500	VARIOUS RESEARCH GIFTS FOR DR. A. SPARKS
VARIOUS-INCOME	100	3,000	VARIOUS RESEARCH GIFTS FOR DR. A. SPARKS
VARIOUS-INCOME	100	38,500	VARIOUS RESEARCH GIFTS FOR DR. A. SPARKS
VARIOUS-INCOME	100	3,000	VARIOUS RESEARCH GIFTS FOR DR. A. SPARKS
VARIOUS-INCOME	100	2,000	VARIOUS RESEARCH GIFTS FOR DR. A. SPARKS
VARIOUS-INCOME	100	7,000	VARIOUS RESEARCH GIFTS FOR DR. A. SPARKS
VARIOUS-INCOME	100	8,000	VARIOUS RESEARCH GIFTS FOR DR. A. SPARKS
VARIOUS-INCOME	100	4,000	VARIOUS RESEARCH GIFTS FOR DR. A. SPARKS
VARIOUS-INCOME	100	6,000	VARIOUS RESEARCH GIFTS FOR DR. A. SPARKS
VIDALIA ONION COMMITTEE	100	3,000	MONITORING OF THRIPS SPECIES COMPOSITION IN THE VIDALIA PRODUCTION REGIONAND EVALUTION OF EFFICACY OF SELECTED INSECTICIDES FOR THRIPS CONTROL AN VIRAL DISEASE MANAGMENT
SPARKS, BEVERLY			
US DEPARTMENT OF AGRICULTURE	100	76,881	USDA SMITH LEVER COTTON PEST MANAGEMENT 06
US DEPARTMENT OF AGRICULTURE	100	259,712	USDA SMITH LEVER INTERGRATED PEST MANAGEMENT 06
US DEPARTMENT OF AGRICULTURE	100	234,608	USDA SMITH-LEVER INTERGRATED PESST MANAGEMENT 07
US DEPARTMENT OF AGRICULTURE	100	100,077	USDA COTTON PEST MANAGEMENT 07
EXT FAMILY & CONSUMER SCI			
ATILES, JORGE HORACIO			
US DEPARTMENT OF AGRICULTURE	100	9,000	HEALTHY HOMES FOR GEORGIA 2007
HANULA, GAIL			
US DEPARTMENT OF AGRICULTURE	100	2,643,631	USDA HM EFNEP PRO 06 HANULA
US DEPARTMENT OF AGRICULTURE	100	2,095,997	USDA HM EDNEP PAR 06 HANULA
HANULA, GAIL M			
US DEPARTMENT OF AGRICULTURE	100	, ,	USDA HM EFENEP PRO 07
US DEPARTMENT OF AGRICULTURE	100	841,608	USDA HM EFNEP PARA 07

ge/Department/Investigator/Sponsor	% Credit OSP	Total Amount	Title
gerzeput interneur teorigatori oponior		- mount	
FEED & ENVIRONMENTAL WATER LAB			
VENDRELL, PAUL F			
TEXAS COOPERATIVE EXTENSION	90	15,000	SOUTHERN REGION DOWN-WELL CAMERA TEAM
TEXAS COOPERATIVE EXTENSION	45	10,000	VIDEO EDUCATION AND MARKETING FOR SOIL TESTING AS A BEST MANAGEMENT PRACTICE IN THE SOUTHERN REGION
HORTICULTURE-CES			
CZARNOTA, MARK ANDREW			
UNIVERSITY OF FLORIDA	100	9,000	EVALUATION OF HERBICIDES FOR SEDGE CONTROL(CYPERUS SPP) IN YOUNG BLACKBERRY, BLUEBERRY AND MUSCADINE GRAPE FIELDS
FONSECA, MARCO T			
HIGHER EDUCATION FOR DEVELOPMT	50	124,997	TECHNOLOGY AND CAPACITY BUILDING IN RURAL HONDURAS EDUCATION PARTNERSHIP THROUGH DISTANCE DIAGNOSTICS
US DEPARTMENT OF LABOR	20	163,554	SAFETY TRANING FOR THE LANDSCAPE INDUSTRY: TARGETING HISPANIC WORKERS AND MIDDLE MANAGEMENT
KELLEY, WILLIAM T			
VARIOUS-INCOME	100	29,850	VARIOUS INCOME
VARIOUS-INCOME	100		VARIOUS INCOME
VARIOUS-INCOME	100	6,500	VARIOUS INCOME
VARIOUS-INCOME	100	3,000	VARIOUS INCOME
VARIOUS-INCOME	100	2,000	VARIOUS INCOME
KELLEY, WILLIAM TERRY			
GA FRUIT AND VEGETABLE FDN	10	7,500	MULTI-DISCIPLINE RESEARCH TO BE CONDUCTED AT THE TIFTON VEGETABLE PARK DURING THE SPRING AND FALL OF 2007
KREWER, GERARD W			
UNIVERSITY OF FLORIDA	40	114,763	ORGANIC PRODUCTION OF BLUEBERRIES IN THE SOUTHEASTERN UNITED STATES: DEVELOPMENT OF BEST MANAGEMENT PRACTICES (USDA)
UOFGA RESEARCH FOUNDATION INC	100	11,000	CONTINUATION OF: MODERATE CHILLING PEACH AND NECTARINE BREEDING AND EVALUATIN PROJECT
TEAL, ROGER K			
GA COMMODITY COMM PEANUTS	49	15,000	LARGE-SEEDED RUNNER-TYPE CULTIVAR RESPONSE TO SUPPLEMENTAL CALCIUM
GA FRUIT AND VEGETABLE FDN	10	7,500	MULTI-DISCIPLINE RESEARCH TO BE CONDUCTED AT THE TIFTON VEGETABLE PARK
VARIOUS-INCOME	100	1,800	MONETARY ASSISTANCE FOR ONGOING RESEARCH PROGRAMS IN VEGETABLE CROP
wing a pur			
WADE, GARY L US DEPARTMENT OF LABOR	20	163 554	SAFETY TRANING FOR THE LANDSCAPE INDUSTRY: TARGETING HISPANIC WORKERS
CO DEFINITION OF EMBOR	20	105,551	AND MIDDLE MANAGEMENT
NORTHEAST DISTRICT - CES			
FOWLER, JEAN C			
HIGHER EDUCATION FOR DEVELOPMT	50	124,997	TECHNOLOGY AND CAPACITY BUILDING IN RURAL HONDURAS EDUCATION PARTNERSHIP THROUGH DISTANCE DIAGNOSTICS
MARSH, JOAN E			
COUNTY OF CHEROKEE	100	93,314	CHEROKEE COUNTY EXTENSION SERVICE
COUNTY OF FULTON	100		COUNTY EXTENSION PERSONNEL
COUNTY OF FULTON	100		COUNTY EXTENSION PERSONNEL
FORSYTH COUNTY BD OF EDUCATION	100		COUNTY EXTENSION AGENT - FORSYTH COUNTY
FORSYTH COUNTY BD OF EDUCATION	100	,	COUNTY EXTENSION AGENT - FORSYTH COUNTY
PARKS JR, JOHN D			
TAKKOSK, SOILVE			
COUNTY OF COLUMBIA	100	30,895	COLUMBIA COUNTY PROGRAM ASSISTANTS
*	100 100		COLUMBIA COUNTY PROGRAM ASSISTANTS HALL COUNTY BOARD OF COMMISSIONERS

	% Credit	Total	
College/Department/Investigator/Sponsor	OSP	Amount	Title
COUNTY OF JASPER	100	2.841	JASPER COUNTY EXTENSION SERVICE
COUNTY OF LUMPKIN	100	,	LUMPKIN COUNTY BOARD OF COMMISSIONERS
COUNTY OF WALTON	100	,	INITIATIVE FOR WATERSHED EXCELLENCE: UPPER ALTAMAHA PILOT
COUNTY OF WARREN	100	16,127	
COUNTY OF WARREN	100	,	WARREN COUNTY PROGRAM ASSISTANT
COUNTY OF WARREN	100	19,752	WARREN COUNTY PROGRAM ASSISTANT
WHITESIDE, JERRY E			
COUNTY OF BANKS	100	39,734	EXTENSION PERSONNEL
COUNTY OF BANKS	100	39,647	EXTENSION PERSONNEL
COUNTY OF CLARKE	100	11,157	CLARKE COUNTY BOARD OF COMMISSIONERS
COUNTY OF CLARKE	100	11,604	CLARKE COUNTY BOARD OF COMMISSIONERS
COUNTY OF HABERSHAM	100	44,953	HABERSHAM COUNTY EXTENSION AGENT
COUNTY OF HABERSHAM	100	55,242	HABERSHAM COUNTY EXTENSION AGENT
HABERSHAM CTY BRD OF EDUCATION	100	4,911	HABERSHAM COUNTY EXTENSION PERSONNEL
HABERSHAM CTY BRD OF EDUCATION	100	5,157	HABERSHAM COUNTY EXTENSION PERSONNEL
NORTHWEST DISTRICT - CES			
HAMMOND, SHELDON C			
US DEPARTMENT OF AGRICULTURE	50	64,426	COMPOUNDING THE IMPACT: TRAIN THE TRAINER URBAN FORESTRY EDUCATION
MARGE TO ANY			
MARSH, JOAN E	100	0.055	CARROLL COUNTY ROARD OF COMMISSIONERS
COUNTY OF CARROLL	100	,	CARROLL COUNTY BOARD OF COMMISSIONERS
COUNTY OF COWETA	100	270	
COUNTY OF FAVETTE A VETTEVILLE	100	12,000	
COUNTY OF FAYETTE/FAYETTEVILLE	100	,	FAYETTE COUNTY PERSONNEL
COUNTY OF HANDY	100	54,289	
COUNTY OF MEDIWETHER	100	57,424	
COUNTY OF MERIWETHER	100	8,104	
COUNTY OF MEDIWETHER	100	,	COUNTY AGENT FOR MERIWETHER COUNTY MEDIWETHER COUNTY PROCED AM ASSISTANT
COUNTY OF MERIWETHER COUNTY OF MERIWETHER	100	15,478	
	100	12,278	
COUNTY OF MERIWETHER	100	27,755	
COUNTY OF POLY	100	, -	NEWTON COUNTY EXTENSION AGENT
COUNTY OF POLK	100	,	POLK COUNTY 4-H PROGRAM ASSISTANT
COUNTY OF POLK	100	,	POLK COUNTY 4-H PROGRAM ASSISTANT
COUNTY OF POCK DATE	100		POLK COUNTY PROGRAM ASSISTANT POCKDALE COUNTY EXTENSION ACENT
COUNTY OF ROCKDALE	100		ROCKDALE COUNTY EXTENSION AGENT
COUNTY OF ROCKDALE	100 100	,	ROCKDALE COUNTY EXTENSION AGENT ROCKDALE COUNTY EXTENSION AGENT
COUNTY OF ROCKDALE COUNTY OF ROCKDALE	100	,	ROCKDALE COUNTY EXTENSION AGENT
COUNTY OF ROCKDALE COUNTY OF ROCKDALE	100		ROCKDALE COUNTY EXTENSION AGENT
COUNTY OF TROUP	100	,	4-H PROGRAM ASSISTANT FOR TROUP COUNTY 4-H PROGRAM ASSISTANT FOR TROUP COUNTY
COUNTY OF TROUP COUNTY OF TROUP	100 100	,	4-H PROGRAM ASSISTANT FOR TROUP COUNTY 4-H PROGRAM ASSISTANT FOR TROUP COUNTY
PARKS JR, JOHN D			
COUNTY OF JASPER	100	2 841	JASPER COUNTY PERSONNEL
COUNTY OF JASPEK COUNTY OF MCDUFFIE	100	,	MCDUFFIE COUNTY EXTENSION PERSONNEL
COUNTY OF MCDUFFIE	100	12,000	MCDUFFIE COUNTT EATENSION PERSONNEL
OFF OF GLOBAL PROGRAMS - CES			
HAMILTON, ROBERT D UNIVERSITY OF FLORIDA	50	20,000	SOUTHERN REGIONAL PLANT DIAGNOSTIC CENTER LABORATORIES - GA SUBCONTRAC
		,	(USDA)
UNIVERSITY OF FLORIDA	50	14,133	SOUTHERN REGIONAL PLANT DIAGNOSTIC CENTER LABORATORIES - GA SUBCONTRAC (USDA) SOUTHERN PLANT DIAGNOSTIC NETWORK
UNIVERSITY OF FLORIDA	50	30,000	SOUTHERN PLANT DIAGNOSTIC NETWORK (SPDN) 2007
UNIVERSITY OF FLORIDA	50	-30,000	SOUTHERN PLANT DIAGNOSTIC NETWORK (SPDN) 2007

OFFICE OF INFORM TECHNOLOGY

	% Credit	Total	
lege/Department/Investigator/Sponsor	OSP	Amount	Title
HAMILTON, ROBERT D			
UNIVERSITY OF FLORIDA	50	39,000	SOUTHERN REGIONAL PLANT DIAGNOSTIC CENTER LABORATORIES - GA SUBCONTRA
		,	(USDA)
PLANT PATHOLOGY-CES			
BRANNEN, PHILLIP M			
GA COMMODITY COMM PEACHES	25	4,250	OPTIMIZING MYCOSHIELD APPLICATIONS AND EVALUATING KASUGAMYCIN FOR BACTERIAL SPOT CONTROL
GA COMMODITY COMM PEACHES	100	3,000	NEW MANAGEMENT TECHNIQUES FOR RESISTANCE MANAGEMENT OF DMIS AND
GA FRUIT AND VEGETABLE FDN	50	2,500	USE OF SOIL FUMIGANTS AND FOLIAR-APPLIED PHOSPHITES TO OVERCOME REPLAN
NORTH CAROLINA STATE UNIV	50	5,000	USE OF SOIL FUMIGANTS AND FOLIAR-APPLIED PHOSPHITES TO OVERCOME REPLAN
UNIVERSITY OF FLORIDA	50	19,500	USE OF PHOSPHITE MATERIALS FOR CONTROL OF PYTHIUM SPECIES IN HIGH DENSIT
VARIOUS-INCOME	100	1,500	VARIOUS RESEARCH SUPPORT BRANNEN
KEMERAIT JR, ROBERT C			
GA COMMODITY COMM COTTON	15	24,000	USING SOIL EC AND PH TO IDENTIFY AND PRECISELY MANAGE NEMATODE-PRONE
		,	AREAS
GA COMMODITY COMM PEANUTS	50	3,000	SEED SIZE AND THE INCIDENCE OF TSW (TOMATO SPOTTED WILT) ON SELECTED PEANUT CULTIVARS
GA COMMODITY COMM PEANUTS	5	15,000	UNDERSTANDING CLIMATE AND WEATHER IMPACTS ON THE PREVALENCE OF TOMA SPOTTED WILT VIRUS IN PEANUT
NORTH CAROLINA STATE UNIV	50	79,560	NATIONAL LEGUME RISK MANAGEMENT TOOL DEVELOPMENT PROJECT
US AGENCY FOR INATL DEVEL	1	2,070,000	THE PEANUT COLLABORATIVE SUPPORT RESEARCH PROGRAM
US DEPARTMENT OF AGRICULTURE	100	15,000	FUNGICIDE MANAGEMENT FOR SOYBEAN RUST
VARIOUS-INCOME	100	32,000	VARIOUS RSCH KEMERAIT
VARIOUS-INCOME	100		VARIOUS RSCH KEMERAIT
VARIOUS-INCOME	100	· ·	VARIOUS RSCH KEMERAIT
VARIOUS-INCOME	100		VARIOUS RSCH KEMERAIT
VARIOUS-INCOME	100		VARIOUS RSCH KEMERAIT
VARIOUS-INCOME	100	1,500	VARIOUS RSCH KEMERAIT
VARIOUS-INCOME	100	8,000	VARIOUS RSCH KEMERAIT
VARIOUS-INCOME	100	31,000	VARIOUS RSCH KEMERAIT
LANGSTON JR, DAVID B			
GA FRUIT AND VEGETABLE FDN	10	7,500	MULTI-DISCIPLINE RESEARCH TO BE CONDUCTED AT THE TIFTON VEGETABLE PARK DURING THE SPRING AND FALL OF 2007
NORTH CAROLINA STATE UNIV	20	15,000	
US DEPARTMENT OF AGRICULTURE	15	565,245	ASSISTING VEGETABLE GROWERS IN THE ADOPTION OF METHYL BROMIDE ALTERNATIVES FOR WEEDS, DISEASES AND NEMATODES
VARIOUS-INCOME	100	6,000	VARIOUS INCOME - LANGSTON
VARIOUS-INCOME	100		VARIOUS INCOME - LANGSTON
VARIOUS-INCOME	100		VARIOUS INCOME - LANGSTON
VARIOUS-INCOME	100	3,000	VARIOUS INCOME - LANGSTON
MARTINEZ-ESPINOZA, ALFREDO D			
VARIOUS-INCOME	100	6,000	VARIOUS RESEARCH GIFTS FOR DR. MARTINEZ
VARIOUS-INCOME	100	6,600	VARIOUS RESEARCH GIFTS FOR DR. MARTINEZ
	100	10,100	VARIOUS RESEARCH GIFTS FOR DR. MARTINEZ
VARIOUS-INCOME	100	6,300	VARIOUS RESEARCH GIFTS FOR DR. MARTINEZ
VARIOUS-INCOME VARIOUS-INCOME			
VARIOUS-INCOME	50	30,000	
VARIOUS-INCOME SHERWOOD, JOHN L	50 50	,	SOUTHERN REGIONAL PLANT DIAGNOSTIC CENTER LABORATORIES - GA SUBCONTRA (USDA) SOUTHERN PLANT DIAGNOSTIC NETWORK (SPDN) 2007

ege/Department/Investigator/Sponsor	% Credit OSP	Total Amount	Title
WILLIAMS WOODWARD TEAN			
WILLIAMS-WOODWARD, JEAN CLEMSON UNIVERSITY	100	23,200	MONITORING THE RISK OF INTRODUCING PHYTOPHTHORA RAMORUM INTO NURSERIE AND LANDSCAPES IN THE SOUTHEASTERN UNITED STATES - YEAR 3 (USDA)
GA DEPT OF AGRICULTURE	100	58,026	SURVEY RETAIL GARDEN CENTERS AND PLANT NURSERIES FOR SUDDEN OAK DEATH, AND EXOTIC PATHOGEN - YEAR 2
GA FORESTRY COMMISSION	100	55,000	SURVEYING FOR PHYTOPHTHORA RAMORUM IN NURSERIES, FORESTS, HOME LANDSCAPES, AND WATER SOURCES IN GEORGIA
VARIOUS-INCOME	100	7,500	VARIOUS-WLMS-WOODWARD
POULTRY SCIENCE-CES			
BATAL, AMY BETH			
VARIOUS-INCOME	100	14,102	VARIOUS RESEARCH - "GIFT ACCOUNT"
VARIOUS-INCOME	100	9,224	VARIOUS RESEARCH - "GIFT ACCOUNT"
VARIOUS-INCOME	100	4,229	VARIOUS RESEARCH - "GIFT ACCOUNT"
VARIOUS-INCOME	100	12,950	VARIOUS RESEARCH - "GIFT ACCOUNT"
VARIOUS-INCOME	100	8,558	VARIOUS RESEARCH - "GIFT ACCOUNT"
VARIOUS-INCOME	100		VARIOUS RESEARCH - "GIFT ACCOUNT"
FAIRCHILD, BRIAN DAVID			
US ENVIRONMENTAL PROTECTN AGCY	10	695,620	FATE OF HORMONES IN WASTE FROM CONFINED BROILER FEEDING OPERATIONS
US POULTRY & EGG ASSOCIATION	20	4,298	EXPRESSION OF ZONA PELLUCIDA PROTEINS AS GENETIC MARKERS FOR IMPROVING HEN FERTILITY
US POULTRY & EGG ASSOCIATION	20	12,895	EXPRESSION OF ZONA PELLUCIDA PROTEINS AS GENETIC MARKERS FOR IMPROVING HEN FERTILITY
US POULTRY & EGG ASSOCIATION	35	45,571	MONITORING AMMONIA AND PARTICULATE MATTER CONCENTRATIONS AT PROPERT FENCE LINES (WINTER MEASUREMENTS)
VARIOUS-INCOME	100	770	VARIOUS RESEARCH GIFTS IN SUPPORT OF BRIAN FAIRCHILD AND CASEY RITZ
VARIOUS-INCOME	100	3,220	VARIOUS RESEARCH GIFTS IN SUPPORT OF BRIAN FAIRCHILD AND CASEY RITZ
VARIOUS-INCOME	100	2,000	VARIOUS RESEARCH GIFTS IN SUPPORT OF BRIAN FAIRCHILD AND CASEY RITZ
HARPER, LOWRY ALLEN			
US DEPARTMENT OF AGRICULTURE	100	29,345	TRACE-GAS EMISSIONS FROM DAIRY PRODUCTION SYSTEMS USING DISPERSION ANALYSIS TECHNIQUES
US DEPARTMENT OF AGRICULTURE	100	26,244	`
RITZ, CASEY W			
NORTH CAROLINA STATE UNIV	12	17 090	USE OF CHAR AND ACTIVE CARBON FOR THE REDUCTION OF NH3 EMISSIONS FROM
TOME CIMODINI DI CITA		17,070	POULTRY WASTES
US POULTRY & EGG ASSOCIATION	5	45,571	MONITORING AMMONIA AND PARTICULATE MATTER CONCENTRATIONS AT PROPERT FENCE LINES (WINTER MEASUREMENTS)
VARIOUS-INCOME	100	10,780	VARIOUS RESEARCH GIFTS TO SUPPORT DR RITZ
VARIOUS-INCOME	100	10,780	VARIOUS RESEARCH GIFTS TO SUPPORT DR RITZ
WILSON, JEANNA L			
VARIOUS-INCOME	100	40,000	VARIOUS INCOME
SOIL, PLANT & WATER LAB			
KISSEL, DAVID E			
NORTH CAROLINA STATE UNIV	12	17,090	USE OF CHAR AND ACTIVE CARBON FOR THE REDUCTION OF NH3 EMISSIONS FROM POULTRY WASTES
TEXAS COOPERATIVE EXTENSION	45	10,000	VIDEO EDUCATION AND MARKETING FOR SOIL TESTING AS A BEST MANAGEMENT PRACTICE IN THE SOUTHERN REGION
US ENVIRONMENTAL PROTECTN AGCY	5	695,620	FATE OF HORMONES IN WASTE FROM CONFINED BROILER FEEDING OPERATIONS
SONON, LETICIA			
NORTH CAROLINA STATE UNIV	12	17,090	USE OF CHAR AND ACTIVE CARBON FOR THE REDUCTION OF NH3 EMISSIONS FROM POULTRY WASTES

1 10 4 11 4 15	% Credit	Total	
lege/Department/Investigator/Sponsor	OSP	Amount	Title
TEXAS COOPERATIVE EXTENSION	5	10,000	VIDEO EDUCATION AND MARKETING FOR SOIL TESTING AS A BEST MANAGEMENT PRACTICE IN THE SOUTHERN REGION
TASISTRO, ARMANDO S			
NORTH CAROLINA STATE UNIV	14	17,090	USE OF CHAR AND ACTIVE CARBON FOR THE REDUCTION OF NH3 EMISSIONS FROM POULTRY WASTES
SOUTHEAST DISTRICT - CES			
GARDNER JR, DONALD MARK			
US DEPARTMENT OF AGRICULTURE	16	211,600	UTILIZING WIND AND SOLAR POWER FOR ALTERNATIVE WATER SUPPLY FOR CATTLE COASTAL GEORGIA
HICKEY, GREGORY JEROME			
US DEPARTMENT OF AGRICULTURE	16	211,600	UTILIZING WIND AND SOLAR POWER FOR ALTERNATIVE WATER SUPPLY FOR CATTI COASTAL GEORGIA
LANIER, LANNIE			
COUNTY OF CANDLER	100	21,075	CANDLER COUNTY BOC
COUNTY OF JOHNSON	100	14,027	JOHNSON COUNTY BOARD OF COMMISSIONERS
I ANIED I ANNIE I OVETT			
LANIER, LANNIE LOVETT COUNTY OF BULLOCH	100	17 215	EXTENSION AGENT BULLOCH COUNTY
COUNTY OF BULLOCH	100	,	COUNTY EXTENSION AGENT IN BULLOCH COUNTY
COUNTY OF CHATHAM	100	,	CHATHAM COUNTY
COUNTY OF EMANUEL	100		EMANUEL COUNTY 4-H PROGRAM ASSISTANT
COUNTY OF EMANUEL	100		EMANUEL COUNTY 4-H PROGRAM ASSISTANT
COUNTY OF EVANS	100	,	COUNTY EXTENSION PROGRAM ASSISTANT IN EVAN COUNTY
COUNTY OF JENKINS	100		JENKINS COUNTY BOARD EDUCATION PROGRAM ASSISTANT
COUNTY OF JENKINS	100	9,902	JENKINS COUNTY BOARD EDUCATION PROGRAM ASSISTANT
COUNTY OF JENKINS	100	9,310	JENKINS COUNTY BOARD COMMISSIONERS PROGRAM ASSISTANT
COUNTY OF JENKINS	100	9,902	JENKINS COUNTY BOARD COMMISSIONERS PROGRAM ASSISTANT
COUNTY OF LONG	100	13,643	LONG COUNTY BOARD OF EDUCATION
COUNTY OF LONG	100	13,642	LONG COUNTY BOARD OF EDUCATION
COUNTY OF MONTGOMERY	100	13,670	PROGRAM ASSISTANT IN MONTGOMERY COUNTY
COUNTY OF TELFAIR	100	13,518	TELFAIR COUNTY BOARD OF COMMISSIONERS
COUNTY OF TOOMBS	100	15,080	TOOMBS COUNTY BOARD OF COMMISSIONERS
COUNTY OF TREUTLEN	100	23,093	TREUTLEN COUNTY PROGRAM ASSISTANT
COUNTY OF WAYNE	100	54,931	WAYNE COUNTY
COUNTY OF WAYNE	100	45,252	WAYNE COUNTY
VARIOUS-INCOME	100	9,526	VARIOUS RESEARCH VIDALIA ONIONS SE DISTRICT
VARIOUS-INCOME	100	12,500	VARIOUS RESEARCH VIDALIA ONIONS SE DISTRICT
TORRANCE, REID LARRY			
US DEPARTMENT OF AGRICULTURE	16	211,600	UTILIZING WIND AND SOLAR POWER FOR ALTERNATIVE WATER SUPPLY FOR CATTI COASTAL GEORGIA
SOUTHWEST DISTRICT - CES			
LEWIS, KENNETH L			
VARIOUS-INCOME	100	300	VARIOUS RESEARCH SOUTH DISTRICT A&NR
ROBERTS, WILLIAM A			
COUNTY OF BROOKS	100	15.251	BROOKS COUNTY AGENT
COUNTY OF BROOKS	100		BROOKS COUNTY AGENT
COUNTY OF DOUGHERTY	100	,	COUNTY EXTENSION PROGRAM ASSISTANT
COUNTY OF DOUGHERTY	100	,	COUNTY EXTENSION PROGRAM ASSISTANT
COUNTY OF IRWIN	100		IRWIN COUNTY EXTENSION AGENT
COUNTY OF IRWIN	100	,	IRWIN COUNTY EXTENSION AGENT
COUNTY OF LOWNDES	100	,	LOWNDES COUNTY BOARD OF COMMISSIONERS
COUNTY OF SCHLEY	100	,	SCHLEY COUNTY EXTENSION AGENT
GEORGIA APPLESEED	50	19,000	FINANCIAL LITERACY IN SOUTHWEST GEORGIA
PELHAM BOARD OF EDUCATION	100	16,245	PELHAM COUNTY EXTENSION AGENT

	% Credit	Total	
College/Department/Investigator/Sponsor	% Credit OSP	Amount	Title
PELHAM BOARD OF EDUCATION	100	17,382	PELHAM COUNTY EXTENSION AGENT
RUCKER, KEITH S			
GA COMMODITY COMM COTTON	15	24,000	USING SOIL EC AND PH TO IDENTIFY AND PRECISELY MANAGE NEMATODE-PRONE AREAS
WELLS, MARVIN LEONARD			
GA COMMODITY COMM FOR PECANS	100	3,000	ALTERNATIVE FERTILIZER STRATEGIES FOR PECANS
WEST DISTRICT - CES			
LANIER, LANNIE LOVETT			
COUNTY OF CHATHAM	100	133,043	CHATHAM COUNTY BOARD OF COMMISSIONERS
COUNTY OF WASHINGTON	100	23,172	WASHINGTON COUNTY BOARD OF EDUCATION
COUNTY OF WASHINGTON	100	24,469	WASHINGTON COUNTY BOARD OF EDUCATION
COUNTY OF WILKINSON	100	16,303	WILKINSON COUNTY BOARD OF COMMISSIONERS
MARSH, JOAN E			
COUNTY OF HARRIS	100	10,070	HARRIS COUNTY 4-H PROGRAM ASSISTANT
COUNTY OF MUSCOGEE	100	21,619	MUSCOGEE COUNTY EXTENSION AGENT
COUNTY OF MUSCOGEE	100	23,079	MUSCOGEE COUNTY EXTENSION AGENT
COUNTY OF TALBOT	100	7,261	TALBOT COUNTY EXTENSION AGENT
ROBERTS, WILLIAM A			
COUNTY OF SUMTER	100	13,004	SUMTER COUNTY PERSONNEL
STEWART COUNTY BD OF EDUCATION	100	10,104	STEWART COUNTY
4-H AND YOUTH-CES			
MULLINS, BRANDY S			
KANSAS STATE UNIVERSITY	90	100,000	4-H AND AIR FORCE PARTNERSHIP PROJECT
RYLES JR, ROGER C			
GA DEPT OF COMMUNITY AFFAIRS	100	150,000	LEADERSHIP DEVEOPLMENT - YOUTH
SMITH, ARCH D			
GA DEPT OF TRANSPORTATION	100	- ,	ROCK HAWK OBSERVATION TOWER
KANSAS STATE UNIVERSITY	10	100,000	4-H AND AIR FORCE PARTNERSHIP PROJECT
EUGENE ODUM SCHOOL OF ECOLO INSTITUTE OF ECOLOGY-RESEARCH BRADFORD, MARK A	0GY		
US DEPARTMENT OF ENERGY	100	379,320	HETEROTROPHIC SOIL RESPIRATION IN WARNING EXPERIMNETS: USING MICROBIAL
			INDICATORS TO PARTITION CONTRIBUTIONS FROM LABILE AND CARBON
TOWN DD A CONTROL			
FOWLER, LAURIE A	100	200.025	NUMBER OF WATER OHER PAGE VENERAL VIDER AVE.
GA DEPT OF NATURAL RESOURCES	100	298,023	INITIATIVE FOR WATERSHED EXCELLENCE: UPPER ALTAMAHA, PHASE II, YEAR 3
FREEMAN, BYRON J			
GA DEPT OF NATURAL RESOURCES	34	27,260	ASSESSING BASELINE ECOLOGICAL CONDITIONS IN THE UPPER ETOWAH RIVER SYSTEM
GA DEPT OF NATURAL RESOURCES	34	27,000	DEVELOPING CONSERVATION AND MANAGEMENT GOALS IN THE CONASAUGA RIVER
UNIV OF KANSAS CTR FOR RSCH IN	100	16 740	SYSTEM HERPNET: DEVELOPMENT OF A DISTRIBUTED INFORMATION NETWORK OF NORTH
CHIT OF RANGAS CIR POR RSCHIN	100	10,747	AMERICAN HERPETOLOGICAL DATABASES
KRAMER, ELIZABETH A			
CESU - PIEDMONT	100	21,209	EFFECTS OF PAST LAND MANAGEMENT ON PLANT COMMUNITIES AT CUMBERLAND
			ISLAND NATIONAL PARK

	% Credit	Total	
College/Department/Investigator/Sponsor	% Credit OSP	Amount	Title
GA FORESTRY COMMISSION	100	32,000	DEVELOPMENT OF A STATEWIDE DATABASE AND ANALYSIS OF FOREST CANOPY, IMPERVIOUS SURFACE AND LANDCOVER
GA FORESTRY COMMISSION	100	24,683	DEVELOPMENT OF A STATEWIDE DATABASE AND ANALYSIS OF FOREST CANOPY, IMPERVIOUS SURFACE AND LAND COVER
US DEPARTMENT OF AGRICULTURE	75	135,488	DEVELOPMENT AND IMPLEMENTATION OF A PROTOTYPE FOR NATIONWIDE URBAN FOREST DATABASE: A PROTOTYPE FOR THE SOUTHEASTERN US
WENGER, SETH J			
GA DEPT OF NATURAL RESOURCES	33	27,260	ASSESSING BASELINE ECOLOGICAL CONDITIONS IN THE UPPER ETOWAH RIVER SYSTEM $% \left(1\right) =\left(1\right) \left(1\right) $
GA DEPT OF NATURAL RESOURCES	33	27,000	DEVELOPING CONSERVATION AND MANAGEMENT GOALS IN THE CONASAUGA RIVER SYSTEM
SCHOOL OF ECOLOGY ALTIZER, SONIA M			
CONSERVATION INTERNATIONAL	100	13,000	PARASITE BIODIVERSITY AND DISEASE RISK IN WILD MAMMALS
NATIONAL SCIENCE FOUNDATION	100	128,586	CAREER: ANIMAL MIGRATIONS AND INFECTIOUS DISEAS DYNAMICS: MONARCH BUTTERFLIES AS A GLOBAL CASE STUDY
UNIVERSITY OF EDINBURGH	25	25,684	MONARCH BUTTERFLIES AND THEIR PROTOZOAN PARASITES: THE EVOLUTION OF VIRULENCE IN NATURAL POPULATIONS (021353)
UOFGA RESEARCH FOUNDATION INC	100	100,000	UGARF FUNDS FOR STARTUP - STEVE ALTIZER
BARRETT, GARY W			
UOFGA FOUNDATION	100	10,000	UGA FOUNDATION ODUM PROFESSORSHIP IN ECOLOGY 30F3620 7336200
UOFGA FOUNDATION	100	7,963	UGA FOUNDATION ODUM PROFESSORSHIP IN ECOLOGY 30F3620 7336200
BRADFORD, MARK A			
UNIVERSITY OF COLORADO	100	40,000	FUNGAL VS. BACTERIAL DOMINANCE OF BELOWGROUND COMMUNITIES:CONSEQUENCES FOR ECOSYSTEM CARBON AND NUTRIENT DYNAMICS(SUPPLEMENT)
UOFGA FOUNDATION	100	0	INTEREST INCOME ACCOUNT FOR 1021RR551363
CARROLL, CARL RONALD			
FUNDACION MAQUIPUCUNA	34	81,985	OUR SHARED FORESTS ECUADOR AND GEORGIA BIRD CONSERVATION PARTNERSHIP
UOFGA FOUNDATION	100	20,000	UGA FOUNDATION WHEATLEY INSTITUTE OF ECOLOGY SPECIAL FUNDING 30F3920/7539200
US ENVIRONMENTAL PROTECTN AGCY	1	13,446	EPA STAR FELLOWSHIP EFFECTS OF FOREST FRAGMENTATIO N ON THE ECOLOGY OF TRYPANOSOMA CRUZI ETIOLOGIC AGENT OF CHAGAS DISEASE (NICOLE GOTTDENKER)
VARIOUS-INCOME	100	25,000	VARIOUS INCOME
COVICH, ALAN P			
UNIVERSITY OF TENNESSEE	100	9,645	COORDINATION OF PROTOCOL REVIEWS FOR INVENTORY AND MONITORING LONGTERM MONITORING IN THE SOUTHEAST REGION (SUBCONTRACT NO. OR5900-001.01)
DE ROODE, JACOBUS			
UNIVERSITY OF EDINBURGH	75	25,684	MONARCH BUTTERFLIES AND THEIR PROTOZOAN PARASITES: THE EVOLUTION OF VIRULENCE IN NATURAL POPULATIONS (021353)
DRAKE, JOHN M			
UNIVERSITY OF NOTRE DAME	100	,	RISK ASSESSMENT AND MANAGEMENT OF GREAT LAKES INVASIVE SPECIES
UOFGA RESEARCH FOUNDATION INC	100	100,000	STARTUP FUNDS FOR JOHN M DRAKE
FITT, WILLIAM K			
UNIVERSITY OF QUEENSLAND, THE	100	8,000	CORAL REEF TARGETED RESEARCH AND CAPACITY BUILDING FOR MANAGEMENT (DR. WILLIAM FITT - MEMBER, BLEACHING WORK GROUP)

	% Credit	Total	
College/Department/Investigator/Sponsor	OSP	Amount	Title
GITTLEMAN, JOHN LIND			
NATIONAL SCIENCE FOUNDATION	100	103,390	AN ACCOMPLISHMENTS-BASED RENEWAL REQUEST: MAPPING, EXPLAINING, AND ASSESSING THE CURRENT AND FUTURE PROTECTION OF MAMMALIAN EVOLUTIONARY DIVERSITY
UOFGA FOUNDATION	100	2,500	COSTA RICA SPAY/NEUTER PROJECT
UOFGA RESEARCH FOUNDATION INC	100	150,000	UGARF FUNDS FOR STARTUP - DOV SAX
UOFGA RESEARCH FOUNDATION INC	100	95,000	STARTUP FUNDS FOR JOHN GITTLEMAN
GOTTDENKER, NICOLE LYNN			
US ENVIRONMENTAL PROTECTN AGCY	99	13,446	EPA STAR FELLOWSHIP EFFECTS OF FOREST FRAGMENTATIO N ON THE ECOLOGY OF TRYPANOSOMA CRUZI ETIOLOGIC AGENT OF CHAGAS DISEASE (NICOLE GOTTDENKER)
KLOEPPEL, BRIAN D			
NATIONAL SCIENCE FOUNDATION	50	71,209	SUPPLEMENT TO THE COWEETA LTER
NATIONAL SCIENCE FOUNDATION	20	1,119,000	LTER: CONSEQUENCES OF LAND USE CHANGE IN THE SOUTHERN APPALACHIAN MOUNTAINS
POOLE, GEOFFREY C			
US ENVIRONMENTAL PROTECTN AGCY	100	13,446	EPA STAR FELLOWSHIP: TRANSPORT AND FATE OF RIVERINE NITROGEN: UNDERSTANDING HYDROLOGIC, PHYSIOCHEMICAL AND BIOLOGICAL INTERACTIONS
PORTER, JAMES W			
FLA. FISH&WILDLIFE CONSV. COMM	100	39,000	CORAL REEF MONITORING PROJECT: PHASE JUNE - DECEMBER 2006 (EPA)
FLORIDA DEPT OF ENV PROTECTION	40	30,560	GENOMIC PROFILING OF SERRATIA MARCESCENS FROM DISEASED ELKHORN CORAL IN THE FLORIDA KEYS
PRICE, KATE M			
US ENVIRONMENTAL PROTECTN AGCY	95	13,119	GEOMORPHIC AND ANTHROPOGENIC CONTROLS ON BASEFLOW DISCHARGE OF SOUTHERN BLUE RIDGE STREAMS_(EPA STAR FELLOW: KATE PRICE)
PRINGLE, CATHERINE M			
NATIONAL SCIENCE FOUNDATION	100	83,000	LTREB: EMERGENT LANDSCAPE PATTERNS IN STREAM ECOSYSTEM PROCESSES RESULTING FROM GROUNDWATER AND SURFACE WATER INTERACTIONS
SOUTHERN ILLINOIS UNIVERSITY	100	25,000	SGER: ASSESSING THE ECOLOGICAL CONSEQUENCES OF AMPHIBIAN DECLINES: EMERGENCY SAMPLING ALONG A MOVING DISEASE FRONT IN PANAMA
UNIVERSITY OF CALIFORNIA	100	142,317	FIBR:LINKING GENES TO ECOSYSTEMS
UNIVERSITY OF PUERTO RICO	100	50,000	YEAR FOUR LUQUILLO LTER
ROHANI, PEJMAN			
CENTER FOR DISEASE CONTROL	5	663,801	AVIAN INFLUENZA VIRUSES IN THE ENVIRONMENT: WHAT IS THE PROBABILITY OF HUMAN CONTACT AND TRANSMISSION?
CENTER FOR DISEASE CONTROL	5	211,165	AVIAN INFLUENZA VIRUSES IN THE ENVIRONMENT: WHAT IS THE PROBABILITY OF HUMAN CONTACT AND TRANSMISSION
ELLISON MEDICAL FOUNDATION	100	50,000	THE ECOLOGY AND EVOLUTION OF DISEASE INTERFERENCE
NATIONAL INSTITUTES OF HEALTH	100	49,166	ECOLOGY AND EVOLUTION OF DISEASE INTERFERENCE
SAX, DOV			
NATIONAL SCIENCE FOUNDATION	100	37,100	US GRADUATE STUDENT TRAVEL TO INTERNATIONAL BIOGEOGRAPHY SOCIETY CONFERENCE
OFFICE OF THE PRESIDENT PRESIDENT'S OFFICE			
LANDRUM, THOMAS S			
ARCH FOUNDATION	100		ARCH FOUNDATION PRESIDENT'S OFFICE A520409
UOFGA FOUNDATION	100	1,000	PRES OFC ADAMS

	% Credit	Total	
ollege/Department/Investigator/Sponsor	OSP	Amount	Title
CH OF PUBLIC & INTL AFFAIRS			
CNTR FOR INTERNTL TRADE & SEC			
BECK, MICHAEL D			
PLOUGHSHARES FUND	100	20,000	ORGANIZING AND HOSTING A 2007 SUMMER NONPROLIFERATION INSTITUTE
US DEPARTMENT OF STATE	100	108,810	EXPORT CONTROL ACADEMY: DEVELOPING AND SUSTAINING EXPORT CONTROL EXPERTISE
GAHLAUT, SEEMA			
JAPAN FDN CTR FOR GLOBAL PRTNS	35	80,000	SECURING THE FIRST LINE OF DEFENSE IN WMD PROLIFERATION: JAPANESE-AMERIC. COOPERATION TO ENHANCE ASIAN INDUSTRY COMPLIANCE ON EXPORT
HOLMES, JAMES R			
JAPAN FDN CTR FOR GLOBAL PRTNS	10	80,000	SECURING THE FIRST LINE OF DEFENSE IN WMD PROLIFERATION: JAPANESE-AMERICA COOPERATION TO ENHANCE ASIAN INDUSTRY COMPLIANCE ON EXPORT
US DEPARTMENT OF STATE	30	9,100	PARLIAMENTARY EXCHANGE INDONESIA
US DEPARTMENT OF STATE	30	8,998	PARLIAMENTARY EXCHANGE MALAYSIA
JONES, SCOTT			
US DEPARTMENT OF ENERGY	100	385,000	EXPORT CONTROL ANALYSIS CAPACITY BUILDING AND OUT- REACH TO STRENGTHEINTERNATIONAL EXPORT CONTROL
US DEPARTMENT OF ENERGY	100	24,111	EXPORT CONTROL ANALYSIS (TASK 6, YR2)
JONES, SCOTT A			
CHINA NORTH INDUSTRIES-NORINCO	100	151,344	TECHNICAL SERVICES AGREEMENT ON EXPORT CONTROL
JAPAN FDN CTR FOR GLOBAL PRTNS	20	80,000	SECURING THE FIRST LINE OF DEFENSE IN WMD PROLIFERATION: JAPANESE-AMERIC COOPERATION TO ENHANCE ASIAN INDUSTRY COMPLIANCE ON EXPORT
US DEPARTMENT OF ENERGY	100	28,000	EXPORT CONTROL ANALYSIS, CAPACITY BUILDING AND OUTREACH TO STRENGTHEN INTERNATIONAL EXPORT CONTROL
US DEPARTMENT OF STATE	30	9,100	PARLIAMENTARY EXCHANGE INDONESIA
US DEPARTMENT OF STATE	30	8,998	PARLIAMENTARY EXCHANGE MALAYSIA
US DEPARTMENT OF STATE	20	86,297	ENHANCING EXPORT CONTROLS IN KYRGYZSTAN THROUGH LEGISLATIVE EXCHANCE
US DEPARTMENT OF STATE	20	86,913	ENHANCING EXPORT CONTROLS IN CHILE THROUGH LEGISLATIVE EXCHANGE
KHERSONSKY, JULIA A			
US DEPARTMENT OF STATE	40	9.100	PARLIAMENTARY EXCHANGE INDONESIA
US DEPARTMENT OF STATE	40	,	PARLIAMENTARY EXCHANGE MALAYSIA
US DEPARTMENT OF STATE	40		ENHANCING EXPORT CONTROLS IN KYRGYZSTAN THROUGH LEGISLATIVE EXCHANG
US DEPARTMENT OF STATE	40	86,913	ENHANCING EXPORT CONTROLS IN CHILE THROUGH LEGISLATIVE EXCHANGE
WHODINOV ICOD			
KHRIPUNOV, IGOR BROOKHAVEN NATIONAL LABS	100	24 608	WORKSHOP ON PSYCHOLOGICAL EFFECTS OF RADIOLOGICAL TERRORISM
CARNEGIE CORP OF NEW YORK	100		INTEREST INCOME ACCT FOR 1031RE576038
CARNEGIE CORP OF NEW YORK	100		INTEREST INCOME ACCT FOR 1031RE576038
NATO SCIENTIFIC AFFAIRS DIV	100		NATO-RUSSIA ADVANCED RESEARCH WORKSHOP(NRARW)
NATO SCIENTIFIC AFFAIRS DIV	100		NATO-RUSSIA ADVANCED RESEARCH WORKSHOP(NRARW)
NASH, JAY PHILLIP			
US DEPARTMENT OF STATE	40	86,297	ENHANCING EXPORT CONTROLS IN KYRGYZSTAN THROUGH LEGISLATIVE EXCHANG
US DEPARTMENT OF STATE	40	86 913	ENHANCING EXPORT CONTROLS IN CHILE THROUGH LEGISLATIVE EXCHANGE
OS DEFACIMENT OF STATE	40	00,713	EMERICANO DALORI CONTROLD IN CHILL THROUGH LEUISLATIVE EACHANGE

College/Department/Investigator/Sponsor	% Credit OSP	Total Amount	Title
SRIVASTAVA, ANUPAM JAPAN FDN CTR FOR GLOBAL PRTNS	35	80,000	SECURING THE FIRST LINE OF DEFENSE IN WMD PROLIFERATION: JAPANESE-AMERICAN COOPERATION TO ENHANCE ASIAN INDUSTRY COMPLIANCE ON EXPORT
GLOBIS CENTER PARK, HAN S ARCH FOUNDATION	100	10,248	ARCH FOUNDATION STUDY OF GLOBAL ISSUES FUND A910780
INTERNATIONAL AFFAIRS - SPIA			
BERTSCH, GARY K SCIENCE APPLICATIONS INTL CORP UOFGA FOUNDATION	100 100		SAIC TASK ORDER 19 (MODIFICATION 5) UGA FOUNDATION RUSK SCHOLARSHIP IN INTERNATIONAL 40S5250 7252500
UOFGA FOUNDATION	100	18,446	UGA FOUNDATION RUSK SCHOLARSHIP IN INTERNATIONAL 40S5250 7252500
UOFGA FOUNDATION	100	2,550	UGA FOUNDATION RUSK SCHOLARSHIP IN INTERNATIONAL 40S5250 7252500
UOFGA FOUNDATION	100	6,820	UGA FOUNDATION RUSK SCHOLARSHIP IN INTERNATIONAL 40S5250 7252500
UOFGA FOUNDATION	100	10,496	UGA FOUNDATION WILLSON ENDOW FOR INT'L RELATIONS 40R0890 7108900
UOFGA FOUNDATION	100	34,650	UGA FOUNDATION WILLSON ENDOW FOR INT'L RELATIONS 40R0890 7108900
JONES, SCOTT A US DEPARTMENT OF ENERGY US DEPARTMENT OF ENERGY US DEPARTMENT OF ENERGY	100 100 100	-35,000	ENHANCING NUCLEAR EXPORT CONTROLS IN RUSSIA AND CHINA ENHANCING NUCLEAR EXPORT CONTROLS IN RUSSIA AND CHINA ENHANCING NUCLEAR EXPORT CONTROLS IN RUSSIA AND CHINA
	100	77,570	EARLE CONTROLL IN CONTROLL IN RESERVING CHILD
SHELLMAN, STEPHEN M ARCH FOUNDATION ARCH FOUNDATION OAK RIDGE ASSOCIATED UNIV INC	100 100 100	500	ARCH FOUNDATION SWOTT SUPPORT FUND A912330 DEPT ARCH ACCT SUPPORT FUND EDUCATING THE NEXT GENERATION OF TERRORISM & HOMELAND_SECURITY SPECIALISTS: A SUMMER WORKSHOP FOR MSI AND GRADUATE STUDENTS
POLITICAL SCIENCE			
BULLOCK III, CHARLES S GEORGE LURCY CHARITABLE & EDUC	100	20,000	GLCET BULLOCK FELLOW: AURORE PORTET
HOOD III, M V NATIONAL SCIENCE FOUNDATION	100	69,974	COLLABORATIVE RESEARCH: THE BEST JUDGES MONEY CAN BUY? CAMPAIGN CONTRIBUTIONS AND THE TEXAS SUPREME COURT
TALARICO, SUSETTE M NATIONAL SCIENCE FOUNDATION	100	2,748	DOCTORAL DISSERTATION RESEARCH: DECIDING WHO DECIDES: IDEOLOGICAL COHESION AND PRESIDENTIAL APPOINTMENTS TO THE FEDERAL COURTS OF APPEAL (TODD COLLINS)
PUBLIC ADMIN & POLICY BOZEMAN, BARRY GA INSTITUTE OF TECHNOLOGY	100	100,041	TACIT KNOWLEDGE, CAPACITY AND CONTRACTING
SCH PUBLIC & INTRNTL AFFAIRS BERTSCH, GARY K CARNEGIE CORP OF NEW YORK	100	15	PREVENTING WMD PROLIFERATION: EVALUATING AND STRENGTHENING EXPORT
CARNEGIE CORP OF NEW YORK	100	-33	CONTROLS INTERNATIONALLYINTEREST INCOME ACCOUNT S/B UGA VS UGARF PREVENTING WMD PROLIFERATION: EVALUATING AND STRENGTHENING EXPORT CONTROLS INTERNATIONALLYINTEREST INCOME ACCOUNT S/B UGA VS UGARF

College/Department/Investigator/Sponsor	% Credit OSP	Total Amount	Title
CARNEGIE CORP OF NEW YORK	100		PREVENTING WMD PROLIFERATION: EVALUATING AND STRENGTHENING EXPORT CONTROLS INTERNATIONALLYINTEREST INCOME ACCOUNT S/B UGA VS UGARF
LAUTH, THOMAS P			
ARCH FOUNDATION	100	10,000	ARCH FOUNDATION SPIA FUND LAUTH A881230
TALARICO, SUSETTE M UOFGA FOUNDATION	100	18,480	UGA FOUNDATION SPIA SAYE PROFESSORSHIP 40R4980 71498000
SCHOOL OF FOREST RESOURCES FOREST RES/AQUACULTURE-CES CODER, KIM D			
US DEPARTMENT OF AGRICULTURE	20	21.000	UFSE PROGRAMMING SUPPORT AND ENHANCEMENTS - 2006
USDA FOREST SERVICE	20	,	UFSE WEBSITE ENHANCEMENTS AND SUPPORT: PHASE II
DICKENS, ERNEST DAVID			
BASF CORPORATION	100	8,000	ENHANCING THINNED SLASHED PINE VOLUME PRODUCTION AND PRODUCT CLASS DISTRIBUTION WITH COMPETITION CONTROL AND FERTILIZATION ON FLATWOODS SPONDOSOLS
BASF CORPORATION	100	10,000	ENHANCING THINNED SLASH PINE VOLUME PRODUCTION AND PRODUCT CLASS DISTRIBUTION WITH COMPETITION CONTROL AND FERTILIZATION ON FLATWOODS SPODOSOLS
FDN FOR AGRONOMIC RESEARCH	85	1,000	ENHANCING THINNED SLASH PINE VOLUME PRODUCTION AND PRODUCT CLASS DISTRIBUTION WITH COMPETITION CONTROL AND FERTILIZATION ON FLATWOODS SPODOSOLS
FDN FOR AGRONOMIC RESEARCH	100	5,000	LOBLOLLY PINE STAND FERTILIZATION AT MID-ROTATION TO INCREASE SMALL AND LARGE SAWTIMBER VOLUME
FDN FOR AGRONOMIC RESEARCH	100	5,000	LOBLOLLY PINE STAND FERTILIZATION AT MID-ROTATION TO INCREASE SMALL AND LARGE SAWTIMBER VOLUME
US DEPARTMENT OF AGRICULTURE	50	40,000	AN INVESTIGATION OF OLD-FILED LONGLEAF GROWTH, YIELD, DIAMETER DISTRIBUTIONS, PRODUCT CLASS DISTRIBUTION, PINE STRAW PRODUCTION IN GEORGIA ECONOMICS OF MANAGEMENT INTENSITIES IN GEORGIA
VARIOUS-INCOME	100	3,000	VARIOUS RESEARCH GIFTS FOR DR. DAVID DICKENS
MOORHEAD, DAVID J			
US DEPARTMENT OF AGRICULTURE	50	20,000	DEVELOPING AND EXTENDING THROUGH PUBLIC AWARENESS AND OUTREACH FHP HEALTHY FOREST/INVASIVE SPECIES INFORMATION AND PROGRAMS USING THE BUGWOOD NETWORK
FORESTRY & NAT RES RESEARCH BECK, MICHAEL BRUCE			
GA INSTITUTE OF TECHNOLOGY	25	18,000	CHARACTERIZING NUTRIENT RELEASES FROM SOUTHEASTERN PIEDMONT LAKE SEDIMENTS
CIESZEWSKI, CHRIS J			
PLANATION MGMT RSCH COOPERATIV	50	8,000	CHANGED TO TYPE "B" PER TRW SEP05 REVERSED FEB06 DEVELOPMENT OF TREE TAPER EQUATIONS AND SITE INDEX MODELS FOR LOBLOLLY PINE AND OTHER SPECIES BASED ON SELF-REFERENCING FUNCTIONS
PLANATION MGMT RSCH COOPERATIV	50	60,000	CHANGED TO TYPE "B" PER TRW SEP05 REVERSED FEB06 DEVELOPMENT OF TREE TAPER EQUATIONS AND SITE INDEX MODELS FOR LOBLOLLY PINE AND OTHER SPECIES BASED ON SELF-REFERENCING FUNCTIONS
PLANATION MGMT RSCH COOPERATIV	50	16,000	CHANGED TO TYPE "B" PER TRW SEP05 REVERSED FEB06 DEVELOPMENT OF TREE TAPER EQUATIONS AND SITE INDEX MODELS FOR LOBLOLLY PINE AND OTHER SPECIES BASED ON SELF-REFERENCING FUNCTIONS
PLANATION MGMT RSCH COOPERATIV	50	8,000	CHANGED TO TYPE "B" PER TRW SEP05 REVERSED FEB06 DEVELOPMENT OF TREE TAPER EQUATIONS AND SITE INDEX MODELS FOR LOBLOLLY PINE AND OTHER SPECIES BASED ON SELF-REFERENCING FUNCTIONS
PLANATION MGMT RSCH COOPERATIV	50	94,625	CHANGED TO TYPE "B" PER TRW SEP05 REVERSED FEB06 DEVELOPMENT OF TREE TAPER EQUATIONS AND SITE INDEX MODELS FOR LOBLOLLY PINE AND OTHER SPECIES BASED ON SELF-REFERENCING FUNCTIONS

	% Credit	Total	
e/Department/Investigator/Sponsor	OSP	Amount	Title
PLANATION MGMT RSCH COOPERATIV	50	24,750	CHANGED TO TYPE "B" PER TRW SEP05 REVERSED FEB06 DEVELOPMENT OF TREE TAPER EQUATIONS AND SITE INDEX MODELS FOR LOBLOLLY PINE AND OTHER SPECIES BASED ON SELF-REFERENCING FUNCTIONS
PLANATION MGMT RSCH COOPERATIV	20	16,269	CHANGED TO TYPE "B" PER TRW SEP05 REVERSED FEB06 DEVELOPMENT OF TREE TAPER EQUATIONS AND SITE INDEX MODELS FOR LOBLOLLY PINE AND OTHER SPECIES BASED ON SELF-REFERENCING FUNCTIONS
PLANATION MGMT RSCH COOPERATIV	20	8,250	CHANGED TO TYPE "B" PER TRW SEP05 REVERSED FEB06 DEVELOPMENT OF TREE TAPER EQUATIONS AND SITE INDEX MODELS FOR LOBLOLLY PINE AND OTHER SPECIES BASED ON SELF-REFERENCING FUNCTIONS
PLANATION MGMT RSCH COOPERATIV	20	4,125	CHANGED TO TYPE "B" PER TRW SEP05 REVERSED FEB06 DEVELOPMENT OF TREE TAPER EQUATIONS AND SITE INDEX MODELS FOR LOBLOLLY PINE AND OTHER SPECIES BASED ON SELF-REFERENCING FUNCTIONS
PLANATION MGMT RSCH COOPERATIV	20	8,250	CHANGED TO TYPE "B" PER TRW SEP05 REVERSED FEB06 DEVELOPMENT OF TREE TAPER EQUATIONS AND SITE INDEX MODELS FOR LOBLOLLY PINE AND OTHER SPECIES BASED ON SELF-REFERENCING FUNCTIONS
US DEPARTMENT OF AGRICULTURE	100	50,000	ANALYSIS AND ESTIMATION OF FOREST HEALTH CONDITIONS
VARIOUS-INCOME	100	15,000	RESEARCH GIFTS FOR DR. CHRIS CIESZEWSKI
CONROY, MICHAEL J			
US DEPARTMENT OF INTERIOR	100	51,374	TECHNICAL SUPPORT FOR ADAPTIVE HARVEST MANAGEMENT FOR AMERICAL BLACK
US DEPARTMENT OF INTERIOR	40	106,393	DUCKS A PROPOSED APPROACH FOR IMPLEMENTING A REGION-SIDE SEARCH FOR THE IVORY-BILLED WOODPECKER WITH THE OBJECTIVE OF ESTIMATING OCCUPANY AND RELATEI PARAMETERS
D ANGELO, GINO JUDE			
GA DEPT OF TRANSPORTATION	34	298,854	DEVELOPMENT AND EVALUATION OF DEVICES DESIGNED TO MINIMIZE DEER-VEHICLE COLLISIONS: PHASE II (MASTER AGREEMENT)
DEAN, JEFFREY F D			
US DEPARTMENT OF AGRICULTURE	50	121,021	ASSESSING THE IMPACT OF INTENSIVE FOREST MANAGEMENT PRACTICES ON WOOD FORMATION AND QUALITY AT THE LEVEL OF GENE EXPRESSION
GREEN, GARY TERENCE			
USDA FOREST SERVICE	100	47,547	RECREATIONAL AND ENVIRONMENTAL INTERESTS OF THE AMERICAN PUBLIC: A COOPERATIVE RESEARCH PROPOSAL PHASE II
USDA FOREST SERVICE	100	55,020	TO ASSIST IN THE DEVELOPMENT OF A RESEARCH PLAN THAT WOULD PROVIDE VALID OUTDOOR RECREATION PARTICIPATION LEVELS FOR THE APPALACHIAN TRAIL
USDA FOREST SERVICE	100	34,000	TO ASSIST IN THE DEVELOPMENT OF A RESEARCH PLAN THAT WOULD PROVIDE VALID OUTDOOR RECREATION PARTICIPATION LEVELS FOR THE APPALACHIAN TRAIL
LORENZ, WILLIAM WALTER UOFGA RESEARCH FOUNDATION INC	100	0	INVENTOR SHARE OF ROYALTY PROCEEDS
COLON RESEARCH LOUNDANION INC	100	Ü	INTENTOR SITURE OF ROTHETT FROCELDS
MAERZ III, JOHN CHARLES NATIONAL SCIENCE FOUNDATION	100	94,199	COLLABORATIVE RESEARCH-NONNATIVE PLANT IMPACTS ON LARVAL AMPHIBIAN PERFORMANCE AND COMMUNITY DYNAMICS
MATTSSON, BRADY JAMES CESU - PIEDMONT	75	75,715	DEVELOPMENT OF A LOUISIANA WATERTHRUSH MONITORING PROTOCAL FOR THE EASTERN RIVERS AND MOUNTAINS NETWORK VITAL SIGNS MONITORING PROGRAM
MERKLE, SCOTT A			
USDA FOREST SERVICE	100	53,344	DEVELOPMENT OF EMBRYOGENIC REGENERATION SYSTEMS FOR CONSERVATION_AND RESTORATION OF EASTERN AND CAROLINA HEMLOCKS
MILLER, CRAIG A GA DEPT OF NATURAL RESOURCES	100	29.150	ATTITUDES AND BEHAVIORS OF GEORGIA BOATERS RELATED TO FUEL COSTS
GA FORESTRY COMMISSION	50	31,689	TO DEVELOP A RECREATION LAND PLANNING FRAMEWORK AND PROCESS FOR GEORGIA FORESTRY COMMISSION'S LAND PLANNERS

	% Credit	Total	
ollege/Department/Investigator/Sponsor	OSP	Amount	Title
UOFGA RESEARCH FOUNDATION INC	100	25,000	STARTUP FUNDS FOR CRAIG MILLER
VIRGIN ISL SUSTAINABLE FARM IN	100	21,552	ASSESSING SUSTAINABILITY IN TROPICAL RESOURCES MANAGEMENT
NIBBELINK, NATHAN PAUL			
NATL COUN FOR AIR STREAM IMPRV	100	4,800	A GIS-BASED TOOL FOR SPECIES DISTRIBUTION MODELING
PETERSON, DOUGLAS L.			
GA DEPT OF NATURAL RESOURCES	25	26,950	WHERE MIGHT TILAPIA ESTABLISH WILD POPULATIONS IN GA: AN ANALYSIS BASED O LOWER LETHAL TEMPERATURE AND SALINITY TOLERANCE
GA DEPT OF NATURAL RESOURCES	25	26,950	A RISK ASSESSMENT OF TILAPIA CULTURE IN GEORGIA: POTENTIAL IPACTS ON SPORT FISHERIES
PETERSON, JAMES T			
US DEPARTMENT OF INTERIOR	100	16,986	SCIENCE SUPPORT FOR THE UPPER COOSA BASIN PHASE 1
US DEPARTMENT OF INTERIOR	100	65,964	SCIENCE SUPPORT FOR THE UPPER COOSA BASIN PHASE 1
US DEPARTMENT OF INTERIOR	100	40,000	WATER AVAILABILITY FOR ECOLOGICAL NEEDS: A PILOT STUDY ON THE UPPER FLINT RIVER SYSTEM-GEORGIA
US DEPARTMENT OF INTERIOR	100	25,000	WATER AVAILABILITY FOR ECOLOGICAL NEEDS: A PILOT STUDY ON THE UPPER FLINT RIVER SYSTEM, GEORGIA
US DEPARTMENT OF INTERIOR	20	106,393	A PROPOSED APPROACH FOR IMPLEMENTING A REGION-SIDE SEARCH FOR THE IVORY-BILLED WOODPECKER WITH THE OBJECTIVE OF ESTIMATING OCCUPANY AND RELATE PARAMETERS
FORESTRY & NAT RES SERVICE			
CODER, KIM D			
GA FORESTRY COMMISSION	5	7,071	HEALTHY, WEALTHY AND WISE HOMES: TREES MAKE THE DIFFERENCE
US DEPARTMENT OF AGRICULTURE	5	64,426	COMPOUNDING THE IMPACT: TRAIN THE TRAINER URBAN FORESTRY EDUCATION
MOORHEAD, DAVID J			
FDN FOR AGRONOMIC RESEARCH	15	1,000	ENHANCING THINNED SLASH PINE VOLUME PRODUCTION AND PRODUCT CLASS DISTRIBUTION WITH COMPETITION CONTROL AND FERTILIZATION ON FLATWOODS SPODOSOLS
GA FORESTRY COMMISSION	70	9,800	WARNELL FOREST EDUCATION CENTER SOUTHERN PINE BEETLE DEMONSTRATION
GA FORESTRY COMMISSION	50	12,000	GEORGIA COGONGRASS AWARENESS AND TRAINING INITIATIVE
UNIVERSITY OF TENNESSEE	50	35,152	NATIONAL FOREST*A*SYST WEB-BASED MODULE
US DEPARTMENT OF AGRICULTURE	50	40,000	AN INVESTIGATION OF OLD-FILED LONGLEAF GROWTH, YIELD, DIAMETER DISTRIBUTIONS, PRODUCT CLASS DISTRIBUTION, PINE STRAW PRODUCTION IN GEORGIA ECONOMICS OF MANAGEMENT INTENSITIES IN GEORGIA
VARIOUS-INCOME	100	4,315	UNRESTRICTED GIFT TO SUPPORT SERVICE PROGRAM FOR DR MOORHEAD
VARIOUS-INCOME	100	200	UNRESTRICTED GIFT TO SUPPORT SERVICE PROGRAM FOR DR MOORHEAD
PORTERFIELD, RICHARD L			
US DEPARTMENT OF AGRICULTURE	100	98,749	USDA SMITH LEVER RENEWABLE RESOURCES 07
FORESTRY RESEARCH COLLEGE			
HARRIS JR, THOMAS G			
FRANK W NORRIS FOUNDATION	100	340,000	TIMBER MART-SOUTH SERVICES AGREEMENT
SCHOOL FORESTRY & NATURAL RES BECK, MICHAEL BRUCE			
UOFGA FOUNDATION	100	77,016	UGA FOUNDATION WHEATLEY GRA CHAIR 30R4761 7347610
BORDERS, BRUCE E			
PLANATION MGMT RSCH COOPERATIV	35	16,269	CHANGED TO TYPE "B" PER TRW SEP05 REVERSED FEB06 DEVELOPMENT OF TREE TAPER EQUATIONS AND SITE INDEX MODELS FOR LOBLOLLY PINE AND OTHER SPECIES
PLANATION MGMT RSCH COOPERATIV	35	8,250	BASED ON SELF-REFERENCING FUNCTIONS CHANGED TO TYPE "B" PER TRW SEP05 REVERSED FEB06 DEVELOPMENT OF TREE TAPER EQUATIONS AND SITE INDEX MODELS FOR LOBLOLLY PINE AND OTHER SPECIES BASED ON SELF-REFERENCING FUNCTIONS

	% Credit	Total	
e/Department/Investigator/Sponsor	OSP	Amount	Title
PLANATION MGMT RSCH COOPERATIV	35	4,125	CHANGED TO TYPE "B" PER TRW SEP05 REVERSED FEB06 DEVELOPMENT OF TREE TAPER EQUATIONS AND SITE INDEX MODELS FOR LOBLOLLY PINE AND OTHER SPECIE BASED ON SELF-REFERENCING FUNCTIONS
PLANATION MGMT RSCH COOPERATIV	35	8,250	CHANGED TO TYPE "B" PER TRW SEP05 REVERSED FEB06 DEVELOPMENT OF TREE TAPER EQUATIONS AND SITE INDEX MODELS FOR LOBLOLLY PINE AND OTHER SPECIE BASED ON SELF-REFERENCING FUNCTIONS
VARIOUS-INCOME	100	4,000	VARIOUS RESEARCH GIFTS FOR DR. BORDERS
VARIOUS-INCOME	100	7,000	VARIOUS RESEARCH GIFTS FOR DR. BORDERS
CARROLL, JOHN P			
MISSISSIPPI STATE UNIVERSITY	25	15,000	A 6 YEAR STUDY OF DIET, AGE AND REPRODUCTIVE RESPONSES OF MESOMAMMALS INTENSIVE PREDATOR REMOVAL
TALL TIMBERS RESEARCH INC	75	6,911	GENETIC INVESTMENT OF INDIVIDUAL NORTHERN BOBWHITES
TALL TIMBERS RESEARCH INC	100	27,875	GENETIC INVESTMENT OF INDIVIDUAL NORTHERN BOBWHITES
TALL TIMBERS RESEARCH INC	100	22,059	STEVEN MIKE JUHAN - MS ASSISTANTSHIP
TALL TIMBERS RESEARCH INC	100	13,590	M.S. ASSISTANSHIP FOR ADAM BUTLER
VARIOUS-INCOME	100	5,000	VARIOUS ACCOUNT - CONVERTED FROM 2521RC295478
VARIOUS-INCOME	100	2,000	VARIOUS ACCOUNT - CONVERTED FROM 2521RC295478
VARIOUS-INCOME	100	1,000	VARIOUS ACCOUNT - CONVERTED FROM 2521RC295478
VARIOUS-INCOME	100	15,000	VARIOUS ACCOUNT - CONVERTED FROM 2521RC295478
VARIOUS-INCOME	100	6,500	VARIOUS ACCOUNT - CONVERTED FROM 2521RC295478
CASTLEBERRY, STEVEN BRYAN			
CESU - PIEDMONT	50	75,000	A PROTOCOL FOR MONITORING KEY LARGO COTTON MOUSE (PEROMYSCUS GOSSYPINUS ALLAPATICOLA) POPULATION STATUS
GA DEPT OF NATURAL RESOURCES	100	56,045	DISTRIBUTION AND HABITAT ASSESSMENT OF RAFINESQUE'S BIG-EARED BAT (CORYNORHINUS RAFINESQUII) AND SOUTHEASTERN MYOTIS (MYOTIS AUSTRORIPARIUS) IN THE COASTAL PLAIN OF GEORGIA
NATL COUN FOR AIR STREAM IMPRV	50	72,930	CONTINUED EVALUATION OF THE EFFECTS OF INTENSIVE PINE PLANTATION MANAGEMENT ON WILDLIFE HABITAT QUALITY
NATL COUN FOR AIR STREAM IMPRV	100	ŕ	LANDSCAPE-LEVEL HABITAT MODELING FOR BATS ON MANAGED FOREST LANDS IN THE SOUTHEASTERN COASTAL PLAIN
US DEPARTMENT OF AGRICULTURE	100	ŕ	CONTINUED EVALUATION OF THE RESPONSES OF HERPETOFAUNA AND INSECTIVORS TO COARSE WOODY DEBRIS MANIPULATION
US DEPARTMENT OF INTERIOR	50	2,940	HABITAT CHARACTERIZATION IN HURRICANE IMPACTED AREAS OF HARDWOOD HAMMOCK OF THE FLORIDA KEYS
CLUTTER, MICHAEL LEE			
USDA FOREST SERVICE	100	40,000	THE CHANGING LANDSCAPE OF TIMBERLAND OWNERSHIP IN THE SOUTHERN UNITED STATES
CONROY, MICHAEL J			
CESU - PIEDMONT	25	18,000	POPULATION AND HABITAT MODELS FOR THE IVORY BILLED WOODPECKER
GA DEPT OF NATURAL RESOURCES	100	20,000	GA DNR WILDLIFE
COOPER, ROBERT J			
CESU - PIEDMONT	25	18,000	POPULATION AND HABITAT MODELS FOR THE IVORY BILLED WOODPECKER
CESU - PIEDMONT	25	75,715	DEVELOPMENT OF A LOUISIANA WATERTHRUSH MONITORING PROTOCAL FOR THE EASTERN RIVERS AND MOUNTAINS NETWORK VITAL SIGNS MONITORING PROGRAM
FUNDACION MAQUIPUCUNA	33	81,985	OUR SHARED FORESTS ECUADOR AND GEORGIA BIRD CONSERVATION PARTNERSHII
MISSISSIPPI STATE UNIVERSITY	100	14,549	MONITORING AND CONSERVATION OF COASTAL MARSHBIRDS II
MISSISSIPPI STATE UNIVERSITY	100	· ·	MONITORING AND CONSERVATION BIOLOGY OF COASTAL MARSHBIRDS II
TALL TIMBERS RESEARCH INC	100		TALL TIMBERS ASSISTANTSHIPS-COOPER
US DEPARTMENT OF COMMERCE	100	· ·	ECOLOGY OF MISSISSIPPI'S TIDAL MARSH BIRDS: PERSPECTIVES GAINED THROUGH
	- 20	_=,,,,,,	APPLICATION OF SURVEYS, TELEMETRY AND ECOLOGICAL TRACERS
US DEPARTMENT OF INTERIOR	40	106,393	A PROPOSED APPROACH FOR IMPLEMENTING A REGION-SIDE SEARCH FOR THE IVOR BILLED WOODPECKER WITH THE OBJECTIVE OF ESTIMATING OCCUPANY AND RELATIVE PARAMETERS

/Department/Investigator/Sponsor	% Credit OSP	Total Amount	Title
IOWA STATE UNIVERSITY	100	11,200	SYMPTOM EXPRESSION IN SUDDEN DEATH SYNDROME: HOW DOES FUSARIUM VIRGULIFORME CAUSE DISEASE
DANIELS, RICHARD F			
US DEPARTMENT OF AGRICULTURE	20	24,500	RAPID TECHNIQUES FOR SCREENING WOOD PROPERTIES FOR GENETIC IMPROVEMENT OF LOBLOLLY PINE
VARIOUS-CORP GRANTS	100	-3,062	CONSORTIUM-CHANGED TO AWARD TYPE "B" PER TRW SEP05 WOOD QUALITY CONSORTIUM
VARIOUS-CORP GRANTS	50	-18,000	WOOD QUALITY RESEARCH AGREEMENT, CONTRACT RENEWAL RESEARCH WORK PLAN, 2006-2010
VARIOUS-CORP GRANTS	50	13,000	WOOD QUALITY RESEARCH AGREEMENT, CONTRACT RENEWAL RESEARCH WORK PLAN, 2006-2010
VARIOUS-CORP GRANTS	50	13,000	WOOD QUALITY RESEARCH AGREEMENT, CONTRACT RENEWAL RESEARCH WORK PLAN, 2006-2010
VARIOUS-CORP GRANTS	50	13,000	WOOD QUALITY RESEARCH AGREEMENT, CONTRACT RENEWAL RESEARCH WORK PLAN, 2006-2010
GREEN, GARY TERENCE			
GA FORESTRY COMMISSION	50	31,689	TO DEVELOP A RECREATION LAND PLANNING FRAMEWORK AND PROCESS FOR GEORGIA FORESTRY COMMISSION'S LAND PLANNERS
HENDRICK JR, RONALD L			
US DEPARTMENT OF AGRICULTURE	100	31,576	RESTORATION OF SOUTHERN APPALACHIAN PINE/HARDWOOD ECOSYSTEMS IMPACTE BY THE SOUTHERN PINE BEETLE (DENDROCTONUS FRONTALIS)
USDA FOREST SERVICE	50	38,924	FACTORS CONTROLLING ANNUAL AND SEASONAL WATER USE DYNAMICS IN RHODODDENDRON MAXIMUM
VARIOUS-INCOME	100	58	VARIOUS RESEARCH GIFTS
HEPINSTALL, JEFFREY A			
UOFGA RESEARCH FOUNDATION INC	100	30,000	STARTUP FUNDS FOR JEFF HEPINSTALL
IRWIN, KRISTEN MARK			
GA FORESTRY COMMISSION	30	9,800	WARNELL FOREST EDUCATION CENTER SOUTHERN PINE BEETLE DEMONSTRATION
GA FORESTRY COMMISSION	95	7,071	HEALTHY, WEALTHY AND WISE HOMES: TREES MAKE THE DIFFERENCE
UNIVERSITY OF TENNESSEE	50	35,152	NATIONAL FOREST*A*SYST WEB-BASED MODULE
IZLAR, ROBERT LEE			
GEORGIA FORESTRY ASN INC	100	- ,	SUSTAINABLE FORESTRY INITIATIVE PROGRAM
VARIOUS-INCOME	100	18,400	VARIOUS RESEARCH GIFTS TO SUPPORT THE CENTER FOR FOREST BUSINESS (CFB)
VARIOUS-INCOME	100	5,000	VARIOUS RESEARCH GIFTS TO SUPPORT THE CENTER FOR FOREST BUSINESS (CFB)
VARIOUS-INCOME	100	15,000	VARIOUS RESEARCH GIFTS TO SUPPORT THE CENTER FOR FOREST BUSINESS (CFB)
VARIOUS-INCOME	100	48,500	VARIOUS RESEARCH GIFTS TO SUPPORT THE CENTER FOR FOREST BUSINESS (CFB)
VARIOUS-INCOME	100	10,000	VARIOUS RESEARCH GIFTS TO SUPPORT THE CENTER FOR FOREST BUSINESS (CFB)
JACKSON, C RHETT			
NATIONAL SCIENCE FOUNDATION	50	12,000	DOCTORAL DISSERTATION RESEARCH: GEOMORPHIC AND ANTHROPOGENIC CONTROL ON BASEFLOW DISCHARGE OF SOUTHERN BLUE RIDGE MOUNTAIN STREAMS (KATE PRICE)
OCONEE COUNTY UTILITY DEPT	50	7,218	BIOLOGICAL ASSESSMENT OF BARBER CREEK AND CALLS CREEK
US DEPARTMENT OF AGRICULTURE	100	33,000	HILLSLOPE FLOW ROUTING, CONTAMINANT TRANSPORT, AND WATER UPTAKE IN ZER ORDER WATERSHEDS SUBJECT TO INTENSIVE FOREST PLANTATION MANAGEMENT PHASE 1
JENNINGS, CECIL A			
GA DEPT OF NATURAL RESOURCES	100	20,000	ESTABLISHMENT AND OPERATION OF THE GEORGIA COOPERATIVE FISH AND WILDLIF RESEARCH UNIT
GA DEPT OF NATURAL RESOURCES	25	69,998	POPULATION DYNAMICS AND CRITICAL HABITAT OF SHORTNOSE STURGEON IN THE ALTAMAHA RIVER, GA

	% Credit	Total	
ege/Department/Investigator/Sponsor	OSP	Amount	Title
GA POWER COMPANY	90	169,669	_ECOLOGICAL STUDIES OF LARVAL AND JUVENILE ROBUST REDHORSE: ABUNDANCE AND DISTRIBUTION IN THE OCONEE RIVER AND HABITAT USE OF JUVENILES IN LABORATORY MESOCOSM
NEMOURS WILDLIFE FOUNDATION	100	160,785	A STUDY OF THE ECOLOGICAL VALUE OF MANAGEMENT TIDAL WETLANDS COMPARED TO ADJACENT NATURAL MARSHES IN THE ACE BASIN (SC)
NEMOURS WILDLIFE FOUNDATION	100	-109,047	A STUDY OF THE ECOLOGICAL VALUE OF MANAGEMENT TIDAL WETLANDS COMPARED TO ADJACENT NATURAL MARSHES IN THE ACE BASIN (SC)
US DEPARTMENT OF INTERIOR	100	12,828	FISH COMMUNITY RESPONSE TO COMMERCIAL OPERATION OF THE RICHARD B. RUSSELL PUMP-STORAGE HYDROPOWER FACILITY ON THE SAVANNAH RIVER, GA-SC
US DEPARTMENT OF INTERIOR	100	35,660	FISH COMMUNITY RESPONSE TO COMMERCIAL OPERATION OF THE RICHARD B. RUSSELL PUMP-STORAGE HYDROPOWER FACILITY ON THE SAVANNAH RIVER, GA-SC
US DEPARTMENT OF INTERIOR	100	14,150	FISH COMMUNITY RESPONSE TO COMMERCIAL OPERATION OF THE RICHARD B. RUSSELL PUMP-STORAGE HYDROPOWER FACILITY ON THE SAVANNAH RIVER, GA-SC
US DEPARTMENT OF INTERIOR	100	35,849	FISH COMMUNITY RESPONSE TO COMMERCIAL OPERATION AT THE RICHARD B. RUSSELL PUMP-STORAGE HYDROPOWER FACILITY ON THE SAVANNAH RIVER, GA-SC
US DEPARTMENT OF INTERIOR	100	9,433	FISH COMMUNITY RESPONSE TO COMMERCIAL OPERATION AT THE RICHARD B. RUSSELL PUMP-STORAGE HYDROPOWER FACILITY ON THE SAVANNAH RIVER, GA-SC
KANE, MICHAEL B			
PLANATION MGMT RSCH COOPERATIV	45	16,269	CHANGED TO TYPE "B" PER TRW SEP05 REVERSED FEB06 DEVELOPMENT OF TREE TAPER EQUATIONS AND SITE INDEX MODELS FOR LOBLOLLY PINE AND OTHER SPECIES BASED ON SELF-REFERENCING FUNCTIONS
PLANATION MGMT RSCH COOPERATIV	45	8,250	CHANGED TO TYPE "B" PER TRW SEP05 REVERSED FEB06 DEVELOPMENT OF TREE TAPER EQUATIONS AND SITE INDEX MODELS FOR LOBLOLLY PINE AND OTHER SPECIES BASED ON SELF-REFERENCING FUNCTIONS
PLANATION MGMT RSCH COOPERATIV	45	4,125	CHANGED TO TYPE "B" PER TRW SEP05 REVERSED FEB06 DEVELOPMENT OF TREE TAPER EQUATIONS AND SITE INDEX MODELS FOR LOBLOLLY PINE AND OTHER SPECIES BASED ON SELF-REFERENCING FUNCTIONS
PLANATION MGMT RSCH COOPERATIV	45	8,250	CHANGED TO TYPE "B" PER TRW SEP05 REVERSED FEB06 DEVELOPMENT OF TREE TAPER EQUATIONS AND SITE INDEX MODELS FOR LOBLOLLY PINE AND OTHER SPECIES BASED ON SELF-REFERENCING FUNCTIONS
UOFGA RESEARCH FOUNDATION INC	100	15,000	STARTUP FUNDS FOR MICHAEL KANE
MACE JR, ARNETT C			
J W JONES ECOLOGICAL RSCH CTR	100	-28,500	FOREST RESOURCES ENDOWMENT - UGA FOUNDATION
UOFGA FOUNDATION	100	-17,240	UGA FOUNDATION INTENSIVE FOREST WHEATLEY FORESTRY 45R3410 8134100
UOFGA FOUNDATION	100	-23,724	UGA FOUNDATION ALUMNI/PR/FUND WHEATLEY FORESTRY 45R3410 8134100
MAERZ III, JOHN CHARLES			
CLAYTON COUNTY WATER AUTHORITY	100	10,000	AN INVESTIGATION OF ABNORMAL DEVELOPMENT OF TADPOLES IN WASTEWATER TREATMENT WETLANDS
ENVIRONMENTAL RESOURCES NETWRK	100	2,500	EVALUATION OF CURRENT STATUS OF MAP TURTLES AT HISTORIC SITES IN GEORGIA
GA DEPT OF NATURAL RESOURCES	100	103,485	ASSESSMENT OF THE EFFECTS OF ROADS AND CRABBING PRESSURES ON DIAMONDBACK TERRAPINS
GA DEPT OF NATURAL RESOURCES	50	18,558	PATTERNS OF RIPARIAN DISTURBANCE AND THEIR INFLUENCE ON AQUATIC TURTLES IN THE LOWER FLINT RIVER BASIN, GEORGIA
GA DEPT OF NATURAL RESOURCES	100	70,132	STATUS AND DECLINE OF DESMOGNATHUS AURICULATUS IN GEORGIA: CAUSES AND CONSEQUENCES

e/Department/Investigator/Sponsor	% Credit OSP	Total Amount	Title
MENGAK, MICHAEL THOMAS		== 000	
CESU - PIEDMONT	50	75,000	A PROTOCOL FOR MONITORING KEY LARGO COTTON MOUSE (PEROMYSCUS GOSSYPINUS ALLAPATICOLA) POPULATION STATUS
CRADLE OF FORESTRY IN AMERICA	100	24,750	CULTURAL RECOGNITION AND SCIENCE EDUCATION USING THE NATURAL INQUIRE
MISSISSIPPI STATE UNIVERSITY	100	5,500	MOVEMENT, INTRASPECIFIC COMPETITION AND NATURAL HISTORY OF THE
MISSISSIPPI STATE UNIVERSITY	100	1,163	ARMADILLO IN SOUTHWEST GEORGIA POST GRADUATE INTERNSHIP WITH WSFR AND GEORGIA WILDLIFE SERVICE
US DEPARTMENT OF AGRICULTURE	100	52,600	ECOLOGICAL UNDERSTANDING AS A GUIDELINE FOR EVALUATION OF NONFORMAL
US DEPARTMENT OF INTERIOR	50	2,940	EDUCATION (EUGENE): A PROPOSAL TO BUILD CAPACITY IN NONFORMAL HABITAT CHARACTERIZATION IN HURRICANE IMPACTED AREAS OF HARDWOOD
			HAMMOCK OF THE FLORIDA KEYS
MERKLE, SCOTT A	100	50.000	AMEDICAN CHECTNUT DECTADATION TUDOUCH DISTRICTOR OCC
INSTITUTE FOR FOREST BIO TECH	100	,	AMERICAN CHESTNUT RESTORATION THROUGH BIOTECHNOLOGY
INTERNATIONAL PAPER	100	32,357	SCALE-UP OF SWEETGUM SOMATIC SEEDLING PRODUCTION
MILLER, KARL V			
GA DEPT OF TRANSPORTATION	50	71,346	DEVELOPMENT AND EVALUATION OF DEVICES DESIGNED TO MINIMIZE DEER-VEHI COLLISIONS
GA DEPT OF TRANSPORTATION	33	298,854	DEVELOPMENT AND EVALUATION OF DEVICES DESIGNED TO MINIMIZE DEER-VEHI COLLISIONS: PHASE II (MASTER AGREEMENT)
MISSISSIPPI STATE UNIVERSITY	50	15,000	DEVELOPMENT AND EVALUATION OF DEVICES DESIGNED TO MINIMIZE DEER-VEHI COLLISIONS
NATL COUN FOR AIR STREAM IMPRV	50	72,930	CONTINUED EVALUATION OF THE EFFECTS OF INTENSIVE PINE PLANTATION MANAGEMENT ON WILDLIFE HABITAT QUALITY
VARIOUS-INCOME	100	8,000	VARIOUS INCOME
VARIOUS-INCOME	100	8,000	VARIOUS INCOME
VARIOUS-INCOME	100	8,000	VARIOUS INCOME
VARIOUS-INCOME	100	10,000	VARIOUS ACCOUNT
MOORE, REBECCA			
UOFGA RESEARCH FOUNDATION INC	100	10,000	STARTUP FUNDS FOR REBECCA MOORE
MORRIS, LAWRENCE A			
VARIOUS-INCOME	100	7,000	VARIOUS RESEARCH GIFTS TO SUPPORT PROGRAM
NAIRN III, CAMPBELL JOSEPH			
TALL TIMBERS RESEARCH INC	25	6,911	GENETIC INVESTMENT OF INDIVIDUAL NORTHERN BOBWHITES
US DEPARTMENT OF AGRICULTURE	50	121,021	ASSESSING THE IMPACT OF INTENSIVE FOREST MANAGEMENT PRACTICES ON WOO FORMATION AND QUALITY AT THE LEVEL OF GENE EXPRESSION
VARIOUS-INCOME	100	5,000	VARIOUS RESEARCH GIFTS FOR DR. NAIRN
NIBBELINK, NATHAN PAUL			
CESU - PIEDMONT	25	18,000	POPULATION AND HABITAT MODELS FOR THE IVORY BILLED WOODPECKER
CESU - PIEDMONT	100	25,850	SIMPLIFYING RESOURCE MANAGEMENT IN THE SOUTHEASTERN REGION OF THE NITHROUGH SPATIAL ANALYSIS OF AQUATIC POPULATIONS AND THEIR THREATS
GA DEPT OF NATURAL RESOURCES	75	26,950	WHERE MIGHT TILAPIA ESTABLISH WILD POPULATIONS IN GA: AN ANALYSIS BASE LOWER LETHAL TEMPERATURE AND SALINITY TOLERANCE
GA DEPT OF NATURAL RESOURCES	75	26,950	A RISK ASSESSMENT OF TILAPIA CULTURE IN GEORGIA: POTENTIAL IPACTS ON SPOFISHERIES
UNIVERSITY OF WYOMING	100	4,000	A GIS-BASED TOOL FOR SPECIES DISTRIBUTION MODELING
PETERSON JR, DOUGLAS L			
GA DEPT OF NATURAL RESOURCES	75	60.000	POPULATION DYNAMICS AND CRITICAL HABITAT OF SHORTNOSE STURGEON IN TH
GA DEFT OF NATURAL RESOURCES	75	09,998	ALTAMAHA RIVER, GA

e/Department/Investigator/Sponsor	% Credit OSP	Total Amount	Title
C/Department/Investigator/Sponsor	031	Amount	THE
GA DEPT OF NATURAL RESOURCES	100	76,000	POPULATION DYNAMICS AND ESSENTIAL HABITATS OF SHORTNOSE STURGEON IN THE OGEECHEE RIVER
PETERSON, JAMES T			
CESU - PIEDMONT	25	18,000	POPULATION AND HABITAT MODELS FOR THE IVORY BILLED WOODPECKER
PORTERFIELD, RICHARD L			
UOFGA FOUNDATION	100	481,629	UGA FOUNDATION FORESTRY FUND 35F3800/8538000 CONVERTED FROM 2521RC295294 ON 7/4/05
RASMUSSEN, TODD CHRISTIAN			
CESU - PIEDMONT	100	39,217	SOUTHEAST COAST NETWORK GROUNDWATER MONITORING PROTOCOL DEVELOPMENT AND ANALYSIS OF EXISTING DATA
GA INSTITUTE OF TECHNOLOGY	50	18,000	CHARACTERIZING NUTRIENT RELEASES FROM SOUTHEASTERN PIEDMONT LAKE SEDIMENTS
SCHIMLECK, LAURENCE ROBERT			
US DEPARTMENT OF AGRICULTURE	80	24,500	RAPID TECHNIQUES FOR SCREENING WOOD PROPERTIES FOR GENETIC IMPROVEMENT OF LOBLOLLY PINE
VARIOUS-CORP GRANTS	50	-18,000	WOOD QUALITY RESEARCH AGREEMENT, CONTRACT RENEWAL RESEARCH WORK PLAN, 2006-2010
VARIOUS-CORP GRANTS	50	13,000	WOOD QUALITY RESEARCH AGREEMENT, CONTRACT RENEWAL RESEARCH WORK PLAN, 2006-2010
VARIOUS-CORP GRANTS	50	13,000	WOOD QUALITY RESEARCH AGREEMENT, CONTRACT RENEWAL RESEARCH WORK PLAN, 2006-2010
VARIOUS-CORP GRANTS	50	13,000	WOOD QUALITY RESEARCH AGREEMENT, CONTRACT RENEWAL RESEARCH WORK PLAN, 2006-2010
SCHWEITZER, SARA HANNAH			
BASF CORPORATION	100	9,000	EXPERIMENTAL RESTORATION OF WIREGRASS COMMUNITIES
BASF CORPORATION	100	,	EXPERIMENTAL RESTORATION OF WIREGRASS COMMUNITIES
DELTA WATERFOWL FOUNDATION	100		CONSERVATION GENETICS OF AN INTRODUCED MOTTLED DUCK (ANAS FULVIGULA) POPULATION
GA DEPT OF NATURAL RESOURCES	50		PATTERNS OF RIPARIAN DISTURBANCE AND THEIR INFLUENCE ON AQUATIC TURTLES IN THE LOWER FLINT RIVER BASIN, GEORGIA
NEMOURS WILDLIFE FOUNDATION	100	67,925	A STUDY OF THE ECOLOGICAL VALUE OF MANAGED TIDAL WETLANDS COMPARED TO ADJACENT NATURAL MARSHES IN THE ACE BASIN, SC
VARIOUS-INCOME	100	5,000	VARIOUS GIFTS FOR SARA SCHWEITZI
SHELTON JR, JAMES LEON			
CARTER & SLOOPE INC	33	72,407	CITY OF PORTAL, GA WATERSHED ASSESSMENT AND PROTECTIONG PLAN
CITY OF CARNESVILLE	33	74,408	CITY OF CARNESVILLE/FRANKLIN COUNTY GEORGIA WATERSHED ASSESSMENT AND PROTECTION PLAN
GA POWER COMPANY	10	169,669	_ECOLOGICAL STUDIES OF LARVAL AND JUVENILE ROBUST REDHORSE: ABUNDANCE AND DISTRIBUTION IN THE OCONEE RIVER AND HABITAT USE OF JUVENILES IN LABORATORY MESOCOSM
OCONEE COUNTY UTILITY DEPT	50	7,218	BIOLOGICAL ASSESSMENT OF BARBER CREEK AND CALLS CREEK
SHIVER, BARRY D			
PLANATION MGMT RSCH COOPERATIV	50	8,000	CHANGED TO TYPE "B" PER TRW SEP05 REVERSED FEB06 DEVELOPMENT OF TREE TAPER EQUATIONS AND SITE INDEX MODELS FOR LOBLOLLY PINE AND OTHER SPECIES BASED ON SELF-REFERENCING FUNCTIONS
PLANATION MGMT RSCH COOPERATIV	50	60,000	CHANGED TO TYPE "B" PER TRW SEP05 REVERSED FEB06 DEVELOPMENT OF TREE TAPER EQUATIONS AND SITE INDEX MODELS FOR LOBLOLLY PINE AND OTHER SPECIES BASED ON SELF-REFERENCING FUNCTIONS
PLANATION MGMT RSCH COOPERATIV	50	16,000	CHANGED TO TYPE "B" PER TRW SEP05 REVERSED FEB06 DEVELOPMENT OF TREE TAPER EQUATIONS AND SITE INDEX MODELS FOR LOBLOLLY PINE AND OTHER SPECIES BASED ON SELF-REFERENCING FUNCTIONS
PLANATION MGMT RSCH COOPERATIV	50	8,000	CHANGED TO TYPE "B" PER TRW SEP05 REVERSED FEB06 DEVELOPMENT OF TREE TAPER EQUATIONS AND SITE INDEX MODELS FOR LOBLOLLY PINE AND OTHER SPECIES BASED ON SELF-REFERENCING FUNCTIONS
PLANATION MGMT RSCH COOPERATIV	50	94,625	CHANGED TO TYPE "B" PER TRW SEP05 REVERSED FEB06 DEVELOPMENT OF TREE TAPER EQUATIONS AND SITE INDEX MODELS FOR LOBLOLLY PINE AND OTHER SPECIES BASED ON SELF-REFERENCING FUNCTIONS

ge/Department/Investigator/Sponsor	% Credit OSP	Total Amount	Title
PLANATION MGMT RSCH COOPERATIV	50	24,750	CHANGED TO TYPE "B" PER TRW SEP05 REVERSED FEB06 DEVELOPMENT OF TREE TAPER EQUATIONS AND SITE INDEX MODELS FOR LOBLOLLY PINE AND OTHER SPECIE BASED ON SELF-REFERENCING FUNCTIONS
SINHA, ANUJ K			
UOFGA FOUNDATION	100	13,334	KIMBERLY CLARK MANAGEMENT-UGA FOUNDATION 40R2710 7127100
UOFGA FOUNDATION	100	18,527	FOREST RESOURCES ENDOWMENT-UGA FOUNDATION_WHEATLEY 40R2020 7120200
UOFGA FOUNDATION	100	21,747	UGA FOUNDATION - HARGREAVES DIST PROF OF FINANCE 40R0920 7109200
UOFGA FOUNDATION	100	3,253	UGA FOUNDATION - HARGREAVES DIST PROF OF FINANCE 40R0920 7109200
UOFGA FOUNDATION	100	34,385	UGA FOUNDATION WARNELL DISTANCE LEARNING 40R9060 7190600
UOFGA FOUNDATION	100	16,615	UGA FOUNDATION WARNELL DISTANCE LEARNING 40R9060 7190600
UOFGA FOUNDATION	100	7,771	UGA FOUNDATION WARNELL SCHOOL FOREST RESOURCES WHEATLEY WILDLIFE MANAGEMENT 45R3410/8134100
UOFGA FOUNDATION	100	23,656	UGA FOUNDATION WARNELL FOREST RESOURCE ENDOWMENT 40R2800 7128000
UOFGA FOUNDATION	100	926	UGA FOUNDATION WARNELL FOREST EDUCATION CENTER 45R9061 8190610
UOFGA FOUNDATION	100	6,500	UGA FOUNDATION WARNELL FOREST EDUCATION CENTER 45R9061 8190610
UOFGA FOUNDATION	100	7,332	UGA FOUNDATION FOREST RESOURCES STUDENT_RECREATION 35R3800 8538000
UOFGA FOUNDATION	100	10,775	UGA FOUNDATION FOREST RESOURCES STUDENT_RECREATION 35R3800 8538000
UOFGA FOUNDATION	100	6,200	UGA FOUNDATION FOREST RESOURCES STUDENT_RECREATION 35R3800 8538000
UOFGA FOUNDATION	100	5,792	UGA FOUNDATION FOREST RESOURCES ALUMNI DEVELOPMENTFORESTRY FUN 35F3800/8538000
UOFGA FOUNDATION	100	7,000	UGA FOUNDATION FOREST RESOURCES ALUMNI DEVELOPMENTFORESTRY FUN 35F3800/8538000
UOFGA FOUNDATION	100	5,725	UGA FOUNDATION FOREST RESOURCES ALUMNI DEVELOPMENTFORESTRY FUN 35F3800/8538000
UOFGA FOUNDATION	100	4,000	UGA FOUNDATION FOREST RESOURCES ALUMNI DEVELOPMENTFORESTRY FUN 35F3800/8538000
UOFGA FOUNDATION	100	35,880	UGA FOUNDATION WHEATLEY OPERATIONS 45R3410 8134100
UOFGA FOUNDATION	100	2,652	UGA FOUNDATION WHEATLEY FORESTRY 45R3410 8134100
UOFGA FOUNDATION	100	76,210	UGA FOUNDATION- WHEATLEY PROG ENHANCE 45R3410 8134100
SWEENEY, JAMES MICHAEL			
UOFGA FOUNDATION	100		UGA FOUNDATION FOREST RESOURCES 50R9390
US DEPARTMENT OF INTERIOR	100	37,370	CO-LOCATION AGREEMENT FOR THE PATUXENT WILDLIFE RESEARCH CENTER AT TH WARNELL SCHOOL OF FORESTRY AND NATURAL RESOURCES IN SUPPORT OF COOPERATIVE WILDLIFE AND FORESTRY RESEARCH
VARIOUS-INCOME	100	20,000	DEPOSIT AND TRACK EXPENDITURES OF UNRESTRICTED GIFTS IN SUPPORT OF RESEARCH PROGRAMS.
VARIOUS-INCOME	100	2,000	DEPOSIT AND TRACK EXPENDITURES OF UNRESTRICTED GIFTS IN SUPPORT OF RESEARCH PROGRAMS.
VARIOUS-INCOME	100	1,500	DEPOSIT AND TRACK EXPENDITURES OF UNRESTRICTED GIFTS IN SUPPORT OF RESEARCH PROGRAMS.
TESKEY, ROBERT ONEAL			
USDA FOREST SERVICE	50	38,924	FACTORS CONTROLLING ANNUAL AND SEASONAL WATER USE DYNAMICS IN RHODODDENDRON MAXIMUM
WARREN, ROBERT JOE			
GA DEPT OF TRANSPORTATION	50	71,346	DEVELOPMENT AND EVALUATION OF DEVICES DESIGNED TO MINIMIZE DEER-VEHICL COLLISIONS
GA DEPT OF TRANSPORTATION	33	298,854	DEVELOPMENT AND EVALUATION OF DEVICES DESIGNED TO MINIMIZE DEER-VEHICL COLLISIONS: PHASE II (MASTER AGREEMENT)
MISSISSIPPI STATE UNIVERSITY	50	15,000	DEVELOPMENT AND EVALUATION OF DEVICES DESIGNED TO MINIMIZE DEER-VEHICL COLLISIONS
MISSISSIPPI STATE UNIVERSITY	75	15 000	A 6 YEAR STUDY OF DIET, AGE AND REPRODUCTIVE RESPONSES OF MESOMAMMALS

	% Credit	Total	
College/Department/Investigator/Sponsor	OSP	Amount	Title
UNIVERSITY OF LE HAVRE	100	40,252	EVALUATION OF BIOLOGICAL EFFECTS OF CHRONIC EXPOSURE TO A MIXTURE OF POLYCYCLIC AROMATIC HYDROCARBONS IN A FISH MODEL, THETRANSFER
UNIVERSITY OF MIAMI	100	-17,607	FUNCTIONAL GENOMICS: INTERACTIONS AMONG ECOLOGY, POPULATION BIOLOGY AND GENE EXPRESSION
YABSLEY, MICHAEL JOHN			
OKLAHOMA STATE UNIVERSITY	100	110,550	NATURAL HISTORY OF BORRELIA LONESTARI
UOFGA RESEARCH FOUNDATION INC	100	25,000	STARTUP FUNDS FOR MICHAEL YABSLEY
VARIOUS OTHER STATES	20	235,980	SOUTHEASTERN COOPERATIVE WILDLIFE DISEASE STUDY
VARIOUS OTHER STATES	20	15,000	SOUTHEASTERN COOPERATIVE WILDLIFE DISEASE STUDY
VARIOUS OTHER STATES	20	17,500	SOUTHEASTERN COOPERATIVE WILDLIFE DISEASE STUDY
VARIOUS OTHER STATES	20	21,080	SOUTHEASTERN COOPERATIVE WILDLIFE DISEASE STUDY
VARIOUS OTHER STATES	20	115,795	SOUTHEASTERN COOPERATIVE WILDLIFE DISEASE STUDY
VARIOUS OTHER STATES	20	52,860	SOUTHEASTERN COOPERATIVE WILDLIFE DISEASE STUDY
SCHOOL OF LAW CONTINUING LEGAL EDUCATION JONES, LAWRENCE F			
INST CONT LEGAL EDUCATION GA	100	1,602,000	INSTITUTE OF CONTINUING LEGAL EDUCATION
SCHOOL OF LAW			
ELLINGTON, C RONALD			
UOFGA FOUNDATION	100	18,000	ENDOWMENT-UGA FOUNDATION ALLEN POST PROF 30F4230 7342300
UOFGA FOUNDATION	100	30,000	UGA FOUNDATION FOR THE ERNEST P. ROGERS_PROFESS 30F4280 7342800
KENNEDY, GILES W			
UOFGA FOUNDATION	100	12,000	SALARY SUPPLEMENT-UGA FOUNDATION HARMON CALDWELL 30F3090 7330900
UOFGA FOUNDATION	100	12,000	SALARY SUPPLEMENT-UGA FOUNDATION SHACKELFORD PROF 30F4610 7546100
UOFGA FOUNDATION	100	51,000	UGA FOUNDATION CHAIR KILPATRICK 30F3990 7339900
UOFGA FOUNDATION	100	39,600	SALARY SUPPLEMENT-UGA FOUNDATION LORIDANS FDN RUSK 30F3030 7330300
UOFGA FOUNDATION	100	100,800	UGA FOUNDATION CHAIR KIRBO 30F4010 7340100
MITCHELL, ELAINE K			
UOFGA FOUNDATION	100	102,600	UGA FOUNDATION CHAIR CLEVELAND 40R1510 7115100
UOFGA FOUNDATION	100	12,000	UGA FOUNDATION-HOSCH PROFESSOR #5 40R3590 7135900
UOFGA FOUNDATION	100	12,000	UGA FOUNDATION CHAFFIN CHAIR 40R1130 7111300
SPURGEON, EDWARD D			
UOFGA FOUNDATION	100	108,000	UGA FOUNDATION WOODRUFF CHAIR 30F4740 7347400
UOFGA FOUNDATION	100	25,000	ENDOWMENT-UGA FOUNDATION HOSCH PROF #1 40R3550 7135500
UOFGA FOUNDATION	100	30,000	ENDOWMENT-UGA FOUNDATION HOSCH PROF #2 40R3560 7135600
UOFGA FOUNDATION	100	24,000	UGA FOUNDATION HOSCH PROF #3 40R3570 7135700
UOFGA FOUNDATION	100	12,000	UGA FOUNDATION HOSCH PROF #4 40R3580 7135800
UOFGA FOUNDATION	100	36,000	CHAIR CARTER_UGA FOUNDATION 40R4210 7142100
WHITE, REBECCA H			
ARCH FOUNDATION	100	23,000	ARCH FOUNDATION LAW SCHOOL ASSOCIATION A881210
ARCH FOUNDATION	100	20,000	ARCH FOUNDATION LAW SCHOOL ASSOCIATION A881210
ARCH FOUNDATION	100	9,000	ARCH FOUNDATION HIRSCH HALL LAW A881050
ARCH FOUNDATION	100	3,000	ARCH FOUNDATION HIRSCH HALL LAW A881050
ARCH FOUNDATION	100	65,000	ARCH FOUNDATION COUSINS PUB INT FELLOW LAW A912250
LIOECA FOLINDATION	100	20,000	LICA FOUNDATION CANDEDCCHAID LAW 7170700

UOFGA FOUNDATION

39,000 UGA FOUNDATION SANDERS CHAIR LAW 7179600

100

	% Credit	Total	
College/Department/Investigator/Sponsor	OSP	Amount	Title
SCHOOL OF SOCIAL WORK			
ELLETT, ALBERTA			
GA DEPT OF HUMAN RESOURCES	100	1,070,127	THE DHR AND DFCS IV-E UNIVERSITY CHILD WELFARE EDUCATION PROGRAM
KROPF, NANCY P			
UOFGA FOUNDATION	100	14,155	UGA FOUNDATION PARHAM PROFESSORSHIP 40R1160 7111600
UOFGA FOUNDATION	100	16,866	UGA FOUNDATION BERGER MEMORIAL PROFESSORSHIP 40R7900 7179000
LOCKHART, LETTIE L			
GA DEPT OF HUMAN RESOURCES	100	1,306,329	TRAINING GEORGIAS FAMILY INDEPENDENCE STAFF
NACKERUD, LARRY G			
GA DEPT OF JUVENILE JUSTICE	100	49,817	A PARTNERSHIP BETWEEN DEPARTMENT OF JUVENILE JUSTI CE AND UGA SCHOOL OF SOCIAL WORK
REEVES, PATRICIA M			
US DEPT OF HEALTH & HUMAN SVCS	25	291,900	HEALTHY TEENS: UNDERSTANDING SOCIAL DEVELOPMENT FROM MIDDLE TO HIGH SCHOOL
SR VP ACADEMIC AFFAIRS UNITS			
EITS SPECIAL SYSTEMS SUPPORT			
NUTE JR, DONALD E			
USDA FOREST SERVICE	50	60,000	NED-3: THE NEXT PHASE OF THE NED-DSS PROJECT
ENGINEERING			
BIBENS, BRIAN			
VIRGINIA TOBACCO INDEMN & COMM	50	7,039	EVALUATION AND ASSESSMENT OF THE PYROLYSIS TECHNOLOGY BY RENEWABLE OIL INTERNATIONAL, LLC
DAS, KESHAV C			
EPRIDA, INC.	100	1	PROGRAM INCOME FOR 1021RR722018
GARCIA PEREZ, MANUEL			
NORTH CAROLINA STATE UNIV	14	17,090	USE OF CHAR AND ACTIVE CARBON FOR THE REDUCTION OF NH3 EMISSIONS FROM POULTRY WASTES
GELLER, DANIEL			
NATIONAL PEANUT BOARD	25	35,000	SCREENING OF BIODIESEL FROM CURRENTLY UTILIZED PEANUT VARIETIES
LAWRENCE, THOMAS M			
ASHRAE	100	1,750	DESIGN OF GREENROOF SYSTEM AND STUDENT TEACHING TOOL
WASECA LEARNING ENVIRONMENT IN	100	6,720	ASSISTANCE WITH LEED CERTIFICATION OF NEW SCHOOL BUILDING
PAN, ZHENGWEI			
UOFGA RESEARCH FOUNDATION INC	100	290,000	STARTUP FUNDS FOR ZHENGWEI PAN
US DEPT OF NAVY	50	150,313	ZNO-BASED NANO-PHASPHATES FOR TAGGING, TRACKING AND LOCATING
ENTERPRISE INFO TECH SERV			
WILSON, PATRICIA A			
NATIONAL SCIENCE FOUNDATION	50	1,844,900	CENTER FOR PROFICIENCY IN TEACHING MATHEMATICS
GEORGIA MUSEUM OF ART			
EILAND, WILLIAM U	100	10.000	LICA ADOLLEGINDATION GEODGIA MUSEUM DE ADTIENTO LAGRADO
ARCH FOUNDATION ARCH FOUNDATION	100 100	,	UGA ARCH FOUNDATION GEORGIA MUSEUM OF ART FUND A881180 UGA ARCH FOUNDATION GEORGIA MUSEUM OF ART FUND A881180
ARCH FOUNDATION ARCH FOUNDATION	100	,	UGA ARCH FOUNDATION GEORGIA MUSEUM OF ART FUND A881180 UGA ARCH FOUNDATION GEORGIA MUSEUM OF ART FUND A881180
ARCH FOUNDATION	100	,	UGA ARCH FOUNDATION GEORGIA MUSEUM OF ART FUND A881180
ARCH FOUNDATION	100	35,000	UGA ARCH FOUNDATION GEORGIA MUSEUM OF ART FUND A881180

	0/ C 1'/	T . 1	
College/Department/Investigator/Sponsor	% Credit OSP	Total Amount	Title
ARCH FOUNDATION	100	35 000	UGA ARCH FOUNDATION GEORGIA MUSEUM OF ART FUND A881180
FRIENDS OF FIBER ART INTERNATL	100	,	MODERN THREADS: ART AND FASHION BY MARISKA KARASZ
GA COUNCIL FOR THE ARTS	100	,	FY07 GENERAL OPERATING SUPPORT
UOFGA FOUNDATION	100	· ·	UGA FOUNDATION - W. NEWTON MORRIS CHARITABLE FOUNDATION
UOFGA FOUNDATION	100	33,000	UGA FOUNDATION-DIRECTOR'S CIRCLE 35R3460 8134600
UOFGA FOUNDATION	100	5,000	UGA FOUNDATION-DIRECTOR'S CIRCLE 35R3460 8134600
UOFGA FOUNDATION	100	160,000	UGA FOUNDATION-W N MORRIS CHAIR 35R1690 8116900
UOFGA FOUNDATION	100	50,000	UGA FOUNDATION-W N MORRIS CHAIR 35R1690 8116900
UOFGA FOUNDATION	100	30,000	UGA FOUNDATION-DESIGNATED DIRECTOR'S CIRCLE 35R3461 8134610
UOFGA FOUNDATION	100	60,000	UGA FOUNDATION-W N MORRIS CHAIR 35R1690 8116900
UOFGA FOUNDATION	100	25,000	UGA FOUNDATION-W N MORRIS CHAIR 35R1690 8116900
UOFGA FOUNDATION	100	25,000	UGA FOUNDATION-W N MORRIS CHAIR 35R1690 8116900
UOFGA FOUNDATION	100	8,500	UGA FOUNDATION - VIRGINIA TROTTER ENDOWMENT 40R3730 7137300
UOFGA FOUNDATION	100	7,994	UGA FOUNDATION DODD REGISTRAR 35R1410 8114100
UOFGA FOUNDATION	100	744	UGA FOUNDATION DODD REGISTRAR 35R1410 8114100
UOFGA FOUNDATION	100	15,959	UGA FOUNDATION DODD REGISTRAR 35R1410 8114100
UOFGA FOUNDATION	100	74,342	UGA FOUNDATION PIERRE DAURA CENTER 40R8080 7180800
UOFGA FOUNDATION	100	50,000	UGA FOUNDATION PIERRE DAURA CENTER 40R8080 7180800
UOFGA FOUNDATION	100	1,000	UGA FOUNDATION GREEN ENDOWMENT LIBRARY
UOFGA FOUNDATION	100		CHRIST-JANER SCHOLARSHIP FUND OF ART
UOFGA FOUNDATION	100	3,500	ALLEN ENDOWMENT
GEORGIA REVIEW			
COREY, STEPHEN D			
UOFGA FOUNDATION	100	3,117	UGA FOUNDATION GEORGIA REVIEW PROMOTION 40R4490 7144900
GRADUATE SCHOOL			
DELLA, LINDSAY			
NATIONAL INSTITUTES OF HEALTH	75	71,870	EXPLAINING FRUIT & VEGETABLE INTAKE WITH A CONSUMER MARKETING TOOL
EDELBROCK, CRAIG			
US DEPT OF EDUCATION	25	17,453	FULBRIGHT-HAYS DOCTORAL DISSERTATION RESEARCH ABROAD PROGRAM
GRASSO, MAUREEN			
UOFGA FOUNDATION	100	68 255	UGA FOUNDATION GOIZUETA FOUNDATION 40S4550 7245500
COLORION	100	00,233	COATOUNDATION GOIZULTATOUNDATION 4034330 /243300
PATEL, GORDHAN L	100	07.500	LICA FOLDINATION OF A DIVATE FELL OWIGING 2040070
UOFGA FOUNDATION	100		UGA FOUNDATION GRADUATE FELLOWSHIPS 2040070
VARIOUS-INCOME	100	-8,907	VARIOUS INCOME
LIBRARIES-BOOKS			
MATTHEWS, D ERIC	100	10.000	DICHARD D DIJCCELL EQUIND ATION DIJCCELL LIDD ADV POLIDVENIO
RICHARD B RUSSELL FOUNDATION	100	10,000	RICHARD B RUSSELL FOUNDATION RUSSELL LIBRARY EQUIPMENT
POTTER, WILLIAM GRAY			
ARCH FOUNDATION	100		LIBRARIES FUND
VARIOUS-INCOME	100		LIBRARY VARIOUS INCOME POTTE
VARIOUS-INCOME	100		LIBRARY VARIOUS INCOME POTTE
VARIOUS-INCOME	100		LIBRARY VARIOUS INCOME POTTE
VARIOUS-INCOME	100		LIBRARY VARIOUS INCOME POTTE
VARIOUS-INCOME	100		LIBRARY VARIOUS INCOME POTTE
VARIOUS-INCOME	100		LIBRARY VARIOUS INCOME POTTE
VARIOUS-INCOME	100		LIBRARY VARIOUS INCOME POTTE
VARIOUS-INCOME	100	20,000	LIBRARY VARIOUS INCOME POTTE
LIBRARIES-GENERAL OPERATIONS			
COMPTON, MARGARET A	50	11 110	ETHIDIDGE HOME MOVIE COLLECTION EILM PREGERVATION PROJECT
NATIONAL FILM PRESERVATION FDT	50	11,110	ETHRIDGE HOME MOVIE COLLECTION FILM PRESERVATION PROJECT

	0/ C 1:4	T-4-1	
College/Department/Investigator/Sponsor	% Credit OSP	Total Amount	Title
MATTHEWS, D ERIC			
RICHARD B RUSSELL FOUNDATION	100	15.000	RICHARD B RUSSELL FOUNDATION RUSSELL LIBRARY FUND
UOFGA FOUNDATION	100		UGA FOUNDATION UGA LIBRARY DOOLEY LIBRARY ENDOW 40R4700 7147000
UOFGA FOUNDATION	100	30.000	UGA FOUNDATION UGA LIBRARY DOOLEY LIBRARY ENDOW 40R4700 7147000
		ŕ	
UOFGA FOUNDATION	100	20,000	UGA FOUNDATION UGA LIBRARY DOOLEY LIBRARY ENDOW 40R4700 7147000
UOFGA FOUNDATION	100	30,000	UGA FOUNDATION UGA LIBRARY DOOLEY LIBRARY ENDOW 40R4700 7147000
UOFGA FOUNDATION	100	80,000	LIBRARIES DISCRETIONARY - UGA FOUNDATION 45R5780 8157800
UOFGA FOUNDATION	100	20,000	LIBRARIES DISCRETIONARY - UGA FOUNDATION 45R5780 8157800
UOFGA FOUNDATION	100	20,000	LIBRARIES DISCRETIONARY - UGA FOUNDATION 45R5780 8157800
POTTER, WILLIAM GRAY			
NATIONAL FILM PRESERVATION FDT	50	11,110	ETHRIDGE HOME MOVIE COLLECTION FILM PRESERVATION PROJECT
WIGGINS-BAIN TRUST	100	6,380	VARIOUS INCOME
OFFICE INT'L AFFAIRS/EDUCATION			
LUSK, MARK W			
UOFGA FOUNDATION	100	6,250	UGA FOUNDATION STARS MATCHING 2041060
SHAW, JUDITH D			
BD OF REGENTS/UNIV SYS OF GA	100		STARS FY 2007
PEACE CORPS	100		PEACE CORPS CAMPUS REPRESENTATIVE
UOFGA ATHLETIC ASSOCIATION	100	11,500	DOOLEY GRADUATE ASSISTSHIP
SR VP OFFICE ACADEMIC AFFAIRS			
MACE JR, ARNETT C			
VARIOUS-INCOME	100	15,000	VARIOUS RESEARCH GIFTS TO SUPPORT THE ACTIVITIES UNDER THE AUSPICE OF THE PROVOST.
UNIVERSITY PRESS			
MITCHELL, NICOLE F			
HODGE FOUNDATION INC, THE	100	100,000	SARAH MILLS HODGE FUND
WORMSLOE FOUNDATION	100	20,000	THE FOUR SEASONS OF CUMBERLAND ISLAND
WELLS, PHYLLIS C			
UOFGA FOUNDATION	100	10,800	UGA FOUNDATION PRESS FOUNDATION BOOK SUPPORTERS FUND 50G1200/9812000
UOFGA FOUNDATION	100	1 130	UGA FOUNDATION PRESS FOUNDATION BOOK SUPPORTERS FUND 50G1200/9812000
		ŕ	
UOFGA FOUNDATION	100	400	UGA FOUNDATION PRESS FOUNDATION BOOK SUPPORTERS FUND 50G1200/9812000
UOFGA FOUNDATION	100	38,587	UGA FOUNDATION PRESS FOUNDATION BOOK SUPPORTERS FUND 50G1200/9812000
UOFGA FOUNDATION	100	2,455	UGA FOUNDATION PRESS FOUNDATION BOOK SUPPORTERS FUND 50G1200/9812000
UOFGA FOUNDATION	100	7,500	UGA FOUNDATION UNIVERSITY PRESS COLEMAN FUND 40R7130 7171300
UOFGA FOUNDATION	100	1,000	UGA FOUNDATION UNIVERSITY PRESS COLEMAN FUND 40R7130 7171300
UOFGA FOUNDATION	100	2,842	UGA FOUNDATION UNIVERSITY PRESS COLEMAN FUND 40R7130 7171300
UOFGA FOUNDATION	100	200	UGA FOUNDATION UNIVERSITY PRESS DISCRETIONARY FUND 45R6650 8166500
WATSON-BROWN FOUNDATION	100	169	ROYALTY PAYMENTS FROM PUBLISHING
WORMSLOE FOUNDATION	100		WORMSLOE FOUND PRESS
SR VP FOR EXTERNAL AFF UNITS			
CAREER CENTER			
WILLIAMS, SCOTT E			
LICECA ECUNDATION	100	24.650	LICA FOLINDATION SEAWELL ENDOWMENT 40D2500 7125000

100

100

24,650 UGA FOUNDATION SEAWELL ENDOWMENT 40R2590 7125900

64 UGA FOUNDATION SEAWELL ENDOWMENT 40R2590 7125900

UOFGA FOUNDATION

UOFGA FOUNDATION

	% Credit	Total	
College/Department/Investigator/Sponsor	OSP	Amount	Title
WILLIAMS, SCOTT T			
UOFGA FOUNDATION	100	9,000	UGA FOUNDATION CAREER DEVELOPMENT CENTER 40R2590 7125900
UOFGA FOUNDATION	100	,	UGA FOUNDATION CAREER DEVELOPMENT CENTER 40R2590 7125900
		,	
PUBLIC AFFAIRS			
BELL, WARREN STEPHEN	100	2 200	UGA FOUNDATION WUGA RADIO PAYROLL ACCOUNT 50R6820
UOFGA FOUNDATION UOFGA FOUNDATION	100	,	
UUFGA FUUNDA HON	100	7,000	UGA FOUNDATION WUGA RADIO PAYROLL ACCOUNT 50R6820
JACKSON JR, THOMAS H			
VARIOUS-INCOME	100	12,255	WUGA RADIO ACCOUNT PER TRACY WALTERS: DEPOSITS ALLOWED TILL 06/30/06, BUDGET MAY THEN BE EXTENDED 2 YEARS PER RESIDUAL BALANCE POLICY
VARIOUS-INCOME	100	-22,194	WUGA RADIO ACCOUNT PER TRACY WALTERS: DEPOSITS ALLOWED TILL 06/30/06, BUDGET MAY THEN BE EXTENDED 2 YEARS PER RESIDUAL BALANCE POLICY
SR VP FOR FINANCE & ADMIN ACCOUNTING DIVISION			
SCHRAMSKI, HOLLEY W	100	400.000	A DE LOCALISTA DE L
UOFGA RESEARCH FOUNDATION INC	100	408,828	LEASE ACCOUNT FOR UGARF'S PORTION OF COVERDELL CENTER ALSO INVOLVED ARE BOR AND UGAREF 1025AR023001 & 1071AP023002
STAFFORD, GEORGE E			
UOFGA FOUNDATION	100	36,742	FOUNDATION AWARDS
UOFGA FOUNDATION	100	45,768	FOUNDATION AWARDS
UOFGA FOUNDATION	100	-45,768	FOUNDATION AWARDS
UOFGA FOUNDATION	100	1,800	U OF GA FOUNDATION CAR ALLOWANCES FOR DEANS
SR VP OFFICE FOR FIN & ADMIN			
BURGESS, TIMOTHY P			
UOFGA RESEARCH FOUNDATION INC	100	54,349	TO PAY PORTIN OF HUCKABY'S RETIREEE TEHIRE SALARY RELATED TO THE RESEARCH FOUNDATION
LEWIS III, A JEFFERSON			
UOFGA FOUNDATION	100	1,126,000	SBC FLOWER GARDEN PHASE I
UGA POLICE DEPARTMENT			
WILLIAMSON, JAMES E			
STATE OF GEORGIA	100	0	ACCOUNT FOR SEIZURE DEPOSITS AND ONLY POLICE EQUIPMENT / TRAINING MAY BE
US DEPARTMENT OF JUSTICE	100	0	PURCHASED ACCOUNT FOR SEIZURE DEPOSITS AND ONLY POLICE EQUIPMENT / TRAINING MAY BE PURCHASED
TERRY COLLEGE OF BUSINESS BANKING AND FINANCE POULSEN, ANNETTE B			
UOFGA FOUNDATION	100	104,940	ENDOWMENT-UGA FOUNDATION STERNE CHAIR POULSEN 40R4530 7145300
UOFGA FOUNDATION	100	-1,015	ENDOWMENT-UGA FOUNDATION STERNE CHAIR POULSEN 40R4530 7145300
VARIOUS-INCOME	100	4,003	VARIOUS INCOME
ECONOMICS			
BATEMAN, FRED			
UOFGA FOUNDATION	100	16.983	ENDOWMENT-UGA FOUNDATION BEADLES PROF BATEMAN 40R4660 7146600
	100	10,703	

	% Credit	Total	Tido
lege/Department/Investigator/Sponsor	OSP	Amount	Title
DUSANSKY, RICHARD			
UOFGA FOUNDATION	100	33,676	RAMSEY PROF ECON-UGA FOUNDATION 40R5580 7155800
LASTRAPES, WILLIAM D			
UOFGA FOUNDATION	100	5,000	UGA FOUNDATION SWIFT ECONOMICS UNDERGRADUATE 30F3710 7337100
UOFGA FOUNDATION	100	5,000	UGA FOUNDATION ECONOMICS ENRICHMENT FUND 45R9470 8194700
UOFGA FOUNDATION	100	5,000	UGA FOUNDATION ECONOMICS ENRICHMENT FUND 45R9470 8194700
LEE, DWIGHT R			
UOFGA FOUNDATION	100	31,616	RAMSEY CENTER FOR PRIVATE ENTERPRISE-UGA FOUNDATIO 40R4410 7144100
INS/LEGAL STUD & REAL ESTATE			
GUSTAVSON, SANDRA G			
UOFGA FOUNDATION	100	23,916	ENDOWMENT-UGA FOUNDATION MCFADDEN PROF GUVSTVSN 40R4930 7149300
UOFGA FOUNDATION	100	-4,386	ENDOWMENT-UGA FOUNDATION MCFADDEN PROF GUVSTVSN 40R4930 7149300
HOYT, ROBERT E			
NATL STRUCTURED SETTLEMENTS TA	100	26,000	A STUDY OF THE STRUCTURED SETTLEMENT PROCESS
UOFGA FOUNDATION	100	21,645	UGA FOUNDATION E J LEVERETT USF FUND 40S6100 7261000
VARIOUS-INCOME	100	500	VARIOUS INCOME
STEUER, RALPH E			
UOFGA FOUNDATION	100	45,336	UGA FOUNDATION SANFORD CHAIR STEUER 40R4400 7144000
TRIESCHMANN, JAMES S			
UOFGA FOUNDATION	100	52,007	SALARY SUPPLEMENT-UGA FOUNDATION D MOORE CHAIR_INS 30R4270 7342700
J M TULL SCH OF ACCOUNTING			
AYERS, BENJAMIN C ARCH FOUNDATION	100	1	ARCH FOUNDATION TULL ACCOUNTING EXCELLENCE A910440
	100		ARCH FOUNDATION TULL ACCOUNTING EXCELLENCE A910440 ARCH FOUNDATION TULL ACCOUNTING EXCELLENCE A910440
ARCH FOUNDATION	100	19,500	ARCH FOUNDATION TULL ACCOUNTING EXCELLENCE A910440
BAREFIELD, RUSSELL M			
UOFGA FOUNDATION	100	2,902	UGA FOUNDATION ACCOUNTING EXCELLENCE 8169600 45R6960
BENSON, P GEORGE			
ENDOWMENT	100		HECKMAN CHAIR ENDOWMENT 7551GN375773
ENDOWMENT UOFGA FOUNDATION	100 100		HECKMAN CHAIR ENDOWMENT 7551GN375773 UGA FOUNDATION ERNST & YOUNG 45R6940 8169400
UOFGA FOUNDATION SMITH, E DANIEL UOFGA FOUNDATION	100	19,599 132,594	UGA FOUNDATION ERNST & YOUNG 45R6940 8169400 UGA FOUNDATION MILLER CHAIR 40R4570 7145700
UOFGA FOUNDATION SMITH, E DANIEL UOFGA FOUNDATION UOFGA FOUNDATION	100 100 100	19,599 132,594 -1,810	UGA FOUNDATION ERNST & YOUNG 45R6940 8169400 UGA FOUNDATION MILLER CHAIR 40R4570 7145700 UGA FOUNDATION MILLER CHAIR 40R4570 7145700
UOFGA FOUNDATION SMITH, E DANIEL UOFGA FOUNDATION	100	19,599 132,594 -1,810	UGA FOUNDATION ERNST & YOUNG 45R6940 8169400 UGA FOUNDATION MILLER CHAIR 40R4570 7145700
UOFGA FOUNDATION SMITH, E DANIEL UOFGA FOUNDATION UOFGA FOUNDATION UOFGA FOUNDATION WINDAL, FLOYD W	100 100 100 100	19,599 132,594 -1,810 4,500	UGA FOUNDATION ERNST & YOUNG 45R6940 8169400 UGA FOUNDATION MILLER CHAIR 40R4570 7145700 UGA FOUNDATION MILLER CHAIR 40R4570 7145700 UGA FOUNDATION MILLER CHAIR 40R4570 7145700
UOFGA FOUNDATION SMITH, E DANIEL UOFGA FOUNDATION UOFGA FOUNDATION UOFGA FOUNDATION	100 100 100	19,599 132,594 -1,810 4,500	UGA FOUNDATION ERNST & YOUNG 45R6940 8169400 UGA FOUNDATION MILLER CHAIR 40R4570 7145700 UGA FOUNDATION MILLER CHAIR 40R4570 7145700
UOFGA FOUNDATION SMITH, E DANIEL UOFGA FOUNDATION UOFGA FOUNDATION UOFGA FOUNDATION WINDAL, FLOYD W	100 100 100 100	19,599 132,594 -1,810 4,500	UGA FOUNDATION ERNST & YOUNG 45R6940 8169400 UGA FOUNDATION MILLER CHAIR 40R4570 7145700 UGA FOUNDATION MILLER CHAIR 40R4570 7145700 UGA FOUNDATION MILLER CHAIR 40R4570 7145700
UOFGA FOUNDATION SMITH, E DANIEL UOFGA FOUNDATION UOFGA FOUNDATION UOFGA FOUNDATION WINDAL, FLOYD W ENDOWMENT	100 100 100 100	19,599 132,594 -1,810 4,500	UGA FOUNDATION ERNST & YOUNG 45R6940 8169400 UGA FOUNDATION MILLER CHAIR 40R4570 7145700 UGA FOUNDATION MILLER CHAIR 40R4570 7145700 UGA FOUNDATION MILLER CHAIR 40R4570 7145700
UOFGA FOUNDATION SMITH, E DANIEL UOFGA FOUNDATION UOFGA FOUNDATION UOFGA FOUNDATION WINDAL, FLOYD W ENDOWMENT MANAGEMENT	100 100 100 100	19,599 132,594 -1,810 4,500 21,394	UGA FOUNDATION ERNST & YOUNG 45R6940 8169400 UGA FOUNDATION MILLER CHAIR 40R4570 7145700 UGA FOUNDATION MILLER CHAIR 40R4570 7145700 UGA FOUNDATION MILLER CHAIR 40R4570 7145700
UOFGA FOUNDATION SMITH, E DANIEL UOFGA FOUNDATION UOFGA FOUNDATION UOFGA FOUNDATION WINDAL, FLOYD W ENDOWMENT MANAGEMENT BOSTROM, ROBERT P	100 100 100 100	19,599 132,594 -1,810 4,500 21,394	UGA FOUNDATION MILLER CHAIR 40R4570 7145700 SALARY SUPPLEMENT-TULL CHAIR 7551GN375783
SMITH, E DANIEL UOFGA FOUNDATION UOFGA FOUNDATION UOFGA FOUNDATION WINDAL, FLOYD W ENDOWMENT MANAGEMENT BOSTROM, ROBERT P UOFGA FOUNDATION	100 100 100 100	19,599 132,594 -1,810 4,500 21,394	UGA FOUNDATION ERNST & YOUNG 45R6940 8169400 UGA FOUNDATION MILLER CHAIR 40R4570 7145700 UGA FOUNDATION MILLER CHAIR 40R4570 7145700 UGA FOUNDATION MILLER CHAIR 40R4570 7145700 SALARY SUPPLEMENT-TULL CHAIR 7551GN375783
SMITH, E DANIEL UOFGA FOUNDATION UOFGA FOUNDATION UOFGA FOUNDATION WINDAL, FLOYD W ENDOWMENT MANAGEMENT BOSTROM, ROBERT P UOFGA FOUNDATION COX III, JAMES F	100 100 100 100	19,599 132,594 -1,810 4,500 21,394 44,573	UGA FOUNDATION MILLER CHAIR 40R4570 7145700 SALARY SUPPLEMENT-TULL CHAIR 7551GN375783 UGA FOUNDATION-LERAST PROFESSOR BOSTROM 40R3260 7132600
SMITH, E DANIEL UOFGA FOUNDATION UOFGA FOUNDATION UOFGA FOUNDATION WINDAL, FLOYD W ENDOWMENT MANAGEMENT BOSTROM, ROBERT P UOFGA FOUNDATION COX III, JAMES F UOFGA FOUNDATION	100 100 100 100 100	19,599 132,594 -1,810 4,500 21,394 44,573	UGA FOUNDATION MILLER CHAIR 40R4570 7145700 SALARY SUPPLEMENT-TULL CHAIR 7551GN375783 UGA FOUNDATION-LERAST PROFESSOR BOSTROM 40R3260 7132600 ENDOWMENT-ARNOLD PROF BUS/UGA FOUNDATION 30F3130 7331300

	0/ C 1:4	Total	
ollege/Department/Investigator/Sponsor	% Credit OSP	Amount	Title
UOFGA FOUNDATION	100	260	MANAGEMENT EXCELLENCE FUND-UGA FOUNDATION 45R6610 8166100
HORTON, GERALD T			
UOFGA FOUNDATION	100	20,456	ENDOWMENT-UGA FOUNDATION/NON-PROFIT CTR HORTON 50R3850 9138500
MANAGEMENT INFORMATION SYSTEMS			
MARABLE, F GEORGE			
UOFGA FOUNDATION	100	5,000	UGA FOUNDATION CENTER FOR INFO SYSTEMS LEADERSHIP ASSOCIATES CISL 45R0620/8106200
MARKETING AND DISTRIBUTION			
ZINKHAN, GEORGE M	100	211 000	ENDOWN TATELLE A POLIND ATION OF A CHITTA MIZT CITUDIFE ADDROOD TADOOOD (012) COD
UOFGA FOUNDATION	100	211,899	ENDOWMENT/UGA FOUNDATION - CBA CNTR MKT STUDIES 40R9890 7198900/8121500
SIMON S SELIG JR CTR ECON GROW			
HUMPHREYS, JEFFREY MATTHEW			
GA PORTS AUTHORITY	100	- ,	THE ECONOMIC IMPACT OF GEORGIA'S DEEPWATER PORTS IN FY 2006
GA WORLD CONGRES CTR AUTHORITY	100	,	THE ECONOMIC IMPACT OF THE GEORGIA WORLD CONGRESS CENTER AND THE GEORGIA DOME IN FY 2006
GA WORLD CONGRES CTR AUTHORITY	100		THE ECONOMIC IMPACT OF THE GEORGIA WORLD CONGRESS CENTER AND THE GEORGIA DOME IN FY 2006
GA WORLD CONGRES CTR AUTHORITY	100	12,000	THE ECONOMIC IMPACT OF THE GEORGIA WORLD CONGRESS CENTER AND THE GEORGIA DOME IN FY 2006
GA WORLD CONGRES CTR AUTHORITY	100	12,000	THE ECONOMIC IMPACT OF THE GEORGIA WORLD CONGRESS CENTER AND THE GEORGIA DOME IN FY 2007
GEORGIA BIOMEDICAL PARTNERSHIP	50	30,000	GEORGIA LIFE SCIENCES INDUSTRY REPORT 2007
UOFGA FOUNDATION	100	23,994	UGA FOUNDATION-SELIG CHAIR 40R4200 7142000
KOCHUT, BEATA D GEORGIA BIOMEDICAL PARTNERSHIP	50	30,000	GEORGIA LIFE SCIENCES INDUSTRY REPORT 2007
NIEMI JR, ALBERT W			
ENDOWMENT	100	17,597	JASPER N DORSEY CHAIR - ENDOWMENT 7551GN375775
TERRY COLLEGE - DEAN'S OFFICE			
BAMBER, LINDA S UOFGA FOUNDATION	100	40,305	UGA FOUNDATION - HECKMAN CHAIR 30F3940 7339400
BENSON, P GEORGE			
UOFGA FOUNDATION	100	105,800	UGA FOUNDATION - SELIG CHAIR ECON 40R1000 7110000
UOFGA FOUNDATION	100	-4,752	UGA FOUNDATION - SELIG CHAIR ECON 40R1000 7110000
UOFGA FOUNDATION	100	743,020	UGA FOUNDATION - INSTITUTE FOR LEADERSHIP ADVANCE 45R0810 8108100
UOFGA FOUNDATION	100	52.055	UGA FOUNDATION SYNOVUS LEADERSHIP CHAIR 40R0820 7108200
UOFGA FOUNDATION	100	- ,	UGA FOUNDATION SYNOVUS LEADERSHIP CHAIR 40R0820 7108200
UOFGA FOUNDATION	100	60,657	UGA FOUNDATION DO/UGF IN AND OUT DEAN'S DISCRETION 45D6750 8567500
UOFGA FOUNDATION	100	18,284	UGA FOUNDATION DO/UGF IN AND OUT DEAN'S DISCRETION 45D6750 8567500
UOFGA FOUNDATION	100	15,000	UGA FOUNDATION DO/UGF IN AND OUT DEAN'S DISCRETION 45D6750 8567500
UOFGA FOUNDATION	100	52,414	UGA FOUNDATION EDWARDS CHAIR IN ACCOUNTING 40R3640 7136400
GROVER, RAJIV			
UOFGA FOUNDATION	100	57,812	UGA FOUNDATION-TERRY CHAIR GROVER_#5 40R4165 7141650
GUSTAVSON, SANDRA G			
IBM GLOBAL SERVICES	100	-85,000	EMPLOYEES OF PRICE WATERHOUSE WILL OBTAIN AN ACREDITED MBA FROM TERRY COLL OF BUS FOLLOWING THE SUCCESSFUL COMPLETION OF AN AGREED CURRICULUM
UOFGA FOUNDATION	100	89,107	UGA FOUNDATION TERRY-SANDFORD AWARDS 40S9710 7297100

	% Credit	Total	
College/Department/Investigator/Sponsor	OSP	Amount	Title
UOFGA FOUNDATION	100	104	UGA FOUNDATION TERRY-SANDFORD AWARDS 40S9710 7297100
UOFGA FOUNDATION	100		UGA FOUNDATION MUSIC BUSINESS CERTIFICATION PROG 50C0080 9000800
UOFGA FOUNDATION	100		UGA FOUNDATION MUSIC BUSINESS CERTIFICATION PROG 50C0080 9000800
		,,,,,,,	
HOYT, ROBERT E	100	0	LEAD CHAMED DUCINESS INSTITUTE
ARCH FOUNDATION	100		LEAD SUMMER BUSINESS INSTITUTE LEAD SUMMER BUSINESS INSTITUTE
ARCH FOUNDATION	100	- ,	
ARCH FOUNDATION	100		LEAD SUMMER BUSINESS INSTITUTE
UOFGA FOUNDATION UOFGA FOUNDATION	100 100	· ·	SCHERER CHAIR SCHERER CHAIR
UOFGA FOUNDATION	100	2,210	SCHERER CHAIR
LEIGH, THOMAS W			
UOFGA FOUNDATION	100	62,294	UGA FOUNDATION - TANNER CHAIR 40R2400 7124000
MARABLE, F GEORGE			
UOFGA FOUNDATION	100	101,892	UGA FOUNDATION FUQUA DISTINGUISHED CHAIR 40R0630 7106300
NIEMI JR, ALBERT W			
UOFGA FOUNDATION	100	51 077	UGA FOUNDATION TERRY CHAIR WATSO #1 40R4161 7141610
UOFGA FOUNDATION UOFGA FOUNDATION	100	- ,	UGA FOUNDATION TERRY CHAIR WATSO #1 40R4101 /141010
UOFGA FOUNDATION	100	,	UGA FOUNDATION TERRY CHAIR #3 40R4163 7141630 UGA FOUNDATION-TERRY CHAIR KAU #2 40R4162 7141620
COPOR POUNDATION	100	30,231	UGA POUNDATION-TERRT CHAIR RAU #2 40R4102 / 141020
TRIESCHMANN, JAMES S			
PRICE WATERHOUSE LLP	100	85,000	PWC OPERATING ACCOUNT SEE ALSO MAIN ACCT #1011RH196020
ZINKHAN, GEORGE M			
UOFGA FOUNDATION	100	49,271	COCA COLA CHAIR-UGA FOUNDATION 40R2760 7127600
VETERINARY MEDICINE EXP STA KLEVEN, STANLEY H GHEN CORPORATION	100	87,331	FURTHER EVALUATION OF A POTENTIAL LIVE MYCOPLASMA GALLISEPTICUM VACCINI
VP FOR INSTRUCTION UNITS DIV OF ACADEMIC ENHANCEMENT MAXWELL, SHERONTAE B US DEPT OF EDUCATION	95	364,642	TALENT SEARCH PROGRAM
NIST, SHERRIE			
US DEPT OF EDUCATION	5	364,642	TALENT SEARCH PROGRAM
HONORS PROGRAM			
MOREHEAD, JERE W			
UOFGA FOUNDATION	100	5,504	HONORS PROGRAM_ROSEN-UGA FOUNDATION 2042000
UOFGA FOUNDATION	100	,	HONORS PROGRAM_ROSEN-UGA FOUNDATION 2042000
UOFGA FOUNDATION	100		HONORS PROGRAM_ROSEN-UGA FOUNDATION 2042000
UOFGA FOUNDATION	100		HONORS PROGRAM_ROSEN-UGA FOUNDATION 2042000
UOFGA FOUNDATION	100		UGA FOUNDATION HP SERVICE FUND
INSTITUTE OF HIGHER EDUCATION			
INSTITUTE OF HIGHER EDUCATION DYER, THOMAS G			
UOFGA FOUNDATION	100	5.000	UGAF - MILLER DISTINGUISHED PROFESSOR IHE FELDMAN 40G1620 7816200
UOFGA FOUNDATION	100	,	UGAF - LOUISE MCBEE PROFESSORSHIP SLAUGHTER 40R8620 7186200
EEL DWAN MADWANN			
FELDMAN, MARYANN P ANDREW W MELLON FOUNDATION	100	30.638	UNDERSTANDING EVOLVING UNIVERSITY-INDUSTRY RELATIONSHIPS
III, BILL // // III DEBOTT I OUTDITION	100	20,030	The state of the s

	% Credit	Total	
College/Department/Investigator/Sponsor	OSP	Amount	Title
MATERIEWS DEDIC			
MATTHEWS, D ERIC UOFGA FOUNDATION	100	10.000	IHE DEVELOPMENT FUND 9152700
COPGATOUNDATION	100	10,000	THE DEVELOPMENT PUND 9132700
SLAUGHTER, SHEILA			
NATIONAL INSTITUTES OF HEALTH	50	224,285	BOARD OF TRUSTEES: SYSTEMIC CONFLICT OF INTEREST AT RESEARCH UNIVERSITIES
		,	
THOMAS, SCOTT L			
NATIONAL INSTITUTES OF HEALTH	50	224,285	BOARD OF TRUSTEES: SYSTEMIC CONFLICT OF INTEREST AT RESEARCH UNIVERSITIES
TOMA, J DOUGLAS			
KNIGHT FOUNDATION	100	10,000	ROUNDTABLE DISCUSSION KNIGHT COMMISSION ON INTERCOLLEGIATE ATHLETICS
UN CON DUDGIU O OUTDE LOUINITE			
VP FOR PUBSV & OUTREACH UNITS			
BOTANICAL GARDEN			
AFFOLTER, JAMES M GA DEPT OF NATURAL RESOURCES	100	50.007	A WEB-BASED RESOURCE FOR IDENTIFICATION AND CONSERVATION OF RARE SPECIES
GA DEFT OF NATURAL RESOURCES	100	39,997	AND SENSITIVE HABITATS
MACON MUSEUM OF ARTS & SCIENCE	100	6,000	PROPAGATION OF NATIVE PLANTS FOR MACON MUSEUM OF ARTS AND SCIENCES
US DEPARTMENT OF AGRICULTURE	4	145,781	CERTIFICATE PROGRAM IN ORGANIC AGRICULTURE AT THE UNIVERSITY OF GEORGIA
US DEPARTMENT OF INTERIOR	100	20,000	REASSESSING THE BASELINE STATUS OF THREE FEDERALLY PROTECTED PLANTS: AN
		.,	EMERGING THREAT ANALYSIS TO ENDANGERED GRANITE OUTCROP COMMUNITIES
A DAVIG WALL A MEETINGON			
LEWIS III, A JEFFERSON	400	= 0.000	A DOWN TO A WAY ON THE GLAD THE AND A SAME
ARCH FOUNDATION	100		ARCH FOUNDATION FLOWER GARDEN FUND A810020
ARCH FOUNDATION	100	16,000	BOTANICAL GARDEN DENERAL ARCH
GARDEN CLUB OF GEORGIA INC	100	27,000	GARDEN CLUB OF GEORGIA'S HEADQUARTERS SUPPORT
GARDEN CLUB OF GEORGIA INC UOFGA FOUNDATION	100 100		GARDEN CLUB OF GEORGIA'S HEADQUARTERS SUPPORT UGA FOUNDATION BOT GARDEN PROJ COORD 35F3210 8832100
UOFGA FOUNDATION	100	,	
UOFGA FOUNDATION	100		BOT GAR CONS COORD-UGA FOUNDATION 50R3970 9139700
UOFGA FOUNDATION	100	35,190	BOT GAR CONS COORD-UGA FOUNDATION 50R3970 9139700
UOFGA FOUNDATION	100	11,293	BOT GAR CONS COORD-UGA FOUNDATION 50R3970 9139700
UOFGA FOUNDATION	100	6,500	BOT GAR CONS COORD-UGA FOUNDATION 50R3970 9139700
UOFGA FOUNDATION	100	20,115	UGA FOUNDATION BOT GARDEN INTN GRNDSKPR 45R3080 8130800
UOFGA FOUNDATION	100	1,225,000	UGA FOUNDATION BOTANICAL GARDENS FLOWER GARDEN 45R7360 8173600
VADIOUS BYCOME	100	1 120	VADIOUS DICOME
VARIOUS INCOME	100		VARIOUS INCOME
VARIOUS-INCOME VARIOUS-INCOME	100 100		VARIOUS INCOME VARIOUS INCOME
VARIOUS-INCOME VARIOUS-INCOME	100		VARIOUS INCOME VARIOUS INCOME
VARIOUS-INCOME VARIOUS-INCOME	100	-,	VARIOUS INCOME
VARIOUS-INCOME	100		VARIOUS INCOME
VARIOUS-INCOME	100		VARIOUS INCOME
VARIOUS-INCOME	100	2,595	VARIOUS INCOME
VARIOUS-INCOME	100	2,500	VARIOUS INCOME
VARIOUS-INCOME	100	525	VARIOUS INCOME
VARIOUS-INCOME	100	1,430	VARIOUS GIFTS TO SUPPORT THE BOTANICAL GARDENS
VARIOUS-INCOME	100		VARIOUS GIFTS TO SUPPORT THE BOTANICAL GARDENS
VARIOUS-INCOME	100	,	VARIOUS GIFTS TO SUPPORT THE BOTANICAL GARDENS
VARIOUS-INCOME	100	920	VARIOUS INCOME
CHENIZ ANNE M			
SHENK, ANNE M FUNDACION MAQUIPUCUNA	33	81 985	OUR SHARED FORESTS ECUADOR AND GEORGIA BIRD CONSERVATION PARTNERSHIP
	00	,,,,,,,,,,,,,,,,,,,,,,,,,,,,,,,,,,,,,	

ge/Department/Investigator/Sponsor	% Credit OSP	Total Amount	Title
CARL VINSON INSTITUTE OF GOVT			
BAYNES, KAREN BEATRICE			
ADMIN OFFICE OF THE COURTS	100	30.000	CHILD ADVOCATE ATTORNEY TRAINING AND TECHNICAL ASSISTANCE
COUNTY OF DEKALB	100	,	COMPLIANCE SERVICES
COUNTY OF DEKALB	100	,	PROFESSIONAL SERVICES TO PROVIDE MONITORING AND COMPLIANCE SERVICES
COUNTY OF FULTON	100	128,948	FULTON WORKLOAD STUDY
BITTNER, JANET S			
GA DEPT OF HUMAN RESOURCES	100	-65,000	MHDDAD PROFESSIONAL DEVELOPMENT TRAINING SERIES
GA DEPT OF HUMAN RESOURCES	100	,	MHDDAD PROFESSIONAL DEVELOPMENT TRAINING SERIES FY07
BOLING, ANNA DURHAM			
GA LAW/RELATED EDUC CONSORTIUM	100	3,100	VARIOUS INCOME
GA LAW/RELATED EDUC CONSORTIUM	100	,	VARIOUS INCOME
BROOKS, RUSTY			
AMERICAN COUNCIL ON EDUCATION	100	85,254	A PROJECT TO ACHIEVE RURAL ECONOMIC DEVELOPMENT SUCCESS IN CROATIA: TRANSFERRING THE APPROPRIATE TECHNOLOGY OF UGA PS&O TO THE UNIVERSIT ZAGREB
CLADY DIGHADD I			
CLARK, RICHARD L	100	45 104	DEDECODMANICE MEACHDEMENT AND EVALUATION OVOTEN (DEDATE) 2007
GA DEPT OF HUMAN RESOURCES GA POWER COMPANY	100 100		PERFORMANCE MEASUREMENT AND EVALUATION SYSTEM (PERMES) 2007 GEORGIA POWER SURVEY 2007
		22,000	
CLARKE JR, GEORGE WESTON			
CARROLL TOMORROW	100	48,400	WOLF CREEK ECONOMIC AND DEMOGRAPHIC IMPLICATIONS STUDY
HEALTHCARE GEORGIA FOUNDATION	100	25,000	HEALTHCARE GEORGIA FOUNDATION RE: GEMS
MARTA-METRO ATLANTA RAPID TRAN	100	50,866	MARTA ECONOMIC IMPACT ANALYSIS
FOSTER, MARK R			
COLUMBUS CONSOLIDATED GOVERNMT	100	22,770	POLICE DEPARTMENT PROMOTIONAL TESTING FOR CONSOLIDATED GOVERNMENT COLUMBUS, GA
GA DEPT OF PUBLIC SAFETY	100	95,905	GEORGIA DEPARTMENT OF PUBLIC SAFETY, GEORGIA STATE PATROL TESTING 2007 (GDPS GSP TESTING 2007)
GEORGIA BUREAU OF INVESTIGATIO	100	24,574	GBI 2007 PROMOTIONAL TESTING PROJECT
HAYES, HARRY W			
COUNTY OF FAYETTE/FAYETTEVILLE	100	25,000	CITY OF FAYETTEVILLE/COUNTY OF CUMBERLAND CONSOLIDATION STUDY
HUDSON, BETTY J			
COUNTY OF GWINNETT	100	32,500	A PROPOSAL TO STUDY THE ETHICS POLICIES AND PROCEDURES OF GWINNETT COUNTY GOVERNMENT
KUNDELL, JAMES E			
GA DEPT OF COMMUNITY AFFAIRS	100	54,045	WASTE REDUCTION PROJECT
GA DEPT OF NATURAL RESOURCES	100	71,800	DNR INVASIVE SPECIES PLANNING
UOFGA FOUNDATION	100	3,719	UGA FOUNDATION GEORGIA POWER COMPANY PROFESSOR IN WATER RESOURCES POLICY $40R8290/7182900$
LEDVINKA, CHRISTINE BETH			
GEORGIA BAR FOUNDATION INC	100	95,000	GEORGIA BAR FOUNDATION GRANT APPLICATION FOR 2007
OLOONEY JR, JOHN A			
BIG CANOE INCORP STUDY GROUP	100	19,500	A PROPOSAL TO STUDY THE FISCAL VIABILITY OF A PROPOSED CITY OF BIG CANOR
GA DEPT OF HUMAN RESOURCES	100	66.739	TECHNICAL SUPPORT AND TRAINING FOR THE PREVENTION MANAGEMENT
		,	INFORMATION SYSTEMS (PREVMIS) 2007
GA DEPT OF HUMAN RESOURCES	100	49,955	2007 DUI ONLINE REPORTING
STAKES, MARY E			
CENTER FOR CIVIC EDUCATION	100	21,500	PROJECT CITIZEN 2007

	% Credit	Total	
College/Department/Investigator/Sponsor	OSP	Amount	Title
VARIOUS-INCOME	100	2.000	LOCAL GOVERNMENT SEMINAR
VARIOUS-INCOME	100	,	LOCAL GOVERNMENT SEMINAR
STEPHENS, JAMES E			
ASSN COUNTY COMM'S OF GEORGIA	100	200,000	ACCG/GMA FIN FY07 STEPH
ASSN COUNTY COMM'S OF GEORGIA	100	125,000	ACCG TRNG FY08 STEPH
ASSN COUNTY COMM'S OF GEORGIA	100	900,000	ACCG/GMA MDP FY08 STEPH
ASSN COUNTY COMM'S OF GEORGIA	100	200,000	ACCG/GMA FIN FY08 STEPH
GA ASSN OF COUNTY CLERKS	100	250,000	CLERKS FY07 STEPH
GA ASSN OF ZONING ADMINS	100	225,000	GAZA TRNG FY07 STEPH
GA CITY-COUNTY MANAGEMENT ASSN	100	95,000	GCCMA TRNG FY07 STEPH
GA CITY-COUNTY MANAGEMENT ASSN	100	11,000	GCCMA ADMIN FY07 STEPH
GA DEPT OF CORRECTIONS	100	56,000	GDOC CLI FY07 STEPH
GA DEPT OF LABOR	100	33,000	GDOL TRAINING FY07
GA DEPT OF LABOR	100	170,000	GDOL EXCEL FY07 STEPH
GA MUNICIPAL CLERKS & FINANCE	100	250,000	CLERKS TRNG FY08 STEPH
GA OFFICE OF PLANNING & BUDGET	100	-107	FINANCIAL MANAGEMENT TRAINING 04-COMPANION PROGRAM INCOME ACCOUNT
GA OFFICE OF PLANNING & BUDGET	100	4,003	FEE INCOME FOR 1031RE336854
GA OFFICE OF PLANNING & BUDGET	100	12,780	FEE INCOME FOR 1031RE336854
GA OFFICE OF PLANNING & BUDGET	100	1,280	FEE INCOME FOR 1031RE336854
GA OFFICE OF PLANNING & BUDGET	100	175	FEE INCOME FOR 1031RE336854
GA OFFICE OF PLANNING & BUDGET	100	185	FEE INCOME FOR 1031RE336854
GA OFFICE OF PLANNING & BUDGET	100	1,690	FEE INCOME FOR 1031RE336854
GA OFFICE OF PLANNING & BUDGET	100	120	FEE INCOME FOR 1031RE336854
GA OFFICE OF PLANNING & BUDGET	100	130	FEE INCOME FOR 1031RE336854
GA OFFICE OF PLANNING & BUDGET	100	1,305	GOPB FIN FY07 STEPH
GA OFFICE OF PLANNING & BUDGET	100	6,435	GOPB FIN FY07 STEPH
GA OFFICE OF PLANNING & BUDGET	100	7,624	GOPB FIN FY07 STEPH
GA OFFICE OF PLANNING & BUDGET	100	1,645	GOPB FIN FY07 STEPH
GA OFFICE OF PLANNING & BUDGET	100	4,297	GOPB FIN FY07 STEPH
GA OFFICE OF PLANNING & BUDGET	100	24,386	GOPB FIN FY07 STEPH
GA OFFICE OF PLANNING & BUDGET	100	1,305	GOPB FIN FY07 STEPH
GA OFFICE OF PLANNING & BUDGET	100	185,250	COPB FIN FY08 STEPH
GA OFFICE OF PLANNING & BUDGET	100	0	PROGRAM INCOME ACCOUNT FOR 1031RE336062
GA SECRETARY OF STATE	100	250,000	GSOS TRNG FY07 STEPH
GEORGIA ASSN OF TAX OFFICIALS	100	,	GATO TRNG FY07 STEPH
GEORGIA CIVIL JUSTICE FDN	100	24,541	GCJF TEACH FY07 STEPH
GEORGIA MUNICIPAL ASSOCIATION	100	125,000	
GOVT MGMT INFO SCIENCES GA CHP	100	75,000	GMIS ADMIN FY08 STEPH GMIS TRNG FY08 STEPH
VANDER STRAETEN, SARA SHAW			
GA DEPT OF HUMAN RESOURCES	100	68 200	THE GEORGIA SUICIDE PREVENTION COORDINATION PROJECT
OA DEL LOT HOMAN KESOUKCES	100	00,200	THE GEORGIA SUICIDE FREVENTION COORDINATION PROJECT

	% Credit	Total	
llege/Department/Investigator/Sponsor	OSP	Amount	Title
WRIGLEY, STEVEN W			
GA GENERAL ASSEMBLY	100	158,768	LEGISLATIVE SERVICES FY 07
GA GENERAL ASSEMBLY	100	216,904	LEGISLATIVE SERVICES FY 07
UOFGA FOUNDATION	100	12,629	SOUTHEASTERN STUDY ON PERSISTENT POVERTY UGA FOUNDATION 50R7680
UOFGA FOUNDATION	100	19,234	UGA FOUNDATION CVIOG DISCRETIONARY LUCY COBB COMPL 50R9130 9191300
CONT ED: BUSINESS ADMIN			
SHETTERLEY, KAREN R			
GA DEPT OF EARLY CARE & LEARNG	100	277,446	GEORGIA TRAINING APPROVAL AND PROFESSIONAL DEVELOPMENT REGISTRY
CONT ED: LEARNING SERVICES			
SHETTERLEY, KAREN R	400		
GA DEPT OF EARLY CARE & LEARNG	100	242,333	GEORGIA TECHNICAL ASSISTANCE: PHASE II
FANNING INSTITUTE			
EPPS, WILLIAM DENNIS			
GEORGIA APPLESEED	50	19,000	FINANCIAL LITERACY IN SOUTHWEST GEORGIA
HILL, MARY LOUISE			
GA DEPT OF COMMUNITY AFFAIRS	100	175,000	GDCA LEADERSHIP FUND
HOLT, KAREN E			
COUNTY OF GREENE	100		GREENE COUNTY CHARTER CONVERSION PROGRAMS
GA DEPT OF NATURAL RESOURCES	100	125,080	EPD PLANNING AND POLICY DEVELOPMENT
RAWLS, RAYTHEON M			
GA ENV FACILITIES AUTHORITY	100	33,500	STATEWIDE WATER PLANNING
TOBIN, COURTNEY R			
GA DEPT OF NATURAL RESOURCES	100	47,500	COASTAL UPLANDS
INTL PUBLIC SERVICE & OUTREACH			
AMES, GLENN C W			
ASSN LIAISON OFC UNIV COOP DEV	100	98,298	UNIVERSIDAD VERACRUZANA - UNIVERSITY OF GEORGIA APARTNERSHIP FOR RURAI ECONOMIC, EDUCATIONAL, AND HUMAN CAPITAL DEVELOPMENT
MARINE EXTENSION SERVICE			
FRICK, ANNE LINDSAY			
GA DEPT OF NATURAL RESOURCES	100	50,000	SKIDAWAY INTERPRETIVE CABIN: HISTORIC REHABILITATION AND ADAPTIVE RE-USI OF "THE QUARTERS" DUPLEX - YEAR 2
SAVANNAH PRESBYTERY ECOLOGY FD	100	4,440	MARINE SCIENCE SCHOLARSHIP PROGRAM
GATES, KEITH W			
CESU - PIEDMONT	100	134,002	ASSESSING COASTAL WATERS IN THE SOUTHEAST COAST NETWORK PARKS
CESU - PIEDMONT	100	19,714	ASSESSING COASTAL WATERS IN THE SOUTHEAST COAST NETWORK PARKS
GA DEPT OF NATURAL RESOURCES	100	70,146	EMPLOYING NEMO (NONPOINT EDUCATION FOR MUNICIPAL OFFICIALS) OUTREACH TRAINING TO INFORM LOCAL DECISION MAKERS ABOUT EFFECTIVE ALTERNATIVE LAND USE INITIATIVES, INCLUDING SMART QUALITY
GA DEPT OF NATURAL RESOURCES	25	340,327	BIOREMEDIATION OF BEACH CREEK, JEKYLL ISLAND THROUGH SHELLFISH RESTORATION
GA DEPT OF NATURAL RESOURCES	100	50,000	GEORGIA COASTAL NATURAL RESOURCES ACCESS HANDBOOK
GA DEPT OF NATURAL RESOURCES	100	49,999	ASSESSMENT OF THE ST MARYS RIVERS BIOLOGICAL WATER QUALITY, PRIMARY PRODUCTIVITY AND POLLUTANT LOAD PHASE ONE MONITORING
GA DEPT OF NATURAL RESOURCES	100	100.000	DEVELOPMENT OF HYDROMODIFICATION BMP MANUALS: A STRATEGY TO MEET

	% Credit	Total	
ge/Department/Investigator/Sponsor	OSP	Amount	Title
GA DEPT OF NATURAL RESOURCES	25	75,529	PREVENTING THE INTRODUCTION & REDUCING THE SPREAD OF INVASIVE AQUATIC SPECIES THROUGH RESEARCH AND A PUBLIC AWARENESS & MONITORING CAMPAIGN
GA DEPT OF NATURAL RESOURCES	100	41,910	MEETING CONDITIONS FOR APPROVAL AND IMPLEMENTATION OF GEORGIA'S COASTAL NONPOINT SOURCE PROGRAM, CYCLE 8 SECTION 310 COASTAL NONPOINT FUNDING
TEXAS A&M UNIVERSITY	100	17,999	TAA-ITA: INTENSIVE TECHNICAL ASSISTANCE FOR THE GEORGIA SHRIMP FISHERY
OLSEN, MARGARET M			
S C SEA GRANT CONSORTIUM	50	58,634	COSEE SOUTHEAST EDUCATION
PAYNE, KAREN A			
GA DEPT OF NATURAL RESOURCES	100	22,000	OYSTER LINKS
POWER, ALAN J			
GA DEPT OF NATURAL RESOURCES	50	340,327	BIOREMEDIATION OF BEACH CREEK, JEKYLL ISLAND THROUGH SHELLFISH RESTORATION
GA DEPT OF NATURAL RESOURCES	50	75,529	PREVENTING THE INTRODUCTION & REDUCING THE SPREAD OF INVASIVE AQUATIC SPECIES THROUGH RESEARCH AND A PUBLIC AWARENESS & MONITORING CAMPAIGN
CA DEPT OF NATURAL DESCRIBERS	100	72 (22	ADODE A WEST AND, CONSTRUING BUILD IC AWADENISCS AND DARRIGIDATION IN
GA DEPT OF NATURAL RESOURCES	100	72,622	ADOPT-A-WETLAND: CONTINUING PUBLIC AWARENESS AND PARTICIPATION IN WETLAND MONITORING IN COASTAL GEORGIA YEAR TWO
NORTH CAROLINA STATE UNIV	100	20,028	AQUATIC INVASIVE SPECIES OUTREACH: A TOOL KIT FOR EDUCATORS IN AMERICAN ZOO AND AQUARIUM ASSOCIATION MEMBER INSTITUTIONS
SANDERS, DOROTHEA			
NATL FISH & WILDLIFE FDN	100	4,655	RAISING HORSESHOE CRABS TO RELEASE AT WASSAW (GA)
SCHMIDT, EDITH S			
VARIOUS-INCOME	100	7,755	VARIOUS INCOME
VARIOUS-INCOME	100	1,650	VARIOUS INCOME
VARIOUS-INCOME	100	2,042	VARIOUS INCOME
WALKER, RANDAL L			
GA DEPT OF NATURAL RESOURCES	100	98,660	MAPPING, ANALYSIS AND EDUCATION MEASURES RELATED TO MARSH DIE-OFF
GA DEPT OF NATURAL RESOURCES	25	340,327	SYNDROME AND RESIDENTIAL DOCKS IN COASTAL GEORGIA BIOREMEDIATION OF BEACH CREEK, JEKYLL ISLAND THROUGH SHELLFISH RESTORATION
GA DEPT OF NATURAL RESOURCES	100	105,000	SAPELO ISLAND NATIONAL ESTUARINE RESEARCH RESERVE WATER QUALITY SYSTEM WIDE MONITORING PROGRAM AGREEMENT
GA DEPT OF NATURAL RESOURCES	25	75,529	PREVENTING THE INTRODUCTION & REDUCING THE SPREAD OF INVASIVE AQUATIC SPECIES THROUGH RESEARCH AND A PUBLIC AWARENESS & MONITORING CAMPAIGN
GA DEPT OF NATURAL RESOURCES	100	50,000	COASTAL GEORGIA SHELLFISH INVENTORY - YEAR 1
UNIVERSITY OF NORTH CAROLINA	100	25,000	SEA-COOS(SOUTH EAST ATLANTIC OCEAN OBSERVING SYSTEM)-YEAR FIVE
US DEPARTMENT OF COMMERCE	40	39.926	IMPLEMENTATION A CARRYING CAPACITY MODELING STUDY OF GAMAK BAY, S OUTH KOREA
VARIOUS-INCOME	100		VARIOUS INCOME
VARIOUS-INCOME	100		VARIOUS INCOME
VARIOUS-INCOME	100		ACCEPTANCE OF DONATIONS FOR VARIOUS SHELLFISH RESEARCH PROJECTS.
VARIOUS-INCOME	100	35	ACCEPTANCE OF DONATIONS FOR VARIOUS SHELLFISH RESEARCH PROJECTS.
VARIOUS-INCOME	100	45	ACCEPTANCE OF DONATIONS FOR VARIOUS SHELLFISH RESEARCH PROJECTS.
VARIOUS-INCOME	100	10,000	ACCEPTANCE OF DONATIONS FOR VARIOUS SHELLFISH RESEARCH PROJECTS.
VARIOUS-INCOME	100	57,000	ACCEPTANCE OF DONATIONS FOR VARIOUS SHELLFISH RESEARCH PROJECTS.
VARIOUS-INCOME	100	100	ACCEPTANCE OF DONATIONS FOR VARIOUS SHELLFISH RESEARCH PROJECTS.
WILLIAMS, HUGH R			
SC SEA GRANT CONSORTIUM	100		UGA MAREX SEPORT: FEATHERS, FINS AND FLIPPERS
SC SEA GRANT CONSORTIUM	100	1,000	SEPORT - CROOKED RIVER STATE PARK: DIG INTO MARINE SCIENCE AND MEET YOUR GEORGIA SCIENCE PERFORMANCE STANDARDS - OLSEN - C20A

	% Credit	Total	
College/Department/Investigator/Sponsor	OSP	Amount	Title
LYNN, DAVID RANKIN			
CITY OF DORAVILLE	100	20,000	FISCAL IMPACT OF AN ANNEXATION BY THE CITY OF DORAVILLE
GA DEPT OF HUMAN RESOURCES	100	33,000	SYNAR REGULATIONS 2006
MCRAE, ERIC ANDREW			
GA DEPT OF HUMAN RESOURCES	100	45,000	CONTINUED ENHANCEMENT OF WEB - ENABLED HEALTH DATA GIS
GA GENERAL ASSEMBLY	100	407,405	LEGISLATIVE REAPPORTIONMENT
GA INSTITUTE OF TECHNOLOGY	100		BOR STRATEGIC INITIATIVE
HAWAII DEPT PF AGRICULTURE	100	,	HAWAII DOA-GIS WEB HOUSING
US DEPARTMENT OF AGRICULTURE	15	565,245	ASSISTING VEGETABLE GROWERS IN THE ADOPTION OF METHYL BROMIDE ALTERNATIVES FOR WEEDS, DISEASES AND NEMATODES
OFFICE OF ACAD SPECIAL PROGRAM			
WALSER, MARY LUE			
ACADEMY OF APPLIED SCIENCE	100	2,600	RESEARCH ENGINEERING APPRENTICESHIP PROGRAM (REAP)
ACADEMY OF APPLIED SCIENCE	100		GEORGIA JUNIOR SCIENCE AND HUMANITIES SYMPOSIUM
SMALL BUSINESS DEVELOPMENT CTR			
ADAMS, LAWRENCE ALLAN			
SMALL BUSINESS ADMINISTRATION	100	260	SBA DEVELOPMENT CENTER FOR 2006 ALBANY PROGRAM INCOME 1031RE206197
SMALL BUSINESS ADMINISTRATION	100	1,362	SBA DEVELOPMENT CENTER FOR 2006 ALBANY PROGRAM INCOME 1031RE206197
SMALL BUSINESS ADMINISTRATION	100	200	SBA DEVELOPMENT CENTER FOR 2006 ALBANY PROGRAM INCOME 1031RE206197
SMALL BUSINESS ADMINISTRATION	100	992	SBA DEVELOPMENT CENTER FOR 2006 ALBANY PROGRAM INCOME 1031RE206197
SMALL BUSINESS ADMINISTRATION	100	556	SBA DEVELOPMENT CENTER FOR 2006 ALBANY PROGRAM INCOME 1031RE206197
SMALL BUSINESS ADMINISTRATION	100	2,043	SBA DEVELOPMENT CENTER FOR 2006 ALBANY PROGRAM INCOME 1031RE206197
SMALL BUSINESS ADMINISTRATION	100	447	SBA DEVELOPMENT CENTER FOR 2006 ALBANY PROGRAM INCOME 1031RE206197
SMALL BUSINESS ADMINISTRATION	100	1,076	SBA DEVELOPMENT CENTER FOR 2006 ATHENS PROGRAM INCOME 1031RE206197
SMALL BUSINESS ADMINISTRATION	100	1,089	SBA DEVELOPMENT CENTER FOR 2006 ATHENS PROGRAM INCOME 1031RE206197
SMALL BUSINESS ADMINISTRATION	100	1,647	SBA DEVELOPMENT CENTER FOR 2006 ATHENS PROGRAM INCOME 1031RE206197
SMALL BUSINESS ADMINISTRATION	100	267	SBA DEVELOPMENT CENTER FOR 2006 ATHENS PROGRAM INCOME 1031RE206197
SMALL BUSINESS ADMINISTRATION	100	1,911	SBA DEVELOPMENT CENTER FOR 2006 ATHENS PROGRAM INCOME 1031RE206197
SMALL BUSINESS ADMINISTRATION	100	342	SBA DEVELOPMENT CENTER FOR 2006 ATHENS PROGRAM INCOME 1031RE206197
SMALL BUSINESS ADMINISTRATION	100	-294	SBA DEVELOPMENT CENTER FOR 2006 ATHENS PROGRAM INCOME 1031RE206197
SMALL BUSINESS ADMINISTRATION	100	320	SBA DEVELOPMENT CENTER FOR 2006 AUGUSTA PROGRAM INCOME 1031RE206197
SMALL BUSINESS ADMINISTRATION	100	380	SBA DEVELOPMENT CENTER FOR 2006 AUGUSTA PROGRAM INCOME 1031RE206197
SMALL BUSINESS ADMINISTRATION	100	200	SBA DEVELOPMENT CENTER FOR 2006 AUGUSTA PROGRAM INCOME 1031RE206197
SMALL BUSINESS ADMINISTRATION	100	220	SBA DEVELOPMENT CENTER FOR 2006 AUGUSTA PROGRAM INCOME 1031RE206197
SMALL BUSINESS ADMINISTRATION	100	569	SBA DEVELOPMENT CENTER FOR 2006 AUGUSTA PROGRAM INCOME 1031RE206197
SMALL BUSINESS ADMINISTRATION	100	1,290	SBA DEVELOPMENT CENTER FOR 2006 AUGUSTA PROGRAM INCOME 1031RE206197
SMALL BUSINESS ADMINISTRATION	100	298	SBA DEVELOPMENT CENTER FOR 2006 AUGUSTA PROGRAM INCOME 1031RE206197
SMALL BUSINESS ADMINISTRATION	100	-49	SBA DEVELOPMENT CENTER FOR 2006 AUGUSTA PROGRAM INCOME 1031RE206197
SMALL BUSINESS ADMINISTRATION	100	572	SBA DEVELOPMENT CENTER FOR 2006 BRUNSWICK PROGRAM INCOME 1031RE206197

SMALL BUSINESS ADMINISTRATION 100 1,115 SBA DEVELOPMENT CENTER FOR 2006 BRUNSWICK PROGRAM INCOME 1031RE2 SMALL BUSINESS ADMINISTRATION 100 99 SBA DEVELOPMENT CENTER FOR 2006 BRUNSWICK PROGRAM INCOME 1031RE2 SMALL BUSINESS ADMINISTRATION 100 1,446 SBA DEVELOPMENT CENTER FOR 2006 BRUNSWICK PROGRAM INCOME 1031RE2 SMALL BUSINESS ADMINISTRATION 100 236 SBA DEVELOPMENT CENTER FOR 2006 BRUNSWICK PROGRAM INCOME 1031RE2 SMALL BUSINESS ADMINISTRATION 100 251 SBA DEVELOPMENT CENTER FOR 2006 BRUNSWICK PROGRAM INCOME 1031RE2 SMALL BUSINESS ADMINISTRATION 100 -113 SBA DEVELOPMENT CENTER FOR 2006 BRUNSWICK PROGRAM INCOME 1031RE2 SMALL BUSINESS ADMINISTRATION 100 -22 SBA DEVELOPMENT CENTER FOR 2006 BRUNSWICK PROGRAM INCOME 1031RE2 SMALL BUSINESS ADMINISTRATION 100 -32 SBA DEVELOPMENT CENTER FOR 2006 BRUNSWICK PROGRAM INCOME 1031RE2 SMALL BUSINESS ADMINISTRATION 101 358 DEVELOPMENT CENTER FOR 2006 BRUNSWICK PROGRAM INCOME 1031RE2 SMALL BUSINESS ADMINISTRATION 101 358 DEVELOPMENT CENTER FOR 2006 COLUMBUS PROGRAM INCOME 1031RE2	06197 06197 06197
SMALL BUSINESS ADMINISTRATION 100 99 SBA DEVELOPMENT CENTER FOR 2006 BRUNSWICK PROGRAM INCOME 1031RE2 SMALL BUSINESS ADMINISTRATION 100 1,446 SBA DEVELOPMENT CENTER FOR 2006 BRUNSWICK PROGRAM INCOME 1031RE2 SMALL BUSINESS ADMINISTRATION 100 236 SBA DEVELOPMENT CENTER FOR 2006 BRUNSWICK PROGRAM INCOME 1031RE2 SMALL BUSINESS ADMINISTRATION 100 251 SBA DEVELOPMENT CENTER FOR 2006 BRUNSWICK PROGRAM INCOME 1031RE2 SMALL BUSINESS ADMINISTRATION 100 -113 SBA DEVELOPMENT CENTER FOR 2006 BRUNSWICK PROGRAM INCOME 1031RE2 SMALL BUSINESS ADMINISTRATION 100 -22 SBA DEVELOPMENT CENTER FOR 2006 BRUNSWICK PROGRAM INCOME 1031RE2	06197 06197
SMALL BUSINESS ADMINISTRATION 100 1,446 SBA DEVELOPMENT CENTER FOR 2006 BRUNSWICK PROGRAM INCOME 1031RE2 SMALL BUSINESS ADMINISTRATION 100 236 SBA DEVELOPMENT CENTER FOR 2006 BRUNSWICK PROGRAM INCOME 1031RE2 SMALL BUSINESS ADMINISTRATION 100 251 SBA DEVELOPMENT CENTER FOR 2006 BRUNSWICK PROGRAM INCOME 1031RE2 SMALL BUSINESS ADMINISTRATION 100 -113 SBA DEVELOPMENT CENTER FOR 2006 BRUNSWICK PROGRAM INCOME 1031RE2 SMALL BUSINESS ADMINISTRATION 100 -22 SBA DEVELOPMENT CENTER FOR 2006 BRUNSWICK PROGRAM INCOME 1031RE2	06197
SMALL BUSINESS ADMINISTRATION 100 236 SBA DEVELOPMENT CENTER FOR 2006 BRUNSWICK PROGRAM INCOME 1031RE2 SMALL BUSINESS ADMINISTRATION 100 251 SBA DEVELOPMENT CENTER FOR 2006 BRUNSWICK PROGRAM INCOME 1031RE2 SMALL BUSINESS ADMINISTRATION 100 -113 SBA DEVELOPMENT CENTER FOR 2006 BRUNSWICK PROGRAM INCOME 1031RE2 SMALL BUSINESS ADMINISTRATION 100 -22 SBA DEVELOPMENT CENTER FOR 2006 BRUNSWICK PROGRAM INCOME 1031RE2	
SMALL BUSINESS ADMINISTRATION 100 251 SBA DEVELOPMENT CENTER FOR 2006 BRUNSWICK PROGRAM INCOME 1031RE2 SMALL BUSINESS ADMINISTRATION 100 -113 SBA DEVELOPMENT CENTER FOR 2006 BRUNSWICK PROGRAM INCOME 1031RE2 SMALL BUSINESS ADMINISTRATION 100 -22 SBA DEVELOPMENT CENTER FOR 2006 BRUNSWICK PROGRAM INCOME 1031RE2	06197
SMALL BUSINESS ADMINISTRATION 100 -113 SBA DEVELOPMENT CENTER FOR 2006 BRUNSWICK PROGRAM INCOME 1031RE2 SMALL BUSINESS ADMINISTRATION 100 -22 SBA DEVELOPMENT CENTER FOR 2006 BRUNSWICK PROGRAM INCOME 1031RE2	
SMALL BUSINESS ADMINISTRATION 100 -22 SBA DEVELOPMENT CENTER FOR 2006 BRUNSWICK PROGRAM INCOME 1031RE2	06197
	06197
SMALL BUSINESS ADMINISTRATION 100 113 SBA DEVELOPMENT CENTER FOR 2006 COLUMBUS PROGRAM INCOME 1031 RE20	06197
100 110 DELTE CONTROLL TO CONT	6197
SMALL BUSINESS ADMINISTRATION 100 1,206 SBA DEVELOPMENT CENTER FOR 2006 COLUMBUS PROGRAM INCOME 1031RE20	6197
SMALL BUSINESS ADMINISTRATION 100 721 SBA DEVELOPMENT CENTER FOR 2006 COLUMBUS PROGRAM INCOME 1031RE20	6197
SMALL BUSINESS ADMINISTRATION 100 351 SBA DEVELOPMENT CENTER FOR 2006 COLUMBUS PROGRAM INCOME 1031RE20	6197
SMALL BUSINESS ADMINISTRATION 100 718 SBA DEVELOPMENT CENTER FOR 2006 COLUMBUS PROGRAM INCOME 1031RE20	6197
SMALL BUSINESS ADMINISTRATION 100 900 SBA DEVELOPMENT CENTER FOR 2006 COLUMBUS PROGRAM INCOME 1031RE20	6197
SMALL BUSINESS ADMINISTRATION 100 40 SBA DEVELOPMENT CENTER FOR 2006 COLUMBUS PROGRAM INCOME 1031RE20	6197
SMALL BUSINESS ADMINISTRATION 100 40 SBA DEVELOPMENT CENTER FOR 2006 COLUMBUS PROGRAM INCOME 1031RE20	6197
SMALL BUSINESS ADMINISTRATION 100 240 SBA DEVELOPMENT CENTER FOR 2006 DALTON PROGRAM INCOME 1031RE20619	7
SMALL BUSINESS ADMINISTRATION 100 180 SBA DEVELOPMENT CENTER FOR 2006 DALTON PROGRAM INCOME 1031RE20619	7
SMALL BUSINESS ADMINISTRATION 100 258 SBA DEVELOPMENT CENTER FOR 2006 DALTON PROGRAM INCOME 1031RE20619	7
SMALL BUSINESS ADMINISTRATION 100 1,999 SBA DEVELOPMENT CENTER FOR 2006 DALTON PROGRAM INCOME 1031RE20619	7
SMALL BUSINESS ADMINISTRATION 100 -80 SBA DEVELOPMENT CENTER FOR 2006 DALTON PROGRAM INCOME 1031RE20619	7
SMALL BUSINESS ADMINISTRATION 100 216 SBA DEVELOPMENT CENTER FOR 2006 DECATUR PROGRAM INCOME 1031RE2061	.97
SMALL BUSINESS ADMINISTRATION 100 67 SBA DEVELOPMENT CENTER FOR 2006 DECATUR PROGRAM INCOME 1031RE2061	.97
SMALL BUSINESS ADMINISTRATION 100 649 SBA DEVELOPMENT CENTER FOR 2006 DECATUR PROGRAM INCOME 1031RE2061	.97
SMALL BUSINESS ADMINISTRATION 100 4,366 SBA DEVELOPMENT CENTER FOR 2006 DECATUR PROGRAM INCOME 1031RE2061	.97
SMALL BUSINESS ADMINISTRATION 100 1,880 SBA DEVELOPMENT CENTER FOR 2006 DECATUR PROGRAM INCOME 1031RE2061	.97
SMALL BUSINESS ADMINISTRATION 100 2,531 SBA DEVELOPMENT CENTER FOR 2006 DECATUR PROGRAM INCOME 1031RE2061	.97
SMALL BUSINESS ADMINISTRATION 100 230 SBA DEVELOPMENT CENTER FOR 2006 DECATUR PROGRAM INCOME 1031RE2061	.97
SMALL BUSINESS ADMINISTRATION 100 -136 SBA DEVELOPMENT CENTER FOR 2006 DECATUR PROGRAM INCOME 1031RE2061	.97
SMALL BUSINESS ADMINISTRATION 100 714 SBA DEVELOPMENT CENTER FOR 2006 GAINESVILLE PROGRAM INCOME 1031RE	206197
SMALL BUSINESS ADMINISTRATION 100 356 SBA DEVELOPMENT CENTER FOR 2006 GAINESVILLE PROGRAM INCOME 1031RE	206197
SMALL BUSINESS ADMINISTRATION 100 230 SBA DEVELOPMENT CENTER FOR 2006 GAINESVILLE PROGRAM INCOME 1031RE	206197
SMALL BUSINESS ADMINISTRATION 100 594 SBA DEVELOPMENT CENTER FOR 2006 GAINESVILLE PROGRAM INCOME 1031RE	206197
SMALL BUSINESS ADMINISTRATION 100 1,210 SBA DEVELOPMENT CENTER FOR 2006 GAINESVILLE PROGRAM INCOME 1031RE	206197

College/Department/Investigator/Sponsor	% Credit OSP	Total Amount	Title
SMALL BUSINESS ADMINISTRATION	100	154	SBA DEVELOPMENT CENTER FOR 2006 GAINESVILLE PROGRAM INCOME 1031RE206197
SMALL BUSINESS ADMINISTRATION	100	-35	SBA DEVELOPMENT CENTER FOR 2006 GAINESVILLE PROGRAM INCOME 1031RE206197
SMALL BUSINESS ADMINISTRATION	100	-1,328	SBA DEVELOPMENT CENTER FOR 2006 GAINESVILLE PROGRAM INCOME 1031RE206197
SMALL BUSINESS ADMINISTRATION	100	1,328	SBA DEVELOPMENT CENTER FOR 2006 GAINESVILLE PROGRAM INCOME 1031RE206197
SMALL BUSINESS ADMINISTRATION	100	1,735	SBA DEVELOPMENT CENTER FOR 2006 GWINNETT PROGRAM INCOME 1031RE206197
SMALL BUSINESS ADMINISTRATION	100	663	SBA DEVELOPMENT CENTER FOR 2006 GWINNETT PROGRAM INCOME 1031RE206197
SMALL BUSINESS ADMINISTRATION	100	1.565	SBA DEVELOPMENT CENTER FOR 2006 GWINNETT PROGRAM INCOME 1031RE206197
SMALL BUSINESS ADMINISTRATION	100	,	SBA DEVELOPMENT CENTER FOR 2006 GWINNETT PROGRAM INCOME 1031RE206197
SMALL BUSINESS ADMINISTRATION	100	2,889	SBA DEVELOPMENT CENTER FOR 2006 GWINNETT PROGRAM INCOME 1031RE206197
SMALL BUSINESS ADMINISTRATION	100	3,226	
SMALL BUSINESS ADMINISTRATION	100	,	
SMALL BUSINESS ADMINISTRATION	100	-647	SBA DEVELOPMENT CENTER FOR 2006 GWINNETT PROGRAM INCOME 1031RE206197
SMALL BUSINESS ADMINISTRATION	100		SBA DEVELOPMENT CENTER FOR 2006 GWINNETT PROGRAM INCOME 1031RE206197
		,	
SMALL BUSINESS ADMINISTRATION	100	165	SBA DEVELOPMENT CENTER FOR 2006 INTERNATIONAL TRADE PROGRAM INCOME 1031RE206197
SMALL BUSINESS ADMINISTRATION	100	163	SBA DEVELOPMENT CENTER FOR 2006 INTERNATIONAL TRADE PROGRAM INCOME 1031RE206197
SMALL BUSINESS ADMINISTRATION	100	108	1031RE206197
SMALL BUSINESS ADMINISTRATION	100	87	SBA DEVELOPMENT CENTER FOR 2006 INTERNATIONAL TRADE PROGRAM INCOME 1031RE206197
SMALL BUSINESS ADMINISTRATION	100	407	SBA DEVELOPMENT CENTER FOR 2006 INTERNATIONAL TRADE PROGRAM INCOME 1031RE206197
SMALL BUSINESS ADMINISTRATION	100	990	SBA DEVELOPMENT CENTER FOR 2006 INTERNATIONAL TRADE PROGRAM INCOME 1031RE206197
SMALL BUSINESS ADMINISTRATION	100	357	SBA DEVELOPMENT CENTER FOR 2006 INTERNATIONAL TRADE PROGRAM INCOME 1031RE206197
SMALL BUSINESS ADMINISTRATION	100	160	SBA DEVELOPMENT CENTER FOR 2006 MACON PROGRAM INCOME 1031RE206197
SMALL BUSINESS ADMINISTRATION	100	360	SBA DEVELOPMENT CENTER FOR 2006 MACON PROGRAM INCOME 1031RE206197
SMALL BUSINESS ADMINISTRATION	100	810	SBA DEVELOPMENT CENTER FOR 2006 MACON PROGRAM INCOME 1031RE206197
SMALL BUSINESS ADMINISTRATION	100	570	SBA DEVELOPMENT CENTER FOR 2006 MACON PROGRAM INCOME 1031RE206197
SMALL BUSINESS ADMINISTRATION	100	190	SBA DEVELOPMENT CENTER FOR 2006 MACON PROGRAM INCOME 1031RE206197
SMALL BUSINESS ADMINISTRATION	100	1,020	SBA DEVELOPMENT CENTER FOR 2006 MACON PROGRAM INCOME 1031RE206197
SMALL BUSINESS ADMINISTRATION	100	500	SBA DEVELOPMENT CENTER FOR 2006 MACON PROGRAM INCOME 1031RE206197
SMALL BUSINESS ADMINISTRATION	100	-80	SBA DEVELOPMENT CENTER FOR 2006 MACON PROGRAM INCOME 1031RE206197
SMALL BUSINESS ADMINISTRATION	100	461	SBA DEVELOPMENT CENTER FOR 2006 SAVANNAH PROGRAM INCOME 1031RE206197
SMALL BUSINESS ADMINISTRATION	100	2,179	SBA DEVELOPMENT CENTER FOR 2006 SAVANNAH PROGRAM INCOME 1031RE206197
SMALL BUSINESS ADMINISTRATION	100	1,545	SBA DEVELOPMENT CENTER FOR 2006 SAVANNAH PROGRAM INCOME 1031RE206197
SMALL BUSINESS ADMINISTRATION	100	1,963	SBA DEVELOPMENT CENTER FOR 2006 SAVANNAH PROGRAM INCOME 1031RE206197
SMALL BUSINESS ADMINISTRATION	100	1,334	SBA DEVELOPMENT CENTER FOR 2006 SAVANNAH PROGRAM INCOME 1031RE206197
SMALL BUSINESS ADMINISTRATION	100	1,118	SBA DEVELOPMENT CENTER FOR 2006 SAVANNAH PROGRAM INCOME 1031RE206197

College/Department/Investigator/Sponsor	% Credit OSP	Total Amount	Title
SMALL BUSINESS ADMINISTRATION	100	408	SBA DEVELOPMENT CENTER FOR 2006 SAVANNAH PROGRAM INCOME 1031RE206197
SMALL BUSINESS ADMINISTRATION	100	826	SBA DEVELOPMENT CENTER FOR 2006 SAVANNAH PROGRAM INCOME 1031RE206197
SMALL BUSINESS ADMINISTRATION	100	0	SBA DEVELOPMENT CENTER FOR 2007 STATE OFFICE PROGRAM INCOME 1031RE206197
SMALL BUSINESS ADMINISTRATION	100	50	SBA DEVELOPMENT CENTER FOR 2007 STATE OFFICE PROGRAM INCOME 1031RE206197
SMALL BUSINESS ADMINISTRATION	100	1,544	SBA DEVELOPMENT CENTER FOR 2007 STATE OFFICE PROGRAM INCOME 1031RE206197
SMALL BUSINESS ADMINISTRATION	100	648	SBA DEVELOPMENT CENTER FOR 2007 STATE OFFICE PROGRAM INCOME 1031RE206197
SMALL BUSINESS ADMINISTRATION	100	1,135	SBA DEVELOPMENT CENTER FOR 2007 STATE OFFICE PROGRAM INCOME 1031RE206197
SMALL BUSINESS ADMINISTRATION	100	1,945	SBA DEVELOPMENT CENTER FOR 2007 STATE OFFICE PROGRAM INCOME 1031RE206197
SMALL BUSINESS ADMINISTRATION	100	833	SBA DEVELOPMENT CENTER FOR 2007 STATE OFFICE PROGRAM INCOME 1031RE206197
SMALL BUSINESS ADMINISTRATION	100	936	SBA DEVELOPMENT CENTER FOR 2007 STATE OFFICE PROGRAM INCOME 1031RE206197
SMALL BUSINESS ADMINISTRATION	100	120	SBA DEVELOPMENT CENTER FOR 2007 STATE OFFICE PROGRAM INCOME 1031RE206197
SMALL BUSINESS ADMINISTRATION	100	460	SBA DEVELOPMENT CENTER FOR 2007 STATE OFFICE PROGRAM INCOME 1031RE206197
SMALL BUSINESS ADMINISTRATION	100	100	SBA DEVELOPMENT CENTER FOR 2007 STATE OFFICE PROGRAM INCOME 1031RE206197
SMALL BUSINESS ADMINISTRATION	100	3,087	SBA DEVELOPMENT CENTER FOR 2007 STATE OFFICE PROGRAM INCOME 1031RE206197
SMALL BUSINESS ADMINISTRATION	100	1,229	SBA DEVELOPMENT CENTER FOR 2007 STATE OFFICE PROGRAM INCOME 1031RE206197
SMALL BUSINESS ADMINISTRATION	100	2,388	SBA DEVELOPMENT CENTER FOR 2007 STATE OFFICE PROGRAM INCOME 1031RE206197
SMALL BUSINESS ADMINISTRATION	100	690	SBA DEVELOPMENT CENTER FOR 2007 STATE OFFICE PROGRAM INCOME 1031RE206197
SMALL BUSINESS ADMINISTRATION	100	661	SBA DEVELOPMENT CENTER FOR 2007 STATE OFFICE PROGRAM INCOME 1031RE206197
SMALL BUSINESS ADMINISTRATION	100	708	SBA DEVELOPMENT CENTER FOR 2007 STATE OFFICE PROGRAM INCOME 1031RE206197
SMALL BUSINESS ADMINISTRATION	100	3,127	SBA DEVELOPMENT CENTER FOR 2007 STATE OFFICE PROGRAM INCOME 1031RE206197
SMALL BUSINESS ADMINISTRATION	100	820	SBA DEVELOPMENT CENTER FOR 2007 STATE OFFICE PROGRAM INCOME 1031RE206197
SMALL BUSINESS ADMINISTRATION	100	1,017	SBA DEVELOPMENT CENTER FOR 2007 STATE OFFICE PROGRAM INCOME 1031RE206197
SMALL BUSINESS ADMINISTRATION	100	1,480	SBA DEVELOPMENT CENTER FOR 2007 STATE OFFICE PROGRAM INCOME 1031RE206197
SMALL BUSINESS ADMINISTRATION	100	1,728	SBA DEVELOPMENT CENTER FOR 2007 STATE OFFICE PROGRAM INCOME 1031RE206197
SMALL BUSINESS ADMINISTRATION	100	3,101	SBA DEVELOPMENT CENTER FOR 2007 STATE OFFICE PROGRAM INCOME 1031RE206197
SMALL BUSINESS ADMINISTRATION	100	765	SBA DEVELOPMENT CENTER FOR 2007 STATE OFFICE PROGRAM INCOME 1031RE206197
SMALL BUSINESS ADMINISTRATION	100	1,824	SBA DEVELOPMENT CENTER FOR 2007 STATE OFFICE PROGRAM INCOME 1031RE206197
SMALL BUSINESS ADMINISTRATION	100	210	SBA DEVELOPMENT CENTER FOR 2007 STATE OFFICE PROGRAM INCOME 1031RE206197
SMALL BUSINESS ADMINISTRATION	100	335	SBA DEVELOPMENT CENTER FOR 2007 STATE OFFICE PROGRAM INCOME 1031RE206197
SMALL BUSINESS ADMINISTRATION	100	1,285	SBA DEVELOPMENT CENTER FOR 2007 STATE OFFICE PROGRAM INCOME 1031RE206197
SMALL BUSINESS ADMINISTRATION	100	735	SBA DEVELOPMENT CENTER FOR 2007 STATE OFFICE PROGRAM INCOME 1031RE206197
SMALL BUSINESS ADMINISTRATION	100	107	SBA DEVELOPMENT CENTER FOR 2007 STATE OFFICE PROGRAM INCOME 1031RE206197
SMALL BUSINESS ADMINISTRATION	100	953	SBA DEVELOPMENT CENTER FOR 2007 STATE OFFICE PROGRAM INCOME 1031RE206197
SMALL BUSINESS ADMINISTRATION	100	1,328	SBA DEVELOPMENT CENTER FOR 2007 STATE OFFICE PROGRAM INCOME 1031RE206197

ollege/Department/Investigator/Sponsor	% Credit OSP	Total Amount	Title
SMALL BUSINESS ADMINISTRATION	100	1,099	SBA DEVELOPMENT CENTER FOR 2007 STATE OFFICE PROGRAM INCOME 1031RE206197
SMALL BUSINESS ADMINISTRATION	100	1,734	SBA DEVELOPMENT CENTER FOR 2007 STATE OFFICE PROGRAM INCOME 1031RE206197
SMALL BUSINESS ADMINISTRATION	100	1,556	SBA DEVELOPMENT CENTER FOR 2007 STATE OFFICE PROGRAM INCOME 1031RE206197
SMALL BUSINESS ADMINISTRATION	100	1,344	SBA DEVELOPMENT CENTER FOR 2007 STATE OFFICE PROGRAM INCOME 1031RE206197
SMALL BUSINESS ADMINISTRATION	100	2,015	SBA DEVELOPMENT CENTER FOR 2007 STATE OFFICE PROGRAM INCOME 1031RE206197
SMALL BUSINESS ADMINISTRATION	100	1,084	SBA DEVELOPMENT CENTER FOR 2007 STATE OFFICE PROGRAM INCOME 1031RE206197
SMALL BUSINESS ADMINISTRATION	100	-99	SBA DEVELOPMENT CENTER FOR 2007 STATE OFFICE PROGRAM INCOME 1031RE206197
SMALL BUSINESS ADMINISTRATION	100	460	SBA DEVELOPMENT CENTER FOR 2007 STATE OFFICE PROGRAM INCOME 1031RE206197
SMALL BUSINESS ADMINISTRATION	100	2,237	SBA DEVELOPMENT CENTER FOR 2007 STATE OFFICE PROGRAM INCOME 1031RE206197
SMALL BUSINESS ADMINISTRATION	100	3,160	SBA DEVELOPMENT CENTER FOR 2007 STATE OFFICE PROGRAM INCOME 1031RE206197
SMALL BUSINESS ADMINISTRATION	100	365	SBA DEVELOPMENT CENTER FOR 2007 STATE OFFICE PROGRAM INCOME 1031RE206197
SMALL BUSINESS ADMINISTRATION	100	738	SBA DEVELOPMENT CENTER FOR 2007 STATE OFFICE PROGRAM INCOME 1031RE206197
SMALL BUSINESS ADMINISTRATION	100	1,810	SBA DEVELOPMENT CENTER FOR 2007 STATE OFFICE PROGRAM INCOME 1031RE206197
SMALL BUSINESS ADMINISTRATION	100	268	SBA DEVELOPMENT CENTER FOR 2007 STATE OFFICE PROGRAM INCOME 1031RE206197
SMALL BUSINESS ADMINISTRATION	100	2,748	SBA DEVELOPMENT CENTER FOR 2007 STATE OFFICE PROGRAM INCOME 1031RE206197
SMALL BUSINESS ADMINISTRATION	100	2,705	SBA DEVELOPMENT CENTER FOR 2007 STATE OFFICE PROGRAM INCOME 1031RE206197
SMALL BUSINESS ADMINISTRATION	100	660	SBA DEVELOPMENT CENTER FOR 2007 STATE OFFICE PROGRAM INCOME 1031RE206197
SMALL BUSINESS ADMINISTRATION	100	1,610	SBA DEVELOPMENT CENTER FOR 2007 STATE OFFICE PROGRAM INCOME 1031RE206197
SMALL BUSINESS ADMINISTRATION	100	2,544	SBA DEVELOPMENT CENTER FOR 2007 STATE OFFICE PROGRAM INCOME 1031RE206197
SMALL BUSINESS ADMINISTRATION	100	2,034	SBA DEVELOPMENT CENTER FOR 2007 STATE OFFICE PROGRAM INCOME 1031RE206197
SMALL BUSINESS ADMINISTRATION	100	3,568	SBA DEVELOPMENT CENTER FOR 2007 STATE OFFICE PROGRAM INCOME 1031RE206197
SMALL BUSINESS ADMINISTRATION	100	525	SBA DEVELOPMENT CENTER FOR 2007 STATE OFFICE PROGRAM INCOME 1031RE206197
SMALL BUSINESS ADMINISTRATION	100	381	SBA DEVELOPMENT CENTER FOR 2007 STATE OFFICE PROGRAM INCOME 1031RE206197
SMALL BUSINESS ADMINISTRATION	100	192	SBA DEVELOPMENT CENTER FOR 2007 STATE OFFICE PROGRAM INCOME 1031RE206197
SMALL BUSINESS ADMINISTRATION	100	108	SBA DEVELOPMENT CENTER FOR 2007 STATE OFFICE PROGRAM INCOME 1031RE206197
SMALL BUSINESS ADMINISTRATION	100	700,000	SMALL BUSINESS DEVELOPMENT CENTER 2007
SMALL BUSINESS ADMINISTRATION	100		SMALL BUSINESS DEVELOPMENT CENTER 2007
SMALL BUSINESS ADMINISTRATION	100		SMALL BUSINESS DEVELOPMENT CENTER 2007
LOGAN JR, HENRY H			
SMALL BUSINESS ADMINISTRATION	100	771	SBA DEVELOPMENT CENTER FOR 2004- DECATUR
SMALL BUSINESS ADMINISTRATION	100	-771	SBA DEVELOPMENT CENTER FOR 2004- DECATUR
SMALL BUSINESS ADMINISTRATION	100	-18	SBA DEVELOPMENT CENTER FOR 2005-MACON PROGRAM INCOME FOR

	% Credit	Total	
College/Department/Investigator/Sponsor	OSP	Amount	Title
VPPSO & ASSOCIATE PROVOST			
AMES, GLENN C W			
HIGHER EDUCATION FOR DEVELOPMT	45	100,000	TEACHERS TRAINING TEACHERS: A MEXICO-U.S. HIGHER EDUCATION PARTERNSHIP TO IMPROVE SCIENCE, ENGLISH AND MATHEMATICS EDUCATION
DUNNING, ARTHUR N			
BD OF REGENTS/UNIV SYS OF GA	100	46,305	INTELLECTUAL CAPITAL PARTNERSHIP (ICAPP)
BD OF REGENTS/UNIV SYS OF GA	100		INTELLECTUAL CAPITAL PARTNERSHIP (ICAPP)
VP FOR RESEARCH UNITS			
BIOMED & HEALTH SCI INSTITUTE			
DAILEY JR, HARRY A			
UOFGA FOUNDATION	100	50,000	UGAF BHSI FRANKLIN FND COVERDELL NEUROIMAGINH 50G1340 9813400
UOFGA FOUNDATION	100	-755	UGAF BHSI FRANKLIN FND COVERDELL NEUROIMAGINH 50G1340 9813400
UOFGA FOUNDATION	100	-300	UGAF BHSI FRANKLIN FND COVERDELL NEUROIMAGINH 50G1340 9813400
COMPLEX CARBOHYDRATE CENTER			
ALBERSHEIM, PETER			
US DEPARTMENT OF ENERGY	50	647,982	CENTER FOR PLANT AND MICROBIAL COMPLEX CARBOHYDRATES
US DEPARTMENT OF ENERGY	34	165,000	STRUCTURES AND FUNCTIONS OF OLIGOSACCHARINS
AZADI BARACTOO			
AZADI, PARASTOO			
NATIONAL INSTITUTES OF HEALTH	16	, ,	INTEGRATED TECHNOLOGY RESOURCE FOR BIOMEDICAL GLYCOMICS
UNIVERSITY OF TOLEDO	100	18,954	INNATE CELLULAR LECTIN-MEDIATED BINDING OF XENOGENEIC ANTIGENS
DAR DEVER MAOR			
BAR-PELED, MAOR NATIONAL SCIENCE FOUNDATION	100	100.000	ROLE OF UDP-RHAMNOSE AND UDP-GALACTURONIC ACID BIOSYNTHETIC GENES IN
NATIONAL SCIENCE FOUNDATION	100	199,999	PECTIN SYNTHESIS
BERGMANN, CARL W			
MUSCULAR DYSTROPHY ASSN INC	25	93 224	GLYCAN SITE-MAPPING AND CHARACTERIZATION OF ALPHA-DYSTROGLYCAN
Medecal Republication and the second	23	75,221	GET CHANGIE MANTENOTINE CHARACTERIZATION OF THE THE DIGITOGET CAN
US DEPARTMENT OF ENERGY	33	165,000	STRUCTURES AND FUNCTIONS OF OLIGOSACCHARINS
BOONS, GERARDUS JOSEPHUS			
NATIONAL INSTITUTES OF HEALTH	20	1,162,405	RESEARCH RESOURCE FOR INTERGRATED GLYCOTECHNOLOGY
NATIONAL INSTITUTES OF HEALTH	20	248,464	RESEARCH RESOURCE FOR INTERGRATED GLYCOTECHNOLOGY
NATIONAL INSTITUTES OF HEALTH	100	342,327	CELLULAR ACTIVATION INDUCED MULTIVALENT LIGANDS
NATIONAL INSTITUTES OF HEALTH	100	73,173	CELLULAR ACTIVATION INDUCED MULTIVALENT LIGANDS
NATIONAL INSTITUTES OF HEALTH	50	471,996	MANNOSIDASE INHIBITORS AS THERAPEUTICS FOR GLYCOPROTEIN MISFOLDING DISEASES
NATIONAL INSTITUTES OF HEALTH	67	330,440	ELUCIDATING STRUCTURE-FUNCTION RELATIONSHIPS OF LIPID A:A SYNTHETIC APPROACH
NATIONAL INSTITUTES OF HEALTH	100	262,550	A FULLY SYNTHETIC CARBOHYDRATE-BASED CANCER VACCINE
NATIONAL INSTITUTES OF HEALTH	100	72,201	A FULLY SYNTHETIC CARBOHYDRATE-BASED CANCER VACCINE
NATIONAL SCIENCE FOUNDATION	33	1,016,653	A MONOCLONAL ANTIBODY TOOLKIT FOR FUNCTIONAL GENOMICS OF PLANT CELL WALLS
CARLSON, RUSSELL W			
UOFGA RESEARCH FOUNDATION INC	100	1,592	TO DISBURSE FUNDS EARNED FROM ROYALTY TO THE INVENTORS RESEARCH PROJECT.
UOFGA RESEARCH FOUNDATION INC	100	1,559	TO DISBURSE FUNDS EARNED FROM ROYALTY TO THE INVENTORS RESEARCH PROJECT.
DALTON, STEPHEN			
UOFGA FOUNDATION	100	110,000	UGA FOUNDATION GRA CHAIR MCB DALTON 40R8060 7180600

Department/Investigator/Sponsor	% Credit OSP	Total Amount	Title
DARVILL, ALAN			
ARCH FOUNDATION	100	166,500	ARCH FOUNDATION COUSINS CCRC GRADUATE FELLOWSHIP A881580
US DEPARTMENT OF ENERGY	50		CENTER FOR PLANT AND MICROBIAL COMPLEX CARBOHYDRATES
VARIOUS-INCOME	100	,	VARIOUS RESEARCH GIFTS
HAHN, MICHAEL G			
NATIONAL SCIENCE FOUNDATION	34	1,016,653	A MONOCLONAL ANTIBODY TOOLKIT FOR FUNCTIONAL GENOMICS OF PLANT CEL WALLS
NATIONAL SCIENCE FOUNDATION	35	171,573	DISSECTING THE MOLECULAR MECHANISM OF PECTIN SYNTHESIS IN ARABIDOPSIS
LIVE, DAVID H			
NATIONAL INSTITUTES OF HEALTH	100	216,543	STRUCTURAL BIOLOGY OF CELL SURFACE MUCIN DOMAINS
MOHNEN, DEBRA			
MICHIGAN STATE UNIVERSITY	100	45,000	PLANT CELL WALL BIOSYNTHESIS RESEARCH NETWORK
NATIONAL SCIENCE FOUNDATION	65	171,573	DISSECTING THE MOLECULAR MECHANISM OF PECTIN SYNTHESIS IN ARABIDOPSIS
US DEPARTMENT OF AGRICULTURE	100	395,867	PROBING THE STRUCTURE AND FUNCTION OF PECTIN BIOSYNTHETIC COMPLEXES
MOREMEN, KELLEY W			
AMICUS THERAPEUTICS, INC.	100	150,000	CHARACTERIZE THE INTERACTIONS OF PHARMALOGICAL CHAPERONES WITH VAR
			PROTEINS AND ASSESS CELLULAR PATHOLOGY IN PATIENT CELL MODELS
NATIONAL INSTITUTES OF HEALTH	16	1,235,108	INTEGRATED TECHNOLOGY RESOURCE FOR BIOMEDICAL GLYCOMICS
NATIONAL INSTITUTES OF HEALTH	20	1,162,405	RESEARCH RESOURCE FOR INTERGRATED GLYCOTECHNOLOGY
NATIONAL INSTITUTES OF HEALTH	20	248,464	RESEARCH RESOURCE FOR INTERGRATED GLYCOTECHNOLOGY
NATIONAL INSTITUTES OF HEALTH	100	300,081	MANNOSIDASES IN GLYCOPROTEIN BIOSYNTHESIS AND CATABOLISM
NATIONAL INSTITUTES OF HEALTH	50	471,996	MANNOSIDASE INHIBITORS AS THERAPEUTICS FOR GLYCOPROTEIN MISFOLDING DISEASES
ONEILL, MALCOLM			
NATIONAL SCIENCE FOUNDATION	10	1.016.653	A MONOCLONAL ANTIBODY TOOLKIT FOR FUNCTIONAL GENOMICS OF PLANT CEL
NATIONAL SCIENCE FOUNDATION	10	1,010,033	WALLS
ORLANDO, RONALD C			
NATIONAL INSTITUTES OF HEALTH	16	1,235,108	INTEGRATED TECHNOLOGY RESOURCE FOR BIOMEDICAL GLYCOMICS
NATIONAL INSTITUTES OF HEALTH	20	1,162,405	RESEARCH RESOURCE FOR INTERGRATED GLYCOTECHNOLOGY
NATIONAL INSTITUTES OF HEALTH	20	248,464	RESEARCH RESOURCE FOR INTERGRATED GLYCOTECHNOLOGY
PATEL, GORDHAN L			
UOFGA RESEARCH FOUNDATION INC	100	539	PIRF CCRC
UOFGA RESEARCH FOUNDATION INC	100	82	PIRF CCRC
UOFGA RESEARCH FOUNDATION INC	100	1,652	PIRF CCRC
UOFGA RESEARCH FOUNDATION INC	100	1,607	PIRF CCRC
PIERCE, JAMES MICHAEL			
EMORY UNIVERSITY	50	5,000	PILOT: IDENTIFICATION OF GLYCOPROTEINS AS MARKERS FOR PROSTATIC CARCI
NATIONAL INSTITUTES OF HEALTH	100	1,235,423	INTEGRATED TECHNOLOGY RESOURCE FOR BIOMEDICAL GLYCOMICS
NATIONAL INSTITUTES OF HEALTH	20		INTEGRATED TECHNOLOGY RESOURCE FOR BIOMEDICAL GLYCOMICS
NATIONAL INSTITUTES OF HEALTH	100	287,228	GLCNACTV REGULATION OF CELL SURFACE STRUCTURE/ FUNCTION
NATIONAL INSTITUTES OF HEALTH	100	61,395	GLCNACTV REGULATION OF CELL SURFACE STRUCTURE/ FUNCTION
NATIONAL INSTITUTES OF HEALTH	100	3,180	INTEGRATED TECHNOLOGY RESOURCE FOR BIOMEDICAL GLYCOMICS COMPANION
	100	1,450	PROGRAM INCOME ACCOUNT INTEGRATED TECHNOLOGY RESOURCE FOR BIOMEDICAL GLYCOMICS COMPANION PROGRAM INCOME ACCOUNT
NATIONAL INSTITUTES OF HEALTH			PROGRAM INCOME ACCOUNT
	100	539	ROYALTY RSCH/PIERCE
NATIONAL INSTITUTES OF HEALTH UOFGA RESEARCH FOUNDATION INC UOFGA RESEARCH FOUNDATION INC	100 100		ROYALTY RSCH/PIERCE ROYALTY RSCH/PIERCE
UOFGA RESEARCH FOUNDATION INC		82	

ge/Department/Investigator/Sponsor	% Credit OSP	Total Amount	Title
	352	·····ount	
PRESTEGARD, JAMES ALBERTA HERITAGE FDN MED RESCH	100	1.071	SOLUTION STRUCTURE OF THE CANCER PROMOTER N-ACETYLGLUCOSAMINYL
ALDERIA REKITAGE FUN MED RESCR	100	-1,0/1	TRANSFERASE V AND ITS INTERACTIONS WITH UDP-GLCNAC AND OTHER OLIGOSACCHARIDES
ALBERTA HERITAGE FDN MED RESCH	100	-979	SOLUTION STRUCTURE OF THE CANCER PROMOTER N-ACETYLGLUCOSAMINYL TRANSFERASE V AND ITS INTERACTIONS WITH UDP-GLCNAC AND OTHER OLIGOSACCHARIDES
ALBERTA HERITAGE FDN MED RESCH	100	10,000	SOLUTION STRUCTURE OF THE CANCER PROMOTER N-ACETYLGLUCOSAMINYL TRANSFERASE V AND ITS INTERACTIONS WITH UDP-GLCNAC AND OTHER OLIGOSACCHARIDES
NATIONAL INSTITUTES OF HEALTH	100	282,794	SOUTHEAST COLLABORATORY FOR HIGH-FIELD BIOMOLECULAR NMR
NATIONAL INSTITUTES OF HEALTH	100	355,856	NMR INVESTIGATIONS OF CELL SURFACE OLIGOSACCHARIDE
NATIONAL INSTITUTES OF HEALTH	20	1,162,405	RESEARCH RESOURCE FOR INTERGRATED GLYCOTECHNOLOGY
NATIONAL INSTITUTES OF HEALTH	20	248,464	RESEARCH RESOURCE FOR INTERGRATED GLYCOTECHNOLOGY
NATIONAL INSTITUTES OF HEALTH	100	287,030	NMR APPROACHES TO MEMBRANE ASSOCIATED ARF STRUCTURES
NATIONAL INSTITUTES OF HEALTH	15	280,250	STRUCTURE PREDICTION OF HELICAL TRANSMEMBRANE PROTEINS
RUTGERS UNIVERSITY	100	246,476	STRUCTURAL GENOMICS OF EUKARYOTIC DOMAIN FAMILIES
UOFGA FOUNDATION	100	100,000	UGA FOUNDATION-EMINENT SCHOLAR PRESTEGARD 40R1110
STEET, RICHARD			
AMERICAN HEART ASSN	100	206,921	IDENTIFICATION AND CHARACTERIZATION OF NOVEL CONGENITAL DISORDERS OF GLYCOSYLATION
UOFGA RESEARCH FOUNDATION INC	100	250,000	STARTUP FUNDS FOR RICHARD STEET
TIEMEYER, MICHAEL			
MUSCULAR DYSTROPHY ASSN INC	25	93,224	GLYCAN SITE-MAPPING AND CHARACTERIZATION OF ALPHA-DYSTROGLYCAN
WANG, LIANCHUN			
AMERICAN HEALTH ASST FDN	100	60,000	ENDOTHELIAL HEPARAN SULFATE REGULATES FIBRINOLYSIS
UOFGA RESEARCH FOUNDATION INC	100	125,000	STARTUP FUNDS LIACHUN WANG
WELLS, ROBERT LANCE			
AMERICAN HEART ASSN	100		DEFINING THE IMPACT OF NUTRIENTS AND HORMONES ON ADIPOCYTOKINE SECRETION (NATIONAL AHA)
BRESAGEN/CYTOGENESIS	100		HUMAN ES CELL SUB-PROTEOMES
EMORY UNIVERSITY	50	5,000	PILOT: IDENTIFICATION OF GLYCOPROTEINS AS MARKERS FOR PROSTATIC CARCING
GEORGIA CANCER COALITION	100		NUCLEAR AND CYTOSOLIC PROTEIN GLYCOSYLATION IN CANCER
MUSCULAR DYSTROPHY ASSN INC	50	93,224	GLYCAN SITE-MAPPING AND CHARACTERIZATION OF ALPHA-DYSTROGLYCAN
NATIONAL INSTITUTES OF HEALTH	10	179,028	REGULATING MICROBIAL BIOFILM FORMATION: A NOVEL PROKARYOTIC MULTI-PROTEIN COMPLEX
NATIONAL INSTITUTES OF HEALTH	92	292,875	ROLE OF O-GLCNAC IN METABOLIC SIGNALING
WOODS, ROBERT J			
NATIONAL INSTITUTES OF HEALTH	20	, - ,	RESEARCH RESOURCE FOR INTERGRATED GLYCOTECHNOLOGY
NATIONAL INSTITUTES OF HEALTH	20	248,464	RESEARCH RESOURCE FOR INTERGRATED GLYCOTECHNOLOGY
WU, SHENG-CHENG			
US DEPARTMENT OF ENERGY	33	165,000	STRUCTURES AND FUNCTIONS OF OLIGOSACCHARINS
YORK, WILLIAM S			
NATIONAL INSTITUTES OF HEALTH	16	1,235,108	INTEGRATED TECHNOLOGY RESOURCE FOR BIOMEDICAL GLYCOMICS
NATIONAL SCIENCE FOUNDATION	10	1,016,653	A MONOCLONAL ANTIBODY TOOLKIT FOR FUNCTIONAL GENOMICS OF PLANT CELL WALLS
CTR APPLIED GEN TECH - RI			
GINGLE, ALAN R			
IOWA STATE UNIVERSITY	15	197,384	GENOME EVOLUTION IN DIPLOID AN POLYPLOID COTTON
PATERSON, ANDREW H			
INTNATL CONS SUGARCANE BIO-US	100	5	INTEGRATION OF SUGARCANE RFLPS, ESTS, BACS INTO A GENE MAP

	% Credit	Total	
College/Department/Investigator/Sponsor	OSP	Amount	Title
IOWA STATE UNIVERSITY	90	340.051	COMPARATIVE EVOLUTIONARY GENOMICS OF COTTON (NSF)
UNIV OF MISSOURI-COLUMBIA	100		TOWARD UNRAVELING THE MORPHOLOGICAL PLASTICITY AND GENOME REDUNDANC' OF BRASSICA OLERACA
US GOLF ASSOCIATION	100	30,000	ACCELERATED DISCOVERY OF CYNODON GENES AND DNA MARKERS BY CDNA SEQUENCING
VARIOUS-INCOME	100	9,854	VARIOUS INCOME - DISCRETIONARY - DR PATERSON
CTR FOR APPLIED ISOTOPE STUDY			
NOAKES, JOHN E			
UNIVERSITY OF MISSISSIPPI	50	189,507	GENOMIC AND LIPID BIOMARKER MONITORING OF MICROBIAL COMMUNITIES AFFECTING THE FORMATION AND DEGRADATION OF GAS HYDRATE IN THE GULF OF MEXICO
VARIOUS-INCOME	100	3,000	ISOTOPIC ANALYSIS OF FLAVORS AND EXTRACTS
NOAKES, SCOTT EDWARD			
AMERICAN PETROLEUM INSTITUTE	100	17,325	FIELD SIMULATION FOR GAMMA DETECTION
CH2M HILL INC	100	85,614	AREAL MAPPING OF SEDIMENT CHEMISTRY AT THE PROPOSED GULFPORT, MISSISSIPPI, ODMDS
CTR TROP EMERGING GLOB DISEASE COLLEY, DANIEL G			
NATIONAL INSTITUTES OF HEALTH	100	132,372	STRENGTHENING BIOMEDICAL RESEARCH CAPACITY IN KENYA
INSTITUTE FOR BEHAVIORAL RSCH			
BEACH, STEVEN R. H.			
FLORIDA STATE UNIVERSITY	100	122,711	EFFICACY OF PROGRAM FOR STRONG AFRICAN AMERICAN MARRIAGES (DHHS)
US DEPT OF HEALTH & HUMAN SVCS	100	492,002	STRONG AFRICAN AMERICAN FATHERS IN HEALTHY MARRIAGES: A RANDOMIZED CONTROLLED TRIAL WITH RURAL FAMILIES
BRODY, GENE H			
IOWA STATE UNIVERSITY	50	-245,885	NIMH CENTER FOR RESEARCH IN RURAL MENTAL HEALTH: FAMILY & COMMUNITY HEALTH STUDY
IOWA STATE UNIVERSITY	50	112,130	NIMH CENTER FOR RESEARCH IN RURAL MENTAL HEALTH: FAMILY & COMMUNITY HEALTH STUDY
DUCHARME, LORI			
MOREHOUSE SCHOOL OF MEDICINE	100	15,953	EVALUATION ACTIVITIES FOR SOUTHEAST ATTC
NATIONAL INSTITUTES OF HEALTH	34	179,677	COMPARISON OF METHADONE UNITS WITHIN AND OUTSIDE THE CTN
ROBERT WOOD JOHNSON FOUNDATION	50	30,849	STATE POLICIES AND ADOPTION OF BUPRENORPHINE
JOHNSON, J AARON			
MERCER UNIVERSITY	100	5,606	THE GEORGIA-TEXAS IMPROVING BREIF INTERVENTION PROJECT
NATIONAL INSTITUTES OF HEALTH	33	179,677	COMPARISON OF METHADONE UNITS WITHIN AND OUTSIDE THE CTN
ROBERT WOOD JOHNSON FOUNDATION	50	30,849	STATE POLICIES AND ADOPTION OF BUPRENORPHINE
VARIOUS-INDIVIDUALS	100	20,020	THE INFLUENCE OF FIRM PREFERENCES ON THE ALLOCATION OF CONTROL RIGHTS IN BIOPHARMACEUTICAL ALLIANCES
KNUDSEN, HANNAH KATHRYN			
NATIONAL INSTITUTES OF HEALTH	1	305,515	SMOKING CESSATION PRACTICES IN COMMUNITY TX PROGRAMS
KOGAN, STEVEN MILES			
NATIONAL INSTITUTES OF HEALTH	34	166,497	HIV RISK BEHAVIOR IN OUT-OF-SCHOOL RURAL AF. AM. YOUNG ADULTS
NATIONAL INSTITUTES OF HEALTH	33	812,123	PREVENTING SUBSTANCE USE AND RISKY BEHAVIOR AMONG RURAL AFRICAN AMERICAN YOUTH
WILLIAM T GRANT FOUNDATION	33	213,997	INFORMAL MENTORING, RURAL AFRICAN AMERICAN EMERGING ADULTS AND SUBSTANCE USE
MONROE, CARLA			
SPENCER FOUNDATION	100	40,000	WHY ARE BLACK MALES DISCIPLINED - PATTERNS, PERCEPTIONS AND CONSEQUENCES OF THE DISCIPLINE GAP IN BLACK SUBURBIA

MARINE INSTITUTE

lege/Department/Investigator/Sponsor	% Credit OSP	Total Amount	Title
ALBERTS, JAMES J	100	20.200	WARRING BAGOARS
GA DEPT OF NATURAL RESOURCES	100		VARIOUS INCOME
GA DEPT OF NATURAL RESOURCES	100		VARIOUS INCOME
GA DEPT OF NATURAL RESOURCES	100	,	VARIOUS INCOME
GA DEPT OF NATURAL RESOURCES	100		VARIOUS INCOME
GA DEPT OF NATURAL RESOURCES	100		VARIOUS INCOME
GA DEPT OF NATURAL RESOURCES	100	,	VARIOUS INCOME
GA DEPT OF NATURAL RESOURCES	100	21,670	VARIOUS INCOME
BOOTH, MELISSA G			
US DEPARTMENT OF AGRICULTURE	5	24,843	ASSESSMENT OF THE FOREST SPECIES COMPOSITIONAL CHANGES ASSOCIATED WITH RED BAY DISEASE
EFFLER, REBECCA S			
US DEPARTMENT OF AGRICULTURE	95	24,843	ASSESSMENT OF THE FOREST SPECIES COMPOSITIONAL CHANGES ASSOCIATED WITH RED BAY DISEASE
KNEIB, RONALD T			
UNIVERSITY OF MIAMI	100	-62,660	FUNCTIONAL GENOMICS: INTERACTION AMONG ECOLOGY, POPULATION BIOLOGY AND GENE EXPRESSION
SAVANNAH RIVER ECOLOGY LAB			
AKRE, THOMAS S B			
US DEPARTMENT OF INTERIOR	33	-78	TURTLE MANAGEMENT ON NATIONAL WILDLIFE REFUGES
ANDREWS, KIMBERLY M			
PALMETTO BLUFF CONSERVANCY	50	-40,494	INVESTIGATING THE EFFECTS OF RECREATIONAL AND RESIDENTIAL DEVELOPMENT SNAKE MOVEMENT PATTERNS AND SURVIVORSHIP AND HERPETOFAUNAL
PALMETTO BLUFF CONSERVANCY	50	-500	INVESTIGATING THE EFFECTS OF RECREATIONAL AND RESIDENTIAL DEVELOPMENT SNAKE MOVEMENT PATTERNS AND SURVIVORSHIP AND HERPETOFAUNAL
PALMETTO BLUFF CONSERVANCY	50	75,000	INVESTIGATING THE EFFECTS OF RECREATIONAL AND RESIDENTIAL DEVELOPMENT SNAKE MOVEMENT PATTERNS AND SURVIVORSHIP AND HERPETOFAUNAL
ADMITA OF AVAILABLE			
ARMITAGE, ALLAN M UOFGA RESEARCH FOUNDATION INC	100	49,160	DEV AND INTRO OF LANDSCAPE TAXA TO THE ORNAMENTAL INDUSTRY
BERTSCH, PAUL M			
US DEPARTMENT OF ENERGY	100	-121,396	ECOLOGICAL RESEARCH ON THE SAVANNAH RIVER SITE
US DEPARTMENT OF ENERGY	100	-573,880	SAVANNAH RIVER ECOLOGY LABORATORY PROGRAM
US DEPARTMENT OF ENERGY	100	29,100	SAVANNAH RIVER ECOLOGY LABORATORY PROGRAM
US DEPARTMENT OF ENERGY	100	253,000	SAVANNAH RIVER ECOLOGY LABORATORY PROGRAM
US DEPARTMENT OF ENERGY	100	330,000	SAVANNAH RIVER ECOLOGY LABORATORY PROGRAM
US DEPARTMENT OF ENERGY	100	-9,963	SAVANNAH RIVER ECOLOGY LABORATORY PROGRAM
US DEPARTMENT OF ENERGY	100	5,000	SAVANNAH RIVER ECOLOGY LABORATORY PROGRAM
US DEPARTMENT OF ENERGY	100	695,276	SAVANNAH RIVER ECOLOGY LABORATORY PROGRAM
US DEPARTMENT OF ENERGY	100	330,000	SAVANNAH RIVER ECOLOGY LABORATORY PROGRAM
US DEPARTMENT OF ENERGY	100	9,963	SAVANNAH RIVER ECOLOGY LABORATORY PROGRAM
US DEPARTMENT OF ENERGY	100	995,000	SAVANNAH RIVER ECOLOGY LABORATORY PROGRAM
US DEPARTMENT OF ENERGY	100	350,000	SAVANNAH RIVER ECOLOGY LABORATORY PROGRAM
US DEPARTMENT OF ENERGY	100	41,400	SAVANNAH RIVER ECOLOGY LABORATORY PROGRAM
US ENVIRONMENTAL PROTECTN AGCY	15	397,009	THE FATE AND EFFECTS OF NANOSIZED METAL PARTICLES ALONG A SIMULATED TERRESTRIAL FOOD CHAIN INVESTIGATED USING GENOMIC & MICROSPECTROSCOPIC TECHNIQUES
VARIOUS-INCOME	100	8,913	VARIOUS INCOME
VARIOUS-INCOME	100	30,019	VARIOUS INCOME
	100	52,849	VARIOUS INCOME
VARIOUS-INCOME			
VARIOUS-INCOME VARIOUS-INCOME	100	-38,752	VARIOUS INCOME
			VARIOUS INCOME VARIOUS INCOME

	% Credit	Total	
ge/Department/Investigator/Sponsor	OSP	Amount	Title
VARIOUS-INCOME	100	32.276	VARIOUS INCOME
VARIOUS-INCOME	100		VARIOUS INCOME
VARIOUS-INCOME	100		VARIOUS INCOME
VARIOUS-INCOME VARIOUS-INCOME	100		VARIOUS INCOME VARIOUS INCOME
		,	
BRISBIN JR, I LEHR	100	0.4.04.	
AUGUSTA-RICHMOND COUNTY CONSOL	100	96,065	ECOLOGICAL STUDIES OF BIRDS IN THE VICINITY OF THE AUGUSTA REGIONAL AIRF AT BUSH FIELD AND THE MESSERLY WASTEWATER TREATMENT PLANT
UOFGA FOUNDATION	100	1,580	UGA FOUNDATION SREL CANINE RESEARCH BRISBIN 50R2090 9120900
BRYAN JR, ALBERT L			
US DEPARTMENT OF INTERIOR	100	8,496	DETERMINATION OF WOOD STORK COLONY BREEDING SUCCESS ON KINGS BAY NA SUBMARINE BASE
BUHLMANN, KURT A			
CESU - PIEDMONT	33	81,000	DEVELOPMENT OF AMPHIBIAN MONITORING METHODOLOGIES FOR THE GULF COAS NETWORK (CESU)
US DEPARTMENT OF INTERIOR	33	-78	TURTLE MANAGEMENT ON NATIONAL WILDLIFE REFUGES
WORLD WILDLIFE FUND	50	2,000	GIS MAPPING PROJECT WITH TURTLES
GIBBONS, J WHITFIELD			
CESU - PIEDMONT	34	81,000	DEVELOPMENT OF AMPHIBIAN MONITORING METHODOLOGIES FOR THE GULF COANETWORK (CESU)
NATIONAL SCIENCE FOUNDATION	100	53,288	COLLABORATIVE RESEARCH: LAND-USE PRACTICES AND PERSISTENCE OF AMPHIB POPULATION
PALMETTO BLUFF CONSERVANCY	50	75,000	INVESTIGATING THE EFFECTS OF RECREATIONAL AND RESIDENTIAL DEVELOPMEN SNAKE MOVEMENT PATTERNS AND SURVIVORSHIP AND HERPETOFAUNAL
PALMETTO BLUFF CONSERVANCY	50	-40,494	INVESTIGATING THE EFFECTS OF RECREATIONAL AND RESIDENTIAL DEVELOPMENT SNAKE MOVEMENT PATTERNS AND SURVIVORSHIP AND HERPETOFAUNAL
PALMETTO BLUFF CONSERVANCY	50	-500	INVESTIGATING THE EFFECTS OF RECREATIONAL AND RESIDENTIAL DEVELOPMEN SNAKE MOVEMENT PATTERNS AND SURVIVORSHIP AND HERPETOFAUNAL
SC DEPT OF NATURAL RESOURCES	100	64,000	FEASIBILITY OF TRANSLOCATION AS A MANAGEMENT TOOL FOR DIAMONDBACK RATTLESNAKES
SC DEPT OF NATURAL RESOURCES	50	8,000	ECOLOGY OF THE GOPHER TORTOISE (GOPHERUS POLYPHEMUS) IN SOUTH CAROLIT TILLMAN SAND RIDGE HERITAGE PRESERVE
US DEPARTMENT OF INTERIOR	34	-78	TURTLE MANAGEMENT ON NATIONAL WILDLIFE REFUGES
US DEPARTMENT OF INTERIOR	100	21,383	WILDLIFE HIGHWAY CROSSING STUDY: INVESTIGATION OF THE USE OF HIGHWAY CULVERTS BY WILDLIFE - PRECONTRUCTION PHASE (HIGHWAY WIDENING)
GLENN, TRAVIS C			
COLORADO STATE UNIVERSITY	50	31,955	TRANSGENERATIONAL EFFECTS FROM CHRONIC LOW-DOSE IRRADIATION IN A MED FISH MODEL SYSTEM
COLORADO STATE UNIVERSITY	50	126,868	TRANSGENERATIONAL EFFECTS FROM CHRONIC LOW-DOSE IRRADIATION IN A MEI FISH MODEL SYSTEM
NATIONAL SCIENCE FOUNDATION	50	45,746	COLLABORATIVE RESEARCH: THE EVOLUTION OF HETERO- STYLOUS BREEDING SYSTEMS IN POPULATIONS OF OXALIS ALPINA IN THE SKY ISLANDS OF THE UNITED STATES & MEXICO
NATIONAL SCIENCE FOUNDATION	50	5,614	COLLABORATIVE RESEARCH: THE EVOLUTION OF HETEROSTYLOUS BREEDING SYSTEMS IN POPULATIONS OF OXALIS ALPINA IN THE SKY ISLANDS OF THE UNITED STATES AND MEXICO
NATIONAL SCIENCE FOUNDATION	50	49,553	COLLABORATIVE RESEARCH: THE EVOLUTION OF HETEROSTYLOUS BREEDING SYSTEMS IN POPULATIONS OF OXALIS ALPINA IN THE SKY ISLANDS OF THE UNITED STATES AND MEXICO
			DITTED THE PREMICO
UNIVERSITY OF SOUTH CAROLINA	100	125.854	DEVELOPMENT OF PEROMYSCUS GENOMICS

	% Credit	Total	
llege/Department/Investigator/Sponsor	OSP	Amount	Title
HINTON THOMAS C			
HINTON, THOMAS G COLORADO STATE UNIVERSITY	50	31,955	TRANSGENERATIONAL EFFECTS FROM CHRONIC LOW-DOSE IRRADIATION IN A MEDAKA
COLORADO STATE UNIVERSITY	50	126,868	FISH MODEL SYSTEM TRANSGENERATIONAL EFFECTS FROM CHRONIC LOW-DOSE IRRADIATION IN A MEDAKAFISH MODEL SYSTEM
KARAPATAKIS, DENO J			
WORLD WILDLIFE FUND	50	2,000	GIS MAPPING PROJECT WITH TURTLES
KENNAMER, ROBERT A			
KLEINSCHMIDT ASSOCIATES	100	2,093	AERIAL SURVEYS OF WINTERING WATERFOWL AT LAKE MURRAY, SC
VIRGINIA POLYTECHNIC INSTITUTE	100	15,711	COST OF INCUBATION: LINKING INCUBATION-INDUCED ALTERATIONS IN PHENOTYPE TO CHANGES IN FITNESS
MCARTHUR, J VAUN			
US ENVIRONMENTAL PROTECTN AGCY	100	7,623	FELLOWSHIP FOR MEREDITH S. WRIGHT: TRANSFER AND TRANSPORT OF ANTIBIOTIC RESISTANCE
NEAL, ANDREW L			
US DEPARTMENT OF ENERGY	100	221,295	MOLECULAR MECHANISMS OF BACTERIAL ATTACHMENT TO FE(III)-OXIDE SURFACES
US ENVIRONMENTAL PROTECTN AGCY	5	397,009	THE FATE AND EFFECTS OF NANOSIZED METAL PARTICLES ALONG A SIMULATED TERRESTRIAL FOOD CHAIN INVESTIGATED USING GENOMIC & MICROSPECTROSCOPIC TECHNIQUES
NESTOR, ROBERT I			
VARIOUS-INCOME	100	35	VARIOUS INCOME
VARIOUS-INCOME	100		VARIOUS INCOME
VARIOUS-INCOME	100		VARIOUS INCOME
VARIOUS-INCOME	100	285	VARIOUS INCOME
VARIOUS-INCOME	100	685	VARIOUS INCOME
SHARITZ, REBECCA R			
CESU - GULF	100	230,881	ON-SITE FIELD STUDIES AND LONG-TERM MONITORING REQUIRED FOR BRAC IMPLEMENTATION, ENVIORNMENTAL COMPLIANCE, TECHNOLOGY INTEGRATION ASSISTANCE IN SUPPORT OF INSTALLATIONFT. BENNING GEORGIA
CESU - GULF	100	72,028	ON-SITE FIELD STUDIES AND LONG-TERM MONITORING REQUIRED FOR BRAC IMPLEMENTATION, ENVIORNMENTAL COMPLIANCE, TECHNOLOGY INTEGRATION ASSISTANCE IN SUPPORT OF INSTALLATIONFT. BENNING GEORGIA
CESU - GULF	100	-4,480	ON-SITE FIELD STUDIES AND LONG-TERM MONITORING REQUIRED FOR BRAC IMPLEMENTATION, ENVIORNMENTAL COMPLIANCE, TECHNOLOGY INTEGRATION ASSISTANCE IN SUPPORT OF INSTALLATIONFT. BENNING GEORGIA
STROJAN, CARL L			
WESTINGHOUSE SAVANNAH RIVER CO	100	4,841	TECHNICAL REVIEW: COMMENTS ON SRS ENVIRONMENTAL REPORT FOR 2006
TSYUSKO, OLGA V			
NATIONAL SCIENCE FOUNDATION	50	45,746	COLLABORATIVE RESEARCH: THE EVOLUTION OF HETERO- STYLOUS BREEDING SYSTEMS IN POPULATIONS OF OXALIS ALPINA IN THE SKY ISLANDS OF THE UNITED STATES & MEXICO
NATIONAL SCIENCE FOUNDATION	50	5,614	COLLABORATIVE RESEARCH: THE EVOLUTION OF HETEROSTYLOUS BREEDING SYSTEMS IN POPULATIONS OF OXALIS ALPINA IN THE SKY ISLANDS OF THE UNITED STATES AND MEXICO
NATIONAL SCIENCE FOUNDATION	50	49,553	COLLABORATIVE RESEARCH: THE EVOLUTION OF HETEROSTYLOUS BREEDING SYSTEMS IN POPULATIONS OF OXALIS ALPINA IN THE SKY ISLANDS OF THE UNITED STATES AND MEXICO
US ENVIRONMENTAL PROTECTN AGCY	20	397,009	THE FATE AND EFFECTS OF NANOSIZED METAL PARTICLES ALONG A SIMULATED TERRESTRIAL FOOD CHAIN INVESTIGATED USING GENOMIC & MICROSPECTROSCOPIC TECHNIQUES

ege/Department/Investigator/Sponsor	% Credit OSP	Total Amount	Title
SC DEPT OF NATURAL RESOURCES	50	8,000	ECOLOGY OF THE GOPHER TORTOISE (GOPHERUS POLYPHEMUS) IN SOUTH CAROLINA TILLMAN SAND RIDGE HERITAGE PRESERVE
UNRINE, JASON M			
US ENVIRONMENTAL PROTECTN AGCY	60	397,009	THE FATE AND EFFECTS OF NANOSIZED METAL PARTICLES ALONG A SIMULATED TERRESTRIAL FOOD CHAIN INVESTIGATED USING GENOMIC & MICROSPECTROSCOPIC TECHNIQUES
WINNE, CHRISTOPHER T	22	81.000	DEVELOPMENT OF AMENUBLAN MONITORING METHODOLOGIES FOR THE GILL FOR ACT
CESU - PIEDMONT	33	81,000	DEVELOPMENT OF AMPHIBIAN MONITORING METHODOLOGIES FOR THE GULF COAST NETWORK (CESU)
ZHANG, CHUANLUN			
UNIVERSITY OF MISSISSIPPI	50	189,507	GENOMIC AND LIPID BIOMARKER MONITORING OF MICROBIAL COMMUNITIES AFFECTING THE FORMATION AND DEGRADATION OF GAS HYDRATE IN THE GULF OF MEXICO
SEA GRANT PROGRAM			
GARRISON, ERVAN G US DEPARTMENT OF COMMERCE	100	41 500	2007 KNAUSS FELLOWSHIP - JIHONG DAI
US DEPARTMENT OF COMMERCE	100	41,300	2007 KNAUSS FELLOWSHIF - JIHONG DAI
HOLLIBAUGH, JAMES T US DEPARTMENT OF COMMERCE	100	41.500	2007 KNAUSS FELLOWSHIP - JAMES NORMAN SUPPLEMENT FUNDING_KNAUSS
US DEFACTIVIENT OF COMMERCE	100	41,500	FELLOWSHIP - NORMAN
RAWSON JR, MAC V			
US DEPARTMENT OF COMMERCE	100	348	COMPANION PROGRAM INCOME ACCOUNT - SEA GRANT - USDC - NA04OAR4170033
US DEPARTMENT OF COMMERCE	50	125,000	MARINE RESOURCES UTILIZATION IN GEORGIA - DEVELOPMENT OF A RESEARCH PLANT FOR THE SOUTH ATLANTIC REGION
VP OFFICE FOR RESEARCH			
CRAIGE, BETTY JEAN			
UOFGA FOUNDATION	100	14,286	UGA FOUNDATION DELTA PRIZE FOR GLOBAL UNDERSTANDING
GINGLE, ALAN R			
IOWA STATE UNIVERSITY	10	340,051	COMPARATIVE EVOLUTIONARY GENOMICS OF COTTON (NSF)
HARVEY, STEPHEN B			
MERIAL	15	41,273	MERIAL STUDY 05-148: EVALUATION OF THE RESPONSE TO CHALLENGE WITH PORCING CIRCOVIRUS TYPE 2(PCV2) IN PCVS-SERONEGATIVE PIGLETS OBTAINED BY SEGREGATED EARLY WEANING(SEW)
WINN FELINE FOUNDATION	25	15,000	CHARACTERIZATION OF FELINE IMMUNE RESPONSES TO RECOMBINANT DNA VACCIN AGAINST AVIAN H5N1 INFLUENZA VIRUS
KING, CHRISTOPHER SIMON			
MERIAL	5	41,273	MERIAL STUDY 05-148: EVALUATION OF THE RESPONSE TO CHALLENGE WITH PORCIN CIRCOVIRUS TYPE 2(PCV2) IN PCVS-SERONEGATIVE PIGLETS OBTAINED BY SEGREGATED EARLY WEANING(SEW)
NATIONAL SCIENCE FOUNDATION	13	1,016,653	A MONOCLONAL ANTIBODY TOOLKIT FOR FUNCTIONAL GENOMICS OF PLANT CELL WALLS
LEE, DAVID C			
UOFGA RESEARCH FOUNDATION INC	100	3,302,000	UGARF CONTINGENCY START-UP / MATCHING FUNDS FY07
OCONNOR, MARSHA M			
UOFGA RESEARCH FOUNDATION INC	100		UGARF PRESIDNET FELLOW FY06
UOFGA RESEARCH FOUNDATION INC	100		UGARF RIO BUSINESS 06 DAHL
UOFGA RESEARCH FOUNDATION INC	100	,	UGARF POVERTY INITIATIVE
UOFGA RESEARCH FOUNDATION INC	100		UGARF CONTINGENCY START-UP / MATCHING FUNDS FY07
UOFGA RESEARCH FOUNDATION INC	100	0	BSL3 LAB RENOVATIONS ACCOUNT
HODGE PROPERTY POTT TO THE		F00	
UOFGA RESEARCH FOUNDATION INC UOFGA RESEARCH FOUNDATION INC	100 100	,	GRA/TIP BRIDGE LOAN DISBURSEMENTS UGARF COVERDELL OPERATIONS & MAINTENANCE

		m . 1	
College/Department/Investigator/Sponsor	% Credit OSP	Total Amount	Title
UOFGA RESEARCH FOUNDATION INC	100		UGARF START-UP FUNDS FY08
UOFGA RESEARCH FOUNDATION INC	100	170,000	UGARF RESARCH COMPUTING CTR CONTINGENCY
UOFGA RESEARCH FOUNDATION INC	100	,	UGARF INFECTIOUS DISEASE INTITIATIVE SEAD GRANTS
UOFGA RESEARCH FOUNDATION INC	100	125,000	UGARF FOREIGN TRAVEL FY08
UOFGA RESEARCH FOUNDATION INC	100	350,000	UGARF FAC RSCH GRT 08
UOFGA RESEARCH FOUNDATION INC UOFGA RESEARCH FOUNDATION INC	100 100	,	UGARF VP RSCH CONT FUND 08 UGARF CARRYOVER FUNDS FY08
ODD DATISWAY			
ORR, PATSY M UOFGA RESEARCH FOUNDATION INC	100	1 014 322	CULTIVAR DEVELOPMENT PROGRAM
UOFGA RESEARCH FOUNDATION INC	100	,- ,-	CULTIVAR DEVELOPMENT PROGRAM
UOFGA RESEARCH FOUNDATION INC	100		CULTIVAR DEVELOPMENT PROGRAM
UOFGA RESEARCH FOUNDATION INC	100	,	CULTIVAR DEVELOPMENT PROGRAM
UOFGA RESEARCH FOUNDATION INC	100		CULTIVAR DEVELOPMENT PROGRAM
UOFGA RESEARCH FOUNDATION INC	100	,	CULTIVAR DEVELOPMENT PROGRAM
UOFGA RESEARCH FOUNDATION INC	100	,	CULTIVAR DEVELOPMENT PROGRAM
UOFGA RESEARCH FOUNDATION INC	100	-329,523	UGARF STARTUP ACCOUNT FY03
UOFGA RESEARCH FOUNDATION INC	100	-10,000	UGARF CARRYOVER 06
UOFGA RESEARCH FOUNDATION INC	100	395,000	UGARF RIO BUSINESS 06 DAHL
UOFGA RESEARCH FOUNDATION INC	100	,	ADT'L 1 DAY/WEEK SALARY FOR MICHAEL DIRR
UOFGA RESEARCH FOUNDATION INC	100	213,000	PUBLIC HEALTH FACULTY (DEPT. 770) STARTUP FUNDS
UOFGA RESEARCH FOUNDATION INC	100	-220,000	UGARF POVERTY INITIATIVE
UOFGA RESEARCH FOUNDATION INC	100	-232,810	STARTUP / MATCH FUNDS CONT. FY06
UOFGA RESEARCH FOUNDATION INC	100	-1,111,863	STARTUP / MATCH FUNDS CONT. FY06
UOFGA RESEARCH FOUNDATION INC	100	-2,000,000	STARTUP / MATCH FUNDS CONT. FY06
PATEL, GORDHAN L			
UOFGA RESEARCH FOUNDATION INC	100	250,000	INCREASE PATEL CONTINGENCY BY 480K PER UGARF BOARD MEETING 11/21/03.
UOFGA RESEARCH FOUNDATION INC	100	-328,810	UGARF COMPUTING INFRASTRUCTURE
UOFGA RESEARCH FOUNDATION INC	100	-702,667	UGARF COMPUTING INFRASTRUCTURE
VARIOUS-INCOME	100	8,907	VARIOUS GIFTS FOR DR. PATEL (EMERITUS)
PATERSON, ANDREW H			
VARIOUS-INCOME	100	144,560	PROGRAM INCOME ACCT FOR DR. PATERSON
VARIOUS-INCOME	100	6,594	PROGRAM INCOME ACCT FOR DR. PATERSON
VARIOUS-INCOME	100	7,885	PROGRAM INCOME ACCT FOR DR. PATERSON
VARIOUS-INCOME	100	,	PROGRAM INCOME ACCT FOR DR. PATERSON
VARIOUS-INCOME	100	,	PROGRAM INCOME ACCT FOR DR. PATERSON
VARIOUS-INCOME	100		PROGRAM INCOME ACCT FOR DR. PATERSON
VARIOUS-INCOME	100	,	PROGRAM INCOME ACCT FOR DR. PATERSON
VARIOUS-INCOME	100	,	PROGRAM INCOME ACCT FOR DR. PATERSON
VP FOR STUDENT AFFAIRS UNITS RECREATIONAL SPORTS			
COCHRAN, THOMAS E			
UOFGA FOUNDATION	100	84,000	UGA FOUNDATION REC SPORTS RAMSEY FUND 40R2450 7124500
UOFGA FOUNDATION	100	-1,000	UGA FOUNDATION REC SPORTS RAMSEY FUND 40R2450 7124500
STUDENT ACTIVITIES - PROGRAMS			
DAUGHERTY, PATRICIA W			
UOFGA FOUNDATION	100	35,000	UGA FOUNDATION STUDENT ACTIVITIES PROGRAMS PARENTS & FAMILIES 50R9090
STUDENT FINANCIAL AID			
LITTLE, SUSAN D			
GEORGIA STUDENT FINANCE COMM	100	5,000	PEER FINANCIAL COUNSELING PROGRAM

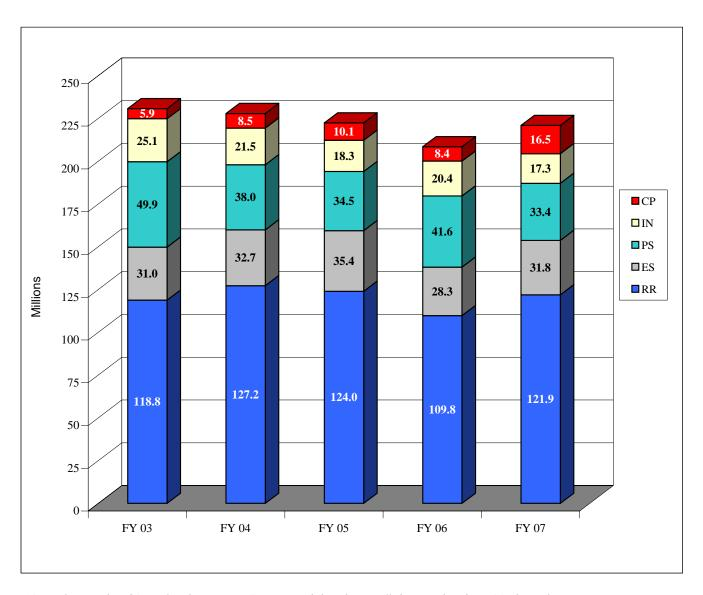
VP OFFICE FOR STUDENT AFFAIRS

	% Credit	Total	
College/Department/Investigator/Sponsor	OSP	Amount	Title
AYOOB, JOHN			
ARCH FOUNDATION	100	9,918	ARCH FOUNDATION PARENTS & FAMILIES ASSOCIATION A910430
UOFGA FOUNDATION	100	8,800	UGA FOUNDATION PARENTS AND FAMILIES FUND 45R0530 8105300
CHIN, JEAN E			
UOFGA FOUNDATION	100	1,100	UGA FOUNDATION BODY IMAGE CAMPAIGN 45R2410 8124100
COCHRAN, THOMAS E			
ENDOWMENT	100	500	ALUMNI YMCA - E 7551GN375754
KINDER, JACQUELYN S			
UOFGA FOUNDATION	100	1,772	UGA FOUNDATION PRESIDENT'S VENTURE FUND AWARD ASAPV 45R2410/8124100
MIDDLEDDOONG GAROLE			
MIDDLEBROOKS, CAROLE GOVERNORS OFF OF HIGHWAY SAFTY	100	18.000	ADVOCATING SAFE ALTERNATIVE FOR PEERS-YOUNG ADULT GRANT
GOVERNORS OF OF HIGHWAT SAFTT	100	18,000	ADVOCATING SAFE ALTERNATIVE FOR FEERS-TOUNG ADULT GRANT
WORK STUDY			
LITTLE, SUSAN D	100	1 000 000	FEDERAL WORKSTLING BOOK AN FOR FISCAL WEAR 2000
US DEPT OF EDUCATION	100	1,000,000	FEDERAL WORKSTUDY PROGRAM FOR FISCAL YEAR 2008

TOTAL SPONSORED AWARDS BY PROJECT TYPE

FOR PERIOD 07/01/2002 THROUGH 06/30/2007

	FY 03	FY 04	FY 05	FY 06	FY 07
Project Type	Amount	Amount	Amount	Amount	Amount
Cooperative Extension (CP)	5,878,351	8,452,224	10,124,617	8,428,874	16,485,744
Instruction (IN)	25,145,792	21,462,085	18,301,611	20,350,319	17,294,751
Public Service (PS)	49,925,266	38,020,957	34,533,291	41,602,445	33,400,117
Research					
Agricultural Experiment Station (ES)*	30,958,403	32,676,138	35,444,156	28,300,829	31,803,882
General Research (RR)*	118,797,863	127,227,440	123,997,085	109,779,796	121,924,446
Research (Total)	149,756,266	159,903,578	159,441,241	138,080,625	153,728,328
Total	230,705,675	227,838,844	222,400,760	208,462,263	220,908,940



^{*}General Research and Agricultural Experiment Station awards have historically been combined at UGA; the total represents all research awards to the institution.

TOTAL SPONSORED AWARDS BY PROJECT TYPE & SPONSOR

FOR PERIOD 07/01/2006 THROUGH 06/30/2007

		AGRICULTURAL				
FUNDING SOURCE	GENERAL RESEARCH	EXPERIMENT STATION	INSTRUCTION	PUBLIC SERVICE	COOPERTIVE EXTENSION	TOTAL
	RESEARCH	SIATION	INSTRUCTION	SERVICE	EATENSION	IOIAL
FEDERAL AGENCIES	1 002 477	0	22 117	0	0	2 005 504
Center for Disease Control	1,982,477	74.800	23,117	0	0	2,005,594
Cooperative Ecosys Studies Unit (Gulf)	298,429	74,800	0	0	0	373,229
Cooperative Ecosys Studies Unit (Piedmont)	524,018	0	0	21,209	0	545,227
National Aero, and Space Administration	983,050		0	0	0	983,050
National Institutes of Health	36,266,274	313,396	0	0	0	36,579,670
National Science Foundation	15,537,136	1,448,688	0	0	0	16,985,824
National Security Agency	64,509	0	0	_	0	64,509
Peace Corps	0	0	0	10,000	0	10,000
Small Business Administration	00.002	0	0	2,423,466	0	2,423,466
Smithsonian Institution	90,982	0	0	0	0	90,982
US Agency for International Development	0	2,070,000	0	0	0	2,070,000
US Department of Agriculture	4,423,404	6,589,423	448,360	1,218,206	9,428,768	22,108,161
US Department of Agriculture/Hatch	0	8,123,145	0	0	0	8,123,145
US Department of Air Force	463,238	0	0	0	0	463,238
US Department of Army	1,555,500	25,000	0	0	0	1,580,500
US Department of Commerce	1,434,855	234,645	0	0	0	1,669,500
US Department of Education	515,110	0	3,878,640	559,916	0	4,953,666
US Department of Energy	6,885,565	299,882	0	437,111	0	7,622,558
US Department of Health & Human Svcs	2,331,028	24,380	0	0	0	2,355,408
US Department of Housing & Urban Dev	0	74,558	0	24,807	0	99,365
US Department of Interior	503,748	0	0	329,836	0	833,584
US Department of Justice	0	0	0	0	0	0
US Department of Labor	0	0	0	0	163,554	163,554
US Department of Navy	215,559	0	0	0	0	215,559
US Department of State	0	0	0	300,118	0	300,118
US Department of Transportation	0	0	0	50,235	0	50,235
US Environmental Protection Agency	762,900	695,620	0	0	58,000	1,516,520
US Forest Service	356,835	130,000	0	0	346,780	833,615
Veterans' Administration Medical Center	0	0	58,944	0	0	58,944
FEDERAL AGENCIES (TOTAL)	75,194,617	20,103,537	4,409,061	5,374,904	9,997,102	115,079,221
FOUNDATION/OTHER ¹	20,906,395	6,722,199	2,219,443	9,288,774	4,479,438	43,616,249
INDUSTRIAL/CORPORATE	3,624,448	1,159,748	79,569	443,438	231,558	5,538,761
INTERNATIONAL ORGANIZATIONS	880,410	117,769	21,000			1,109,864
STATE AGENCIES	3,626,128	1,958,191		17,666,232	1,777,646	27,399,847
OTHER UGA RELATED	3,020,120	1,750,171	2,371,030	17,000,232	1,777,040	21,377,041
UGA Athletic Association	0	0	26,600	11,500	0	38,100
_			,			
University of Georgia Foundation ²	2,819,470	212,561	8,167,428	524,584	0	11,724,043
University of Georgia Research Foundation, Inc. ³	14,872,978	1,529,877	0	0	0	16,402,855
OTHER UGA RELATED (TOTAL)	17,692,448	1,742,438	8,194,028	536,084	0	28,164,998
GRAND TOTAL	121,924,446	31,803,882	17 204 751	33,400,117	16 485 744	220,908,940
ORAID IOIAL	121,724,440	51,005,002	11,434,131	JJ, T UU,11/	10,705,744	220,700,340

153,728,328⁴

¹Includes agencies and non-profit associations like American Heart Association, American Cancer Society, other universities, and non-Georgia state agencies.

 $^{^{\}scriptscriptstyle 2}\text{Includes}$ gifts for research, endowment payments, and construction funds

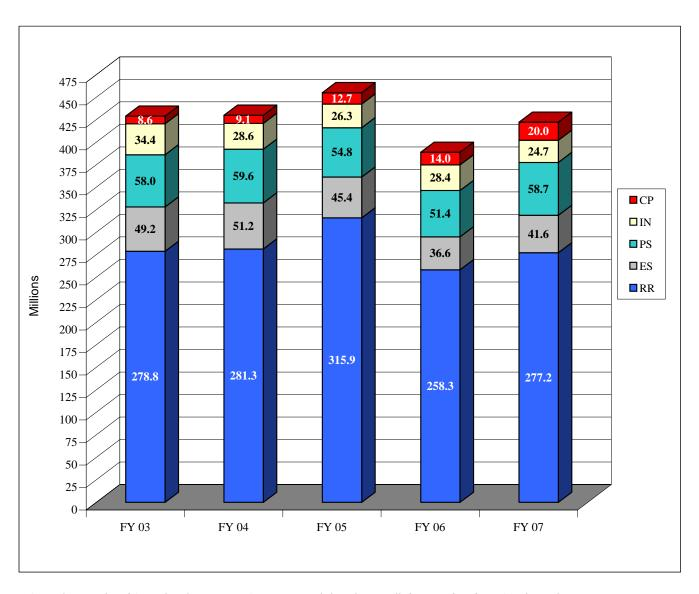
⁵Includes gifts for research, royalties, research project support, and the UGARF 5% indirect cost return to departments

 $^{^{4}}$ This figure is directly comparable to the way research awards at UGA were reported prior to FY01

TOTAL SPONSORED PROPOSALS BY PROJECT TYPE

FOR PERIOD 07/01/2002 THROUGH 06/30/2007

	FY 03	FY 04	FY 05	FY 06	FY 07
Project Type	Amount	Amount	Amount	Amount	Amount
Cooperative Extension (CP)	8,593,047	9,089,454	12,705,128	14,033,455	20,047,271
Instruction (IN)	34,376,196	28,648,371	26,285,025	28,443,613	24,673,571
Public Service (PS)	58,026,745	59,604,548	54,759,752	51,441,519	58,686,182
Research					
Agricultural Experiment Station (ES)*	49,187,004	51,230,704	45,363,014	36,593,354	41,587,510
General Research (RR)*	278,810,215	281,346,211	315,923,470	258,280,504	277,193,197
Research (Total)	327,997,219	332,576,915	361,286,484	294,873,858	318,780,707
Total	428,993,207	429,919,288	455,036,389	388,792,445	422,187,731



^{*}General Research and Agricultural Experiment Station proposals have historically been combined at UGA; the total represents all research proposals to the institution.

AWARDS BY FEDERAL FLOW-THROUGH SPONSORS

JULY 1, 2006 Through JUNE 30, 2007

Federal Flow-Through Sponsor/College/Investigator	Department	Funded Amount Title
		Amount 1880
NATIONAL AERONAUTICS AN	ND SPACE ADMINISTRATION	
COLL OF AGRIC & ENV SCI - AES HOOGENBOOM, GERRIT	BIOLOGICAL AG ENG RSCH GEORGIA	44,850 ASSESSMENT OF SOLAR RADIATION/FORECAST MODELS
COLLEGE OF ARTS & SCIENCES CAI, WEI-JUN	SCHOOL OF MARINE PROGRAMS	74,944 SATELLITE ASSESSMENTS OF REGIONAL PC02 DISTRIBUTIONS AND AIR- SEA FLUXES OF CORBON DIOXIDE IN A RIVER-DOM
COOPERATIVE EXTENSION SERVIO ARKIN, GERALD F ARKIN, GERALD F	CE ASSISTANT DEAN/GRIFFIN CAMPUS ASSISTANT DEAN/GRIFFIN CAMPUS	4,000 NASA SPACE GRANT 50,000 NASA SPACE GRANT 173,794
NATIONAL ENDOWMENT FOR	R THE HUMANITIES	
COLLEGE OF ARTS & SCIENCES DUNCAN, PAUL DAVID	ANTHROPOLOGY	2,000 FROM GUATEMALA TO GEORGIA: MAYAN CULTURE HERE AND THERE
		2,000
NATIONAL SCIENCE FOUNDA COLL OF AGRIC & ENV SCI - AES	ATION	
DEVOS, KATRIEN MARTHA	CROP & SOIL SCIENCES COLLEGE	66,999 SGER: THE DEVELOPMENT OF AN IN PLANTA TRANSFORMATION TECHONOLOGY TO FACILITATE FUNCTIONAL GENOMICS IN WHEAT
KNAPP, STEVEN J MCHUGH, JOSEPH V	CTR APPLIED GEN TECH - COLLEGE ENTOMOLOGY RESEARCH COLLEGE	300,525 COMPARATIVE GEONOMICS OF THE COMPOSITAE 77,456 ATOL: COLLABORATIVE RESEARCH: ASSEMBLING THE BEETLE TREE OF
MCHUGH, JOSEPH V	ENTOMOLOGY RESEARCH COLLEGE	LIFE 16,724 BEETLES AND THEIR YEAST ASSOCIATES FROM BASIDIOCARP HABITATS (NSF)
PATERSON, ANDREW H	CTR APPLIED GEN TECH - COLLEGE	197,384 GENOME EVOLUTION IN DIPLOID AN POLYPLOID COTTON
RONCOLI, M CARLA	OFF OF GLOBAL PROGRAMS - RSCH	28,133 FIELD STUDY ON THE EFFECTS OF SOCIAL INTERACTION ON THE UNDERSTANDING AND USE OF CLIMATE INFORMATION BY AFRICAN FARMERS (UGANDA)
STICE, STEVEN L	ANIMAL SCIENCE RSCH COLLEGE	50,000 DIRECTED DIFFERENTIATION TO HUMAN EMBRYONIC STEM CELLS TOWARDS THE ENDOTHELIAL PHENOTYPE
COLLEGE OF ARTS & SCIENCES		
ARPINAR, ISMAILCEM B	COMPUTER SCIENCE	68,947 DISCOVERING COMPLEX RELATIONSHIPS IN SEMANTIC WEB
CAI, WEI-JUN	SCHOOL OF MARINE PROGRAMS	10,000 MECHANISMS AND RATES OF PRESERVATION OF BIOGENIC REMAINS IN CONTINENTAL SHELF AND SLOPE ENVIRONMENTS (NSF)
DAWE, R KELLY	PLANT BIOLOGY	64,324 FUNCTIONAL ANALYSES OF GENES INVOLVED IN MERISTEM ORGANIZATION AND LEAF INITIATION (NSF)
DAWE, R KELLY	PLANT BIOLOGY	91,763 FUNCTIONAL GENOMICS OF MAIZE CHROMATIN
FARMER, MARK A	CELLULAR BIOLOGY	65,210 EUGLENOID PROJECT II: RECONSTRUCTING PHYLOGENY AND TAXONOMY
FARMER, MARK A	CELLULAR BIOLOGY	66,387 EUGLENOID PROJECT II: RECONSTRUCTING PHYLOGENY AND TAXONOMY
FREEMAN, BYRON J	MUSEUM OF NATURAL HISTORY	16,749 HERPNET: DEVELOPMENT OF A DISTRIBUTED INFORMATION NETWORK OF NORTH AMERICAN HERPETOLOGICAL DATABASES
LEEBENS-MACK, JAMES H	PLANT BIOLOGY	161,255 THE ANCESTRAL ANGIOSPERM GENOME PROJECT
YE, ZHENG-HUA	PLANT BIOLOGY	8,832 FUNCTIONAL ANALYSIS OF INITIATION AND LAMINAR EXPANSION OF PLANT LATERAL ORGANS
YE, ZHENG-HUA	PLANT BIOLOGY	1,602 FUNCTIONAL ANALYSIS OF INITIATION AND LAMINAR EXPANSION OF PLANT LATERAL ORGANS
COLLEGE OF EDUCATION		
MEWBORN, DENISE S	EDUCATION - DEAN'S OFFICE	93,053 MULTI-LEVEL ASSESSMENT FOR ENHANCING MATHEMATICAL DISCOURSE CURRICULUM AND ACHIEVEMENT IN DIVERSE ELEMENTARY SCHOOL CLASSROOMS
ORRILL, CHANDRA H	EDUCATION - DEAN'S OFFICE	182,516 GPS PROFESSIONAL DEVELOPMENT
PADILLA, MICHAEL J	EDUCATION - DEAN'S OFFICE	997,853 PARTNERSHIP FOR REFORM IN SCIENCE AND MATHEMATICS (PRISM)
WHITE, DOROTHY YAZIDAH	MATHEMATICS & SCIENCE ED	233,351 NURTURING MATHEMATICS DREAMKEEPERS (NMD)
WHITE, DOROTHY YAZIDAH	MATHEMATICS & SCIENCE ED	-155,735 NURTURING MATHEMATICS DREAMKEEPERS (NMD)

		Funded	
Federal Flow-Through Sponsor/College/Investigator	Department	Amount	Title
WICKLEIN, ROBERT C	WKFORCE LEADERSHIP & SOC FND	196,982	2 NATIONAL CENTER FOR ENGINEERING AND TECHNOLOGY EDUCATION
EUGENE ODUM SCHOOL OF ECOLO	o <u>GY</u>		
PRINGLE, CATHERINE M	SCHOOL OF ECOLOGY	25,000) SGER: ASSESSING THE ECOLOGICAL CONSEQUENCES OF AMPHIBIAN DECLINES: EMERGENCY SAMPLING ALONG A MOVING DISEASE FRONT IN PANAMA
PRINGLE, CATHERINE M	SCHOOL OF ECOLOGY	142,317	FIBR:LINKING GENES TO ECOSYSTEMS
PRINGLE, CATHERINE M	SCHOOL OF ECOLOGY	50,000) YEAR FOUR LUQUILLO LTER
SCHOOL OF FOREST RESOURCES			
WINN, RICHARD N	SCHOOL FORESTRY & NATURAL RES	-17,607	7 FUNCTIONAL GENOMICS: INTERACTIONS AMONG ECOLOGY, POPULATION BIOLOGY AND GENE EXPRESSION
VP FOR PUBSV & OUTREACH UNITS			
GARRISON, ERVAN G	MARINE EXTENSION SERVICE	58,634	4 COSEE SOUTHEAST EDUCATION
VP FOR RESEARCH UNITS KENNAMER, ROBERT A	SAVANNAH RIVER ECOLOGY LAB	15,711	COST OF INCUBATION: LINKING INCUBATION-INDUCED ALTERATIONS IN PHENOTYPE TO CHANGES IN FITNESS
KNEIB, RONALD T	MARINE INSTITUTE	-62,660) FUNCTIONAL GENOMICS: INTERACTION AMONG ECOLOGY, POPULATION BIOLOGY AND GENE EXPRESSION
MOHNEN, DEBRA	COMPLEX CARBOHYDRATE CENTER	45,000	PLANT CELL WALL BIOSYNTHESIS RESEARCH NETWORK
PATERSON, ANDREW H	CTR APPLIED GEN TECH - RI	340,051	COMPARATIVE EVOLUTIONARY GENOMICS OF COTTON (NSF)
PATERSON, ANDREW H	CTR APPLIED GEN TECH - RI	494,511 3,931,267	TOWARD UNRAVELING THE MORPHOLOGICAL PLASTICITY AND GENOME REDUNDANCY OF BRASSICA OLERACA
US AGENCY FOR INTERNATIO COLL OF AGRIC & ENV SCI - AES			
DEOM, CARL M RILEY, DAVID G	PLANT PATHOLOGY RESEARCH ENTOMOLOGY RESEARCH COASTAL	,) INSECT TRANSMITTED VIRUSES) INTEGRATED MANAGEMENT OF THRIPS-BORNE TOSPOVIRUSES IN VEGETABLE CROPPING SYSTEMS IN SOUTH ASIA AND MEKONG REGION
TOLLNER, ERNEST WILLIAM	BIOLOGICAL AG ENG RSCH COLLEGE	50,000) HYDRAULIC, WATER QUALITY AND SOCIAL ASSESSMENT OF THE NZOIA BASIN, KENYA FISHERY
COOPERATIVE EXTENSION SERVICE FONSECA, MARCO T	E HORTICULTURE-CES	124,997	TECHNOLOGY AND CAPACITY BUILDING IN RURAL HONDURAS EDUCATION PARTNERSHIP THROUGH DISTANCE DIAGNOSTICS
VP FOR PUBSY & OUTREACH UNITS BROOKS, RUSTY	CARL VINSON INSTITUTE OF GOVT	85,254	A PROJECT TO ACHIEVE RURAL ECONOMIC DEVELOPMENT SUCCESS IN CROATIA: TRANSFERRING THE APPROPRIATE TECHNOLOGY OF UGA PS&C TO THE UNIVERSITY OF ZAGREB
		278,820	<u> </u>
US DEPARTMENT OF AGRICU	LTURE		
COLL OF AGRIC & ENV SCI - AES BERTRAND, JOSEPH K DENNY, TIMOTHY P	ANIMAL SCIENCE RSCH COLLEGE PLANT PATHOLOGY RESEARCH	<i>'</i>) NATIONAL BEEF CATTLE CONSORTIUM) RALSTONIA SOLANACEARUM RACE 3 BIOVAR 2:DETECTION, EXCLUSION AND ANALYSIS OF A SELECT AGENT PATHOGEN
DIAZ-PEREZ, JUAN C	HORTICULTURE RESEARCH COLLEGE	10,600	AND ANALISS OF A SELECT AGENT PATHOGEN TESTING, REFINING AND PROMOTING A ONE-PASS COVER CROP ROLLER/PLANTER SYSTEM THAT CAN REDUCE OR ELIMINATE HERBICIDE AND CHEMICALNO-TILL ACRES
ERICKSON, MARILYN C	CENTER FOR FOOD SAFETY-GEORGIA	31,583	B DESIGN TO DISSEMINATION: DEVELOPMENT OF MATERIALS & REPOSITORY FOR INTEGRATIVE FOOD SAFEY EDUCATION
GITAITIS, RONALD D	PLANT PATHOLOGY RSCH COASTAL	7,500	TRANSMISSION OF PANTOEA ANANATIS, CAUSAL AGENT OF CENTER ROT

GREY, TIMOTHY LANE

HOOGENBOOM, GERRIT

JOHNSON, JERRY W

JORDAN, JEFFREY L

JORDAN, JEFFREY L

PHILLIPS, DANIEL V

CROP & SOIL SCIENCES COASTAL

CROP & SOIL SCIENCES GEORGIA

ASSIST DEAN'S OFF - GEORGIA

ASSIST DEAN'S OFF - GEORGIA

BIOLOGICAL AG ENG RSCH GEORGIA

PLANT PATHOLOGY RESRCH GEORGIA

BY THRIPS SPECIES AND ITS PRESENCE IN THRIPS THROUGHOUT THE

 $7,\!000\,$ EVALUATION OF HERBICIDE CONTROL METHODS FOR TROPICAL SODA

182,461 DECISION SUPPORT SYSTEM FOR REDUCING AGRICULTURAL RISKS

20,000 SUSTAINABLE AGRICULTURE, RESEARCH AND EDUCATION (SARE)

20,000 SUSTAINABLE AGRICULTURE, RESEARCH AND EDUCATION (SARE)

10,000 MANAGING FROGEYE LEAF SPOT AND CHARCOAL ROT AND FOLIAR

APPLE IN GEORGIA PASTURE AND PINE TREE FOREST

CAUSED BY CLIMATE VARIABILITY (USDA)

DISEASES IN THE NORTH CENTRAL REGION

ONION GROWING SEASON

59,000 WHEAT APPLIED GENOMICS

Federal Flow-Through Sponsor/College/Investigator	Department	Funded Amount	Title
DIJII I IDO DANIEL V	DI ANT DATHOLOGY DESPOY GEORGE	0.000	EVALUATION OF CANOLA CHI TRIADE AND LINTER FOR PROJECTANCE TO
PHILLIPS, DANIEL V	PLANT PATHOLOGY RESRCH GEORGIA	9,000	EVALUATION OF CANOLA CULTIVARS AND LINES FOR RESISTANCE TO DIVERSE STRAINS OF THE BLACKLEG FUNGUS AND CHARACTERIZATION OF RESISTANCE
PHILLIPS, ROBERT DIXON	FOOD SCI & TECHNOLOGY-GEORGIA	57,945	VALUE-ADDED COWPEA BASED FOOD PRODUCTS AND FOOD SECURITY IN WEST AFRICA
PHILLIPS, ROBERT DIXON	FOOD SCI & TECHNOLOGY-GEORGIA	85,868	VALUE-ADDED COWPEA BASED FOOD PRODUCTS AND FOOD SECURITY IN WEST AFRICA
RILEY, DAVID G	ENTOMOLOGY RESEARCH COASTAL	10,000	EVALUATION OF NEW INSECTICIDE FORMULATIONS, RATES AND APPLICATION TIMING IN VEGETABLE CROPS TO ASSESS THE IMPACT ON INSECTS AND CROP YIELD
RILEY, DAVID G	ENTOMOLOGY RESEARCH COASTAL	15,000	DEVELOPMENT OF A PMSP FOR TOMATO AND PEPPER IN GA AND SC IN PREPARATION FOR RAMP
SHEPPARD, DAVID C	ENTOMOLOGY RESEARCH COASTAL	4,000	BLACK SOLDIER FLY LARVAE AS A TOOL FOR MANAGING ANIMAL WASTE AND PROVIDING A FOOD SOURCE FOR THE AQUACULTURE INDUSTRY
COLLEGE OF VETERINARY MEDICI	<u>NE</u>		
BERGHAUS, ROY D	POPULATION HEALTH	438,075	PREDICTING SALMONELLA LOADS ON BROILER CARCASSES FROM PREHARVEST SALMONELLA DATA COLLECTED IN BROILER HOUSES
BROWN, CORRIE C	PATHOLOGY	10,120	DEVELOPMENT OF PATHOLOGY TRAINING MATERIALS FOR DELIVERY IN AFGHANISTAN
GARCIA, MARICARMEN	POPULATION HEALTH	90,160	DEVELOPING AVIAN INFLUENZA SEROLOGICAL TESTS FOR DIFFERENTIATING INFECTED FROM VACCINATED ANIMALS (DIVA)
MUNDT, EGBERT S	POPULATION HEALTH	79,375	DEVELOPMENT OF A SPECIES-INDEPENDENT ELISA FOR THE DETECTION OF INFLUENZA A HA5 AND HA7 ANTIBODIES
PENCE, MELVIN E	POPULATION HEALTH	27,475	GEORGIA JOHNE'S WORK PLAN FOR FY07
COOPERATIVE EXTENSION SERVICE	<u>E</u>		
BEASLEY, JOHN P	CROP AND SOIL SCIENCES-CES	76,179	TRI-STATE JOINT PEANUT RESEARCH-AL
BRANNEN, PHILLIP M	PLANT PATHOLOGY-CES	18,480	PRESCRIPTION BROWN ROT MANAGEMENT IN PEACH BASED ON-SITE FUNGICIDE RESISTANCE PROFILES IN MONILINIA FRUCTICOLA
BURTLE, GARY J	ANIMAL SCIENCE - CES	10,220	FEED FORMULATION AND FEEDING STRATEGIES FOR BAIT AND ORNAMENTAL FISH
DOUCE, G KEITH	ENTOMOLOGY-CES	63,840	COOPERATIVE AGRICULTURAL PEST SURVEY-2006
DOUCE, G KEITH	ENTOMOLOGY-CES	63,840	COOPERATIVE AGRICULTURE PEST SURVEY - 2007
HAMILTON, ROBERT D	OFF OF GLOBAL PROGRAMS - CES	39,000	SOUTHERN REGIONAL PLANT DIAGNOSTIC CENTER LABORATORIES - GA SUBCONTRACT (USDA)
HAMILTON, ROBERT D	OFF OF GLOBAL PROGRAMS - CES		SOUTHERN REGIONAL PLANT DIAGNOSTIC CENTER LABORATORIES - GA SUBCONTRACT (USDA)
HAMILTON, ROBERT D	OFF OF GLOBAL PROGRAMS - CES	14,133	SOUTHERN REGIONAL PLANT DIAGNOSTIC CENTER LABORATORIES - GA SUBCONTRACT (USDA) SOUTHERN PLANT DIAGNOSTIC NETWORK
KEMERAIT JR, ROBERT C	PLANT PATHOLOGY-CES	79,560	NATIONAL LEGUME RISK MANAGEMENT TOOL DEVELOPMENT PROJECT
KISSEL, DAVID E	SOIL, PLANT & WATER LAB	10,000	VIDEO EDUCATION AND MARKETING FOR SOIL TESTING AS A BEST MANAGEMENT PRACTICE IN THE SOUTHERN REGION
RISSE, LAWRENCE MARK	BIOLOGICAL AG ENG-CES	60,000	SOUTHERN REGION EXTENSION WATER QUALITY PROJECT USDA - CSREES
RISSE, LAWRENCE MARK	BIOLOGICAL AG ENG-CES	15,000	SOUTHERN REGION DOWN-WELL CAMERA TEAM
RISSE, LAWRENCE MARK	BIOLOGICAL AG ENG-CES	3,318	SOUTHERN REGION EXTENSION WATER QUALITY PROJECT USDA - CSREES: FIELD SCALE TESTING OF MATURE WASTEWATER DRAINFIELD SYSTEMS
SMITH, ARCH D	4-H AND YOUTH-CES	100,000	4-H AND AIR FORCE PARTNERSHIP PROJECT
WILLIAMS-WOODWARD, JEAN	PLANT PATHOLOGY-CES	58,026	SURVEY RETAIL GARDEN CENTERS AND PLANT NURSERIES FOR SUDDEN OAK DEATH, AND EXOTIC PATHOGEN - YEAR 2
WILLIAMS-WOODWARD, JEAN	PLANT PATHOLOGY-CES	23,200	MONITORING THE RISK OF INTRODUCING PHYTOPHTHORA RAMORUM INTO NURSERIES AND LANDSCAPES IN THE SOUTHEASTERN UNITED STATES - YEAR 3 (USDA)
EUGENE ODUM SCHOOL OF ECOLO	<u>GY</u>		
FREEMAN, BYRON J	INSTITUTE OF ECOLOGY-RESEARCH	27,000	DEVELOPING CONSERVATION AND MANAGEMENT GOALS IN THE CONASAUGA RIVER SYSTEM
SCH OF PUBLIC & INTL AFFAIRS BOZEMAN, BARRY	PUBLIC ADMIN & POLICY	100,041	TACIT KNOWLEDGE, CAPACITY AND CONTRACTING

		Funded		
Federal Flow-Through Sponsor/College/Investigator	Department	Amount	Title	
<u>'</u>				

IRWIN, KRISTEN MARK

FORESTRY & NAT RES SERVICE

35,152 NATIONAL FOREST*A*SYST WEB-BASED MODULE

ederal Flow-Through Sponsor/College/Investigator	Department	Funded Amount	Title
VP FOR PUBSV & OUTREACH UNITS GATES, KEITH W	MARINE EXTENSION SERVICE	17 999	TAA-ITA: INTENSIVE TECHNICAL ASSISTANCE FOR THE GEORGIA SHRIMP
GATES, REITH W	WARINE EATENSION SERVICE	17,999	FISHERY
VP FOR RESEARCH UNITS			
PATERSON, ANDREW H	CTR APPLIED GEN TECH - RI		SEQUENCE OF THE MAIZE GENOME
		2,461,948	•
US DEPARTMENT OF COMME	RCE		
COLL OF AGRIC & ENV SCI - AES			
HOOGENBOOM, GERRIT	BIOLOGICAL AG ENG RSCH GEORGIA	36,101	IMPROVED WATER RESOURCES MANAGEMENT IN THE SAHEL-SUDAN: A CASE STUDY OF BURKINA FASO
HOOGENBOOM, GERRIT	BIOLOGICAL AG ENG RSCH GEORGIA	36,675	IMPROVED WATER RESOURCES MANAGEMENT IN THE SAHEL-SUDAN: A CASE STUDY OF BURKINA FASO
HOOGENBOOM, GERRIT	BIOLOGICAL AG ENG RSCH GEORGIA	50,000	CLIMATE INFORMATION SYSTEM FOR AGRICULTURE AND WATER RESOURCE MANAGEMENT IN THE SOUTHEAST USA (USDC)
OETTING, RONALD D	ENTOMOLOGY RESEARCH GEORGIA	4,000	MANAGEMENT OF WHITEFLIES WITH NEW CHEMISTRY
COLLEGE OF ARTS & SCIENCES			
JOYE, SAMANTHA B	SCHOOL OF MARINE PROGRAMS	139,038	ABUNDANCE, IDENTITY AND ACTIVITY OF MICROORGANISMS ASSOCIATED WITH GULF OF MEXICO GAS HYDRATES
JOYE, SAMANTHA B	SCHOOL OF MARINE PROGRAMS	39,999	SEEPS OF THE INTER-AMERICAN SEA: BIOGEOCHEMICAL EXPLORATION FOR CHEMOSYNTHETIC LIFE OFFSHORE TRINIDAD
COOPERATIVE EXTENSION SERVIC	E		
SILCOX, RONALD E	ANIMAL SCIENCE - CES	198,918	ENHANCEMENT OF LIVESTOCK PRODUCER AWARENESS OF NATIONAL
			ANIMAL IDENTIFICATION SYSTERM (NAIS)
EUGENE ODUM SCHOOL OF ECOLO	<u>GY</u>		
FREEMAN, BYRON J	INSTITUTE OF ECOLOGY-RESEARCH	27,260	ASSESSING BASELINE ECOLOGICAL CONDITIONS IN THE UPPER ETOWAH RIVER SYSTEM
VP FOR PUBSV & OUTREACH UNITS FRICK, ANNE LINDSAY	MARINE EXTENSION SERVICE	50,000	SKIDAWAY INTERPRETIVE CABIN: HISTORIC REHABILITATION AND
PRICK, AINE LINDSAT	WARINE EATENSION SERVICE	30,000	ADAPTIVE RE-USE OF "THE QUARTERS" DUPLEX - YEAR 2
GATES, KEITH W	MARINE EXTENSION SERVICE	50,000	GEORGIA COASTAL NATURAL RESOURCES ACCESS HANDBOOK
GATES, KEITH W	MARINE EXTENSION SERVICE	49,999	ASSESSMENT OF THE ST MARYS RIVERS BIOLOGICAL WATER QUALITY, PRIMARY PRODUCTIVITY AND POLLUTANT LOAD PHASE ONE MONITORI
GATES, KEITH W	MARINE EXTENSION SERVICE	41,910	MEETING CONDITIONS FOR APPROVAL AND IMPLEMENTATION OF
			GEORGIA'S COASTAL NONPOINT SOURCE PROGRAM, CYCLE 8 SECTION 3 COASTAL NONPOINT FUNDING
GATES, KEITH W	MARINE EXTENSION SERVICE	70,146	EMPLOYING NEMO (NONPOINT EDUCATION FOR MUNICIPAL OFFICIALS)
,		,	OUTREACH TRAINING TO INFORM LOCAL DECISION MAKERS ABOUT
			EFFECTIVE ALTERNATIVE LAND USE INITIATIVES, INCLUDING SMART
PAYNE, KAREN A	MARINE EXTENSION SERVICE	22,000	QUALITY OYSTER LINKS
POWER, ALAN J	MARINE EXTENSION SERVICE	,	PREVENTING THE INTRODUCTION & REDUCING THE SPREAD OF INVASIV
TOWER, TEETING	MINUNE EXTENSION SERVICE	13,32)	AQUATIC SPECIES THROUGH RESEARCH AND A PUBLIC AWARENESS & MONITORING CAMPAIGN
POWER, ALAN J	MARINE EXTENSION SERVICE	72,622	ADOPT-A-WETLAND: CONTINUING PUBLIC AWARENESS AND
,		,	PARTICIPATION IN WETLAND MONITORING IN COASTAL GEORGIA YEAR TWO
WALKER, RANDAL L	MARINE EXTENSION SERVICE	98,660	MAPPING, ANALYSIS AND EDUCATION MEASURES RELATED TO MARSH I
			OFF SYNDROME AND RESIDENTIAL DOCKS IN COASTAL GEORGIA
WALKER, RANDAL L	MARINE EXTENSION SERVICE	105,000	SAPELO ISLAND NATIONAL ESTUARINE RESEARCH RESERVE WATER
			QUALITY SYSTEM WIDE MONITORING PROGRAM AGREEMENT
VP FOR RESEARCH UNITS			
POWER, ALAN J	SEA GRANT PROGRAM	20,028	AQUATIC INVASIVE SPECIES OUTREACH: A TOOL KIT FOR EDUCATORS IN
* **		,	AMERICAN ZOO AND AQUARIUM ASSOCIATION MEMBER INSTITUTIONS
ZHANG, CHUANLUN	SAVANNAH RIVER ECOLOGY LAB	189,507	GENOMIC AND LIPID BIOMARKER MONITORING OF MICROBIAL
		,	COMMUNITIES AFFECTING THE FORMATION AND DEGRADATION OF GAS
		1,377,392	HYDRATE IN THE GULF OF MEXICO

1,377,392

Federal Flow-Through Sponsor/College/Investigator	Department	Funded Amount Title
US DEPARTMENT OF DEFENS	SE	
COLLEGE OF ARTS & SCIENCES	5 L	
DENNIS, WILLIAM MICHAEL	PHYSICS AND ASTRONOMY	63,984 ULTRASHORT PULSE PROPAGATION THROUGH OPTICAL SYSTEMS INCORPORATING ORGANIC, BIOLOGICAL AND NANOSCALE COMPOSITE ELEMENTS
DENNIS, WILLIAM MICHAEL	PHYSICS AND ASTRONOMY	120,000 ULTRASHORT PULSE PROPAGATION THROUGH OPTICAL SYSTEMS INCORPORATING ORGANIC, BIOLOGICAL AND NANOSCALE COMPOSITE ELEMENTS
GELLER, MICHAEL RAY	PHYSICS AND ASTRONOMY	29,429 A SCALABLE QUANTUM COMPUTER: SUPERCONDUCTING PHASE QUBITS COUPLED VIA RADIOFREQUENCY RESONATORS
COLLEGE OF VETERINARY MEDIC	INE	
HOGAN, ROBERT JEFF	ANATOMY AND RADIOLOGY	311,322 THE INFLUENCES OF N- AND O-LINKED GLYCOSYLATION ON THE IMMUNOGENICITY OF THE EBOLA VIRUS GLYCOPROTEIN
VP FOR PUBSV & OUTREACH UNITS	S	
WALKER, RANDAL L	MARINE EXTENSION SERVICE	$25{,}000$ SEA-COOS(SOUTH EAST ATLANTIC OCEAN OBSERVING SYSTEM)-YEAR FIVE IMPLEMENTATION
WALSER, MARY LUE WALSER, MARY LUE	OFFICE OF ACAD SPECIAL PROGRAM OFFICE OF ACAD SPECIAL PROGRAM	19,500 GEORGIA JUNIOR SCIENCE AND HUMANITIES SYMPOSIUM 2,600 RESEARCH ENGINEERING APPRENTICESHIP PROGRAM (REAP)
VP FOR RESEARCH UNITS NOAKES, SCOTT EDWARD	CTR FOR APPLIED ISOTOPE STUDY	85,614 AREAL MAPPING OF SEDIMENT CHEMISTRY AT THE PROPOSED GULFPOI MISSISSIPPI, ODMDS
		657,449
HE DEDARTMENT OF EDUCAT	TION	
US DEPARTMENT OF EDUCA	HON	
COLLEGE OF EDUCATION ALLEN, JOYCE E	LANGUAGE & LITERACY ED	16,500 RED CLAY WRITING PROJECT
ALLEN, JOYCE E	LANGUAGE & LITERACY ED	45,000 RED CLAY WRITING PROJECT
HOGE, JOHN	ELEMENTARY & SOCIAL STUDIES	41,113 GEORGIA STATE IN-SERVICE TEACHER TRAINING PLAN
LANGONE JR, JOHN	COMM SCI & SPECIAL ED	72,000 CENTER ON TECHNOLOGY AND STANDARDS-BASED REFORM FOR STUDENTS WITH DISABILITIES
COLLEGE OF FAMILY & CONSUM S STONEMAN, ZOLINDA	SCI INST ON HUMAN DEV & DISABILITY	156,000 TO PROVIDE TRAINING & TECHNICAL ASSISTANCE SUPPORT TO BABIES
STONEMAN, ZOLLINDA	INST ON HOMAN DEV & DISABILITY	CAN'T WAIT, CHILDREN WITH SPECAIL NEEDS, AND CHILDCARE PROVIDERSSERVICES
VP FOR PUBSV & OUTREACH UNITS	S	
STAKES, MARY E	CARL VINSON INSTITUTE OF GOVT	21,500 PROJECT CITIZEN 2007
VP FOR RESEARCH UNITS RUBIN, DONALD L	BIOMED & HEALTH SCI INSTITUTE	47,357 GLOSSARI: GEORGIA LEARNING OUTCOMES OF STUDENTS STUDYING
ROBIN, BONNED E	BIOWED & HEALTH SCHWITTETE	ABROAD RESEARCH INITIATIVE 399,470
		377,410
US DEPARTMENT OF ENERGY	Y	
COLL OF AGRIC & ENV SCI - AES EITEMAN, MARK ANDREW	BIOLOGICAL AG ENG RSCH COLLEGE	97,500 A METABOLIC ENGINEERING APPROACH TO IMPROVE PROTEIN PRODUCTION
COLLEGE OF ARTS & SCIENCES		
HAPPEK, UWE	PHYSICS AND ASTRONOMY	37,874 PHOSPHOR SYSTEMS FOR GENERAL ILLUMINATION SOILD STATE LIGHT (DOE)
HAPPEK, UWE	PHYSICS AND ASTRONOMY	72,126 PHOSPHOR SYSTEMS FOR GENERAL ILLUMINATION SOILD STATE LIGHT (DOE)
MEILE, CHRISTOF D	SCHOOL OF MARINE PROGRAMS	3,126 INTERCELLULAR GENOMICS OF SUBSURFACE MICROBIAL COLONIES
MEILE, CHRISTOF D	SCHOOL OF MARINE PROGRAMS	51,657 INTERCELLULAR GENOMICS OF SUBSURFACE MICROBIAL COLONIES
WANG, BI-CHENG	BIOCHEMISTRY & MOLECULAR BIOL	152,024 PERSONNEL ASSIGNMENT FOR GEROLD ROSENBAUM AT SBC-CAT (YR-4,
YEN, WILLIAM M	PHYSICS AND ASTRONOMY	39,604 IR-ACTIVE NANOPARTICLES IN SUPPORT OF DIESEL-ENGINE MONITORIN
ZHAO, YIPING	PHYSICS AND ASTRONOMY	70,917 HYDROGEN GENERATION USING INTEGRATED PHOTOVOLTAIC AND PHOTOELECTROCHEMICAL CELLS
COOPERATIVE EXTENSION SERVICE	<u>CE</u>	
ADAMS, THOMAS TUNSTALL	BIOLOGICAL AG ENG-CES	11,850 STATE PARTNERSHIPS TO ACCELERATE INDUSTRIAL ENERGY EFFECIEN

FOR PARTICLE BOARD MANUFACTURING

Federal Flow-Through Sponsor/College/Investigator	Department	Funded Amount Title
SCH OF PUBLIC & INTL AFFAIRS		
KHRIPUNOV, IGOR	CNTR FOR INTERNTL TRADE & SEC	24,608 WORKSHOP ON PSYCHOLOGICAL EFFECTS OF RADIOLOGICAL TERRORISM
SR VP ACADEMIC AFFAIRS UNITS ADOLPHSON, RYAN B	ENGINEERING	48,000 GEORGIA BIOMASS TASK FORCE: DEVELOPING A COORDINATED
,		STRATEGY FOR BIOMASS RESEARCH, DEVELOPMENT AND DEPLOYMENT IN GEORGIA
VP FOR RESEARCH UNITS		
HINTON, THOMAS G	SAVANNAH RIVER ECOLOGY LAB	31,955 TRANSGENERATIONAL EFFECTS FROM CHRONIC LOW-DOSE IRRADIATION IN A MEDAKA FISH MODEL SYSTEM
HINTON, THOMAS G	SAVANNAH RIVER ECOLOGY LAB	126,868 TRANSGENERATIONAL EFFECTS FROM CHRONIC LOW-DOSE IRRADIATION IN A MEDAKA FISH MODEL SYSTEM
STROJAN, CARL L	SAVANNAH RIVER ECOLOGY LAB	4,841 TECHNICAL REVIEW: COMMENTS ON SRS ENVIRONMENTAL REPORT FOR 2006
		772,950
US DEPARTMENT OF HEALTI	H AND HUMAN SERVICES	
COLL OF AGRIC & ENV SCI - AES		
ADANG, MICHAEL J	ENTOMOLOGY RESEARCH COLLEGE	150,630 FUNCTIONAL DOMAINS OF BACILLUS THURINGIENSIS ENDOTOXINS: IDENTIFICATION OF SITES ON MANDUCA SEXTA AMINOPEPTIDASE THAT INTERACT WITH CRYIA TOXINS
COLL OF AGRIC & ENV SCI - GEN		
BOWER, DONALD W NAEHER, LUKE PETER	EXTENSION FAMILY & CONSUMER SC ENVIRONMENTAL HEALTH SCI	421,858 BACK ON TRACK FAMILY MANAGEMENT EDUCATION 12,178 INTERNATIONAL TRAINING AND RESEARCH IN ENVIRONMENTAL AND
		OCCUPATIONAL HEALTH
COLL OF JOURNALISM & MASS CO	<u>MM</u>	
SPRINGSTON, JEFFREY K	COLL OF JOURNALISM & MASS COMM	23,641 PROMOTING COLON CANCER SCREENING AMONG AFRICAN AMERICANS
SPRINGSTON, JEFFREY K	COLL OF JOURNALISM & MASS COMM	17,352 PROMOTING BREAST CANCER SCREENING VIA COMPUTER V. PHONE (NATIONAL INSTITUTE ON NURSING RESEARCH)
COLLEGE OF ARTS & SCIENCES		
AMSTER, I JONATHAN	CHEMISTRY	80,000 SEQUENCING POLYSACCHARIDE COMPONENTS OF PROTEOGLYCANS
BLOUNT, RONALD LYNN	PSYCHOLOGY	17,479 PARENT/HEALTH CARE PROVIDER BEHAVIORS AND CHILD ANXIETY (NIH)
HOLMES, PHILIP V	PSYCHOLOGY	12,313 MECHANISM OF DISULFIRAM-INDUCED COCAINE ABSTINENCE
HOLMES, PHILIP V	PSYCHOLOGY	12,683 MECHANISM OF DISULFIRAM-INDUCED COCAINE ABSTINENCE
WANG, BI-CHENG	BIOCHEMISTRY & MOLECULAR BIOL	2,555 INTREST INCOME TO COMPANION ACCOUNT 10-21-RR166-432 RF SAIC/NIH, SER-CAT PROJECT
WANG, BI-CHENG	BIOCHEMISTRY & MOLECULAR BIOL	713 INTREST INCOME TO COMPANION ACCOUNT 10-21-RR166-432 RF SAIC/NIH, SER-CAT PROJECT
WANG, BI-CHENG	BIOCHEMISTRY & MOLECULAR BIOL	615 INTEREST INCOME TO COMPANION ACCOUNT 10-21-RR166-432 RF SAIC/NIH,
WANG, BI-CHENG	BIOCHEMISTRY & MOLECULAR BIOL	SER-CAT PROJECT 172 INTEREST INCOME TO COMPANION ACCOUNT 10-21-RR166-432 RF SAIC/NIH, SER, CAT PROJECT
WHITMAN, WILLIAM B	MICROBIOLOGY	SER-CAT PROJECT 61,090 METHANOCOCCUS MARIPALUDIS AS AN EMERGING MODEL ORGANISM
COLLEGE OF EDUCATION		
COLLEGE OF EDUCATION DISHMAN, RODNEY K	KINESIOLOGY	62,507 TESTING THE TRANSTHEORETICAL MODEL OF BEHAVIOR CHANGE (NIH)
IYER, SUNEETI NATHANI MCCULLY, KEVIN K	COMM SCI & SPECIAL ED KINESIOLOGY	72,825 INFANT VOCALIZATIONS AND THE FOUNDATIONS FOR SPEECH 10,162 CYTOCINE MODULATION BY FOLLICLE-STIMULATING HORMONE
COLLEGE OF PHARMACY RARTI ETT MICHAEL GRIEFITH	PHARMACEUTICAL & BIOMED SCIENC	15,502 AXONAL TRANSPORT AND MEMORY
BARTLETT, MICHAEL GRIFFITH CHU, CHUNG K	PHARMACEUTICAL & BIOMED SCIENC PHARMACEUTICAL & BIOMED SCIENC	15,502 AXONAL TRANSPORT AND MEMORY 448,518 CARBOCYCLIC NUCLEOSIDES FOR EMERGING VIRAL DISEASES
CHU, CHUNG K	PHARMACEUTICAL & BIOMED SCIENC	105,161 CHEMOTHERAPY AND TOXOPLASMA ADENOSINE KINASE
DALLAS, CHAM E	PHARMACEUTICAL & BIOMED SCIENC	304,000 HOSPITAL SURGE CAPACITY & EMERGENCY EVENT PREPAREDNESS EXCERCISES
DALLAS, CHAM E	PHARMACEUTICAL & BIOMED SCIENC	605,000 HOSPITAL SURGE CAPACITY AND EMERGENCY EVENT RESPONSE
DALLAS, CHAM E	PHARMACEUTICAL & BIOMED SCIENC	80,000 HOSPITAL SURGE CAPACITY AND EMERGENCY EVENT RESPONSE

ral Flow-Through Sponsor/College/Investigator	Department	Funded Amount Title
DALLAS, CHAM E	PHARMACEUTICAL & BIOMED SCIENC	75,000 BIOTERRORISM TRAINING AND CURRICULUM DEVELOPMENT PROGRAM
FAGAN, SUSAN C	CLINICAL AND ADMIN PHARMACY	66,896 MINOCYCLINE TO IMPROVE NEUROLOGIC OUTCOME
FAGAN, SUSAN C	CLINICAL AND ADMIN PHARMACY	5,136 NEUROPROTECTION IN PARKINSONS DISEASE - DRUG REVIEW
NAIR, VASU	PHARMACEUTICAL & BIOMED SCIENC	390,148 NUCLEOSIDE THERAPEUTICS FOR POX AND FILO VIRUSES
SHEPHERD, JOHN GREENE	CLINICAL AND ADMIN PHARMACY	47,500 MCG DISASTER TRAINING - 2007
COLLEGE OF PUBLIC HEALTH		
CORSO, PHAEDRA SHAFFER	HEALTH POLICY AND MANAGEMENT	11,922 OCAN
DEJOY, DAVID M	HEALTH PROMOTION & BEHAVIOR	285,980 ENVIRONMENTAL APPROACHES FOR OBESITY MANAGEMENT AT DOW
COLLEGE OF VETERINARY MEDICI	<u>NE</u>	
KAPLAN, RAY MATTHEW	INFECTIOUS DISEASES	20,000 TRANSFECTION AND PROMOTER ANALYSIS OF BRUGIA MALAYI (MODULAR SUBCONTRACTOR FOR UAB)
SCHOOL OF SOCIAL WORK		
ELLETT, ALBERTA	SCHOOL OF SOCIAL WORK	1,070,127 THE DHR AND DFCS IV-E UNIVERSITY CHILD WELFARE EDUCATION PROGRAM
VP FOR PUBSV & OUTREACH UNITS	1	
BITTNER, JANET S	CARL VINSON INSTITUTE OF GOVT	-65,000 MHDDAD PROFESSIONAL DEVELOPMENT TRAINING SERIES
BITTNER, JANET S	CARL VINSON INSTITUTE OF GOVT	2,014,645 MHDDAD PROFESSIONAL DEVELOPMENT TRAINING SERIES FY07
CLARK, RICHARD L	CARL VINSON INSTITUTE OF GOVT	45,104 PERFORMANCE MEASUREMENT AND EVALUATION SYSTEM (PERMES) 2
FERTIG, ANGELA R	CARL VINSON INSTITUTE OF GOVT	501,943 ECONOMIC IMPACT/WORKFORCE DEVELOPMENT ISSUES OF THE CHILDCARE INDUSTRY IN GEORGIA
LYNN, DAVID RANKIN	CARL VINSON INSTITUTE OF GOVT	33,000 SYNAR REGULATIONS 2006
MCRAE, ERIC ANDREW	OFC OF INFO TECH OUTREACH SERV	45,000 CONTINUED ENHANCEMENT OF WEB - ENABLED HEALTH DATA GIS
OLOONEY JR, JOHN A	CARL VINSON INSTITUTE OF GOVT	66,739 TECHNICAL SUPPORT AND TRAINING FOR THE PREVENTION MANAGEMENT INFORMATION SYSTEMS (PREVMIS) 2007
VP FOR RESEARCH UNITS		
AZADI, PARASTOO	COMPLEX CARBOHYDRATE CENTER	18,954 INNATE CELLULAR LECTIN-MEDIATED BINDING OF XENOGENEIC ANTIGENS
BARGE, J KEVIN	BIOMED & HEALTH SCI INSTITUTE	199,487 RISK COMMUNICATION TRAINING
BEACH, STEVEN R. H.	INSTITUTE FOR BEHAVIORAL RSCH	122,711 EFFICACY OF PROGRAM FOR STRONG AFRICAN AMERICAN MARRIAGES (DHHS)
BRODY, GENE H	INSTITUTE FOR BEHAVIORAL RSCH	-245,885 NIMH CENTER FOR RESEARCH IN RURAL MENTAL HEALTH: FAMILY & COMMUNITY HEALTH STUDY
BRODY, GENE H	INSTITUTE FOR BEHAVIORAL RSCH	112,130 NIMH CENTER FOR RESEARCH IN RURAL MENTAL HEALTH: FAMILY & COMMUNITY HEALTH STUDY
BRODY, GENE H	INSTITUTE FOR BEHAVIORAL RSCH	171,081 NIMH CENTER FOR RESEARCH IN RURAL MENTAL HEALTH: FAMILY & COMMUNITY HEALTH STUDY (GIBBONS)
DUCHARME, LORI	INSTITUTE FOR BEHAVIORAL RSCH	15,953 EVALUATION ACTIVITIES FOR SOUTHEAST ATTC
GLENN, TRAVIS C	SAVANNAH RIVER ECOLOGY LAB	125,854 DEVELOPMENT OF PEROMYSCUS GENOMICS
GLENN, TRAVIS C	SAVANNAH RIVER ECOLOGY LAB	-33,450 DEVELOPMENT OF PEROMYSCUS GENOMICS
HOHMANN, ANDREA G	INSTITUTE FOR BEHAVIORAL RSCH	52,944 ROLE OF ENDOCANNABINOIDS IN THE BEHAVIORAL CONSEQUENCES O SOCIAL ISOLATION
JOHNSON, J AARON	INSTITUTE FOR BEHAVIORAL RSCH	5,606 THE GEORGIA-TEXAS IMPROVING BREIF INTERVENTION PROJECT
KISSINGER, JESSICA	CTR TROP EMERGING GLOB DISEASE	1,217,537 SUBCONTRACT - INTERGRATED DATABASES FOR APICOMPLEXAN PATHOGENS
KISSINGER, JESSICA	CTR TROP EMERGING GLOB DISEASE	81,435 INFORMATICS ANALYSIS OF CRYTOSPORIDIUM GENE EXPRESSION
NEUHARTH-PRITCHETT, STACEY	INSTITUTE FOR BEHAVIORAL RSCH	14,324 POSITIVE YOUTH DEVELOPMENT: MENTORING OF YOUTH APPRENTICES
PRESTEGARD, JAMES	COMPLEX CARBOHYDRATE CENTER	EARLY HEAD START 246,476 STRUCTURAL GENOMICS OF EUKARYOTIC DOMAIN FAMILIES
SIMONS, RONALD L	INSTITUTE FOR BEHAVIORAL RSCH	142,236 VULNERABILITY AND RESILIENCE IN AFRICAN AMERICAN PARENTS

US DEPARTMENT OF INTERIOR

COLL OF AGRIC & ENV SCI - AES

BATZER, DAROLD P ENTOMOLOGY RESEARCH COLLEGE

18,000 RESTORATION OF FLOOD PULSES TO THE LOWER SAVANNAH RIVER: RESPONSES OF FLOODPLAIN INVERTEBRATES AND FISH

COLLEGE OF ARTS & SCIENCES

WILLIAMS, JOHN MARK ANTHROPOLOGY 15,000 GDNR - SITE FILE FY 07

Federal Flow-Through Sponsor/College/Investigator	Department	Funded Amount Title
COLLEGE OF VETERINARY MEDICI	NE	
FISCHER, JOHN R	WILDLIFE DISEASE STUDY	235,980 SOUTHEASTERN COOPERATIVE WILDLIFE DISEASE STUDY
FISCHER, JOHN R	WILDLIFE DISEASE STUDY	15,000 SOUTHEASTERN COOPERATIVE WILDLIFE DISEASE STUDY
FISCHER, JOHN R	WILDLIFE DISEASE STUDY	17,500 SOUTHEASTERN COOPERATIVE WILDLIFE DISEASE STUDY
FISCHER, JOHN R	WILDLIFE DISEASE STUDY	21,080 SOUTHEASTERN COOPERATIVE WILDLIFE DISEASE STUDY
FISCHER, JOHN R	WILDLIFE DISEASE STUDY	115,795 SOUTHEASTERN COOPERATIVE WILDLIFE DISEASE STUDY
FISCHER, JOHN R	WILDLIFE DISEASE STUDY	52,860 SOUTHEASTERN COOPERATIVE WILDLIFE DISEASE STUDY
MOORE, JAMES N	LARGE ANIMAL MEDICINE	74,000 ANTI-INFLAMMATORY EFFECT OF ADENOSINE A2A RECEPTOR AGONIST IN HORSES
EUGENE ODUM SCHOOL OF ECOLO	<u>GY</u>	
CARROLL, CARL RONALD	SCHOOL OF ECOLOGY	81,985 OUR SHARED FORESTS ECUADOR AND GEORGIA BIRD CONSERVATION PARTNERSHIP
COVICH, ALAN P	SCHOOL OF ECOLOGY	9,645 COORDINATION OF PROTOCOL REVIEWS FOR INVENTORY AND MONITORING LONG-TERM MONITORING IN THE SOUTHEAST REGION (SUBCONTRACT NO. OR5900-001.01)
KRAMER, ELIZABETH A	INSTITUTE OF ECOLOGY-RESEARCH	24,683 DEVELOPMENT OF A STATEWIDE DATABASE AND ANALYSIS OF FOREST CANOPY, IMPERVIOUS SURFACE AND LAND COVER
SCHOOL OF FOREST RESOURCES		
COOPER, ROBERT J	FORESTRY & NAT RES RESEARCH	14,549 MONITORING AND CONSERVATION OF COASTAL MARSHBIRDS II
COOPER, ROBERT J	FORESTRY & NAT RES RESEARCH	14,549 MONITORING AND CONSERVATION BIOLOGY OF COASTAL MARSHBIRD
RASMUSSEN, TODD CHRISTIAN	FORESTRY & NAT RES RESEARCH	18,000 CHARACTERIZING NUTRIENT RELEASES FROM SOUTHEASTERN PIEDMO LAKE SEDIMENTS
SR VP ACADEMIC AFFAIRS UNITS		
RISSE, LAWRENCE MARK	ENGINEERING	18,000 INVESTIGATING THE USE OF COMPOST IN SEDIMENT AND EROSION CONTROL UNDER CONCENTRATED FLOW CONDITIONS
VP FOR PUBSV & OUTREACH UNITS		
SANDERS, DOROTHEA	MARINE EXTENSION SERVICE	4,655 RAISING HORSESHOE CRABS TO RELEASE AT WASSAW (GA)
VP FOR RESEARCH UNITS GIBBONS, J WHITFIELD	SAVANNAH RIVER ECOLOGY LAB	64,000 FEASIBILITY OF TRANSLOCATION AS A MANAGEMENT TOOL FOR DIAMONDBACK RATTLESNAKES
GIBBONS, J WHITFIELD	SAVANNAH RIVER ECOLOGY LAB	8,000 ECOLOGY OF THE GOPHER TORTOISE (GOPHERUS POLYPHEMUS) IN SOU CAROLINA'S TILLMAN SAND RIDGE HERITAGE PRESERVE
		823,281
US DEPARTMENT OF LABOR		
COLLEGE OF FAMILY & CONSUM SE STONEMAN, ZOLINDA	<u>CI</u> INST ON HUMAN DEV & DISABILITY	157,584 JOBS FOR ALL: OLMSTEAD INITIATIVE 157,584
US DEPARTMENT OF STATE		
SCH OF PUBLIC & INTL AFFAIRS BERTSCH, GARY K	CNTR FOR INTERNTL TRADE & SEC	8,974 SAIC TASK ORDER 19 (MODIFICATION 5)
VP FOR PUBSV & OUTREACH UNITS		
AMES, GLENN C W	VPPSO & ASSOCIATE PROVOST	98,298 UNIVERSIDAD VERACRUZANA - UNIVERSITY OF GEORGIA APARTNERSH FOR RURAL ECONOMIC, EDUCATIONAL, AND HUMAN CAPITAL DEVELOPMENT 107,272
S DEPARTMENT OF TRANSP	ORTATION	
COLLEGE OF PUBLIC HEALTH		
FORS, STUART W	HEALTH PROMOTION & BEHAVIOR	309,400 GEORGIA HIGHWAY SAFETY PROGRAMS EVALUATION 309,400
IS ENVIRONMENTAL PROTEC	CTION AGENCY	
COLL OF AGRIC & ENV SCI - AES HOOGENBOOM GERRIT	RIOLOGICAL AG ENG PSCH GEOPGIA	6 180 AID MONITODING FOR DRY DEPOSITION (CASTNET III)

 $6{,}180\,$ AIR MONITORING FOR DRY DEPOSITION (CASTNET III)

COOPERATIVE EXTENSION SERVICE

BIOLOGICAL AG ENG RSCH GEORGIA

HOOGENBOOM, GERRIT

Federal Flow-Through Sponsor/College/Investigator	Department	Funded Amount	Title
GARBER, MELVIN P	ASSOC DEAN FOR EXTENSION	13,101	CHILDREN'S ENVIRONMENTAL HEALTH STATE COORDINATOR DEVELOPMENT, OUTREACH AND EDUCATION PROGRAM (EPA)
PARKS JR, JOHN D	NORTHEAST DISTRICT - CES	4,000	INITIATIVE FOR WATERSHED EXCELLENCE: UPPER ALTAMAHA PILOT
EUGENE ODUM SCHOOL OF ECOLO	<u>GY</u>		
FOWLER, LAURIE A	INSTITUTE OF ECOLOGY-RESEARCH	298,023	INITIATIVE FOR WATERSHED EXCELLENCE: UPPER ALTAMAHA, PHASE II, YEAR 3
PORTER, JAMES W	SCHOOL OF ECOLOGY	39,000	CORAL REEF MONITORING PROJECT: PHASE JUNE - DECEMBER 2006 (EPA)
VP FOR PUBSV & OUTREACH UNITS			
GATES, KEITH W	MARINE EXTENSION SERVICE	100,000	DEVELOPMENT OF HYDROMODIFICATION BMP MANUALS: A STRATEGY TO MEET CONDITIONS FOR APPROVAL OF THE COASTAL NONPOINT SOURCE PROGRAM
		460,304	
TOTAL		21,291,418	

SPONSORED AWARDS BY BUDGETARY/ACADEMIC UNITS

FOR PERIOD 07/01/2006 THROUGH 06/30/2007

UNIT NAME		ETARY ¹	11011	DEMIC ²
	PI CNT	AMOUNT	PI CNT	AMOUNT
COLL OF AGRIC & ENV SCI - AES				
AG & APPLIED ECON RSCH COLLEGE	6	168,969	3	18,169
AG & APPLIED ECON RSCH GEORGIA	7	293,923	14	3,965,007
ANIMAL SCIENCE RSCH COASTAL	20	182,535	20	193,453
ANIMAL SCIENCE RSCH COLLEGE	48	808,976	28	835,564
ASSIST DEAN'S OFF - COASTAL	1	252,874	20	254,874
ASSIST DEAN'S OFF - GEORGIA	19	2,854,831	19	1,872,517
ASSOC DEANS OFF RESEAR GENERAL	2	8,127,145	2	8,132,102
BIOLOGICAL AG ENG RSCH COASTAL	21	103,000	21	446,896
BIOLOGICAL AG ENG RSCH COLLEGE	16	169,437	23	300,299
BIOLOGICAL AG ENG RSCH GEORGIA	28	453,996	23	352,716
CENTER FOR FOOD SAFETY-GEORGIA	38	892,208	23	570,184
CROP & SOIL SCIENCES COASTAL	38	1,334,545	42	1,375,965
CROP & SOIL SCIENCES COLLEGE	34	2,509,499	31	2,510,747
CROP & SOIL SCIENCES GEORGIA	31	652,080	26	688,621
CTR APPLIED GEN TECH - COLLEGE	38	2,858,713	9	680,403
CTR OF AGRIBUS AND ECO DEVEL	1	9,500	0	000,403
DEAN & DIRECTORS OFFIC GENERAL	1	20,000	0	0
ENTOMOLOGY RESEARCH COASTAL	46	472,163	45	513,583
ENTOMOLOGY RESEARCH COLLEGE	50	1,984,223	26	823,807
ENTOMOLOGY RESEARCH GEORGIA	23	240,681	20	220,256
ENVIRONM HEALTH SCI COLLEGE	0	234,584	0	0
FIELD RSCH SERVICES COASTAL	0	0	6	117,228
FOOD SCI & TECHNOLOGY COLLEGE	11	234,335	21	449,155
FOOD SCI & TECHNOLOGY-GEORGIA	17	504,211	20	720,661
GENERAL EXPENSE COASTAL	21	1,125,692	5	109,012
HORTICULTURE RESEARCH COASTAL	15	291,082	14	269,515
HORTICULTURE RESEARCH COLLEGE	44	725,249	24	372,733
HORTICULTURE RESEARCH GEORGIA	9	106,533	17	200,539
MOUNTAIN RSCH & ED CTR GEORGIA	2	40,655	2	40,655
OFF OF GLOBAL PROGRAMS - RSCH	13	2,415,054	7	446,922
OFFICE OF COLLEGE ADVANCEMENT	2	32,000	2	32,000
PHYSICAL PLANT COASTAL	6	117,228	0	0
PLANT PATHOLOGY RESEARCH	26	425,359	7	18,361
PLANT PATHOLOGY RESRCH GEORGIA	22	176,645	23	201,645
PLANT PATHOLOGY RSCH COASTAL	59	846,186	51	749,393
POULTRY SCIENCE RSCH COLLEGE	30	224,781	16	97,940
TIFTON - INSTRUCTION	1	91,033	0	0
	746	31,979,925	592	27,580,922

¹Budgetary Unit is defined as the department or office responsible for managing and administering the primary sponsored project account. The total dollar value of a given award is credited to the budgetary unit.

²<u>Academic Unit</u> is the department where an investigator's salary line and academic appointment is held. The dollar amount listed here is equivalent to the percent intellectual credit identified by investigator(s) on the Proposal Transmittal Sheet.

	BUDG	SETARY ¹	ACA	DEMIC ²
UNIT NAME	PI CNT	AMOUNT	PI CNT	AMOUNT
COLL OF ACDIC & ENVIOL CEN				
COLL OF AGRIC & ENV SCI - GEN	0	0	_	22 279
AG - DEAN & DIRECTORS OFFICE	0	0	5	32,378
AG. LEAD, EDUC & COMM	2	223,435	2	223,435
AGRICULTURAL & APPLIED ECONOM	0	0	4	215,767
ANIMAL AND DAIRY SCIENCE	0	0	21	151,414
ASSOC DEANS OFF ACADEMIC AFFAI	1	10,000	1	10,000
BIOLOGICAL AGRICUL ENGINEERING	3	6,357	30	692,343
CROP & SOIL SCIENCES	4	666	62	3,433,698
ENTOMOLOGY	6	41,200	36	1,323,020
ENVIRONMENTAL HEALTH SCI	18	916,779	23	1,087,342
EXTENSION FAMILY & CONSUMER SC	27	2,417,622	17	739,155
FOOD SCIENCE & TECHNOLOGY	0	0	3	92,355
HORTICULTURE	13	145,781	22	256,569
OFF OF GLOBAL PROGRAMS - INST	3	91,666	2	1,048
PLANT PATHOLOGY	0	0	28	481,839
POULTRY SCIENCE	1	14,452	8	41,707
	78	3,867,958	264	8,782,069
COLL OF JOURNALISM & MASS COMM				
COLL OF JOURNALISM & MASS COMM	22	1,365,983	26	1,573,210
COLL OF VOCINIVILION & MINOS COMM	22	1,365,983	26	1,573,210
COLLEGE OF ARTS & SCIENCES				
ANTHROPOLOGY	22	505,576	30	1,655,254
ART	9	89,292	12	149,292
ARTIFICIAL INTELLIGENCE CENTER	3	60,000	0	(
ARTS & SC-SPECIAL PROGRAMS	1	84,000	7	80,870
ARTS & SCIENCES - DEANS OFFICE	8	76,055	9	178,799
BIOCHEMISTRY & MOLECULAR BIOL	67	7,646,215	71	9,780,851
BIOLOGICAL SCIENCES	1	2,482	1	10,000
CELLULAR BIOLOGY	20	3,539,940	35	6,482,092
CHEMISTRY	33	2,890,410	46	4,530,670
COMPARATIVE LITERATURE	0	0	1	84,000
COMPUTER SCIENCE	12	273,401	14	892,992
CTR FOR COMP QUANTUM CHEMISTRY	5	346,362	0	C
CTR FOR REMOTE SENSE & MAP SCI	2	5,109	4	35,758
DANCE	1	3,320	1	3,320
DRAMA AND THEATRE	3	32,541	7	103,525
ENGLISH	16	179,837	16	179,837
GENETICS	32	3,539,004	47	5,752,055
GEOGRAPHY	15	344,174	16	400,872
GEOLOGY	4	111,701	4	111,701
HISTORY	10	167,653	10	167,653
HUGH HODGSON SCHOOL OF MUSIC	13	128,550	13	128,550
MATHEMATICS	16	882,783	17	956,820
MICROBIOLOGY	27	3,134,217	32	3,964,276
MUSEUM OF NATURAL HISTORY	4	119,198	5	120,355
PHYSICS AND ASTRONOMY	32	2,192,437	38	2,471,251
PLANT BIOLOGY	35 15	2,967,608	33	2,822,184
PSYCHOLOGY BELICION	15	552,180	30	2,911,977
RELIGION	2	12,869	2	12,869

	BUDG	ETARY ¹	ACADEMIC ²		
UNIT NAME	PI CNT	AMOUNT	PI CNT	AMOUNT	
SCHOOL OF MARINE PROGRAMS	20	1,747,528	4.4	2 029 525	
SOCIOLOGY	29 2	, , , , , , , , , , , , , , , , , , ,	44	2,928,525	
		48,623	18	3,539,407	
SPEECH COMMUNICATION STATISTICS	1	4,857	18	1,984,076	
	6	108,268	9	158,143	
WOMENS STUDIES	<u>0</u> 446	31,796,190	<u>1</u> 591	15,000 52,612,975	
	440	31,790,190	391	32,012,973	
OLLEGE OF EDUCATION					
COMM SCI & SPECIAL ED	15	1,250,079	22	1,327,598	
COUNSELING & HUMAN DEVEL	10	90,769	4	56,263	
ED PSYCHOLOGY & INST TECH	10	129,119	10	381,096	
EDUCATION - DEANS OFFICE	51	8,400,706	35	4,653,169	
ELEMENTARY & SOCIAL STUDIES	3	91,836	4	146,434	
KINESIOLOGY	25	705,535	33	1,276,646	
LANGUAGE & LITERACY ED	12	271,226	15	1,335,000	
LIFELONG ED, ADMIN & POLICY	6	242,972	7	99,671	
MATHEMATICS & SCIENCE ED	5	1,922,516	6	2,278,651	
WKFORCE LEADERSHIP & SOC FND	8	287,766	12	1,453,137	
	145	13,392,524	148	13,007,665	
OLLEGE OF ENVIRONMENTS & DECICAL					
OLLEGE OF ENVIRONMENT &DESIGN	1	17 422	0	107.422	
COLLEGE ENVIRONMENT & DESIGN	1	17,433	2	107,433	
SCHOOL OF ENVIRONMENTAL DESIGN	6	238,725	7	154,975	
	7	256,158	9	262,408	
OLLEGE OF FAMILY & CONSUM SCI					
CHILD & FAMILY DEVELOPMENT	25	710,525	63	7,024,497	
COLLEGE OF FAMILY & CONSUM SCI	12	75,164	31	1,072,171	
FOOD & NUTRITION	26	904,865	30	1,544,367	
HOUSING & CONSUMER ECONOMICS	22	159,674	21	180,280	
INST ON HUMAN DEV & DISABILITY	8	523,163	1	1,348	
TEXTILES, MERCH. AND INTERIORS	6	22,000	5	19,750	
TEXTIEES, MERCH. THE HATERIORS	99	2,395,391	151	9,842,413	
COLLEGE OF PHARMACY CLINICAL AND ADMIN PHARMACY	18	1,191,656	17	1,272,709	
COLLEGE OF PHARMACY	32	486,082	32	605,029	
PHARMACEUTICAL & BIOMED SCIENC	43	3,961,007	46	4,225,305	
HIARMACEUTICAL & BIOMED SCIENC	93	5,638,745	95	6,103,043	
		3,030,743	93	0,103,043	
OLLEGE OF PUBLIC HEALTH					
COLLEGE PUBLIC HEALTH DEAN OFF	1	0	2	0	
EPIDEMIOLOGY & BIOSTATISTICS	1	0	0	0	
GERONTOLOGY	11	1,679,449	5	741,831	
HEALTH POLICY AND MANAGEMENT	5	299,225	13	710,197	
HEALTH PROMOTION & BEHAVIOR	14	1,048,576	10	428,826	
	32	3,027,250	30	1,880,854	
OU FEE OF VETEDINADV MEDICINE					
COLLEGE OF VETERINARY MEDICINE ANATOMY AND RADIOLOGY	5	362,989	10	873,953	

	RUDG	GETARY ¹	A C A	DEMIC ²
UNIT NAME	PI CNT	AMOUNT	PI CNT	AMOUNT
UNII NAME	HUMI	AMOUNT	11 (111	AMOUNT
DIAGNOSTIC LABS STAFF BENEFITS	1	0	0	0
INFECTIOUS DISEASES	49	5,754,251	46	4,951,402
LARGE ANIMAL MEDICINE	19	609,368	24	1,393,607
PATHOLOGY	31	402,033	34	874,324
PHYSIOLOGY AND PHARMACOLOGY	19	1,178,623	14	1,017,331
POPULATION HEALTH	68	3,566,011	57	2,679,033
SMALL ANIMAL MEDICINE	28	1,199,329	37	1,238,714
TIFTON DIAGNOSTIC LAB	4	17,168	5	152,168
VETERINARY MEDICINE-DEANS OFF	46	1,978,226	38	1,569,563
WILDLIFE DISEASE STUDY	55	2,431,392	50	2,420,106
WIEDER E DISEASE STOD 1	341	17,942,345	334	17,796,176
COOPERATIVE EXTENSION SERVICE	-	1 < 0.00	_	10115
AG & APPLIED ECONOMICS-CES	2	16,000	7	104,163
ANIMAL SCIENCE - CES	8	227,379	11	266,019
ASSISTANT DEAN/GRIFFIN CAMPUS	14	1,199,678	4	91,192
ASSOC DEAN FOR EXTENSION	15	632,099	14	682,148
BIOLOGICAL AG ENG-CES	58	1,473,812	38	1,193,290
CAES BUSINESS OFFICE-CES	1	21,966	4	62,466
CONTINUING EDUCATION - CES	2	35,000	0	0
CROP AND SOIL SCIENCES-CES	79	899,467	80	1,185,108
CTR OF AGRIBUS & ECO DEVEL CES	0	0	1	9,500
ENTOMOLOGY-CES	54	1,185,561	59	1,198,752
EXT FAMILY & CONSUMER SCI	6	6,986,649	5	6,852,649
FEED & ENVIRONMENTAL WATER LAB	0	0	2	18,000
HORTICULTURE-CES	12	189,885	15	249,825
NORTHEAST DISTRICT - CES	19	314,496	23	753,035
NORTHWEST DISTRICT - CES	32	983,084	26	577,228
OFF OF GLOBAL PROGRAMS - CES	8	83,133	3	22,067
OFFICE OF INFORM TECHNOLOGY	0	0	1	19,500
PLANT PATHOLOGY-CES	34	504,666	37	564,055
POULTRY SCIENCE-CES	16	171,710	19	297,232
SOIL, PLANT & WATER LAB	12	27,090	6	46,275
SOUTHEAST DISTRICT - CES	26	700,305	25	604,886
SOUTHWEST DISTRICT - CES	15	352,380	14	326,372
WEST DISTRICT - CES	0	0	10	282,124
4-H AND YOUTH-CES	4	282,000	4	282,000
	417	16,286,360	408	15,687,886
EUGENE ODUM SCHOOL OF ECOLOGY				
INSTITUTE OF ECOLOGY-RESEARCH	15	982,983	11	909,954
SCHOOL OF ECOLOGY	32	2,177,383	37	1,787,654
	47	3,160,366	48	2,697,608
OFFICE OF THE PRESIDENT	_		_	
PRESIDENTS OFFICE	2	1,500	2	1,500
	2	1,500	2	1,500
OTHER UNIVERSITY UNITS				
GENERAL INSTITUTIONAL EXPENSE	1	408,828	0	0
	1	408,828	0	0

	BUDG	SETARY ¹	ACA	DEMIC ²
UNIT NAME	PI CNT	AMOUNT	PI CNT	AMOUNT
CON OF BURNING & INTEL A FEATING				
SCH OF PUBLIC & INTL AFFAIRS	4.4	1 220 211	26	1 057 240
CNTR FOR INTERNTL TRADE & SEC	44	1,230,311	26	1,057,340
GLOBIS CENTER	1	10,248	1	10,248
INTERNATIONAL AFFAIRS - SPIA	3	116,055	11	208,161
POLITICAL SCIENCE	2	72,722	3	92,722
PUBLIC ADMIN & POLICY	1	100,041	1	100,041
SCH PUBLIC & INTRNTL AFFAIRS	<u>3</u> 54	48,480 1,577,857	5 47	28,475 1,496,987
		1,377,037	47	1,490,907
SCHOOL OF FOREST RESOURCES				
FOREST RES/AQUACULTURE-CES	0	0	10	70,250
FORESTRY & NAT RES RESEARCH	106	2,856,316	36	1,058,565
FORESTRY & NAT RES SERVICE	20	228,255	10	157,425
FORESTRY RESEARCH COLLEGE	0	0	1	340,000
SCHOOL FORESTRY & NATURAL RES	82	2,176,021	165	4,034,171
	208	5,260,592	222	5,660,410
SCHOOL OF LAW				
SCHOOL OF LAW CONTINUING LEGAL EDUCATION	1	1,602,000	1	1,602,000
SCHOOL OF LAW	22	784,000	22	784,000
SCHOOL OF LAW	23	2,386,000	23	2,386,000
		_,,		_,,,,,,,,
SCHOOL OF SOCIAL WORK				
SCHOOL OF SOCIAL WORK	5	2,457,294	6	2,530,269
	5	2,457,294	6	2,530,269
SR VP ACADEMIC AFFAIRS UNITS				
EITS SPECIAL SYSTEMS SUPPORT	0	0	1	30,000
ENGINEERING	26	816,852	8	388,290
ENTERPRISE INFO TECH SERV	0	0	1	922,450
GEORGIA MUSEUM OF ART	26	763,224	26	763,224
GEORGIA REVIEW	1	3,117	1	3,117
GRADUATE SCHOOL	4	164,301	4	205,114
INSTITUTIONAL DIVERSITY	3	9,050	0	0
LIBRARIES-BOOKS	18	478,680	10	283,300
LIBRARIES-GENERAL OPERATIONS	3	26,110	11	221,490
OFFICE INT'L AFFAIRS/EDUCATION	4	41,250	4	41,250
SR VP OFFICE ACADEMIC AFFAIRS	1	15,000	1	15,000
UNIVERSITY PRESS	13	202,388	13	202,388
ON VERSIT I TRESS	99	2,519,972	80	3,075,622
		_,= -, ,, ,		-,,
SR VP FOR EXTERNAL AFF UNITS				
CAREER CENTER	4	34,980	4	34,980
PUBLIC AFFAIRS	4	-639	4	-639
	8	34,341	8	34,341
SR VP FOR FINANCE & ADMIN				
ACCOUNTING DIVISION	0	0	4	447,370
PAYROLL DEPARTMENT	3	38,542	0	0
PHYSICAL PLANT-ADMINISTRATION	2	1,526,000	0	0
THE DICEASE I PUBLISHING HOLD	2	1,520,000	U	U

UNIT NAME		SETARY ¹	ACA.	DEMIC ²
UNII MAME	PI CNT	AMOUNT	PI CNT	AMOUNT
UGA POLICE DEPARTMENT	2	0	2	0
SR VP OFFICE FOR FIN & ADMIN	1	54,349	2	1,180,349
	8	1,618,891	8	1,627,719
TERRY COLLEGE OF BUSINESS				
BANKING AND FINANCE	1	4,003	3	107,928
ECONOMICS	6	97,889	6	97,275
INS/LEGAL STUD & REAL ESTATE	4	100,152	7	165,018
J M TULL SCH OF ACCOUNTING	9	203,680	9	203,680
MANAGEMENT	3	22,219	6	82,356
MANAGEMENT INFORMATION SYSTEMS	1	5,000	1	5,000
MARKETING AND DISTRIBUTION	1	211,899	1	211,899
SIMON S SELIG JR CTR ECON GROW	6	107,494	8	125,091
TERRY COLLEGE - DEANS OFFICE	38	2,065,813	28	1,819,902
	69	2,818,149	69	2,818,149
VETERINARY MEDICINE EXP STA VETERINARY MEDICINE EXP STA	0	0	1	87,331
VETERINART MEDICINE EAP STA	0	0	<u>1</u> 1	87,331
		0	1	07,331
VP FOR INSTRUCTION UNITS				
DIV OF ACADEMIC ENHANCEMENT	2	364,642	2	364,642
HONORS PROGRAM	5	27,077	5	27,077
INSTITUTE OF HIGHER EDUCATION	7	284,923	7	284,923
	14	676,642	14	676,642
VP FOR PUBSV & OUTREACH UNITS				
BOTANICAL GARDEN	29	1,580,842	31	1,613,728
CARL VINSON INSTITUTE OF GOVT	71	7,545,704	67	6,990,761
CONT ED: BUSINESS ADMIN	0	0	1	277,446
CONT ED: LEARNING SERVICES	2	519,779	1	242,333
FANNING INSTITUTE	5	895,749	6	905,249
INTL PUBLIC SERVICE & OUTREACH	0	0	1	98,298
MARINE EXTENSION SERVICE	38	1,471,677	39	1,478,358
OFC OF INFO TECH OUTREACH SERV	4	695,957	7	833,744
OFFICE OF ACAD SPECIAL PROGRAM	2	22,100	2	22,100
SMALL BUSINESS DEVELOPMENT CTR	145	2,423,466	145	2,423,466
VPPSO & ASSOCIATE PROVOST	6	245,529	3	92,231
viibo a ibboomilia ko vosi	302	15,400,803	303	14,977,714
VP FOR RESEARCH UNITS			٠	
BIOMED & HEALTH SCI INSTITUTE	25	2,306,142	3	48,945
CANCER CENTER OF EXCELLENCE	2	5,000	0	0
COMPLEX CARBOHYDRATE CENTER	79	11,507,677	79	11,485,360
CTR APPLIED GEN TECH - RI	21	1,567,081	6	870,024
CTR FOR APPLIED ISOTOPE STUDY	3	105,939	4	200,693
CTR TROP EMERGING GLOB DISEASE	22	5,222,921	1	132,372
	83	12,343,309	13	1,178,931
INSTITUTE FOR BEHAVIORAL RSCH	_	1 100 2 7	^	_
INSTITUTE OF BIOINFORMATICS	5	1,130,250	0	
	5 19 68	1,130,250 162,062 4,440,776	0 8 63	0 100,113 4,307,799

	BUD	GETARY ¹	ACA	DEMIC ²
UNIT NAME	PI CNT	AMOUNT	PI CNT	AMOUNT
SEA GRANT PROGRAM	13	1,341,883	4	145,848
UGARF SR FACULTY RSCH GRANT	82	11,144,000	0	0
VP OFFICE FOR RESEARCH	11	2,198,745	39	8,075,854
	433	53,475,785	220	26,545,937
VP FOR STUDENT AFFAIRS UNITS				
CAMPUS LIFE	1	18,000	0	0
RECREATIONAL SPORTS	2	83,000	2	83,000
STUDENT ACTIVITIES - PROGRAMS	1	35,000	1	35,000
STUDENT FINANCIAL AID	1	5,000	1	5,000
VP OFFICE FOR STUDENT AFFAIRS	5	22,090	6	40,090
WORK STUDY	1	1,000,000	1	1,000,000
	11	1,163,090	11	1,163,090
GRAND TOTAL	3,710	220,908,939	3,710	220,908,940

SUMMARY OF AWARDS BY MAJOR COLLEGE & DEPARTMENT AND SPONSOR TYPE FY2007

						OTHER		TOTAL
DEPARTMENT	FEDERAL	INDUSTRY	INTERNAT'L	PRIVATE-FDN	LOCAL GOVT	PRIVATE	STATE	AWARDS
COLL OF ACDIC & ENVIOU AEG								
COLL OF AGRIC & ENV SCI - AES	122 000	0	0	0	0	10 170	10,000	169.060
AG & APPLIED ECON RSCH CEORGIA	132,800	0	0	0	0	18,169	18,000	168,969
AG & APPLIED ECON RSCH GEORGIA	0	0	0	0	0	4,018	289,905	293,923
ANIMAL SCIENCE RSCH COASTAL	0	0	0	12,420	0	170,115	0	182,535
ANIMAL SCIENCE RSCH COLLEGE	-52,245	289,700	30,000	59,220	0	432,301	50,000	808,976
ASSIST DEAN'S OFF - COASTAL	0	0	0	0	0	-9,526	262,400	252,874
ASSIST DEAN'S OFF - GEORGIA	2,688,041	0	0	0	0	166,790	0	2,854,831
ASSOC DEAN'S OFF RESEAR GENERAL	8,123,145	0	0	0	0	4,000	0	8,127,145
BIOLOGICAL AG ENG RSCH COASTAL	0	0	0	5,000	0	40,000	58,000	103,000
BIOLOGICAL AG ENG RSCH COLLEGE	1,179	0	0	0	0	168,258	0	169,437
BIOLOGICAL AG ENG RSCH GEORGIA	25,000	56,030	37,269	0	0	305,197	30,500	453,996
CENTER FOR FOOD SAFETY-GEORGIA	24,380	491,976	0	0	0	375,852	0	892,208
CROP & SOIL SCIENCES COASTAL	565,245	0	0	0	0	720,730	48,570	1,334,545
CROP & SOIL SCIENCES COLLEGE	1,659,239	0	0	12,424	0	829,836	8,000	2,509,499
CROP & SOIL SCIENCES GEORGIA	332,139	12,000	0	0	0	293,941	14,000	652,080
CTR APPLIED GEN TECH - COLLEGE	1,177,784	146,197	50,000	32,580	0	1,422,152	30,000	2,858,713
CTR OF AGRIBUS AND ECO DEVEL	0	0	0	0	0	0	9,500	9,500
DEAN & DIRECTORS OFFIC GENERAL	20,000	0	0	0	0	0	0	20,000
ENTOMOLOGY RESEARCH COASTAL	105,639	15,625	0	0	0	200,499	150,400	472,163
ENTOMOLOGY RESEARCH COLLEGE	1,080,469	50,000	0	188,130	0	415,124	250,500	1,984,223
ENTOMOLOGY RESEARCH GEORGIA	0	6,250	0	0	0	209,431	25,000	240,681
ENVIRONM HEALTH SCI COLLEGE	234,584	0	0	0	0	0	0	234,584
FOOD SCI & TECHNOLOGY COLLEGE	60,000	50,000	0	0	0	124,335	0	234,335
FOOD SCI & TECHNOLOGY-GEORGIA	274,298	0	0	0	0	225,413	4,500	504,211
GENERAL EXPENSE COASTAL	539,542	20,640	20,500	0	0	18,000	527,010	1,125,692
HORTICULTURE RESEARCH COASTAL	39,000	0	0	15,000	0	217,082	20,000	291,082
HORTICULTURE RESEARCH COLLEGE	313,515	0	0	0	0	404,334	7,400	725,249
HORTICULTURE RESEARCH GEORGIA	0	0	0	0	0	106,533	0	106,533
MOUNTAIN RSCH & ED CTR GEORGIA	0	0	0	0	0	40,655	0	40,655
OFF OF GLOBAL PROGRAMS - RSCH	2,386,921	0	0	0	0	28,133	0	2,415,054
OFFICE OF COLLEGE ADVANCEMENT	0	0	0	0	0	32,000	0	32,000
PHYSICAL PLANT COASTAL	117,228	0	0	0	0	0	0	117,228
PLANT PATHOLOGY RESEARCH	129,303	0	-20,000	0	0	302,806	13,250	425,359
PLANT PATHOLOGY RESRCH GEORGIA	29,250	0	0	0	0	147,395	0	176,645
PLANT PATHOLOGY RSCH COASTAL	109,068	21,330	0	3,000	0	571,532	141,256	846,186

						OTHER		TOTAL
DEPARTMENT	FEDERAL	INDUSTRY	INTERNAT'L	PRIVATE-FDN	LOCAL GOVT	PRIVATE	STATE	AWARDS
POULTRY SCIENCE RSCH COLLEGE	13,013	0	0	0	0	211,768	0	224,781
TIFTON - INSTRUCTION	91,033	0	0	0	0	211,708	0	91,033
HETON - INSTRUCTION	20,219,570	1,159,748	117,769	327,774	0	8,196,873	1,958,191	31,979,925
	20,219,370	1,139,746	117,709	321,114	0	0,190,073	1,930,191	31,979,923
COLL OF AGRIC & ENV SCI - GEN	1							
AG. LEAD, EDUC & COMM	223,435	0	0	0	0	0	0	223,435
ASSOC DEAN'S OFF ACADEMIC AFFAI	0	0	0	0	0	10,000	0	10,000
BIOLOGICAL AGRICUL ENGINEERING	0	0	0	0	0	6,357	0	6,357
CROP & SOIL SCIENCES	0	0	0	0	0	666	0	666
ENTOMOLOGY	0	0	0	0	0	41,200	0	41,200
ENVIRONMENTAL HEALTH SCI	802,485	40,000	0	0	0	74,294	0	916,779
EXTENSION FAMILY & CONSUMER SC	26,157	0	0	0	17,336	98,067	2,276,062	2,417,622
HORTICULTURE	145,781	0	0	0	0	0	0	145,781
OFF OF GLOBAL PROGRAMS - INST	90,618	0	0	0	0	1,048	0	91,666
POULTRY SCIENCE	0	0	0	0	0	14,452	0	14,452
	1,288,476	40,000	0	0	17,336	246,084	2,276,062	3,867,958
COLL OF JOURNALISM & MASS COMM								
COLL OF JOURNALISM & MASS COMM	0	0	0	477	0	1,365,506	0	1,365,983
COLL OF JOCIANALISM & MAISS COMM	0	0	0	477	0	1,365,506	0	1,365,983
	Ü	O	Ü	1,,,	Ü	1,303,300	O	1,505,705
COLLEGE OF ARTS & SCIENCES	I							
ANTHROPOLOGY	314,933	0	0	10,000	0	138,643	42,000	505,576
ART	0	0	0	0	0	89,292	0	89,292
ARTIFICIAL INTELLIGENCE CENTER	60,000	0	0	0	0	0	0	60,000
ARTS & SC-SPECIAL PROGRAMS	84,000	0	0	0	0	0	0	84,000
ARTS & SCIENCES - DEAN'S OFFICE	0	0	0	49,984	0	26,071	0	76,055
BIOCHEMISTRY & MOLECULAR BIOL	6,584,258	204,867	173,576	0	0	483,514	200,000	7,646,215
BIOLOGICAL SCIENCES	0	0	0	0	0	2,482	0	2,482
CELLULAR BIOLOGY	2,509,436	0	0	50,000	0	925,504	55,000	3,539,940
CHEMISTRY	2,452,414	0	0	0	0	337,996	100,000	2,890,410
COMPUTER SCIENCE	150,590	0	0	0	0	122,811	0	273,401
CTR FOR COMP QUANTUM CHEMISTRY	346,362	0	0	0	0	0	0	346,362
CTR FOR REMOTE SENSE & MAP SCI	0	0	0	0	0	109	5,000	5,109
DANCE	0	0	0	0	0	3,320	0	3,320
DRAMA AND THEATRE	0	0	0	0	0	32,541	0	32,541
ENGLISH	0	0	0	0	0	179,837	0	179,837
GENETICS	3,184,543	46,431	9,430	213,447	0	85,153	0	3,539,004
GEOGRAPHY	311,733	0	0	0	0	27,441	5,000	344,174

						OTHER		TOTAL
DEPARTMENT	FEDERAL	INDUSTRY	INTERNAT'L	PRIVATE-FDN	LOCAL GOVT	PRIVATE	STATE	AWARDS
GEOLOGY	111,701	0	0	0	0	0	0	111,701
HISTORY	14,201	0	0	0	0	153,452	0	167,653
HUGH HODGSON SCHOOL OF MUSIC	0	0	0	0	0	128,550	0	128,550
MATHEMATICS	809,370	0	0	0	31,777	41,636	0	882,783
MICROBIOLOGY	2,332,660	103,732	5,741	0	0	622,818	69,266	3,134,217
MUSEUM OF NATURAL HISTORY	0	0	0	0	0	24,198	95,000	119,198
PHYSICS AND ASTRONOMY	1,540,526	353,363	128,800	0	0	169,748	0	2,192,437
PLANT BIOLOGY	2,322,029	0	0	0	0	645,579	0	2,967,608
PSYCHOLOGY	273,236	135,386	0	0	0	143,558	0	552,180
RELIGION	0	0	0	0	0	12,869	0	12,869
SCHOOL OF MARINE PROGRAMS	1,293,386	0	0	0	0	337,658	116,484	1,747,528
SOCIOLOGY	0	0	0	38,623	0	10,000	0	48,623
SPEECH COMMUNICATION	0	0	0	0	0	4,857	0	4,857
STATISTICS	108,268	0	0	0	0	0	0	108,268
	24,803,646	843,779	317,547	362,054	31,777	4,749,637	687,750	31,796,190
COLLEGE OF EDUCATION								
COMM SCI & SPECIAL ED	1,097,254	14,300	0	0	34,950	144,825	-41,250	1,250,079
COUNSELING & HUMAN DEVEL	0	0	0	0	0	34,506	56,263	90,769
ED PSYCHOLOGY & INST TECH	28,620	0	0	0	0	100,499	0	129,119
EDUCATION - DEAN'S OFFICE	2,370,469	255,109	8,700	0	326,775	554,920	4,884,733	8,400,706
ELEMENTARY & SOCIAL STUDIES	0	0	0	0	50,723	41,113	0	91,836
KINESIOLOGY	401,276	5,740	1,875	0	0	286,482	10,162	705,535
LANGUAGE & LITERACY ED	104,485	0	0	0	0	166,741	0	271,226
LIFELONG ED, ADMIN & POLICY	0	0	0	0	0	28,585	214,387	242,972
MATHEMATICS & SCIENCE ED	1,844,900	0	0	0	0	77,616	0	1,922,516
WKFORCE LEADERSHIP & SOC FND	0	0	0	0	0	196,982	90,784	287,766
	5,847,004	275,149	10,575	0	412,448	1,632,269	5,215,079	13,392,524
COLLEGE OF ENVIRONMENT &DESIGN								
COLLEGE ENVIRONMENT & DESIGN	0	0	0	0	0	17,433	0	17,433
SCHOOL OF ENVIRONMENTAL DESIGN	0	0	0	0	0	106,725	132,000	238,725
	0	0	0	0	0	124,158	132,000	256,158
COLLEGE OF FAMILY & CONSUM SCI								
CHILD & FAMILY DEVELOPMENT	0	0	0	0	15,000	79,405	616,120	710,525
COLLEGE OF FAMILY & CONSUM SCI	0	0	0	0	0	75,164	0	75,164
FOOD & NUTRITION	570,628	0	0	0	0	26,240	307,997	904,865
HOUSING & CONSUMER ECONOMICS	0	14,707	0	0	8,000	122,975	13,992	159,674

						OTHER		TOTAL
DEPARTMENT	FEDERAL	INDUSTRY	INTERNAT'L	PRIVATE-FDN	LOCAL GOVT	PRIVATE	STATE	AWARDS
INST ON HUMAN DEV & DISABILITY	Λ	0	0	0	0	157,584	365,579	502 162
TEXTILES, MERCH. AND INTERIORS	0	0	0	0	0	22,000	363,379	523,163 22,000
TEATILES, MERCH. AND INTERIORS	570,628	14,707	0	0	23,000	483,368	1,303,688	2,395,391
	370,628	14,707	U	U	23,000	463,306	1,303,088	2,393,391
COLLEGE OF PHARMACY								
CLINICAL AND ADMIN PHARMACY	142,957	260,657	0	72,000	0	561,646	154,396	1,191,656
COLLEGE OF PHARMACY	0	1,000	1,000	0	0	484,082	0	486,082
PHARMACEUTICAL & BIOMED SCIENC	1,349,466	184,855	0	8,000	0	1,234,184	1,184,502	3,961,007
	1,492,423	446,512	1,000	80,000	0	2,279,912	1,338,898	5,638,745
COLLEGE OF PUBLIC HEALTH	ı							
COLLEGE PUBLIC HEALTH DEAN OFF	0	0	0	0	0	0	0	0
EPIDEMIOLOGY & BIOSTATISTICS	0	0	0	0	0	0	0	0
GERONTOLOGY	1,562,696	0	0	94,753	0	22,000	0	1,679,449
HEALTH POLICY AND MANAGEMENT	287,303	11,922	0	0	0	22,000	0	299,225
HEALTH PROMOTION & BEHAVIOR	441,860	0	0	0	9,536	287,780	309,400	1,048,576
TILL IL TITT ROMOTION & BLITT FOR	2,291,859	11,922	0	94,753	9,536	309,780	309,400	3,027,250
	2,251,005	11,522	· ·	71,755	7,550	307,700	305,100	3,027,230
COLLEGE OF VETERINARY MEDICINE								
ANATOMY AND RADIOLOGY	0	0	0	0	0	362,989	0	362,989
ATHENS DIAGNOSTIC LAB	239,529	85,160	0	0	0	118,266	0	442,955
DIAGNOSTIC LABS STAFF BENEFITS	0	0	0	0	0	0	0	0
INFECTIOUS DISEASES	3,327,428	603,934	0	0	0	1,822,889	0	5,754,251
LARGE ANIMAL MEDICINE	0	103,136	0	108,920	0	397,312	0	609,368
PATHOLOGY	273,754	0	0	58,200	0	70,079	0	402,033
PHYSIOLOGY AND PHARMACOLOGY	888,281	278,280	0	0	0	12,062	0	1,178,623
POPULATION HEALTH	1,950,111	294,012	87,331	0	0	787,662	446,895	3,566,011
SMALL ANIMAL MEDICINE	0	259,143	166,719	14,976	0	758,491	0	1,199,329
TIFTON DIAGNOSTIC LAB	0	0	0	0	0	17,168	0	17,168
VETERINARY MEDICINE-DEAN'S OFF	502,066	0	0	20,000	0	1,456,160	0	1,978,226
WILDLIFE DISEASE STUDY	1,762,928	0	0	38,687	0	568,765	61,012	2,431,392
	8,944,097	1,623,665	254,050	240,783	0	6,371,843	507,907	17,942,345
COOPERATIVE EXTENSION SERVICE								
AG & APPLIED ECONOMICS-CES	0	0	0	0	0	1,000	15,000	16,000
ANIMAL SCIENCE - CES	9,841	0	0	0	0	18,620	198,918	227,379
ASSISTANT DEAN/GRIFFIN CAMPUS	1,109,456	0	0	0	0	36,222	54,000	1,199,678
ASSOC DEAN FOR EXTENSION	447,780	0	0	0	0	184,319	0	632,099
BIOLOGICAL AG ENG-CES	536,111	79,833	0	0	74,408	103,118	680,342	1,473,812

						OTHER		TOTAL
DEPARTMENT	FEDERAL	INDUSTRY	INTERNAT'L	PRIVATE-FDN	LOCAL GOVT	PRIVATE	STATE	AWARDS
CAES BUSINESS OFFICE-CES	0	0	0	0	0	0	21,966	21,966
CONTINUING EDUCATION - CES	0	0	0	0	35,000	0	0	35,000
CROP AND SOIL SCIENCES-CES	0	70,100	0	25,500	0	475,153	328,714	899,467
ENTOMOLOGY-CES	737,927	63,625	0	0	0	206,329	177,680	1,185,561
EXT FAMILY & CONSUMER SCI	6,986,649	0	0	0	0	0	0	6,986,649
HORTICULTURE-CES	0	0	0	0	0	186,885	3,000	189,885
NORTHEAST DISTRICT - CES	0	0	0	0	314,496	0	0	314,496
NORTHWEST DISTRICT - CES	0	0	0	0	983,084	0	0	983,084
OFF OF GLOBAL PROGRAMS - CES	0	0	0	0	0	83,133	0	83,133
PLANT PATHOLOGY-CES	15,000	0	0	2,500	0	371,140	116,026	504,666
POULTRY SCIENCE-CES	55,589	0	0	0	0	116,121	0	171,710
SOIL, PLANT & WATER LAB	0	0	0	0	0	27,090	0	27,090
SOUTHEAST DISTRICT - CES	0	0	0	0	678,279	22,026	0	700,305
SOUTHWEST DISTRICT - CES	0	0	0	0	333,080	19,300	0	352,380
4-H AND YOUTH-CES	0	0	0	0	0	100,000	182,000	282,000
	9,898,353	213,558	0	28,000	2,418,347	1,950,456	1,777,646	16,286,360
EUGENE ODUM SCHOOL OF ECOLOGY								
INSTITUTE OF ECOLOGY-RESEARCH	536,017	0	0	0	0	38,000	408,966	982,983
SCHOOL OF ECOLOGY	1,624,343	0	115,669	0	0	437,371	0	2,177,383
Seneda of Bedadol	2,160,360	0	115,669	0	0	475,371	408,966	3,160,366
OFFICE OF THE PRESIDENT								
PRESIDENT'S OFFICE	0	0	0	0	0	1,500	0	1,500
TRESIDENT S OTTICE	0	0	0	0	0	1,500	0	1,500
OTHER UNIVERSITY UNITS								
GENERAL INSTITUTIONAL EXPENSE	0	0	0	0	0	408,828	0	408.828
GENERAL INSTITUTIONAL DATENCE	0	0	0	0	0	408,828	0	408,828
~~~								
SCH OF PUBLIC & INTL AFFAIRS					_			
CNTR FOR INTERNTL TRADE & SEC	737,229	8,974	194,434	80,000	0	209,674	0	1,230,311
GLOBIS CENTER	0	0	0	0	0	10,248	0	10,248
INTERNATIONAL AFFAIRS - SPIA	0	0	0	0	0	116,055	0	116,055
POLITICAL SCIENCE	72,722	0	0	0	0	0	0	72,722
PUBLIC ADMIN & POLICY	0	0	0	0	0	0	100,041	100,041
SCH PUBLIC & INTRNTL AFFAIRS	0	0	20,000	0	0	28,480	0	48,480
	809,951	8,974	214,434	80,000	0	364,457	100,041	1,577,857

						OTHER		TOTAL
DEPARTMENT	FEDERAL	INDUSTRY	INTERNAT'L	PRIVATE-FDN	LOCAL GOVT	PRIVATE	STATE	AWARDS
SCHOOL OF FOREST RESOURCES								
FORESTRY & NAT RES RESEARCH	1,227,000	191,221	40,252	119,663	10,000	439,367	828,813	2,856,316
FORESTRY & NAT RES SERVICE	98,749	18,000	0	11,000	7,218	64,417	28,871	228,255
SCHOOL FORESTRY & NATURAL RES	262,280	169,388	2,300	340,000	0	1,220,709	181,344	2,176,021
	1,588,029	378,609	42,552	470,663	17,218	1,724,493	1,039,028	5,260,592
SCHOOL OF LAW								
CONTINUING LEGAL EDUCATION	0	0	0	0	0	1,602,000	0	1,602,000
SCHOOL OF LAW	0	0	0	0	0	784,000	0	784,000
	0	0	0	0	0	2,386,000	0	2,386,000
SCHOOL OF SOCIAL WORK								
SCHOOL OF SOCIAL WORK	0	0	0	0	0	31,021	2,426,273	2,457,294
	0	0	0	0	0	31,021	2,426,273	2,457,294
SR VP ACADEMIC AFFAIRS UNITS								
ENGINEERING	464,542	87,276	0	0	120,314	46,720	98,000	816,852
GEORGIA MUSEUM OF ART	0	0	0	0	0	718,719	44,505	763,224
GEORGIA REVIEW	0	0	0	0	0	3,117	0	3,117
GRADUATE SCHOOL	17,453	0	0	0	0	146,848	0	164,301
INSTITUTIONAL DIVERSITY	9,050	0	0	0	0	0	0	9,050
LIBRARIES-BOOKS	0	6,380	0	10,000	0	462,300	0	478,680
LIBRARIES-GENERAL OPERATIONS	0	0	0	26,110	0	0	0	26,110
OFFICE INT'L AFFAIRS/EDUCATION	10,000	0	0	0	0	17,750	13,500	41,250
SR VP OFFICE ACADEMIC AFFAIRS	0	0	0	0	0	15,000	0	15,000
UNIVERSITY PRESS	0	0	0	137,414	0	64,974	0	202,388
	501,045	93,656	0	173,524	120,314	1,475,428	156,005	2,519,972
SR VP FOR EXTERNAL AFF UNITS								
CAREER CENTER	0	0	0	0	0	34,980	0	34,980
PUBLIC AFFAIRS	0	0	0	0	0	-639	0	-639
	0	0	0	0	0	34,341	0	34,341
SR VP FOR FINANCE & ADMIN								
PAYROLL DEPARTMENT	0	0	0	0	0	38,542	0	38,542
PHYSICAL PLANT-ADMINISTRATION	0	0	0	0	0	1,526,000	0	1,526,000
SR VP OFFICE FOR FIN & ADMIN	0	0	0	0	0	54,349	0	54,349
UGA POLICE DEPARTMENT	0	0	0	0	0	0	0	(
	0	0	0	0	0	1,618,891	0	1,618,891

						OTHER		TOTAL
DEPARTMENT	FEDERAL	INDUSTRY	INTERNAT'L	PRIVATE-FDN	LOCAL GOVT	PRIVATE	STATE	AWARDS
TERRY COLLEGE OF BUSINESS	0	0	0	0	0	4.002	0	4.002
BANKING AND FINANCE	0	0	0	0	0	4,003	0	4,003
ECONOMICS	0	0	0	0	0	97,889	0	97,889
INS/LEGAL STUD & REAL ESTATE	0	0	0	0	0	100,152	0	100,152
J M TULL SCH OF ACCOUNTING	0	0	0	0	0	203,680	0	203,680
MANAGEMENT	0	0	0	0	0	22,219	0	22,219
MANAGEMENT INFORMATION SYSTEMS	0	0	0	0	0	5,000	0	5,000
MARKETING AND DISTRIBUTION	0	0	0	0	0	211,899	0	211,899
SIMON S SELIG JR CTR ECON GROW	0	0	0	0	0	53,994	53,500	107,494
TERRY COLLEGE - DEAN'S OFFICE	0	0	0	0	0	2,065,813	0	2,065,813
	0	0	0	0	0	2,764,649	53,500	2,818,149
VP FOR INSTRUCTION UNITS								
DIV OF ACADEMIC ENHANCEMENT	364,642	0	0	0	0	0	0	364,642
HONORS PROGRAM	0	0	0	0	0	27,077	0	27,077
INSTITUTE OF HIGHER EDUCATION	224,285	0	0	40,638	0	20,000	0	284,923
	588,927	0	0	40,638	0	47,077	0	676,642
VP FOR PUBSV & OUTREACH UNITS								
BOTANICAL GARDEN	20,000	0	0	0	0	1,500,845	59,997	1,580,842
CARL VINSON INSTITUTE OF GOVT	0	86,754	0	144,541	341,718	2,844,606	4,128,085	7,545,704
CONT ED: LEARNING SERVICES	0	0	0	0	0	0	519,779	519,779
FANNING INSTITUTE	0	0	0	0	514,669	0	381,080	895,749
MARINE EXTENSION SERVICE	153,716	0	0	4,655	0	187,113	1,126,193	1,471,677
OFC OF INFO TECH OUTREACH SERV	0	0	0	0	0	12,432	683,525	695,957
OFFICE OF ACAD SPECIAL PROGRAM	0	0	0	0	0	22,100	0	22,100
SMALL BUSINESS DEVELOPMENT CTR	2,423,466	0	0	0	0	0	0	2,423,466
VPPSO & ASSOCIATE PROVOST	0	0	0	0	0	198,298	47,231	245,529
	2,597,182	86,754	0	149,196	856,387	4,765,394	6,945,890	15,400,803
VP FOR RESEARCH UNITS								
BIOMED & HEALTH SCI INSTITUTE	1,960,353	0	0	50,000	0	48,945	246,844	2,306,142
CANCER CENTER OF EXCELLENCE	0	0	0	0	0	5,000	0	5,000
COMPLEX CARBOHYDRATE CENTER	10,119,593	210,000	7,950	60,000	0	1,060,134	50,000	11,507,677
CTR APPLIED GEN TECH - RI	0	0	28,318	0	0	1,538,763	0	1,567,081
CTR FOR APPLIED ISOTOPE STUDY	0	85,614	0	0	0	20,325	0	105,939
CTR TROP EMERGING GLOB DISEASE	3,915,949	0	0	3,000	0	1,303,972	0	5,222,921
INSTITUTE FOR BEHAVIORAL RSCH	9,244,585	0	0	2,184,466	14,324	706,134	193,800	12,343,309
	×,= 1 1,505	3	3	_,101,100	1 1,52 1	. 55,151	1,0,000	12,0 10,007

						OTHER		TOTAL
DEPARTMENT	FEDERAL	INDUSTRY	INTERNAT'L	PRIVATE-FDN	LOCAL GOVT	PRIVATE	STATE	AWARDS
INSTITUTE OF BIOINFORMATICS	280,250	0	0	0	0	800,000	50,000	1,130,250
MARINE INSTITUTE	24,843	0	0	0	0	-62,660	199,879	162,062
SAVANNAH RIVER ECOLOGY LAB	3,610,242	4,841	0	0	96,065	729,628	0	4,440,776
SEA GRANT PROGRAM	1,321,855	0	0	0	0	20,028	0	1,341,883
UGARF SR FACULTY RSCH GRANT	0	0	0	0	0	11,144,000	0	11,144,000
VP OFFICE FOR RESEARCH	0	41,273	0	0	0	2,157,472	0	2,198,745
	30,477,670	341,728	36,268	2,297,466	110,389	19,471,741	740,523	53,475,785
VP FOR STUDENT AFFAIRS UNITS								
CAMPUS LIFE	0	0	0	0	0	0	18,000	18,000
RECREATIONAL SPORTS	0	0	0	0	0	83,000	0	83,000
STUDENT ACTIVITIES - PROGRAMS	0	0	0	0	0	35,000	0	35,000
STUDENT FINANCIAL AID	0	0	0	0	0	0	5,000	5,000
VP OFFICE FOR STUDENT AFFAIRS	0	0	0	0	0	22,090	0	22,090
WORK STUDY	1,000,000	0	0	0	0	0	0	1,000,000
	1,000,000	0	0	0	0	140,090	23,000	1,163,090
TOTAL	115,079,220	5,538,761	1,109,864	4,345,328	4,016,752	63,419,167	27,399,847	220,908,939

## SUMMARY OF FUNDED AWARDS BY PRINCIPAL & CO-INVESTIGATOR(S)¹

FY 2007 (First - Fourth Quarters)

	PRINCIPAL INVESTIGATOR			IVESTIGATOR	TOTAL
PRINCIPAL INVESTIGATOR	COUNT	FUNDED AMT	COUNT	FUNDED AMT	FUNDED AMT
FRINCIPAL INVESTIGATOR	COUNT	FUNDED AMII	COUNT	FUNDED AMI	FUNDED AWIT
ADAMS, LAWRENCE ALLAN	142	2,423,484	0	0	2,423,484
ADAMS, MICHAEL W	6	896,875	3	380,978	
ADAMS, NIGEL GRAHAM	2	175,624	0	0	
ADAMS, THOMAS TUNSTALL	4	94,352	1	8,750	
ADANG, MICHAEL J	6	201,068	0	0,750	
ADOLPHSON, RYAN B	1	48,000	0	0	48,000
AFFOLTER, JAMES M	3	85,997	1	5,831	91,828
AHN, JEONGYOUN	1	25,000	0	0,031	25,000
AKRE, THOMAS S B	0	23,000	0	-26	
ALBER, MERRYL	2	285,623	2	70,000	
ALBERSHEIM, PETER	1	56,100	1	323,991	380,091
ALBERTS, JAMES J	6	137,930	0	323,991	137,930
ALEXEEV, VALERY	2	82,970	0	0	· ·
,	5	55,000	1	3,000	82,970
ALL, JOHN N		·	1		58,000
ALLEN JOYCE E	19	588,732	0	0	588,732
ALLEN, JOYCE E	2	39,000	0	0	39,000
ALLEN, SHEILA W	12	785,458	0	0	785,458
ALLEN, WESLEY D	0	0	1	57,525	· ·
ALLEXSAHT-SNIDER, MARTHA	0	5 000	1	45,000	45,000
ALLISON, JOHN R	1	5,000	0	0	5,000
ALTIZER, SONIA M	3	241,586	1	6,421	
ALTMAN, ELLIOT	0	0	4	96,437	96,437
ALVERMANN, DONNA E	1	200	1	115,131	115,331
AMES, GLENN C W	2	143,298	0	0	- ,
AMIR, NADER	0	-232,313	0	0	-232,313
AMSTER, I JONATHAN	2	326,515	0	0	326,515
ANDERSON, WYATT W	17	124,052	0	0	124,052
ANDRESS, ELIZABETH L	3	1,350	0	0	1,350
ANDREWS, KIMBERLY M	0	0	1	17,003	· ·
ANGLE, JAY SCOTT	1	20,000	0	0	20,000
ARKIN, GERALD F	17	190,817	0	0	190,817
ARMITAGE, ALLAN M	10	92,516	0	0	92,516
ARNOLD, JONATHAN	2	92,609	2	312,539	
ARNOLD, MICHAEL L	1	80,783	0	0	80,783
ARPINAR, ISMAILCEM B	1	27,579	1	-23,528	4,051
ATILES, JORGE HORACIO	5	885,404	0	0	885,404
AYERS, BENJAMIN C	2	19,501	0	0	19,501
AYOOB, JOHN	2	18,718	0	0	18,718
AYRES, KEVIN	0	0	1	28,800	28,800
AYRES, KEVIN M	0	0	1	1,815	1,815
AZADI, PARASTOO	1	18,954	1	197,617	216,571
AZAIN, MICHAEL J	6	21,422	0	0	21,422
AZOFF, EDWARD A	1	15,889	0	0	15,889
BABB, VALERIE	1	306	0	0	306
BACHTEL, DOUGLAS	0	0	1	5,883	5,883
BAILE, CLIFTON A	2	117,000	0	0	117,000
BAILL, CLII TON A	_	. ,			· /

¹The dollar amount listed here is equivalent to the precent credit identified by investigator(s) on the Proposal Transmittal Sheet.

	PRINCIPAL I	NVESTIGATOR	CO-INVI	ESTIGATOR	TOTAL
PRINCIPAL INVESTIGATOR		UNDED AMT		UNDED AMT	FUNDED AMT
THE COLUMN TO THE STATE OF THE	COCIVI	CIVEED THAT	COCIVI	CIVEEDIANI	TONBEBTHAT
BAILEY, DOUGLAS A	13	106,362	0	0	106,362
BAKER, FRANCIS TODD	1	872	0	0	872
BALDWIN, CHARLES A	1	0	2	139,292	139,292
BALES, DIANE W	8	142,302	3	146,873	289,175
BAMBER, LINDA S	1	40,305	0	0	40,305
BANDALOS, DEBORAH L	0	0	1	72,975	72,975
BAR-PELED, MAOR	1	199,999	0	0	199,999
BAREFIELD, RUSSELL M	1	2,902	0	0	2,902
BARGE, J KEVIN	1	139,641	0	0	139,641
BARRETT, GARY W	2	17,963	0	0	17,963
BARTLETT, MICHAEL GRIFFITH	2	200,357	1	6,567	206,924
BARTON, MICHELLE HENRY	2	9,544	0	0	9,544
BASS, THOMAS M	1	1,275	2	47,888	49,163
BATAL, AMY BETH	6	80,813	0	0	80,813
BATEMAN, FRED	1	16,983	0	0	16,983
BATZER, DAROLD P	3	114,361	0	0	114,361
BAUSKE, ELLEN M	3	78,307	0	0	78,307
BAYNES, KAREN BEATRICE	4	271,448	0	0	271,448
BEACH, STEVEN R H	0	0	2	116,298	116,298
BEACH, STEVEN R. H.	2	614,713	0	0	614,713
BEASLEY, JOHN P	10	145,479	0	0	145,479
BECK, MICHAEL BRUCE	1	77,016	1	4,500	81,516
BECK, MICHAEL D	2	128,810	0	0	128,810
BECKER, LEE B	4	478	0	0	478
BELL, WARREN STEPHEN	2	9,300	0	0	9,300
BELLOWS, BARBARA CAROL	1	26,152	1	69,555	95,707
BENDER, MICHAEL T	1	165,724	0	0	165,724
BENNETZEN, JEFFREY LYNN	4	591,764	2	444,341	1,036,105
BENSON, P GEORGE	11	1,057,325	0	0	1,057,325
BERGHAUS, ROY D	2	178,946	0	0	178,946
BERGMANN, CARL W	0	0	2	77,756	77,756
BERGSTROM, JOHN	3	36,169	0	0	36,169
BERISFORD, CHARLES W	7	356,000	0	0	356,000
BERLE, DAVID C	0	0	1	5,831	5,831
BERLIN, OVERTON BRENT	5	123,140	0	0	123,140
BERNARD, JOHN KYLE	4	67,881	1	2,628	70,509
BERTRAND, JOSEPH K	12	183,500	0	0	183,500
BERTSCH, GARY K	17	172,971	0	0	172,971
BERTSCH, PAUL M	24	2,578,940	1	59,551	2,638,491
BEUCHAT, LARRY R	2	17,000	1	37,046	54,046
BIBENS, BRIAN	0	0	1	3,520	3,520
BISPLINGHOFF, BETTY SHOCKLEY	1	25,362	0	0	25,362
BITTNER, JANET S	1	1,949,645	0	0	1,949,645
BLACK, MARSHA C	1	20,000	0	0	20,000
BLAS-MACHADO, URIEL	0	0	1	33,018	33,018
BLOUNT, RONALD LYNN	2	72,812	0	0	72,812
BOERMA, HENRY ROGER	14	841,793	1	3,000	844,793
BOLING, ANNA DURHAM	2	5,100	0	0	5,100
BOONS, GERARDUS JOSEPHUS	5	971,646	4	853,667	1,825,313
BOOTH, MELISSA G	0	0	1	1,242	1,242
BORDERS, BRUCE E	2	11,000	4	12,913	
BOSTROM, ROBERT P	1	44,573	0	0	44,573
BOTHE, ANNE KATHERINE	1	905	0	0	905

	PRINCIPALI	NVESTIGATOR	CO-INVES	STIGATOR	TOTAL
PRINCIPAL INVESTIGATOR		UNDED AMT		INDED AMT	FUNDED AMT
BOUTON, JOSEPH H	4	17,738	0	0	17,738
BOWEN, JOHN M	1	346,422	0	0	346,422
BOWER, DONALD W	2	1,131,232	3	10,777	
BOWERS, JOHN EDWARD	0	0	1	44,384	44,384
BOYD, KELLI	1	45,000	0	0	45,000
BOYD, NOLAN L	0	0	1	48,308	48,308
BOZEMAN, BARRY	1	100,041	0	0	100,041
BRACKETT, BENJAMIN G	1	1,185	0	0	1,185
BRADFORD, MARK A	3	419,320	0	0	419,320
BRAMAN, SUSAN KRISTINE	3	16,000	0	0	16,000
BRANCH, WILLIAM D	2	356,550	0	0	356,550
BRANNEN, PHILLIP M	6	27,240	1	1,063	28,303
BRENNEMAN, TIMOTHY B	13	188,950	2	1,800	190,750
BRIDGES, DAVID C	0	-8,608	0	0	-8,608
BRIGMAN, TRACEY	2	26,665	0	0	26,665
BRISBIN JR, I LEHR	2	97,645	0	0	97,645
BRODY, GENE H	12	2,652,487	5	215,193	2,867,680
BROOK, GEORGE A	1	12,000	0	0	12,000
BROOKS, PAUL J	13	387,559	1	79,298	466,857
BROOKS, RUSTY	1	85,254	0	0	85,254
BROSIUS, J PETER	6	216,868	1	13,090	229,958
BROWN, CATHLEEN NICOLE	1	84,310	0	0	84,310
BROWN, CATHY ANN	3	1,266	0	0	1,266
BROWN, CORRIE C	11	216,255	1	27,705	243,960
BROWN, MARK R	3	221,158	0	0	221,158
BROWN, SCOTT A	1	41,027	0	2.500	41,027
BROWN, STEVE L	1	262,400	2	3,500	·
BROWN, STEVEN M	3	63,570	1	50,545	114,115
BRUCKNER, JAMES V	1	32,837	0	0	· ·
BRUMMER, EDWARD CHARLES	4	134,580	0	0	134,580
BRYAN JR, ALBERT L	1	8,496	0	0	8,496
BUCK, JAMES W	3	3,810	0	0	3,810
BUDSBERG, STEVEN C		333,948	0		· ·
BUHLMANN, KURT A BULLOCK III, CHARLES S	1	1,000 20,000	1	26,704	27,704
	1	·	0	0	20,000
BUNTIN, GEORGE DAVID BURCHINAL, FREDERICK P	5	41,256 9,359	0	0	41,256
BURD, ADRIAN BENEDICT	1	54,512	0	123,000	9,359 177,512
BURGESS, TIMOTHY P	1	54,312	0		54,349
	5	889,336	0	0	889,336
BURKE, JOHN MICHAEL BURPEE, LEON LOUIS		48,900	0	0	48,900
BURTLE, GARY J	2	12,320	0	0	12,320
CABRERA, MIGUEL L	1	208,686	1	2,051	210,737
CAI, LIMING	1	93,954	0	2,031	93,954
CAI, WEI-JUN	2	84,944	0	0	84,944
CALHOUN, GEORGIA B	0	04,544	1	9,000	9,000
CALLAHAN, REBECCA MARIE	1	7,182	0	9,000	7,182
CAMPBELL, JONATHAN M	1	2,000	0	0	2,000
CAMUS, ALVIN C	1	40,000	0	0	40,000
CANTARELLA, JASON	1	184,571	0	0	184,571
CAPOMACCHIA, ANTHONY C	1	2,000	0	0	2,000
CARLSON, JON F	1	101,151	0	0	101,151
CARLSON, RUSSELL W	2	3,151	0	0	
CARLOUN, RUDDLLL W	2	3,131	ı	U	3,131

	DDINICIDAL D	NVESTIGATOR	CO INVI	ESTIGATOR	TOTAL
PRINCIPAL INVESTIGATOR		JNDED AMT		UNDED AMT	FUNDED AMT
THE COLUMN THE STREET OF THE STREET	COOM IN	JI,DED MIII	200111 1	CHEED MINI	1 OTTOLD THAT
CARMICHAEL, KAREN PAIGE	2	28,938	1	15,840	44,778
CARREIRA, LIONEL A	2	159,600	0	0	159,600
CARROLL, CARL RONALD	4	73,009	0	0	73,009
CARROLL, JOHN P	9	98,207	1	3,750	101,957
CARROW, ROBERT N	3	59,168	0	0	59,168
CARSWELL, ANDREW THOMAS	2	9,824	1	600	10,424
CASSITY JR, PRATT W	2	140,811	0	0	140,811
CASTENELL, LOUIS A.	0	-10,000	0	0	-10,000
CASTENELL, LOUIS ANTHONY	2	-1,550	0	0	-1,550
CASTLEBERRY, STEVEN BRYAN	5	233,895	1	1,470	235,365
CERVERO, RONALD M	4	23,384	0	0	23,384
CHANG, CHUNG-JAN	1	15,000	0	0	15,000
CHANG, SHU-MEI	1	107,691	0	0	107,691
CHAPMAN, SUE W	0	0	2	149,213	149,213
CHASTKOFSKY, LEONARD	0	0	1	184,571	184,571
CHEE, PENG WAH	11	310,428	0	0	310,428
CHEN, JIANG	2	67	0	0	67
CHEN, ZHENBANG	2	61,000	2	27,377	88,377
	1	8,123,145	0	0	8,123,145
CHIN, JEAN E	1	1,100	0	0	1,100
CHINNAN, MANJEET S	3	28,400	3	125,944	154,344
CHINNASAMY, SENTHIL	0	0	1	24,955	24,955
CHO, SUN-JOO	0	0	1	22,050	22,050
CHU, CHUNG K	10	1,159,297	0	0	1,159,297
CIESZEWSKI, CHRIS J	2	65,000	10	113,066	·
CLANCEY, KEVIN F	1	9,927	0	0	9,927
CLARK, ERNEST C CLARK, KEVIN D	12 0	1,143,117 0	$0 \\ 2$	0 26,460	1,143,117 26,460
CLARK, REVIN D CLARK, PETER LOUIS	1	15,000	0	20,400	15,000
CLARK, RICHARD L	2	80,992	0	0	80,992
CLARKE JR, GEORGE WESTON	3	124,266	0	0	124,266
CLAY-WARNER, JODY	0	124,200	1	75,189	75,189
CLEMENTZ, BRETT A	2	183,876	0	75,169	
CLUTTER, MICHAEL LEE	1	40,000	0	0	40,000
COCHRAN, THOMAS E	3	83,500	0	0	83,500
CODER, KIM D	0	05,500	4	11,975	
COFFIELD, JULIE A	1	307,247	0	11,575	307,247
COHEN, ALLAN S	1	2,450	2	269,189	271,639
COLANGELO, CARMON	2	3,630	0	0	3,630
COLE, DANA J	0	0,050	0	124,362	124,362
COLEMAN, THOMAS M	1	35,355	1	117,554	152,909
COLLEY, DANIEL G	4	799,542	0	0	799,542
COMMEYRAS, MICHELLE	1	5,000	1	115,131	120,131
COMPTON, MARGARET A	0	0	1	5,555	5,555
COMPTON, MARK M	0	0	1	3,439	3,439
CONDIT, CELESTE MICHELE	1	301,600	2	188,183	489,783
CONNER, PATRICK JOHN	3	37,500	0	0	37,500
CONROY, MICHAEL J	3	113,931	1	4,500	118,431
COOPER, DIANE L	5	32,506	0	0	32,506
COOPER, ROBERT J	6	94,398	3	88,541	182,939
COREY, STEPHEN D	1	3,117	0	0	3,117
CORN, JOSEPH L	2	290,783	2	100,000	390,783
CORSO, PHAEDRA SHAFFER	3	45,039	0	0	45,039
					=

	PRINCIDAL II	NVESTIGATOR	CO INV	'ESTIGATOR	TOTAL
PRINCIPAL INVESTIGATOR		UNDED AMT		FUNDED AMT	FUNDED AMT
	233111 11		220111		2 01.020 11111
COTTON, CAROL PHILLIPS	0	0	2	323,672	323,672
COURTENAY, BRADLEY C	1	41,581	0	0	41,581
COVERT, SARAH F	1	11,200	0	0	11,200
COVICH, ALAN P	1	9,645	0	0	9,645
COX III, JAMES F	2	15,564	0	0	15,564
COY, ANTON E	0	0	1	7,000	7,000
CRAIGE, BETTY JEAN	1	14,286	0	0	14,286
CRAMER, STEPHEN E	8	1,856,732	0	0	1,856,732
CROW, SUSAN R	0	-15,500	0	0	-15,500
CROWELL, WAYNE A	1	8,354	0	0	8,354
CROWLEY, JOHN	5	98,164	0	0	98,164
CSINOS, ALEXANDER S	13	212,883	0	0	212,883
CUDE, BRENDA J	1	13,992	0	0	13,992
CULBREATH, ALBERT K	11	130,505	3	23,450	•
CULPEPPER, ALFRED STANLEY	16	535,308	1	3,000	538,308
CUMMINGS, BRIAN S	1	50,000	1	16,500	66,500
CUNFER, BARRY M	1	880	0	0	880
CUOMO, CHRIS JUNE	1_	15,000	0	0	15,000
CURETON, KIRK J	7	64,958	0	0	64,958
CZARICK III, MICHAEL	2	3,000	1	6,836	9,836
CZARNOTA, MARK ANDREW	2	15,000	0	0	15,000
D ANGELO, GINO JUDE	1	101,610	0	0	101,610
DAILEY JR, HARRY A	4	181,546	1	132,601	314,146
DALLAS, CHAM E	4	1,064,000	0	0	1,064,000
DALTON, STEPHEN	4	634,312	1	197,617	831,929
DANIELS, RICHARD F	3 3	7,438	1	4,900	12,338
DARVILL, ALAN		490,791	0	0 25,875	490,791
DAS, KESHAV C DAUGHERTY, PATRICIA W	3	28,476 35,000	5 0	23,873	54,350 35,000
DAVIDOW, JASON H	0	33,000	1	8,146	8,146
DAVIS, ADAM J	1	10,316	0	0,140	10,316
DAVIS, ALICIA B	0	10,510	1	1,815	1,815
DAVIS, MARSHA A	2	37,855	0	1,813	
DAWE, R KELLY	3	143,956	2	318,982	462,938
DAY, JAMES LADON	4	38,841	0	0	38,841
DE ROODE, JACOBUS	1	19,263	0	0	19,263
DEAN, JEFFREY F D	1	60,511	0	0	60,511
DECHICCHIS, ALBERT R	1	34,950	0	0	34,950
DEJOY, DAVID M	2	160,958	1	100,319	261,277
DELAPLANE, KEITH S	1	7,029	0	0	7,029
DELLA, LINDSAY	0	0,029	1	53,903	53,903
DELLAFERA, MARYANNE	0	0	1	33,000	33,000
DENNIS, WILLIAM MICHAEL	5	188,209	0	0	188,209
DENNY, TIMOTHY P	1	35,575	1	99,578	135,153
DEOM, CARL M	1	6,250	1	62,100	68,350
DERVARTANIAN, DANIEL V	1	2,482	0	0	2,482
DEVOS, KATRIEN MARTHA	8	1,057,653	2	346,119	
DI IORIO, DANIELA	1	87,954	1	123,000	
DIAZ PEREZ, JUAN CARLOS	0	-1,965	0	0	-1,965
DIAZ-PEREZ, JUAN C	3	17,489	0	0	17,489
DICKENS, ERNEST DAVID	7	51,850	0	0	51,850
DICKERSON JR, HARRY W	2	25,000	0	0	25,000
DIETRICH-HENSEL, URSULA	0	0	2	14,469	
					=

	PRINCIPAL I	NVESTIGATOR	CO-INV	ESTIGATOR	TOTAL
PRINCIPAL INVESTIGATOR		UNDED AMT		FUNDED AMT	FUNDED AMT
DIRR, MICHAEL A	4	82,020	0	0	82,020
DISHMAN, RODNEY K	2	263,145	0	0	263,145
DLUHY, RICHARD A	0	0	2	447,001	447,001
DOCAMPO, ROBERTO	3	438,328	0	0	438,328
DONG, WEIBO	0	0	1	2,500	2,500
DONOVAN, LISA ALAYNE	4	395,033	0	0	395,033
DORE, TIMOTHY	0	0	2	66,498	66,498
DOSHI, PRASHANT J	1	53,864	0	0	53,864
DOUCE, G KEITH	4	152,680	1	6,000	158,680
DOUGAN, SCOTT	1	707,000	0	0	707,000
DOYLE, MICHAEL PATRICK	22	491,691	0	0	491,691
DRAKE, JOHN M	2	190,696	0	0	190,696
DUCHARME, LORI	2	92,468	0	0	92,468
DUCKETT, SUSAN K	0	-113,031	0	0	-113,031
DUNCAN, MICHAEL A	4	423,804	0	0	423,804
DUNCAN, PAUL DAVID	1	2,000	0	0	2,000
DUNNING, ARTHUR N	2	47,231	0	0	47,231
DURE III, LEON S	1	5,000	0	0	5,000
DUSANSKY, RICHARD	1	33,676	0	0	33,676
DUTCHER, JAMES D	7	38,040	0	0	38,040
DYER, THOMAS G	2	10,000	0	0	10,000
DZIMIANSKI, MICHAEL T	0	0	3	199,626	199,626
EASON, MARCUS A	5	36,378	0	0	36,378
EBY, LILLIAN T	2	765,532	0	0	765,532
ECKE, MARGOT	1	17,500	0	0	17,500
EDELBROCK, CRAIG	1	4,363	0	0	4,363
EDWARDS, GAYLEN L	0	0	1	17,069	17,069
EFFLER, REBECCA S	1	23,601	0	0	23,601
EILAND, WILLIAM U	26	763,224	0	0	763,224
EITEMAN, MARK ANDREW	3	95,342	1	2,451	97,793
EITENMILLER, RONALD R	2	62,500	0	0	62,500
EL-REMESSY, AZZA B	2	360,020	0	0	360,020
ELLETT, ALBERTA	1	1,070,127	0	0	1,070,127
ELLINGTON, C RONALD	2	48,000	0	0	48,000
ELY, LANE O	2	5,500	1	2,000	7,500
ENSLEY, DOUG	0	0	4	21,483	21,483
EPPS, WILLIAM DENNIS	0	0	1	9,500	9,500
ERGUL, ADVIYE	2	281,728	1	6,294	288,022
ERICKSON, MARILYN C	1	26,846	2	71,496	98,342
ESPELIE, KARL E	1	3,500	0	0	3,500
FAGAN, SUSAN C	5	197,624	0	0	197,624
FAIRCHILD, BRIAN DAVID	4	21,940	2	73,001	94,940
FARMER, MARK A	3	161,597	0	0	161,597
FECHHEIMER, MARCUS	1	83,101	0	0	83,101
FECHO, ROBERT ANTHONY	0	0	1	22,500	22,500
FELDMAN, MARYANN P	1	30,638	0	0	30,638
FERGUSON, NAOLA M	0	0	1	3,197	3,197
FERRARA, MICHAEL S	7	70,123	0	0	70,123
FERTIG, ANGELA R	1	250,972	0	0	250,972
FERTIG, CHAD D	1	213,000	0	0	213,000
FINCHAM, JACK	2	17,399	0	0	17,399
FIRESTONE, EVAN R	4	61,071	0	0	61,071
FISCHER, JOAN G	0	01,071	6	44,408	44,408
1 011111, 0011110	Ü	U	ı	17,700	17,700

	DDINCIDALI	NVESTIGATOR	CO INVE	STIGATOR	TOTAL
PRINCIPAL INVESTIGATOR		UNDED AMT		JNDED AMT	FUNDED AMT
TREACH AL HAVESTIGATOR	COUNT	STUDED MINIT	COUNT TO	ONDED MINI	T CIVILLE THAT
FISCHER, JOHN R	11	461,164	5	38,061	499,225
FISHER, JEFFREY W	1	2,618	0	0	2,618
FISHER, JEFFREY WILLIAM	4	260,960	1	19,702	280,662
FITT, WILLIAM K	1	8,000	0	0	8,000
FLANDERS, WILLIAM A	1	9,500	0	0	9,500
FLETCHER, STANLEY M	6	288,923	1	13,750	
FONSAH, ESENDUGUE GREG	0	0	2	56,953	56,953
FONSECA, MARCO T	1	62,499	1	32,711	95,209
FORS, STUART W	2	35,964	0	0	35,964
FORSCHLER, BRIAN T	7	228,166	0	0	228,166
FOSTER, MARK R	3	143,249	0	0	143,249
FOUTZ, TIMOTHY LEE	0	0	1	35,202	35,202
FOWLER, JEAN C	0	0	1	62,499	62,499
FOWLER, LAURIE A	1	298,023	0	0	298,023
FRAGASZY, DOROTHY M	1	3,999	0	0	3,999
FRANIC, DUSKA M	1	30,000	0	0	30,000
FRANK, JOSEPH F	5	89,335	0	0	89,335
FRANKLIN, JAMES LEE	2	258,209	0	0	258,209
FREEMAN, BYRON J	6	137,646	2	17,906	155,552
FREER, COBURN	4	53,624	0	0	53,624
FREIMUTH, VICKI S	4	858,465	1	59,846	918,311
FRICK, ANNE LINDSAY	2	54,440	0	0	54,440
FRIEDMAN, RICHARD ELLIOTT	1	10,391	0	0	10,391
FROETSCHEL, MARK A	2	56,600	0	0	56,600
FU, ZHEN	0	0	1	138,781	138,781
FULLER, ALBERTA LORRAINE	1	146	0	0	146
FURUKAWA, RUTH H	0	0	1	83,101	83,101
FUTRIS, THEODORE G	3	31,608	0	0	31,608
GAERTIG, JACEK	2	436,541	0	0	436,541
GAHLAUT, SEEMA	1	28,000	0	0	28,000
GAMMILL, CHARLES G	1	1,000	0	0	1,000
GANTT, TONIA AUSTIN	1	60,000	0	0	60,000
GARBER, MELVIN P	3	40,430	0	0	40,430
GARCIA PEREZ, MANUEL	0	0	1	2,393	2,393
GARCIA, MARICARMEN	1	81,144	2	87,497	168,641
GARDNER JR, DONALD MARK	0	0	1	33,856	33,856
GARDNER, WAYNE A	11	154,000	0	0	154,000
GARFIELD, MICHELLE NICOLE	3	9,050	0	0	9,050
GARNER, JOSEPH C	2	40,655	0	0	40,655
GARRISON, ERVAN G	4	102,302	0	0	102,302
GASKIN, JULIA WEBB	0	0	2	110,731	110,731
GAST, DAVID L	2	395,272	0	0	395,272
GATES, KEITH W	8	483,770	2	103,964	587,734
GATEWOOD, ROBERT D	2	1,763	0	0	1,763
GATTIE, DAVID K	0	0	3	97,694	97,694
GAUGHAN, MONICA MARIE	3	193,578	0	0	193,578
GAY, PAIGE ADAMS	0	0	1	134,434	134,434
GELLER, DANIEL	1	8,750	0	0	8,750
GELLER, MICHAEL RAY	1	29,429	0	0	29,429
GENG, YAN	1	300,000	0	0	300,000
GIBBONS, J WHITFIELD	6	187,187	0	0	187,187
GIBSON, SHARON M	1	134,000		0	134,000
GILBERT, LINDA S	1	54,000	0	0	54,000

	DDINCIDAL I	NVESTIGATOR	CO INV	ESTIGATOR	TOTAL
PRINCIPAL INVESTIGATOR		UNDED AMT		FUNDED AMT	FUNDED AMT
TRINGITAL INVESTIGATOR	COUNT	CINDED THAT	COUNT	CIVILID THAT	T CIVILLE THAT
GINGLE, ALAN R	0	0	2	63,613	63,613
GITAITIS, RONALD D	2	18,750	2	45,805	64,555
GITTLEMAN, JOHN LIND	4	350,890	0	0	350,890
GLASER, BRIAN A	1	9,000	0	0	9,000
GLASS, ANNE P	1	94,753	0	0	94,753
GLENN, TRAVIS C	4	142,861	2	79,412	222,272
GLISSON, JOHN R	9	189,588	0	0	189,588
GODETTE, DIONNE	1	10,000	0	0	10,000
GOODIE, ADAM S	2	212,486	1	55,139	267,625
GOODRUM, JOHN W	0	0	1	8,750	8,750
GOOTMAN, ELLIOT C	0	0	1	15,889	15,889
GOTTDENKER, NICOLE LYNN	0	0	1	13,312	13,312
GRAGSON, THEODORE L	2	930,805	0	0	930,805
GRANT, LINDA M	1	10,000	0	0	10,000
GRASSO, MAUREEN	1	68,255	0	0	68,255
GRAVES, WILLIAM M	0	0	1	1,000	1,000
GREEN, GARY TERENCE	4	152,412	0	0	152,412
GREENSPAN, PHILLIP	1	0	2	35,800	35,800
GREGORY, CHRISTOPHER	4	395	0	0	395
GREY, TIMOTHY LANE	4	17,360	1	56,525	73,885
GRIDER, ARTHUR	0	0	2	20,757	20,757
GRIFFIN, GLORY P	1	10,000	0	0	10,000
GROVER, RAJIV	1	57,812	0	0	57,812
GUILLEBEAU, LEE P	16	120,274	0	0	120,274
GUSTAVSON, SANDRA G	7	218,475	0	0	218,475
HAHN, MICHAEL G	1	345,662	1	60,051	405,713
HAJDUK, STEPHEN L	10	1,524,707	0	0	1,524,707
HALE, JEROLD L	1	4,857	0	0	4,857
HALL, DANIEL B	0	0	1	7,375	7,375
HALL, DAVID W	1	160,000	0	0	160,000
HAMILTON, ROBERT D	4	41,567	0	0	41,567
HAMILTON, SHANE LEE	1	14,201	0	0	14,201
HAMMOND JR, BILLY R	1	135,386	0	0	135,386
HAMMOND, SHELDON C	0	0	1	32,213	32,213
HAMRICK III, JAMES L	2	55,000	0	0	55,000
HANNA, WAYNE W	13	207,439	0	0	207,439
HANNAFIN, KATHLEEN M	0	0	1	63,000	63,000
HANNAFIN, MICHAEL	2	267,344	1	150,000	417,344
HANULA, GAIL	2	4,739,628	0	0	4,739,628
HANULA, GAIL M	4	2,121,357	0	0	2,121,357
HAPPEK, UWE	5	170,000	0	0	170,000
HARGROVE, JAMES LEE	0	0	1	19,800	19,800
HARMON, BARRY G	2	953	0	0	953
HARNISH, DOROTHY	3	987,355	0	0	987,355
HARPER, LOWRY ALLEN	2	55,589	1	6,836	62,425
HARRIS JR, GLENDON H	1	1,500	1	6,300	7,800
HARRIS JR, THOMAS G	1	340,000	0	0	340,000
HARRIS, RUTH B	2	496,878	0	0	496,878
HARRIS, TINA M	0	0	2	38,895	38,895
HARRISON, KERRY A	0	0	1	158,061	158,061
HART, KELSEY A	0	0	1	3,772	3,772
HARTEL, PETER G	0	0	2	144,955	144,955
HARTLE, DIANE K	2	36,400	0	0	36,400

	PRINCIPAL IN	NVESTIGATOR	CO-INV	VESTIGATOR	TOTAL
PRINCIPAL INVESTIGATOR		JNDED AMT		FUNDED AMT	FUNDED AMT
HARVEY, STEPHEN B	0	0	2	9,941	9,941
HASSAN, SAYED M	0	0	1	69,562	69,562
HATFIELD, LARRY L	I	0	0	0	0
HATHCOTE, JAN M	9	53,751	0	0	53,751
HAUSMAN, DOROTHY	0	0	2	312,539	312,539
HAWKINS, GARY L	2	56,033	3	103,054	159,087
HAYES, HARRY W	1	25,000	0	11.066	25,000
HEIM, NOEL A	0	51.006	1	11,966	
HENDRICK JR, RONALD L	3	51,096	0	0	51,096
HENDRIX, PAUL F	1	6,000	0	0	6,000
HENSEL, PATRICK	<u>l</u> 1	15,844	0	0	15,844
HEPINSTALL, JEFFREY A	1	30,000 245,435	0	0	30,000
HERREN, RAY V	3		0		245,435
HEUSNER, GARY L	0	24,500	1	1,257	1,257
HEYNEN, NIK	1	24,300	0	33,856	24,500
HICKEY, GREGORY JEROME		45,555	0	•	33,856
HILL, GARY MARTIN	5	175,000	-	0	45,555
HILL, MARY LOUISE HILL, NICHOLAS S	4	•	0	0	175,000
HILL, NICHOLAS S HILL, ROGER BRIAN	2	666 42,565	0 1	49,246	666 91,811
	<i>L</i>	20,000	0	49,240	20,000
HILTON, HOWARD N HINKLE, NANCY C	4	7,200	0	0	7,200
HINTON, THOMAS G	2	7,200	0	0	7,200 79,412
HODGE, THOMAS	$\frac{2}{2}$	437,500	0	0	437,500
HOENIG, MARGARETHE E	$\frac{2}{2}$	252,477	0	0	252,477
HOFACRE, CHARLES L	0	232,477	3	269,144	269,144
HOFFMAN, BRIAN J	1	15,000	0	209,144	15,000
HOGAN, ROBERT JEFF	3	340,010	3	481,486	
HOGE, JOHN	1	41,113	0	0	41,113
HOHMANN, ANDREA G	3	661,440	0	0	661,440
HOLLAND, STEVEN M	1	630	0	0	630
HOLLIBAUGH, JAMES T	8	1,194,782	1	123,000	1,317,782
HOLLOWAY, STEVEN R	1	13,987	3	67,324	81,311
HOLMES, JAMES R	0	0	3	13,429	13,429
HOLMES, PHILIP V	2	24,996	0	0	24,996
HOLT, KAREN E	2	639,749	0	0	639,749
HONDALUS, MARY K	4	402,077	0	0	402,077
HONG, JINKYU	0	0	1	3,750	3,750
HOOD III, M V	1	69,974	0	0	69,974
HOOGENBOOM, GERRIT	13	249,258	2	26,700	275,958
HOOK, JAMES E	2	165,561	0	0	165,561
HORNE, ARTHUR M	0	0	0	0	0
HORTON, DAN L	5	28,600	2	84,210	
HORTON, GERALD T	1	20,456	0	0	20,456
HOU, SU-I	1	9,536	0	0	9,536
HOUCK, ERIC A	0	0	1	12,121	12,121
HOWERTH, ELIZABETH W	0	0	5	258,547	258,547
HOYT, ROBERT E	8	62,990	0	0	62,990
HUA, GANG	2	101	0	0	101
HUBBARD, WILLIAM G	6	439,380	2	37,093	476,473
HUBBELL, STEPHEN P	4	108,357	0	0	108,357
HUDSON III, WILLIAM G	2	9,000	1	1,760	10,760
HUDSON, BETTY J	1	32,500	0	0	
		•	1	!	•

		L INVESTIGATOR		IVESTIGATOR	TOTAL
PRINCIPAL INVESTIGATOR	COUNT	FUNDED AMT	COUNT	FUNDED AMT	FUNDED AMT
HIDSON DANDALL D	1	0	0	0	0
HUDSON, RANDALL D	1	02.404	_	0	02.404
HUMPHREYS, JEFFREY MATTHEW	6	92,494		0	92,494
HUNG, YEN-CON	2	22,200		44,144	66,344
HURLEY, DAVID JOHN	3	102,190		58,348	160,538
HUSSEY, RICHARD S	7	37,570		0	37,570
INSOCE, JOHN C	3	47,000		2 0 40	47,000
IRWIN, KRISTEN MARK	2	24,293		2,940	27,233
IVARIE, ROBERT D	1	15,000		0	15,000
IYER, SUNEETI NATHANI	1	72,825		0	72,825
IZADI, ELHAM	1	36,421	0	0	36,421
IZLAR, ROBERT LEE	6	246,639		0	246,639
IZSAK, ANDREW G	0	0	1	119,189	119,189
JACKSON JR, THOMAS H	2	-9,939		0	-9,939
JACKSON, C RHETT	1	33,000		9,609	42,609
JACKWOOD, MARK W	6	656,158	3	96,513	752,670
JANG, WONCHEOL	1	10,000		0	10,000
JENKINS, TRACIE M	3	20,425	0	0	20,425
JENNINGS, CECIL A	8	332,360	1	17,500	349,860
JENSEN, MARK A	1	100,000	0	0	100,000
JOHNSON, J AARON	2	25,626	1	74,718	100,344
JOHNSON, JERRY W	9	137,241	0	0	137,241
JOHNSON, LEE N	1	7,500	0	0	7,500
JOHNSON, MARY ANN	7	181,924	2	312,539	494,464
JOHNSON, MICHAEL K	1	188,593	1	-115,891	72,702
JONES, KAREN H	1	26,219	0	0	26,219
JONES, LAWRENCE F	1	1,602,000		0	1,602,000
JONES, SCOTT	2	409,111	0	0	409,111
JONES, SCOTT A	3	179,344	5	56,071	235,415
JORDAN, CARL FREDERICK	0	0	1	5,831	5,831
JORDAN, JEFFREY L	6	3,657,334	0	0	3,657,334
JORDAN, THOMAS ROBERT	0	0	2	19,184	19,184
JOST, PHILIP H	2	-7,241	1	19,890	12,649
JOYE, SAMANTHA B	2	179,037		123,000	302,037
JURAT FUENTES, JUAN LUIS	1	42		0	42
KAMPHAUS, RANDY W	3	2,000	0	0	2,000
KANDASAMY, MUTHUGAPATTI K	2	26		0	26
KANE, MICHAEL B	5	31,602		0	31,602
KANEMASU, EDWARD T	6	408,587		0	408,587
KAPLAN, RAY MATTHEW	3	434,822		104,796	539,618
KARAPATAKIS, DENO J	0	0		1,000	1,000
KARLS, ANNA CECILIA	1	29,677		0,000	29,677
KARLS, ANNA CECILIA KARLS, RUSSELL KENNETH	2	35,787		12,485	48,272
	4			12,403	
KARNOK, KEITH J		39,415		44 726	39,415
KASTNER, JAMES R	0	20,000	1	44,736	44,736
KAZANCI, CANER	1	30,000		0	30,000
KAZEZ, WILLIAM H	1	16,840		251.709	16,840
KEEL, M KEVIN	1	25,881	6	251,708	277,589
KEITH, CHARLES H	0	0	1	58,959	58,959
KELLEY, WILLIAM T	5	45,350		0	45,350
KELLEY, WILLIAM TERRY	0	0	1	750	750
KEMERAIT JR, ROBERT C	10	179,680	4	26,550	206,230
KENNAMER, ROBERT A	2	17,804		0	17,804
KENNEDY, GILES W	5	215,400	0	0	215,400

	PRINCIPAL II	NVESTIGATOR	CO-INVI	ESTIGATOR	TOTAL
PRINCIPAL INVESTIGATOR		UNDED AMT		FUNDED AMT	FUNDED AMT
KHERSONSKY, JULIA A	4	76,523	0	0	76,523
KHRIPUNOV, IGOR	4	68,767	0	0	68,767
KILPATRICK, JEREMY	0	0	1	553,470	553,470
KINDER, JACQUELYN S	1	1,772	0	0	1,772
KING, CHRISTOPHER SIMON	1	2,064	1	132,165	134,229
KING, KAREN W	0	0	2	92,539	92,539
KIPREOS, EDWARD T	4	520,147	1	23,430	543,577
KISAALITA, WILLIAM S	0	0	1	750	750
KISSEL, DAVID E	2	6,551	1	34,781	41,332
KISSINGER, JESSICA	5	1,133,146	1	86,386	
KLEVEN, STANLEY H	9	125,665	0	0	125,665
KLOEPPEL, BRIAN D	0	0	2	259,405	259,405
KLONOWSKI, KIMBERLY D	1	220,000	0	0	220,000
KNAPP, STEVEN J	5	1,063,014	0	0	1,063,014
KNAUFT, DAVID ALAN	4	52,000	2	15,831	67,831
KNEIB, RONALD T	0	-62,660	0	0	-62,660
KNUDSEN, HANNAH KATHRYN	1	3,055	0	0	3,055
KOBALLA JR, THOMAS R	2	2,008,840	1	73,006	
KOCHUT, BEATA D	0	0	1	15,000	15,000
KOCHUT, KRZYSZTOF J	0	0	2	10,189	10,189
KOGAN, STEVEN MILES	1	56,609	2	338,620	395,229
KOONCE, JOAN	0	0	2	1,475	1,475
KOWALEWSKI, STEPHEN A	1	12,000	0	0	12,000
KRAEMER, EILEEN T	0	0	1	365,261	365,261
KRAMER, ELIZABETH A	4	179,508	0	0	179,508
KRAUSE, DUNCAN C	1	279,144	0	0	279,144
KRETZSCHMAR JR, WILLIAM A	3	31,500	0	0	31,500
KREWER, GERARD W	1	11,000	2	124,284	135,284
KROPF, NANCY P	2	31,021	0	0	31,021
KRUGMAN, DEAN M	0	0	1	57,344	57,344
KRUNKOSKY, THOMAS M	1	9,596	1	4,478	14,074
KUHNERT, KARL W	1	39,000	0	0	39,000
KUNDELL, JAMES E	3	129,564	0	0	· ·
KUNDERT-GIBBS, KRISTIN ANN	1	15,000	0	0	15,000
KUSHNER, SIDNEY R	1	323,417	0	0	323,417
KUTAL, CHARLES R	0	0	1	149,678	
KVIEN, CRAIG K	7	340,341	2	3,975	344,316
KWASS, MICHAEL A	l	33,000	0	0	33,000
KWONG, WINGHAN JACQUELINE	l ~	30,000	0	0	30,000
LACY, MICHAEL P	5	25,602	1	5,831	31,433
LACY, RICHARD CURTIS	1	3,000	1	2,460	5,460
LAFAYETTE, PETER R	0	0	1	169,557	169,557
LAFONTAINE, ERIC R	3	610,909	0	0	610,909
LAING, EMMA E	0	0	1	25,813	25,813
LANDAU, DAVID P	4	261,726	1	42,038	303,764
LANDRUM, THOMAS S	2	1,500	0	0	1,500
LANDRY JR, GILBERT W	0	0	1	12,885	12,885
LANGONE JR, JOHN	4	551,527	0	00.527	551,527
LANGSTON JR, DAVID B	4	62,500	3	88,537	151,037
LANIER, LANNIE LOVETT	2	35,102	0	0	35,102
LANIER, LANNIE LOVETT	24	665,203	0	17.003	665,203
LANZILOTTA, WILLIAM N	1	5,000	1	17,903	
LASTRAPES, WILLIAM D	3	15,000	0	0	15,000

	DEINICIDAL II	NVESTIGATOR	CO INV	VESTIGATOR	TOTAL
PRINCIPAL INVESTIGATOR		UNDED AMT		FUNDED AMT	FUNDED AMT
	200111 11			- 51.525 /11111	- 01,222 /11111
LATIMER, KENNETH S	6	1,131	0	0	1,131
LAUDERDALE, JAMES D	1	50,000	1	58,959	108,959
LAUTH, THOMAS P	1	10,000	0	0	10,000
LAW, S EDWARD	3	3,967	0	0	3,967
LAWRENCE, THOMAS M	2	8,470	0	0	8,470
LAZAR, NICOLE	0	0	1	16,000	16,000
LECLERC, MONIQUE Y	1	299,882	1	6,000	305,882
LEDVINKA, CHRISTINE BETH	1	95,000	0	0	95,000
LEE, DAVID C	1	3,302,000	0	0	3,302,000
LEE, DWIGHT R	1	31,616	0	0	31,616
LEE, MARGIE D	0	0	2	17,419	17,419
LEE, R DEWEY	4	78,750	0	0	78,750
LEEBENS-MACK, JAMES H	2	461,255	0	0	461,255
LEFFERT, PAMELA T	1	1,000	0	0	1,000
LEIGH, THOMAS W	1	62,294	0	0	62,294
LENTS, CLAY A	0	0	1	1,000	1,000
LEONAS, KAREN K	0	0	1	2,250	2,250
LEROY, BRUCE E	0	0	1	14,310	14,310
LEWIS III, A JEFFERSON	27	2,620,845	0	0	2,620,845
LEWIS, KENNETH L	1	300	0	0	300
LEWIS, RICHARD D	2	45,794	0	0	45,794
LEWIS, STEVEN P	0	0	1	38,419	38,419
LI, YEHUA	1	17,500	0	17.400	17,500
LIPP, ERIN K	3	370,658	2	17,499	388,157
LITTLE, SUSAN D	2 1	1,005,000	0	0	1,005,000
LIVE, DAVID H	1	216,543	0	0	216,543
LOCKHART, LETTIE L LOCKLIN, JASON	1	1,306,329 200,000	0	0	1,306,329 200,000
LOGAN JR, HENRY H	3	-18	0	0	-18
LOHR, LUANNE	1	107,800	1	5,831	113,631
LONG, TIMOTHY EDWARD	1	200,000	0	0,031	200,000
LORENZ, WILLIAM WALTER	1	200,000	0	0	0
LORENZINI, DINO J	1	28,088	0	0	28,088
LOWE, DONALD ROBERT	5	64,112	0	0	64,112
LUO, MENG	1	20,000	0	0	20,000
LUSK, MARK W	1	6,250	0	0	6,250
LYALL, NEIL	1	71,006	0	0	71,006
LYNN, DAVID RANKIN	2	53,000	0	0	53,000
MA, LI	0	0	3	120,397	120,397
MACE JR, ARNETT C	3	-54,464	0	0	-54,464
MACRAE, ANDREW WAYNE	0	0	1	5,940	5,940
MADDEN, MARGUERITE	4	38,777	0	0	38,777
MAERZ III, JOHN CHARLES	6	289,595	0	0	289,595
MAGNANI, LORIS ALBERTO	0	0	1	26,350	26,350
MAHAFFEY, EDWARD A	2	12,000	0	0	12,000
MAIER, ROBERT J	2	218,732	0	0	218,732
MALMBERG, RUSSELL L	0	0	1	70,466	70,466
MANLEY, NANCY R	2	546,896	0	0	546,896
MARABLE, F GEORGE	2	106,892	0	0	106,892
MARSH, JOAN E	32	983,084	0	0	983,084
MARTINEZ-ESPINOZA, ALFREDO D	4	29,000	0	0	29,000
MARTINEZ, ALFREDO	0	0	1	32,711	32,711
MATTHEWS, D ERIC	10	224,000	0	0	224,000

	PRINCIPAL IN	VESTIGATOR	CO-INVF	STIGATOR	TOTAL
PRINCIPAL INVESTIGATOR		NDED AMT		JNDED AMT	FUNDED AMT
	200111 10	111111	2001,1		2 01.020 11111
MATTHEWS, PAUL H	5	230,025	0	0	230,025
MATTSSON, BRADY JAMES	1	56,786	0	0	56,786
MAULDIN, TERESA A	1	875	1	600	1,475
MAURICIO, RODNEY	1	41,031	1	148,300	189,331
MAXWELL, SHERONTAE B	0	0	1	346,410	346,410
MCARTHUR, J VAUN	1	7,623	0	0	7,623
MCCALL, JOHN W	1	304,492	0	0	304,492
MCCLENDON, RONALD W	0	0	1	3,000	3,000
MCCULLY, KEVIN K	1	10,162	1	25,803	35,965
MCDOUGALD, LARRY R	9	44,096	0	0	44,096
MCDOWELL, JENNIFER E	1	73,750	1	55,139	128,889
MCDUFFIE, CHARLES H	0	0	1	39,649	39,649
MCEACHERN, MICHAEL J	1	277,475	1	70,466	347,941
MCGRAW, ROYAL A	4	6,031	0	0	6,031
MCHUGH, JOSEPH V	6	510,550	0	0	510,550
MCKINNEY, ELIZABETH COHEN	2	26	0	0	26
MCKISSICK, JOHN C	0	0	1	8,750	8,750
MCNULTY, THOMAS L	0	0	3	67,324	67,324
MCPHERSON, ROBERT M	15	166,564	1	22,153	188,717
MCRAE, ERIC ANDREW	4	695,957	1	84,787	780,744
MCVAY, KENT A	0	0	1	830	830
MCWATTERS, SUSAN K	0	0	1	19,250	•
MEAD, DANIEL G	2	59,258	9	529,701	588,959
MEAGHER, RICHARD B	9	929,920	0	122,000	929,920
MEILE, CHRISTOF D	2	54,783 200	1	123,000	177,783 200
MELTZER, RICHARD S MENGAK, MICHAEL THOMAS	1 5	85,483	0 1	37,500	122,983
MERKLE, SCOTT A	3	135,701	0	37,300	135,701
MEWBORN, DENISE S	1	93,053	0	0	93,053
MEYER, MARY C	1	16,000	0	0	16,000
MIDDLEBROOKS, CAROLE	1	18,000	0	0	18,000
MILLER, CRAIG A	3	75,702	1	15,845	91,547
MILLER, DEBRA LEE	1	8,584	0	15,645	
MILLER, DORIS MARIE	10	239,529	1	150,000	
MILLER, JOHN A	0	0	3	368,821	368,821
MILLER, KARL V	5	41,500	3	170,760	212,260
MILLER, LLOYD STEPHEN	0	0	1	29,323	29,323
MILLER, PATRICIA	2	6,250	0	0	6,250
MILLER, WILLIAM LYNN	13	265,773	0	0	265,773
MILLER, WILLIAM P	1	100,000	1	4,500	104,500
MIMURA, YOKO	0	0	1	875	875
MISZTAL, IGNACY	5	158,220	1	82,500	240,720
MITCHELL, ELAINE K	3	126,600	0	0	126,600
MITCHELL, NICOLE F	2	120,000	0	0	120,000
MOHNEN, DEBRA	3	552,389	0	0	552,389
MOMANY, CORY	0	0	1	3,800	3,800
MOMANY, MICHELLE	1	62,469	0	0	62,469
MONAHAN, JENNIFER L	0	0	2	188,183	188,183
MONROE, CARLA	1	40,000	0	0	40,000
MOORE, J MICHAEL	11	157,738	0	0	157,738
MOORE, JAMES N	4	271,136	6	156,010	427,146
MOORE, JULIE A	0	0	2	61,362	61,362
MOORE, JULIE MARIELLE	1	271,896	0	0	271,896

	PRINCIPAL II	NVESTIGATOR	CO-INVE	STIGATOR	TOTAL
PRINCIPAL INVESTIGATOR		UNDED AMT		UNDED AMT	FUNDED AMT
MOORE, PHILLIP A	0	0	2	14,469	14,469
MOORE, REBECCA	1	10,000	0	0	10,000
MOORHEAD, DAVID J	4	17,375	4	47,726	
MORAN, MARY A	6	61,648	0	0	- ,
MOREHEAD, JERE W	5	27,077	0	0	27,077
MOREMEN, KELLEY W	3	686,079	3	479,791	1,165,870
MORENO, SILVIA NJ	3	470,473	0	0	· · · · · · · · · · · · · · · · · · ·
MORRIS, LAWRENCE A	1	7,000	0	0	7,000
MORRISON, DARREL	1	17,433	0	0	, , , , , , , , , , , , , , , , , , ,
MOSHI, LIOBA	1	84,000	0	0	- ,
MRAZEK, JAN	2	97,000	0	0	,
MUILENBURG, JESSICA LEGGE	1	10,000	0	0	
MULLEN, JEFFREY DANIEL	0	0	1	77,136	
MULLINS, BRANDY S	0	0	1	90,000	•
MULLIS, REBECCA MCNEILL	2	55,000	1	2,250	•
MULLIS, STEPHEN W	0	0	1	44,305	44,305
MUNDT, EGBERT S	3	321,438	0	0	321,438
MURPHY, TIMOTHY R	9	-10,200	0	0	-10,200
MURRY, VELMA MCBRIDE	0	0	10	1,635,548	1,635,548
NACKERUD, LARRY G	1	49,817	0	0	49,817
NAEHER, LUKE PETER	4	112,178	1	9,114	121,292
NAIR, VASU	10	506,471	0	0	506,471
NAIRN III, CAMPBELL JOSEPH	1	5,000	2	62,238	67,238
NAKANO, DANIEL	1	53,248	0	0	53,248
NAKAYAMA, KANZO	1	128,800	0	0	128,800
NARAYAN, PREMA	0	-53,234	0	0	-53,234
NASH, JAY PHILLIP	0	0	2	69,284	
NEAL, ANDREW L	1	221,295	1	19,850	
NEIDLE, ELLEN LEE	1	3,106	0	0	- ,
NESBIT, RYAN A	I	400,000	0	0	400,000
NESMITH, D SCOTT	6	52,533	3	13,500	
NESTOR, ROBERT I	5	3,448	0	0	3,448
NEUHARTH-PRITCHETT, STACEY	1	14,324	2	285,931	300,255
NEWTON, GEORGE LARRY	3	1,345	0	0	1,345
NIBBELINK, NATHAN PAUL	5	75,075	1	4,500	79,575
NICKERSON, STEPHEN C	6	4,292	0	0	4,292
NICKOLS, SHARON YVONNE	20	98,516	0	0	98,516
NIELSEN, ROBERT B	1	9,552	0	0	9,552
NIEMI JR, ALBERT W	4	194,409	0	0	194,409
NISCHWITZ, CLAUDIA	0	10.222	3	63,055	63,055
NIST, SHERRIE	1	18,232	0	0	18,232
NOAKES, JOHN E	1	3,000	1	94,754	97,754
NOAKES, SCOTT EDWARD	2	102,939	0	0	· · · · · · · · · · · · · · · · · · ·
NOBLET, RAYMOND	12	172,131	0	0	172,131
NOE, JAMES P	1	9,000	0	0	9,000
NUTE JR, DONALD E	1	30,000	0	10.500	,
OBRIEN, COLLEEN MARIE	0	0	1	19,500	
OCONNOR, MARSHA M	14	6,319,000	0	0	- , ,
OCONNOR, PATRICK J	1	13,996	0	0	13,996
OETTING, RONALD D	2	14,000	0	0	14,000
OIE, SVEIN	12	69,124	0	0	69,124
OLOONEY JR, JOHN A	3	136,194	0	20.317	
OLSEN, MARGARET M	0	0	1	29,317	29,317

	PRINCIPAI	INVESTIGATOR	CO-INVE	STIGATOR	TOTAL
PRINCIPAL INVESTIGATOR		TUNDED AMT		UNDED AMT	FUNDED AMT
	2301(1 1	21,222,11111	5551,1 1	,	_ 01.555711111
ONEILL, MALCOLM	0	0	1	101,665	101,665
OREY III, MICHAEL A	1	28,620	0	0	
ORLANDO, RONALD C	0	0	3	479,791	479,791
ORPINAS, PAMELA LORETO	1	145,950	0	0	145,950
ORR, PATSY M	10	-1,127,136	0	0	-1,127,136
ORRILL, CHANDRA	3	163,599	0	0	163,599
ORRILL, CHANDRA H	2	134,034	0	0	134,034
ORTEGA, YNES ROSA	0	0	1	1,579	1,579
OVERMYER, JAY PAUL	1	30,360	1	19,600	49,960
OZIAS-AKINS, PEGGY	6	196,000	0	0	196,000
PADILLA, MICHAEL J	4	1,003,873	0	0	1,003,873
PALMER, LANCE	0	0	1	600	600
PAN, ZHENGWEI	2	365,157	1	75,157	440,313
PARK, HAN S	1	10,248	0	0	10,248
PARKER, ALBERT J	2	6,656	0	0	6,656
PARKER, KATHLEEN C	2	12,000	0	0	12,000
PARKS JR, JOHN D	11	102,091	0	0	102,091
PARROTT, WAYNE ALLEN	5	203,647	0	0	203,647
PATEL, GORDHAN L	7	-690,097	0	0	-690,097
PATERSON, ANDREW H	20	1,656,468	1	230,362	1,886,830
PAYNE, KAREN A	1	22,000	0	0	22,000
PAZ, JOEL O	1	7,500	4	23,885	31,385
PENCE, MELVIN E	4	107,790	0	0	,
PENCE, SHELLEY HOOKS	2	190,375	0	0	
PERONI, JOHN F	0	0	3	93,587	· ·
PERRI III, MATTHEW	2	12,000	1	138,772	150,772
PERRY, CALVIN DEVON	6	39,000	2	9,024	48,024
PESTI, DENISE A	5	491	0	0	
PETERSON JR, DOUGLAS L	3	201,499	0	0	201,499
PETERSON, DOUGLAS L.	0	147.050	2	13,475	· ·
PETERSON, JAMES T	4	147,950	2	25,779	· ·
PETERSON, JOY	2	73,266	0	25,000	73,266
PETTIS, GRETCHEN V	0	0	1	25,000	
PHATAK, SHARAD C	0	2 000	1	-468	-468
PHELPS, ROSEMARY ELAINE	1	2,000	0	0	2,000
PHILLIPS, DANIEL V	10	108,055 65,625	0	42,000	108,055
PHILLIPS, ROBERT DIXON	4 2	114,234	2 1	43,900	
PHILLIPS, ROBERT S	11	1,838,926		2,515	116,749
PIERCE, JAMES MICHAEL PISCHKE, MELISSA SUE	0	1,030,920	0 1	0 44,681	1,838,926 44,681
PLATT, SIMON R	1	25,000	0	44,001	
POOLE, GEOFFREY C	1	13,446	0	0	13,446
POON, LEONARD W	4	647,078	0	0	
POPIK, VLADIMIR	3	313,000	0	0	313,000
PORTER, DAVID	1	200	0	0	200
PORTER, JAMES W	1	39,000	1	12,224	51,224
PORTERFIELD, RICHARD L	2	580,378	0	12,224	580,378
POTTER, WALTER D	1	0	1	30,000	30,000
POTTER, WILLIAM GRAY	11	285,235	0	30,000	285,235
POULSEN, ANNETTE B	3	107,928	0	0	107,928
POWER, ALAN J	4	300,578	0	0	300,578
PRATT, ROBERT ANTONIO	1	2,500	0	0	2,500
PRESTEGARD, JAMES	8	1,562,280	1	42,038	
•	-	, , - •		,	, ,-

	PRINCIPAL II	NVESTIGATOR	CO-INA	/ESTIGATOR	TOTAL
PRINCIPAL INVESTIGATOR		JNDED AMT		FUNDED AMT	FUNDED AMT
PRICE, GREGORY C	0	0	1	12,500	12,500
PRICE, KATE M	0	0	1	12,463	12,463
PRINGLE, CATHERINE M	4	300,317	0	0	300,317
PRINGLE, TIMOTHY D	3	30,647	1	1,000	31,647
PROFFER, TEDDY	1	4,000	0	0	4,000
PROMISLOW, DANIEL E L	1	213,447	0	0	213,447
PROSTKO, ERIC P	8	42,700	2	5,640	· ·
PUETT, J DAVID	5	1,288,826	0	0	1,288,826
QUINN, FREDERICK DAVID	1	12,485	2	35,787	48,272
QUINN, WILLIAM H	0	0	0	0	0
RADCLIFFE, DAVID E	0	0	2	139,954	139,954
RAINS, GLEN C	1	146,668	1	33,856	· ·
RASMUSSEN, TODD CHRISTIAN	2	48,217	0	0	48,217
RAVIV, ZIV	0	22.500	1	6,394	6,394
RAWLS, RAYTHEON M	1	33,500	0	0	33,500
RAWSON JR, MAC V	2	62,848	0	0	62,848
RAYMER, PAUL L	2	51,612	0	0	51,612
RAZOR, JACK E	1	80,000	0	15 267	80,000
REBER, ADRIAN J	0	200,000	1	15,267	15,267
RECESSO, ARTHUR M	1	300,000	0	0	300,000
REEVES, DAVID E	1	419,420	0	16,000	419,420
REEVES, JAXK H	0	0	1	16,000 72,075	· ·
REEVES, PATRICIA M REITZ, ELIZABETH J	1	12,000	0	72,975 0	72,975 12,000
REKAYA, ROMDHANE	1	84,700	1	10,000	94,700
RESURRECCION, ANNA V A	1	267,698	1	103,500	371,198
REYNOLDS, JEREMY	1	38,623	0	103,300	38,623
RHOADES, ROBERT E	1	13,807	2	47,231	61,038
RICHMOND, FARLEY P	3	55,984	0	0	55,984
RIGGS, LAURA M	0	0	1	28,787	28,787
RILEY, DAVID G	9	107,519	3	35,251	142,770
RISSE, LAWRENCE MARK	9	267,040	4	45,468	312,507
RITCHIE, BRANSON W	8	144,449	0	0	•
RITZ, CASEY W	2	21,560	2	4,329	25,889
ROBACKER, CAROL D	2	48,000	0	0	48,000
ROBB, CLAIRE	2	90,608	0	0	90,608
ROBERTS, DAVID D	2	49,621	0	0	49,621
ROBERTS, PHILLIP M	0	0	1	6,600	6,600
ROBERTS, WILLIAM A	13	342,580	0	0	
ROBERTSON, THOMAS PHILLIP	2	170,968	0	0	170,968
ROBINSON, DAWN T	1	75,189	0	0	75,189
ROBINSON, GREGORY H	1	490,000	0	0	490,000
RODGERS, THOMAS F	1	4,000	0	0	4,000
ROHANI, PEJMAN	2	99,166	2	43,748	142,914
ROJEWSKI, JAY W	0	0	1	27,721	27,721
ROMAN, PAUL M	3	2,514,393	4	616,931	3,131,324
RONCOLI, M CARLA	1	28,133	3	46,663	74,796
ROSENBAUM, GEROLD A	1	-409	0	0	-409
ROSSI, JOHNNY E	2	8,181	0	0	8,181
RUBERSON, JOHN R	4	40,900	0	-873	40,027
RUBIN, DONALD L	2	136,296	2	68,111	204,407
RUCKER, KEITH S	0	0	1	3,600	3,600
RUMELY, ROBERT S	1	50,504	0	0	50,504

	PRINCIPAL IN	IVESTIGATOR	CO-INV	ESTIGATOR	TOTAL
PRINCIPAL INVESTIGATOR		NDED AMT		FUNDED AMT	FUNDED AMT
RUPURED, A MICHAEL	0	0	2	4,969	4,969
RUSSELL, JOHN THOMAS	4	361,932	0	0	361,932
RUSSELL, SCOTT M	5	43,383	0	0	43,383
RUTER, JOHN M	2	30,500	0	0	30,500
RYLES JR, ROGER C	1	150,000	0	0	150,000
RYMES, BETSY R	2	104,485	0	0	104,485
SABATINI, ROBERT S	2	557,801	0	0	557,801
SABIA, JOSEPH JOHN	2	41,100	0	0	41,100
SALIKI, JEREMIAH T	3	185,128	0	0	185,128
SAMDAHL, DIANE M	1	19,513	0	0	19,513
SANCHEZ, SUSAN	1	39,483	1	17,032	56,515
SANDERS, DOROTHEA	1	4,655	0	0	4,655
SANDMANN, LORILEE R	1	22,585	0	0	22,585
SARMIENTO, FAUSTO O	2	10,900	0	0	10,900
SATTERWHITE, DWIGHT	1	26,600	0	0	26,600
SAUPE, THEODORE C	2	25,000	0	0	25,000
SAX, DOV	1	37,100	0	0	37,100
SCANLON, MICHAEL J	0	-859,418	0	0	-859,418
SCHAEFER III, HENRY F	8	327,290	0	0	327,290
SCHATZBERG, SCOTT J	1	20,000	0	0	20,000
SCHELL, MARK A	2	616,602	1	106,725	723,327
SCHEMPP, PAUL G	3	5,740	0	15.071	5,740
SCHERM, HARALD W	3	25,605	2	15,071	40,676
SCHIMLECK, LAURENCE ROBERT	1	19,600	3	10,500	30,100
SCHLIEKELMAN, PAUL	0	100.403	1	16,000	16,000
SCHMIDT JR, WALTER K	2 3	199,493 11,447	0	0	199,493
SCHMIDT, EDITH S SCHRAMSKI, HOLLEY W	3 1	408,828	0	0	11,447 408,828
SCHWANENFLUGEL, PAULA J	1	52,439	0	0	52,439
SCHWEITZER, SARA HANNAH	5	93,083	1	9,279	102,362
SCONYERS, LAYLA E	0	93,003	1	19,890	19,890
SCOTT, ROBERT A	2	296,708	1	11,208	307,916
SELLERS, HOLLY S	1	35,190	0	0	
SELLERS, JACKIE	3	81,917	1	8,056	89,973
SEYMOUR, ROSE MARY	0	01,517	1	73,902	73,902
SHARITZ, REBECCA R	2	298,429	0	0	298,429
SHAW, JUDITH D	3	35,000	0	0	35,000
SHELLMAN, STEPHEN M	3	116,055	0	0	116,055
SHELNUTT, KATHY H	2	0	0	0	0
SHELTON JR, JAMES LEON	1	3,609	3	65,416	69,025
SHELTON, ROBIN L	2	64,035	0	0	64,035
SHEN, PING	3	506,171	0	0	506,171
SHENK, ANNE M	0	0	1	27,055	27,055
SHEPHERD, JAMES MARSHALL	3	242,094	0	0	242,094
SHEPHERD, JOHN GREENE	2	87,500	0	0	87,500
SHEPPARD, DAVID C	2	8,780	0	0	8,780
SHERWOOD, JOHN L	8	139,180	4	41,567	180,747
SHETH, AMIT P	1	-51,148	0	0	-51,148
SHETTERLEY, KAREN R	2	519,779	0	0	519,779
SHILLING, DONN G	13	876,511	0	0	876,511
SHIMKETS JR, LAWRENCE J	1	2,000	0	0	2,000
SHIVER, BARRY D	6	105,688	0	0	105,688
SHIVER, ERWIN BRUCE	6	117,228	0	0	117,228

	PRINCIPAL I	NVESTIGATOR	CO-INV	ESTIGATOR	TOTAL
PRINCIPAL INVESTIGATOR		UNDED AMT		FUNDED AMT	FUNDED AMT
SHULSTAD, ROBERT N	0	0	1	8,957	8,957
SHURLEY JR, WILLIAM D	1	15,000	0	0	15,000
SIGURDSSON, PETUR	0	0	1	563	563
SILCOX, RONALD E	1	198,918	0	0	198,918
SIMONS, LESLIE GORDON	0	0	3	134,647	134,647
SIMONS, RONALD L	4	141,759	3	134,647	276,406
SIMPSON, KATHY JEAN	1	1,313	0	0	1,313
SINHA, ANUJ K	20	308,280	0	0	308,280
SLAUGHTER, SHEILA	1	112,143	0	0	112,143
SMALLEY, TIMOTHY J	1	5,000	0	0	5,000
SMIT, CHRISTIAN J	1	10,000	0	0	- ,
SMITH, ANITA PAYNE	1	168,000	0	0	,
SMITH, ARCH D	2	42,000	0	0	42,000
SMITH, CLIFTON LEE	1	22,000	0	0	22,000
SMITH, E DANIEL	3	135,284	0	0	135,284
SMITH, GEOFFREY DOUGLAS	1	119,531	0	0	119,531
SMITH, MARY ALICE	0	-241	0	0	-241
SMITH, NATHANIEL B	1	18,000	0	0	18,000
SNYDER, HAROLD E	8	457,010	0	0	457,010
SOLOSKI, JOHN R	0	-180,537	0	0	-180,537
SONG, XIAO	1	10,000	0	0	10,000
SONON, LETICIA	0	0	2	2,551	2,551
SORNBORGER, ANDREW T	1	60,746	0	0	60,746
SOSNOSKIE, LYNN M	0	0	1	5,940	5,940
SOUTO-MANNING, MARIANA	0	0	l l	58,582	58,582
SPARKS JR, ALTON N	10	91,000	1	750	91,750
SPARKS, BEVERLY	6	824,633	0	0	824,633
SPARKS, DARRELL	1	2,500	0	0	2,500
SPIVEY, JULIE D	1	17,500	0	0 57.244	17,500
SPRINGSTON, JEFFREY K	2	40,993	1	57,344	98,337
SPURGEON, EDWARD D	6	235,000	0	0	235,000
SRIVASTAVA, ANUPAM	0	110,000	1	28,000	28,000
STABB, ERIC V	1	110,000	0	0	,
STAFFORD, GEORGE E	3	38,542	0	0	38,542
STAKES, MARY E	3	23,770		0	23,770
STALLKNECHT, DAVID E	7	573,202	5	64,145	637,347
STAMMER, CHARLES H	1	18,361	0	0	18,361
STANCIL, PHILLIP C	3	138,419	0	0	138,419
STANGER-HALL, KATHRIN	1	10,000		0	10,000
STAUFF, WILLIAM J	3	3,920		0	3,920
STEET, RICHARD	2	456,921	0	0	456,921
STEGELIN, FORREST E	1	1,000	0	0	1,000
STEPHENS, JAMES E	34	3,413,044	0	0	
STEPHENS, LESTER	1	9,933		0	· · · · · · · · · · · · · · · · · · ·
STEUER, RALPH E	1	45,336	0	0	· · · · · · · · · · · · · · · · · · ·
STEVENSON, KATHERINE L	6	25,254	0	0	25,254
STICKNEY JOHN I	5	266,820	0	0	266,820
STICKNEY, JOHN L	5	209,748	0	0	209,748
STOKES, GARNETT S	2	22,856		0	22,856
STONEMAN, ZOLINDA	8	523,163	0	0 116,231	523,163
STOOKSBURY, DAVID E	0	0 143,499	2		116,231
STRAND, MICHAEL R STRANGE, GEORGIA KAY	1	25,000		26,460	
STRAINGE, GEURGIA KAT	1	23,000	l 0	0	25,000

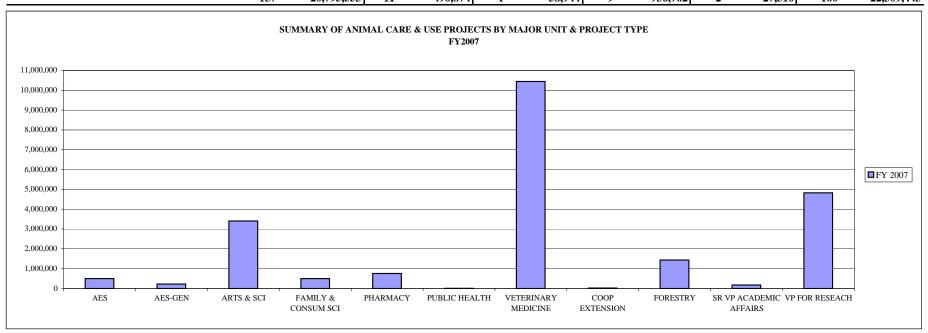
-	PRINCIDAL II	NVESTIGATOR	CO INV	ESTIGATOR	TOTAL
PRINCIPAL INVESTIGATOR		UNDED AMT		FUNDED AMT	FUNDED AMT
TALLON THE INTESTIGRATION	COUNT IT	CINDLD MINIT	COUNT I	OTDED AWIT	TOTALD AIVIT
STRIEPEN, BORIS	5	607,723	0	0	607,723
STROJAN, CARL L	1	4,841	0	0	4,841
STUFKEN, JOHN	1	28,268	0	0	28,268
SUMMERS, ANNE O	4	1,224,205	1	3,300	1,227,505
SUMNER, PAUL E	2	3,500	2	29,012	32,512
SUPAKORNDEJ, PRASIT	0	0	1	21,654	21,654
SUVEG, CYNTHIA M	1	43,372	0	0	43,372
SWAN, WILLIAM W	1	51,783	0	0	51,783
SWEANEY, ANNE L	1	562	0	0	562
SWEENEY, JAMES MICHAEL	5	63,870	0	0	63,870
TACKETT, RANDALL L	1	138,772	0	0	138,772
TAHA, THIAB R	1	18,000	0	0	18,000
TALARICO, SUSETTE M	2	21,228	0	0	21,228
TARLETON, RICK L	3	1,777,419	0	0	1,777,419
TASISTRO, ARMANDO S	0	0	1	2,393	2,393
TAYLOR, KATHRYN C	2	9,400	0	0	9,400
TEAL, ROGER K	1	1,800	2	8,100	9,900
TERNS, MICHAEL P	3	182,379	0	0	182,379
TERNS, REBECCA	1	60,000	2	137,483	197,483
TESKEY, ROBERT ONEAL	0	0	1	19,462	19,462
THAYER, STEPHAN G	0	0	1	144,565	144,565
THOMAS, KECIA M	1	500	0	0	500
THOMAS, SCOTT L	0	0	1	112,143	112,143
THOMPSON, LARRY J	0	0	1	4,292	4,292
THOMPSON, SIDNEY A	3	39,987	4	72,044	112,031
THREADGILL, ERNEST DALE	7	11,503	0	0	11,503
TIEMEYER, MICHAEL	0	0	1	23,306	23,306
TILBURG, CHARLES EDWARD	0	0	1	15,970	15,970
TINSLEY, KAREN LEE	4	71,087	1	4,000	75,087
TOBIN, COURTNEY R	1	47,500	0	0	47,500
TODD, JAMES W	3	74,000	0	0	74,000
TOEWS, MICHAEL D	2	22,000	0	0	22,000
TOLBERT, PAULA C	_	48,306	0	0	48,306
TOLEDO, ROMEO T	2	30,000	0	0	30,000
TOLLNER, ERNEST WILLIAM	1	50,000	0	0	50,000
TOMA, J DOUGLAS	1	10,000	0	672 110	10,000
TOMPKINS, STEPHEN M	1	37,500	8	673,110 5,998	710,610
TOMPOROWSKI, PHILLIP D	0	0	1	33,856	5,998
TORRANCE, REID LARRY TORRES-VELEZ, FERNANDO	1	83,114	1 0	33,630	33,856 83,114
TRIESCHMANN, JAMES S	2	137,007	0	0	137,007
TRIPP, RALPH A	9	1,300,553	0	0	1,300,553
TSYUSKO, OLGA V	0	1,300,333	4	129,858	129,858
TUBERVILLE, TRACEY D	0	0	1	4,000	4,000
TUCKER, BRAM TANGE	2	143,111	0	4,000	143,111
TUCKER, MICHAEL ANDREW	0	143,111	1	1,800	1,800
TURNER, KARI K	0	0	1	1,000	1,000
TURNER, PAMELA R	1	24,807	0	1,000	24,807
TYSON, ANTHONY WILLIE	0	24,807	1	33,856	33,856
UHL, ELIZABETH W	1	3,750	0	<i>55</i> ,650	3,750
UNRINE, JASON M	1	238,205	0	0	238,205
UNSWORTH, DAVID I	1	50,000	1	29,323	79,323
URBAUER, JEFFREY L	3	397,023	3	410,015	
2	J	277,023	5	110,015	307,037

		L INVESTIGATOR		IVESTIGATOR	TOTAL
PRINCIPAL INVESTIGATOR	COUNT	FUNDED AMT	COUNT	FUNDED AMT	FUNDED AMT
VAIL, CYNTHIA O	1	136,692	0	0	136,692
VALEIKA, STEVEN RAYMOND	1	10,000	2	-	36,249
	_	·		26,249	· ·
VALENTINE, THOMAS	1	197,003		5 921	197,003
VAN IERSEL, MARC W	6	237,264	1	5,831	243,095
VANDED SED A ETEN, SADA SHAW	0	0	1	36,348	36,348
VANDER STRAETEN, SARA SHAW	1	68,200	0	2 800	68,200
VAZQUEZ, VICTORIA MARIA	0	116.522	1	3,800	3,800
VELLIDIS, GEORGE	4	116,533		304,298	420,831
VENCILL, WILLIAM K	3	15,500	1	34,781	50,281
VENDRELL, PAUL F	0	0	2	18,000	18,000
VERMA, BRAHM P	1	-40	0	0	-40
VILLEGAS, PEDRO N	4	13,703		0	13,703
WADE, GARY L	0	0	1	32,711	32,711
WAGNER, JOHN J	2	222,872	0	0	222,872
WALCOTT, RONALD R	1	1,500	0	0	1,500
WALKER, RANDAL L	12	346,053		119,934	465,987
WALLINGA, CHARLOTTE R	4	83,326		152,909	236,235
WALSER, MARY LUE	2	22,100	0	0	22,100
WALTZ JR, FREDDIE CLINTON	7	66,300		0	66,300
WANG, BI-CHENG	8	459,657	0	0	459,657
WANG, LIANCHUN	2	185,000		0	185,000
WARD, CYNTHIA R	1	14,976		0	14,976
WARES, JOHN P	1	9,430		0	9,430
WARREN, ROBERT JOE	2	46,923	2	106,122	153,045
WATKINS, KAREN E	1	12,121	0	0	12,121
WELCH, ROY ALLEN	1	109	0	0	109
WELLS, MARVIN LEONARD	1	3,000	0	0	3,000
WELLS, PHYLLIS C	11	82,388	0	0	82,388
WELLS, ROBERT LANCE	5	491,057	2	20,403	511,460
WENGER, SETH J	0	0	2	17,906	17,906
WESSLER, SUSAN R	3	799,264	0	0	799,264
WEST, JOE WILLIAMSON	3	51,199	2	12,525	63,724
WEST, LARRY T	10	165,085	1	830	165,914
WEST, LYNDON MICHAEL	3	456,125	0	0	456,125
WETZSTEIN, HAZEL Y	2	39,000	0	0	39,000
WHITE, CATHERINE A	0	0	1	6,567	6,567
WHITE, DOROTHY YAZIDAH	1	77,616	0	0	77,616
WHITE, FREDDIE C	1	7,000	0	0	7,000
WHITE, REBECCA H	6	159,000	0	0	159,000
WHITESIDE, JERRY E	8	212,405		0	212,405
WHITMAN, WILLIAM B	4	113,591	2	32,219	145,810
WICKER, LOUISE	1	50,000		0	50,000
WICKLEIN, ROBERT C	1	49,246		0	49,246
WIEGEL, JUERGEN KW	3	254,939		0	254,939
WILLIAMS-WOODWARD, JEAN	4	143,726		0	143,726
WILLIAMS, ANNE	3	49,272		0	49,272
WILLIAMS, HUGH R	2	2,200	0	0	2,200
WILLIAMS, JOHN MARK	2	50,000		0	50,000
WILLIAMS, JONATHAN H	1	1,676,700		0	1,676,700
WILLIAMS, PHILLIP L	2	56,556		0	56,556
WILLIAMS, SCOTT E	2	24,714		0	24,714
WILLIAMS, SCOTT T	2	10,266		0	10,266
WILLIAMSON, GAIL M	1	570,669		0	570,669
WILLIAMSON, UAIL M	1	370,009	ı U	U	370,009

	PRINCIPA	L INVESTIGATOR	CO-IN	VESTIGATOR	TOTAL
PRINCIPAL INVESTIGATOR	COUNT	FUNDED AMT	COUNT	FUNDED AMT	FUNDED AMT
WILLIAMSON, JAMES E	2	0	0	0	0
WILLIAMSON, LISA H	1	26,697	0	0	26,697
WILLIS, JUDITH H	1	279,144	0	0	279,144
WILSON, JAMES W	0	0	1	368,980	368,980
WILSON, JEANNA L	1	40,000	0	0	40,000
WILSON, MARK G	1	1,800	2	243,309	245,109
WILSON, PATRICIA A	1	922,450	0	0	922,450
WINDAL, FLOYD W	1	21,394	0	0	21,394
WINN, RICHARD N	1	22,645	0	0	22,645
WINNE, CHRISTOPHER T	0	0	1	26,730	26,730
WOODS, ROBERT J	0	0	2	282,174	282,174
WOOLUMS, AMELIA RAYE	0	0	1	12,559	12,559
WORLEY, JOHN W	2	70,300	4	23,979	94,279
WRIGHT, JAMES EARL	1	49,553	0	0	49,553
WRIGLEY, STEVEN W	4	407,535	0	0	407,535
WU, SHENG-CHENG	0	0	1	54,450	54,450
WYLD, SANDRA J	0	0	1	49,553	49,553
XU, YING	14	2,002,742	0	0	2,002,742
YABSLEY, MICHAEL JOHN	2	135,550	5	181,708	317,258
YE, ZHENG-HUA	3	140,434	1	148,300	288,734
YEN, WILLIAM M	1	39,604	0	0	39,604
YIN, XIANGRONG	0	0	1	16,000	16,000
YORK, WILLIAM S	0	0	2	299,283	299,283
ZHANG, CHUANLUN	1	94,754	0	0	94,754
ZHANG, GENGSHENG	0	0	1	3,750	3,750
ZHANG, GUODONG	0	0	2	110,645	110,645
ZHAO, QUN	0	0	1	9,774	9,774
ZHAO, SHAYING	2	850,000	0	0	850,000
ZHAO, TONG	1	0	0	0	0
ZHAO, YIPING	7	748,220	1	297,000	1,045,220
ZIMDARS, RICHARD L	4	9,869	0	0	9,869
ZINKHAN, GEORGE M	2	261,170	0	0	261,170
TOTAL	2 000	100 217 047	702	22 501 025	220 000 071
TOTAL	3,008	188,317,947	702	32,591,035	220,908,971

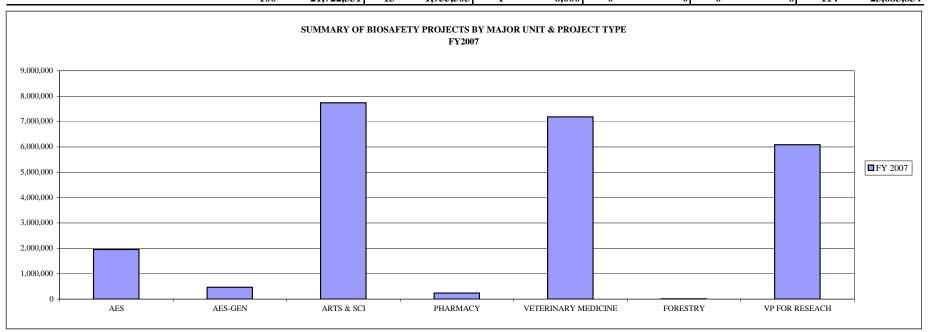
## SUMMARY OF ANIMAL CARE & USE PROJECTS BY MAJOR UNIT & PROJECT TYPE FY 2007

	GENERA	AL - RSCH	AGR	CULTURE	INST	RUCTION	PUBL	IC SERVICE	COOP	EXTENSION	TO	OTAL
DEPARTMENT	CNT	AMOUNT	CNT	AMOUNT	CNT	AMOUNT	CNT	AMOUNT	CNT	AMOUNT	CNT	AMOUNT
COLL OF AGRIC & ENV SCI - AES	1	12,420	11	490,874	0	0	0	0	0	0	12	503,294
COLL OF AGRIC & ENV SCI - GEN	3	222,618	0	0	0	0	0	0	0	0	3	222,618
COLLEGE OF ARTS & SCIENCES	17	3,407,552	0	0	0	0	0	0	0	0	17	3,407,552
COLLEGE OF FAMILY & CONSUM SCI	2	496,878	0	0	0	0	0	0	0	0	2	496,878
COLLEGE OF PHARMACY	7	700,552	0	0	1	58,944	0	0	0	0	8	759,496
COLLEGE OF PUBLIC HEALTH	1	9,536	0	0	0	0	0	0	0	0	1	9,536
COLLEGE OF VETERINARY MEDICINE	53	9,510,807	0	0	0	0	8	931,262	0	0	61	10,442,069
COOPERATIVE EXTENSION SERVICE	0	0	0	0	0	0	0	0	2	27,310	2	27,310
SCHOOL OF FOREST RESOURCES	27	1,430,494	0	0	0	0	1	5,500	0	0	28	1,435,994
SR VP ACADEMIC AFFAIRS UNITS	1	178,664	0	0	0	0	0	0	0	0	1	178,664
VP FOR RESEARCH UNITS	25	4,826,032	0	0	0	0	0	0	0	0	25	4,826,032
	137	20,795,553	11	490,874	1	58,944	9	936,762	2	27,310	160	22,309,443



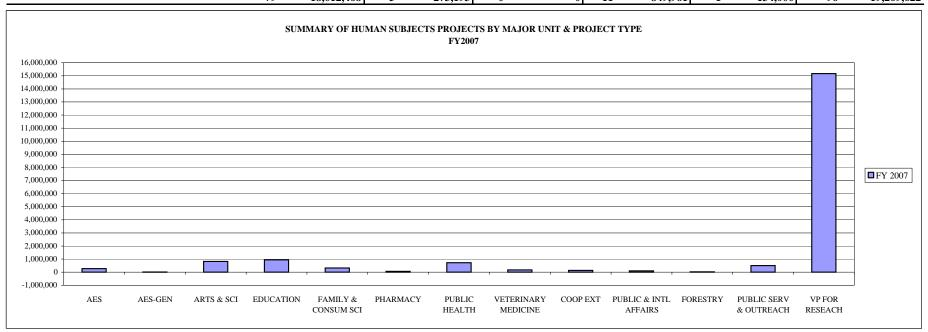
# SUMMARY OF BIOSAFETY PROJECTS BY MAJOR UNIT & PROJECT TYPE FY 2007

	GENERA	AL - RSCH	AGR	ICULTURE	INST	TRUCTION	PUBLI	IC SERVICE	COOP	EXTENSION	Te	OTAL
DEPARTMENT	CNT	AMOUNT	CNT	AMOUNT	CNT	AMOUNT	CNT	AMOUNT	CNT	AMOUNT	CNT	AMOUNT
COLL OF AGRIC & ENV SCI - AES	0	0	13	1,955,503	0	0	0	0	0	0	13	1,955,503
COLL OF AGRIC & ENV SCI - GEN	3	464,647	0	0	0	0	0	0	0	0	3	464,647
COLLEGE OF ARTS & SCIENCES	43	7,740,013	0	0	0	0	0	0	0	0	43	7,740,013
COLLEGE OF PHARMACY	2	234,375	0	0	1	6,000	0	0	0	0	3	240,375
COLLEGE OF VETERINARY MEDICINE	26	7,182,952	0	0	0	0	0	0	0	0	26	7,182,952
SCHOOL OF FOREST RESOURCES	1	11,200	0	0	0	0	0	0	0	0	1	11,200
VP FOR RESEARCH UNITS	25	6,089,144	0	0	0	0	0	0	0	0	25	6,089,144
	100	21,722,331	13	1,955,503	1	6,000	0	0	0	0	114	23,683,834



## SUMMARY OF HUMAN SUBJECTS PROJECTS BY MAJOR UNIT & PROJECT TYPE FY 2007

	GENER <i>A</i>	AL - RSCH	AGRI	CULTURE	INST	TRUCTION	PUBL	IC SERVICE	COOP	EXTENSION	TC	OTAL
DEPARTMENT	CNT	AMOUNT	CNT	AMOUNT	CNT	AMOUNT	CNT	AMOUNT	CNT	AMOUNT	CNT	AMOUNT
COLL OF AGRIC & ENV SCI - AES	0	0	5	273,193	0	0	0	0	0	0	5	273,193
COLL OF AGRIC & ENV SCI - GEN	0	0	0	0	0	0	1	13,645	0	0	1	13,645
COLLEGE OF ARTS & SCIENCES	13	819,458	0	0	0	0	0	0	0	0	13	819,458
COLLEGE OF EDUCATION	9	947,382	0	0	0	0	0	0	0	0	9	947,382
COLLEGE OF FAMILY & CONSUM SCI	4	87,169	0	0	0	0	8	234,332	0	0	12	321,501
COLLEGE OF PHARMACY	2	60,000	0	0	0	0	0	0	0	0	2	60,000
COLLEGE OF PUBLIC HEALTH	6	722,709	0	0	0	0	0	0	0	0	6	722,709
COLLEGE OF VETERINARY MEDICINE	1	172,841	0	0	0	0	0	0	0	0	1	172,841
COOPERATIVE EXTENSION SERVICE	0	0	0	0	0	0	0	0	1	134,000	1	134,000
SCH OF PUBLIC & INTL AFFAIRS	0	0	0	0	0	0	1	100,041	0	0	1	100,041
SCHOOL OF FOREST RESOURCES	1	29,150	0	0	0	0	0	0	0	0	1	29,150
VP FOR PUBSV & OUTREACH UNITS	0	0	0	0	0	0	1	501,943	0	0	1	501,943
VP FOR RESEARCH UNITS	43	15,173,759	0	0	0	0	0	0	0	0	43	15,173,759
	79	18,012,468	5	273,193	0	0	11	849,961	1	134,000	96	19,269,622



### SUMMARY OF MAJOR UNIT BY PROJECT TYPE

#### FOR PERIOD 07/01/2006 THROUGH 06/30/2007

Shaded rows: Total Funded Amount exceeds \$10,000,000.

Shaded rows: Total Funded Amount exceeds \$10,000,000.	GENE	RAL - RSCH	AG	RICULTURE	IN	STRUCTION	PUF	BLIC SERVICE	COOF	P EXTENSION		TOTAL
UNITS	CNT		CNT			AMOUNT		AMOUNT	CNT	AMOUNT	CNT	AMOUNT
COLLEGES / SCHOOLS												
College of Agricultural and Environmental Sciences (AES)	3	38,010	615	31,803,882	4	138,033	0	0	0	0	622	31,979,925
College of Agricultural and Environmental Sciences (General)	23	962,341	0	0	14	507,995	18	2,397,622	0	0	55	3,867,958
College of Arts and Sciences	297	30,496,701	0	0	69	1,193,899	13	105,590	0	0	379	31,796,190
College of Education	49	4,496,265	0	0	29	4,158,010	36	4,738,249	0	0	114	13,392,524
College of Environmental & Design	0	0	0	0	4	25,347	3	230,811	0	0	7	256,158
College of Family and Consumer Science	23	710,655	0	0	15	91,179	37	1,593,557	0	0	75	2,395,391
College of Journalism and Mass Communication	6	41,471	0	0	11	-81,819	5	1,406,331	0	0	22	1,365,983
College of Pharmacy	44	4,516,729	0	0	21	595,226	17	526,790	0	0	82	5,638,745
College of Public Health	15	2,622,498	0	0	3	45,117	2	359,635	0	0	20	3,027,250
College of Veterinary Medicine	184	15,773,687	0	0	10	195,147	31	1,973,511	0	0	225	17,942,345
Cooperative Extension Service	0	0	0	0	0	0	0	0	328	16,286,360	328	16,286,360
Eugene Odum School of Ecology	24	2,472,255	0	0	3	37,963	9	650,148	0	0	36	3,160,366
School of Forest Resources	120	4,183,713	0	0	19	299,622	8	577,873	11	199,384	158	5,260,592
School of Law	0	0	0	0	22	784,000	1	1,602,000	0	0	23	2,386,000
School of Public and International Affairs	28	628,963	0	0	2	40,000	13	908,894	0	0	43	1,577,857
School of Social Work	1	14,155	0	0	2	1,086,993	2	1,356,146	0	0	5	2,457,294
Terry College of Business	5	134,712	0	0	55	2,590,675	8	92,762	0	0	68	2,818,149
OTHER UGA UNITS												
Office of the President	0	0	0	0	2	1,500	0	0	0	0	2	1,500
Other University Units	1	408,828	0	0	0	0	0	0	0	0	1	408,828
Senior Vice President for Academic Affairs	13	626,956	0	0	61	1,577,747	11	315,269	0	0	85	2,519,972
Senior Vice President for External Affairs	0	0	0	0	6	44,280		-9,939	0	0	8	34,341
Senior Vice President for Finance and Administration	1	54,349	0	0	5	1,564,542		0	0	0	8	1,618,891
Vice President for Instruction	4	264,923	0	0	6	37,077	2	374,642	0	0	12	676,642
Vice President for Public Service and Outreach	3	212,350	0	0	1	1,225,000	290	13,963,453	0	0	294	15,400,803
Vice President for Research	323	53,262,012	0	0	0	0	2	213,773	0	0	325	53,475,785
Vice President for Student Affairs	2	2,872	0	0	7	1,137,218		23,000	0	0	11	1,163,090
TOTAL	1,169	121,924,445	615	31,803,882	371	17,294,751	514	33,400,117	339	16,485,744	3,008	220,908,939

#### FUNDED SPONSOR TYPE & NAME

#### FY2005 THROUGH FY2007

SPONSOR TYPE & NAME	FY05	FY06	FY07	SPONSOR TYPE & NAME	FY05	FY06	FY07
FEDERAL AGENCIES				INDUSTRIAL/CORPORATE AGENCIES (CONT.)			
DEPARTMENTS				CH2M HILL INC			X
NATIONAL SCIENCE FOUNDATION	X	X	X	CLOROX COMPANY, THE	X		
US DEPARTMENT OF AGRICULTURE	X	X	X	COBB-VANTRESS INCORPORATED	X		X
COOP ECOSYS STUDIES UNIT - GULF	X	X	X	COCA COLA COMPANY	X		
COOP ECOSYS STUDIES UNIT - PIEDMONT	X	X	X	COGNIS CORPORATION			X
US FOREST SERVICE	X	X	X	COMMISSIONING & GREEN BLDG INV		X	
USDA/HATCH	X			COMPUTER TECHNOLOGY ASSOC, INC	X	X	
US DEPARTMENT OF COMMERCE	X	X	X	CONAGRA FOODS INC	71	71	X
US DEPARTMENT OF DEFENSE	X	X		COTTON INCORPORATED	X		••
NATIONAL SECURITY AGENCY	X	X	X	CREARE INC			X
US DEPT OF AIR FORCE	X	X	X	CTB MCGRAW HILL			X
US DEPT OF ARMY	X	X	X	DIVERGENCE, INC.		X	71
US DEPT OF NAVY	X	X	X	DOW CHEMICAL COMPANY	X	21	
US DEPARTMENT OF ENERGY	X	X	X	E I DUPONT	Λ	X	
ARGONNE NATIONAL LABORATORY	X	X	X	ENVIRONMENTAL HLTH & ENG, INC		X	
LAWRENCE LIVERMORE NATL LAB	Λ	X	Λ			Λ	v
		X	v	EPRIDA, INC.		X	X X
US DEPT OF HOUSING & URBAN DEV	v		X	FARNAM COMPANIES INC	v	Λ	Λ
US DEPARTMENT OF INTERIOR	X	X	X	FERMATA, INC.	X		3.7
US DEPARTMENT OF JUSTICE	37		X	FOREST PHARMACEUTICALS INC		**	X
US DEPARTMENT OF LABOR	X		X	FORT DODGE LABORATORIES		X	
US DEPARTMENT OF STATE	X	X	X	FRESH EXPRESS INC			X
US DEPT OF EDUCATION	X	X	X	GA POWER COMPANY	X	X	X
US DEPT OF HEALTH & HUMAN SVCS	X	X	X	GE GLOBAL RESEARCH	X	X	X
CENTER FOR DISEASE CONTROL	X	X	X	GEORGIA PACIFIC CORPORATION	X		
NATIONAL INSTITUTES OF HEALTH	X	X	X	GUILFORD PUBLICATIONS INC	X		
US DEPT OF TRANSPORTATION	X	X	X	HEBERT GREEN AGROECOLOGY			X
				HILL'S PET NUTRITION INC	X	X	
INDEPENDENT AGENCIES				IAMS COMPANY	X		
INSTITUTE OF MUSEUM/LIBRARY SV	X	X		IBM GLOBAL SERVICES	X	X	X
NATIONAL AERO & SPACE ADMIN	X	X	X	ICON CLINICAL RESEARCH	X		
NATIONAL ENDOWMENT FOR ARTS	X			IMMUCELL CORPORATION		X	
NUCLEAR THREAT INITIATIVE		X		INFOSCITEX CORPORATION			X
PEACE CORPS	X	X	X	INSECTIGEN, INC.	X	X	X
SMALL BUSINESS ADMINISTRATION	X	X	X	INTERNATIONAL PAPER	X	X	X
SMITHSONIAN INSTITUTION		X	X	INTERTHINX			X
TENNESSEE VALLEY AUTHORITY	X	X		JAMES BELL ASSOCIATES INC			X
US AGENCY FOR INATL DEVEL	X	X	X	JOHN WILEY & SONS INC	X	X	
US ENVIRONMENTAL PROTECTN AGCY	X	X	X	KEYSTONE FRUIT MARKETING, INC.		X	
US INSTITUTE OF PEACE	X			KRAFT GENERAL FOODS INC	X		
VETERANS' ADMIN MEDICAL CENTER	21		X	LANGDALE INDUSTRIES INC	X		
VIETNAM EDUCATION FOUNDATION		X	71	LIFESCAN INC	71		X
VIETNAM EDUCATION TOUNDATION		21		MACTEC, INC.	X	X	X
INDUSTRIAL/CORPORATE AGENCIES				MACTEC, INC. MARTA-METRO ATLANTA RAPID TRAN	Α	Λ	X
ACADEMIC PRESS INC	X			MEADWESTVACO			X
	Λ		v		v	v	Λ
ADENOSINE THERAPEUTICS, LLC	37		X	MERCK & CO INC	А	X	37
AGRIGENETICS COMPANY	X		37	MERIAL	37	X	X
ALNYLAM PHARMACEUTICALS	X		X	MGM MIRAGE INC	X		
ALTERMUNE, LLC		X		MICHELIN AMERICAS R&D CORP.	X		
AMERICAN SOY AND TOFU CORP.	X			MONSANTO	X	X	X
AMICUS THERAPEUTICS, INC.			X	MONSANTO AGRICULTURAL PRODUCTS		X	
ANGIONICS INC			X	MURPHY-BROWN LLC			X
APTOTEC, INCORPORATED	X	X	X	MUSCADINE PRODUCTS CORP		X	
ARBORGEN LLC	X	X		NESTLE PURINA PET CARE COMPANY	X	X	X
ARUNA BIOMEDICAL INC		X		NOVATIS ANIMAL HEALTH	X	X	
AT&T, CORPORATION	X	X	X	ONCOSE, INC.	X		
AVATAR BIOSCI INC			X	PARTNERS FOR COMMUNITY HEALTH	X		
AZIMUTH CORPORATION	X			PAULK VINEYARDS	X		
BASF CORPORATION		X	X	PEARSON EDUCATION, INC			X
BEEFMASTERS BREEDERS UNIVERSAL	X	X	X	PFIZER INC	X	X	X
BIOLEX, INCORP.	X			PHILIP MORRIS	X	X	X
BLOOM INC		X		PIONEER HI-BRED INATL		X	
BRESAGEN/CYTOGENESIS	X	X	X	PRICE WATERHOUSE LLP			X
BURROUGHS WELLCOME CO	X			PRIVATE	X	X	X
CADILLAC PRODUCTS PACKAGING CO	X			PROCTER & GAMBLE COMPANY	X	X	41
CARTER & SLOOPE INC	X		X	PROFESSIONAL GOLFERS ASSN(PGA)	X	X	X
CEVA LABORATORIES	X		41	PROXTRONICS, INC	X	21	41
CL III LI IDORITI ORIES	Λ			TROTTROTUCO, IIVC	Λ		

SPONSOR TYPE & NAME	FY05	FY06	FY07	SPONSOR TYPE & NAME	FY05	FY06	FY07
INDUSTRIAL/CORPORATE AGENCIES (CONT.)				INTERNATIONAL AGENCIES - INTERNATIONAL ORG. (CO	NT.)		
RDC & A HOLDING, LLC			X	NAGASAKI UNIVERSITY	X		
REPLIKINS LTD			X	NATO SCIENTIFIC AFFAIRS DIV		X	X
SANDIA NATIONAL LABORATORIES	X	X	**	NUMICO RESEARCH AUSTRALIA PTY	X	X	**
SCHERING-PLOUGH ANIMAL HEALTH	v	v	X	OSSUR INC	v		X
SCIENCE APPLICATIONS INTL CORP SCIENCE SYSTEMS & APPLICATIONS	X	X	X X	PERMAFIL RIKEN	X		X
SEMINIS INC.			X	RURAL DEVLPMNT ADMIN OF KOREA	X	X	Λ
SEQUELLA INCORPORATED	X			UNIVERSITE DE POITIERS	••	X	
SEROLOGICAL, INCORPORATED	X			UNIVERSITY OF EDINBURGH			X
SILT-SAVER INC.	X			UNIVERSITY OF LE HAVRE			X
SMITHFIELD PREMIUM GENETICS		X	X	UNIVERSITY OF QUEENSLAND, THE		X	X
SOPRIS WEST	X	X	X	US-ISRAEL BINATIONAL SCI FDN	X	X	X
SOUTHERN COMPANY SERVICES	X	X	X				
STRATUS CONSULTING INC		v	X				
SYNGENTA BIOTECHNOLOGY, INC SYNGENTA CROP PROTECTION, INC		X X		OTHER AGENCIES			
TALL TIMBERS RESEARCH INC	X	X	X	COUNTIES AND CITIES			
TDI-BROOKS INTERNATIONAL, INC.	71	X	21	AUGUSTA-RICHMOND COUNTY CONSOL	X	X	X
TETRAGENETICS, INC		X	X	CITY OF CARNESVILLE	••	••	X
US ENERGY PARTNERS, LLC	X			CITY OF CHAMBLEE		X	
US EQUESTRIAN, INC.		X		CITY OF DALTON			X
VARIOUS-CORP GIFTS		X		CITY OF DECATUR	X		
VARIOUS-CORP GRANTS	X	X	X	CITY OF DORAVILLE			X
VETOQUINOL USA	X		X	CITY OF GRIFFIN	X	X	X
VIRGIN ISL SUSTAINABLE FARM IN			X	CITY OF JEFFERSON		X	X
VIRTUALLY BETTER, INC.	X	X		CITY OF LAFAYETTE		X	
VITAMIN DERIVATIVES INC.		X		CITY OF SAVANNAH		X	
WASECA LEARNING ENVIRONMENT IN		37	X	CLARKE COUNTY BOARD OF HEALTH			X
WESTAT		X	X	CLARKE COUNTY DFCS	X		X X
WESTINGHOUSE SAVANNAH RIVER CO WEYERHAEUSER COMPANY	X		Λ	CLARKE COUNTY SCHOOL DISTRICT CLAYTON COUNTY WATER AUTHORITY	Λ		X
WIGGINS-BAIN TRUST	Λ	X	X	COBB CO-MARIETTA WATER AUTHRTY	X		Λ
WYETH-AYERST LABORATORIES		X	21	COBB COUNTY WATER SYSTEM	X		
ZOLARIS BIOSCIENCES INC	X			COLUMBUS CONSOLIDATED GOVERNMT	X	X	X
ZYMETRICS, INC.	X			COLUMBUS WATER WORKS		X	
3M COMPANY	X			COUNTY OF ATHENS-CLARKE	X		
				COUNTY OF BANKS	X	X	X
INTERNATIONAL AGENCIES				COUNTY OF BARROW		X	X
INTERNATIONAL FOUNDATION				COUNTY OF BROOKS	X		X
DELTA WATERFOWL FOUNDATION		X	X	COUNTY OF BRYAN		X	
FUNDACION MAQUIPUCUNA	X		X	COUNTY OF BULLOCH	X	X	X
GEORGE LURCY CHARITABLE & EDUC	X	X	X	COUNTY OF CARROLL	X	v	X X
KIRKHOUSE TRUST, UK	Λ	Λ		COUNTY OF CARROLL COUNTY OF CATOOSA	Λ	X X	Λ
INTERNATIONAL ORGANIZATIONS				COUNTY OF CHATHAM	X	X	X
AB SCIENCE			X	COUNTY OF CHEROKEE	X	X	X
ALBERTA HERITAGE FDN MED RESCH		X	X	COUNTY OF CLARKE	X	X	X
ASTRAZENECA	X		X	COUNTY OF CLAYTON	X		
BINATL AGRI RSCH & DEV FUND	X	X		COUNTY OF COLQUITT	X	X	
BIOFOREST S.A.	X			COUNTY OF COLUMBIA			X
BOEHRINGER INGELHEIM INC.	X	X	X	COUNTY OF COWETA	X	X	X
CANADIAN CHAROLAIS ASSOCIATION	X	X	X	COUNTY OF DEKALB	X		X
CANADIAN LIMOUSIN ASSOCIATION	X	X	X	COUNTY OF DOOLY	X		
CHANGCHUN CHANGSHENG LIFE SCIE		X		COUNTY OF DOUGHERTY	X		X
CHINA NORTH INDUSTRIES-NORINCO			X	COUNTY OF DOUGLAS	X	X	
DEFENCE R&D ORGANISATION,INDIA	X	v		COUNTY OF EMANUEL	v	X	<b>3</b> 7
DSM NUTRITIONAL PRODUCTS INC FORSCHUNGSZENTRUM JULICH GMBH		X	X	COUNTY OF EMANUEL COUNTY OF EVANS	X X	X X	X X
GHEN CORPORATION		X	X	COUNTY OF EVANS COUNTY OF FAYETTE/FAYETTEVILLE	X	X	X
GLAXOSMITHKLINE	X	21	21	COUNTY OF FULTON	X	X	X
GRASSLANZ TECHNOLOGY	2.		X	COUNTY OF GLYNN	X	••	
HIGHER EDUCATION COMM PAKISTAN			X	COUNTY OF GREENE			X
HUMAN FRONTIER SCIENCE PROGRAM	X			COUNTY OF GWINNETT			X
ICRISAT	X			COUNTY OF HABERSHAM	X	X	X
INST NACL D INVS AGROP/URAGUAY	X		X	COUNTY OF HALL			X
INSTITUTO DE MEXICO		X		COUNTY OF HANCOCK	X	X	X
INTERNATL ACAD ORAL MED & TOXI		X	X	COUNTY OF HARRIS	X	X	X
INTL CROPS RSCH INST SEMI-ARID	X			COUNTY OF HENRY	X	X	X
INTNATL CONS SUGARCANE BIO-INT	X	X	X	COUNTY OF IRWIN	X		X
JILIN UNIVERSITY OF CHINA		X		COUNTY OF JASPER	X	X	X
KASETSART UNIVERSITY	X	X	X	COUNTY OF JEFFERSON		X	

SPONSOR TYPE & NAME	FY05	FY06	FY07	SPONSOR TYPE & NAME	FY05	FY06	FY07
OTHER AGENCIES - COUNTIES AND CITIES (CONT.)				OTHER AGENCIES - OTHER STATES/STATE UNIVERSITI	ES (CO	NT.)	
COUNTY OF JENKINS	X		X	MISSISSIPPI STATE UNIVERSITY	X	X	X
COUNTY OF JOHNSON			X	MONTANA STATE UNIVERSITY	X		
COUNTY OF LONG	X		X	NC AG/TECHNICAL STATE UNIV	X		
COUNTY OF LOWNDES	X	X	X	NEW YORK UNIVERSITY	X		
COUNTY OF LUMPKIN			X	NORTH CAROLINA STATE UNIV	X	X	X
COUNTY OF MCDUFFIE	X	X	X	NORTH DAKOTA STATE UNIVERSITY	X	X	X
COUNTY OF MERIWETHER	X	X	X	OHIO STATE UNIVERSITY		X	37
COUNTY OF MONTGOMERY COUNTY OF MUSCOGEE	X X	X X	X X	OKLAHOMA STATE UNIVERSITY		X	X X
COUNTY OF MUSCOGEE COUNTY OF NEWTON	X	X	X	OREGON DEPARTMENT OF JUSTICE OREGON STATE UNIVERSITY	X	X	X
COUNTY OF OCONEE	X	Λ	Λ	PENNSYLVANIA DEPT OF EDUCATION	X	Λ	Λ
COUNTY OF POLK	X	X	X	PENNSYLVANIA STATE UNIVERSITY	Λ	X	X
COUNTY OF ROCKDALE	X	X	X	REGENTS OF THE UNIV OF MICH		X	21
COUNTY OF SCHLEY		X	X	RUTGERS UNIVERSITY		X	X
COUNTY OF SPALDING	X	X	X	S C SEA GRANT CONSORTIUM	X		X
COUNTY OF SUMTER	X	X	X	SC DEPT OF NATURAL RESOURCES	X	X	X
COUNTY OF TALBOT	X	X	X	SOUTH DAKOTA STATE UNIVERSITY		X	
COUNTY OF TELFAIR			X	SOUTHERN ILLINOIS UNIVERSITY	X	X	X
COUNTY OF TOOMBS	X	X	X	STATE OF WEST VIRGINIA			
COUNTY OF TREUTLEN	X		X	TEACHERS COLLEGE COLUMBIA UNIV		X	
COUNTY OF TROUP	X	X	X	TEXAS A&M UNIV CORPUS CHRISTI			X
COUNTY OF UNION		X	**	TEXAS A&M UNIVERSITY	X	**	X
COUNTY OF WARDEN		X	X	TEXAS COOPERATIVE EXTENSION	X	X	X
COUNTY OF WARREN COUNTY OF WASHINGTON	X	X	X X	TEXAS TECH UNIVERSITY TUFTS UNIVERSITY	X		X
COUNTY OF WASHINGTON COUNTY OF WAYNE	X		X	UNIV OF ALABAMA AT BIRMINGHAM	X	X	X
COUNTY OF WILKINSON	X	X	X	UNIV OF CALIFORNIA/DAVIS	Λ	X	X
FORSYTH COUNTY BD OF EDUCATION	X	21	X	UNIV OF CALIFORNIA/IRVINE		**	X
GREENE CO BOARD OF EDUCATION	X	X		UNIV OF CALIFORNIA/RIVERSIDE		X	
GRIFFIN/SPALDING COUNTY		X		UNIV OF CALIFORNIA/SANTA BARBA		X	
GWINNETT COUNTY SCHOOL SYSTEM		X	X	UNIV OF MISSOURI-COLUMBIA			X
HABERSHAM CTY BRD OF EDUCATION	X		X	UNIV OF NEBRASKA-LINCOLN	X	X	
HENRY COUNTY POLICE DEPARTMENT	X			UNIV OF SOUTHERN MISSISSIPPI	X		X
JACKSON COUNTY SCHOOL SYSTEM	X	X	X	UNIVERSITY OF ALABAMA	X	X	X
NEWNAN UTILITIES	X			UNIVERSITY OF ARIZONA	X	X	X
OCONEE COUNTY UTILITY DEPT			X	UNIVERSITY OF ARKANSAS	X		
OGLETHORPE COUNTY SCHOOL SYS	X	X	X	UNIVERSITY OF CALIFORNIA	X	X	X
PELHAM BOARD OF EDUCATION RICHMOND CO BOARD OF HEALTH	X X	X	X	UNIVERSITY OF CENTRAL FLORIDA UNIVERSITY OF COLORADO	X		X
RICHMOND CO BOARD OF HEALTH RICHMOND COUNTY BOE	X	X	X	UNIVERSITY OF COLORADO UNIVERSITY OF DELAWARE	X	X	А
SAVANNAH/CHATHAM CONSOLID COMM	X	X	Λ	UNIVERSITY OF FLORIDA	X	X	X
SOUTHWEST GA REG DEV AUTHORITY	21	71	X	UNIVERSITY OF HAWAII	X	X	X
STEWART COUNTY BD OF EDUCATION	X	X	X	UNIVERSITY OF IDAHO	X	••	
VARIOUS CITIES & COUNTIES		X		UNIVERSITY OF ILLINOIS	X	X	X
WARE COUNTY HEALTH DEPARTMENT	X	X	X	UNIVERSITY OF KANSAS	X		
WILKES COUNTY SCHOOL DISTRICT			X	UNIVERSITY OF KENTUCKY		X	
				UNIVERSITY OF MARYLAND	X	X	X
ENDOWMENT				UNIVERSITY OF MEMPHIS, THE	X	X	X
ENDOWMENT	X	X	X	UNIVERSITY OF MINNESOTA			X
				UNIVERSITY OF MISSISSIPPI		X	X
OTHER STATES/STATE UNIVERSITIES				UNIVERSITY OF MISSOURI	X	X	X
ARIZONA STATE UNIVERSITY	X	X	X	UNIVERSITY OF NEW ORLEANS	***	X	***
AUBURN UNIVERSITY	X	X	X	UNIVERSITY OF NORTH CAROLINA	X	X	X
BAYLOR COLLEGE OF MEDICINE CLEMSON UNIVERSITY	X X	X	X X	UNIVERSITY OF OREGON UNIVERSITY OF PENNSYLVANIA	X	X	X X
COLORADO STATE UNIVERSITY	X	X	X	UNIVERSITY OF PUERTO RICO	X	X	X
COMMUNITY COLLEGE STHRN NEVADA	21	X	21	UNIVERSITY OF SOUTH ALABAMA	X	71	X
FLA. FISH&WILDLIFE CONSV. COMM	X	X	X	UNIVERSITY OF SOUTH CAROLINA	X	X	X
FLORIDA A&M UNIVERSITY	X	X		UNIVERSITY OF SOUTH FLORIDA			
FLORIDA DEPT OF ENV PROTECTION	X	X	X	UNIVERSITY OF TENNESSEE	X	X	X
FLORIDA STATE UNIVERSITY	X	X	X	UNIVERSITY OF TEXAS			X
HAWAII DEPT PF AGRICULTURE	X	X	X	UNIVERSITY OF TOLEDO			X
IDAHO STATE UNIVERSITY			X	UNIVERSITY OF VIRGINIA	X		
INDIANA UNIVERSITY	X	X	X	UNIVERSITY OF WASHINGTON		X	X
IOWA STATE UNIVERSITY	X	X	X	UNIVERSITY OF WISCONSIN	X	X	X
KANSAS DEPT OF WILDLIFE & PARK	X	**	**	UNIVERSITY OF WYOMING		X	X
KANSAS STATE UNIVERSITY	X	X	X	UTAH STATE UNIVERSITY	X	X	X
LOUISIANA STATE UNIVERSITY	X	X	X	VARIOUS OTHER STATES	X	X	X
MEDICAL COLLEGE OF OHIO MEDICAL UNIVERSITY OF S C	X	X X	X	VIRGINIA POLYTECHNIC INSTITUTE VIRGINIA TOBACCO INDEMN & COMM	X	X	X X
MICHIGAN STATE UNIVERSITY	X	X	X	WASHINGTON STATE UNIVERSITY		X	X
				CALL COLOR OF THE CALL COLOR O		**	

SPONSOR TYPE & NAME	FY05	FY06	FY07	SPONSOR TYPE & NAME	FY05	FY06	FY07
OTHER AGENCIES - OTHER STATES/STATE UNIVERSIT	ΓΙΕS (COI	NT.)		OTHER AGENCIES - PRIVATE - FOUNDATIONS (CONT.)			
WESTERN ILLINOIS UNIVERSITY			X	SPENCER FOUNDATION	X	X	X
WRIGHT STATE UNIVERSITY			X	TEMPLETON FOUNDATION		X	
				TINKER FOUNDATION THE			X
PRIVATE - FOUNDATIONS			37	TURNER FOUNDATION INC		37	X
A P SLOAN FOUNDATION ACVO VISION FOR ANIMALS FNDTN		X	X	UNIV OF KENTUCKY RESEARCH FDN UNIVERSITY OF MARYLAND FDN INC		X X	X
AGRONOMIC SCIENCE FOUNDATION		X		US CIVILIAN RSCH & DEVL FDN		X	
AKC CANINE HEALTH FOUNDATION	X	X		WALLACE FOUNDATION		X	
AM COL OF VET INTERNAL MED FND		X	X	WATSON-BROWN FOUNDATION			X
AMER FOUND FOR PHAR EDUC	X	X	X	WILLIAM & FLORA HEWLETT FOUND	X	X	X
AMERICAN HEALTH ASST FDN			X	WILLIAM T GRANT FOUNDATION		X	X
AMERICAN PSYCHOLOGICAL FNDTN	X			WINN FELINE FOUNDATION		X	X
AMERICAN SEED RESEARCH FOUND	X	X		WORMSLOE FOUNDATION	X	X	X
ANDREW W MELLON FOUNDATION	v	X	X	DDINATE OTHER			
BELLSOUTH FOUNDATION BERNICE BARBOUR FOUNDATION,INC	X X	X		PRIVATE - OTHER  ACADEMY OF APPLIED SCIENCE	X	X	X
BURROUGHS WELLCOME FUND	Λ	X	X	ACTION INC	X	X	Λ
CEDAR TREE FOUNDATION, THE		X	21	ALLIANCE PRUDENT USE ANTIBIOTC	2.	X	
CHEROKEE PRESERVATION FOUNDTN		X		AM ASSN OF VET LAB DIAGNOSTICN		X	X
CHILDREN'S GLAUCOMA FOUNDATION		X	X	AM SOCIETY OF PHARMACOGNOSY		X	
CIVIL ENGINEERING RESEARCH FND		X		AMER ACADEMY VET DERMOTOLOGY	X		
COTTON FDN/NATL COTTON COUNCIL	X		X	AMER ASSN COL OF PHARMACY	X		
ELLISON MEDICAL FOUNDATION	X	X	X	AMER ASSN FOR ADULT & CON EDUC	X	X	
ELSA U PARDEE FOUNDATION		X		AMER ASSN FOR ADVMENT SCIENCE		X	X
FDN FOR AGRONOMIC RESEARCH	X	X	X	AMER BRAHMAN BREEDERS ASSN	X	X	X
FETZER INSTITUTE FORD FOUNDATION	X	X		AMER COUNCIL LEARNED SOCIETIES AMER MUSEUM OF NATURAL HISTORY		X	X
FRANK W NORRIS FOUNDATION	X	X	X	AMER SOC FOR MICROBIOLOGISTS	X	X	X
FREEMAN FOUNDATION	X	X	X	AMER SOC TOR MICROBIOLOGISTS  AMER SOC TROPICAL MED/HYGIENE	X	71	21
GA FRUIT AND VEGETABLE FDN	X	X	X	AMERICAN ANGUS ASSOC	X		X
GEORGIA BAR FOUNDATION INC	X	X	X	AMERICAN CANCER SOCIETY	X	X	X
GEORGIA CIVIL JUSTICE FDN	X	X	X	AMERICAN CANOE ASSOCIATION		X	
GEORGIA 4-H FOUNDATION		X		AMERICAN CHEMICAL SOCIETY	X	X	X
GRAYSON-JOCKEY CLUB RSCH FNDTN	X	X	X	AMERICAN COUNCIL ON EDUCATION			X
HEALTHCARE GEORGIA FOUNDATION	X	X	X	AMERICAN COUNCILS FOR INTL EDU	X		
HODGE FOUNDATION INC, THE	v	v	X	AMERICAN DIAL ECT SOCIETY	X	v	v
HOLSTEIN FOUNDATION JAPAN FDN CTR FOR GLOBAL PRTNS	X X	X	X X	AMERICAN DIALECT SOCIETY AMERICAN EDUCATIONAL RSCH ASSN	X X	X X	X
JOHN A HARTFORD FOUND THE	X		Λ	AMERICAN EDUCATIONAL RSCH ASSN  AMERICAN FED FOR AGING RSCH	X	Λ	
JOHN D & C T MACARTHUR FOUND		X		AMERICAN GELBVIEH ASSOCIATION	X		X
JOHN TEMPLETON FOUNDATION		X		AMERICAN HEART ASSN	X	X	X
KAYTEE AVIAN FOUNDATION	X			AMERICAN INTNL CHAROLAIS ASSOC	X	X	
KELLOGG FOUNDATION		X		AMERICAN LEGACY FOUNDATION		X	
KETTERING FOUNDATION		X		AMERICAN LUNG ASSOCIATION	X		X
KNIGHT FOUNDATION	X		X	AMERICAN MEAT INSTITUTE		X	
KNOWLES SCIENCE TEACHING FNDTN	X			AMERICAN PETROLEUM INSTITUTE		X	X
LEMELSON FOUNDATION	X X			AMERICAN PHILOSOPHICAL SOCIETY AMERICAN PSYCHOLOGICAL ASSN		X	X X
LSB LEAKEY FOUNDATION LUMINA FOUNDATION	X	X		AMERICAN PST CHOLOGICAL ASSN  AMERICAN QUARTER HORSE ASSN	X	X	X
MARCUS FOUNDATION	X	21		AMERICAN RABBIT BREEDERS ASSN	X	71	21
MCKNIGHT FOUNDATION	X	X	X	AMERICAN SOC OF MECHANICAL ENG			X
MERCK COMPANY FOUNDATION		X	X	AMERICAN SOCIOLOGICAL ASSN			X
MORRIS ANIMAL FOUNDATION	X	X	X	AMYOTROPHIC LATERAL SCLEROSIS	X		
NATIONAL FILM PRESERVATION FDT		X	X	ANONYMOUS	X	X	
NATIONAL OSTEOPOROSIS FNDTN	X			APPALACHIAN REGIONAL COMMISSN			X
NATL FISH & WILDLIFE FDN	X	X	X	ARCH FOUNDATION	X	X	X
NEMOURS WILDLIFE FOUNDATION		37	X	ASSN COLINITY COND.CG OF GEORGIA	37	37	X
NORTH AMER LIMOUSINE FOUND OHIO STATE RESEARCH FDN		X X	X X	ASSN COUNTY COMM`S OF GEORGIA ASSN FOR RSCH NONPROFT(ARNOVA)	X X	X X	X
PEANUT FOUNDATION	X	X	X	ASSN LIAISON OFC UNIV COOP DEV	Λ	X	X
PETCO FOUNDATION	X	21	21	ASSN OF UNV CTR ON DISABILITIE	X	X	21
PHRMA FOUNDATION		X	X	ASSN REPTILIAN & AMPHIBIAN VET		X	
RESEARCH FD OF ST UN OF NY		X		ASSOC COUNTY CLERKS OF GA	X	X	
RETIREMENT RESEARCH FOUNDATION			X	ASSOC FOR DRESSINGS & SAUCES	X		
RICHARD B RUSSELL FOUNDATION	X	X	X	ASSOC FOR INSTITUTIONAL RSCH	X		
ROBERT WOOD JOHNSON FOUNDATION	X	X	X	ASSOCIATED PRESS MANAGING EDIT	X	X	
ROCKEFELLER FOUNDATION THE	X	X	X	BATTELLE MEMORIAL INSTITUTE	X	X	••
S H KRESS FOUNDATION	X	17	v	BERGEY'S MANUAL TRUST			X
SAMUEL ROBERTS NOBLE FDN SAPELO FOUNDATION	X	X X	X	BIG CANOE INCORP STUDY GROUP BOSTON HEALTH ECONOMICS			X
SAPELO FOUNDATION SLOAN FOUNDATION	X	X	X	BOSTON MEDICAL CENTER	X		
SECTION OCTOBATION	11	21	2 %	200 TOT THE PICKE CENTER	71		

SPONSOR TYPE & NAME	FY05	FY06	FY07	SPONSOR TYPE & NAME	FY05	FY06	FY07
OTHER AGENCIES - PRIVATE - OTHER (CONT.)				OTHER AGENCIES - PRIVATE - OTHER (CONT.)			
BOSTON UNIVERSITY	X			GOVT MGMT INFO SCIENCES GA CHP		X	X
BRIGHAM YOUNG UNIVERSITY			X	GREAT EASTERN MUSSEL FARMS	X	X	
BROOKHAVEN NATIONAL LABS		X	X	HARVARD UNIVERSITY		X	X
C & M MASON TRUST	X	X		HAWAII AGRICULTURE RESRCH CNT`	X		
C A P P S (ACCEL PINE PRO STU)		X		HEALTH RESEARCH, INC	X	X	
C B HOFLAND INTERNATIONAL FUND	X			HIGHER EDUCATION FOR DEVELOPMT			X
CARIBBEAN CONSERVATION CORP	37	**	X	HORTICULTURE RESEARCH INST		X	37
CARNEGIE CORP OF NEW YORK	X	X	X	HOWARD HUGHES MEDICAL INST	37	37	X
CARPET AND RUG INSTITUTE, THE CARROLL TOMORROW	X		X	HUDSON-ALPHA INST FOR BIOTECHN INST CONT LEGAL EDUCATION GA	X X	X X	X X
CENTER FOR CIVIC EDUCATION	X	X	X	INST CONT LEGAL EDUCATION GA INST CONTINUING JUDICIAL ED GA	X	Λ	Λ
CHICAGO BOTANIC GARDEN	X	Λ	Λ	INST FOR GENOMIC RSCH-TIGR,THE	X		X
CHILDREN'S HEALTHCARE ATLANTA	71		X	INSTITUTE FOR FOREST BIO TECH	21		X
CITIZENS FOR DUNWOODY INC		X		INT'L FOOD PROTECTION INC	X		
CLARK ATLANTA UNIVERSITY		X		INTERFAITH ALLIANCE		X	
COLLEGE BOARD	X		X	INTERNATIONAL LIFE SCI INST	X	X	X
COLUMBIA UNIVERSITY	X		X	INTERNATIONAL READING ASSN			X
COMMUNITY DEV INST HEAD START			X	INTERNATL CNTR FOR JOURNALISTS		X	
COMMUNITY SPECIALIST, INC.	X			INTL ATOMIC ENERGY AGENCY			X
COMMUNITY TRANSPORTATION, INC	X			INTL BRANGUS BREEDERS ASSN	X	X	X
CONSERVATION INTERNATIONAL	X	X	X	INTL SOC FOR PLT MOLECULAR BIO	X		X
CONSORTIUM FOR PLANT BIOTECH R	X	X	X	INTNATL CONS SUGARCANE BIO-US			X
CONSUMER CREDIT CNS SVC GR ATL			X	J FRANK SCHMIDT FAMILY CHARITA	X		
CORNELL UNIVERSITY	X	X	X	J W JONES ECOLOGICAL RSCH CTR	X	X	
COUNCIL OF CRAD SCH & DETERSON	X X	X	X	JOINT OCEANOGRAPHIC INSTITUTNS	X	X	X
COUNCIL OF GRAD SCH & PETERSON COUNCIL ON ALCOHOL & DRUGS -GA	Λ	X		KLEINSCHMIDT ASSOCIATES KRELL INSTITUTE	X		Λ
CRADLE OF FORESTRY IN AMERICA		Λ	X	LAWRENCE LIVERMORE NATL SECURI	Λ	X	
DENVER HEALTH & HOSPITAL AUTH	X		74	M K PENTECOST ECOLOGY TRUST FN	X	71	
DEWITT WALLACE-READRS DGST FND				MACINTOSH TRAIL REGIONL DEV CT	X		
E P JACOBSEN CHAR TR FOR ANIMA	X	X		MACON MUSEUM OF ARTS & SCIENCE			X
EDUCATION RESEARCH & DEVL ASSN	X	X		MARCH OF DIMES			X
EDUCATIONAL TESTING SERVICE			X	MAYO CLINIC	X		
ELLMAN INTERNATIONAL, INC		X		MECTIZAN DONATION PROGRAM		X	
EMANUEL EPISCOPAL ENDOWMENT FD	X			MERCER UNIVERSITY		X	X
EMORY UNIVERSITY	X	X	X	MOREHOUSE COLLEGE	X		
EMPLOYMENT POLICIES INSTITUTE			X	MOREHOUSE SCHOOL OF MEDICINE		X	X
ENVIRONMENTAL INST FOR GOLF	X		37	MUSCULAR DYSTROPHY ASSN INC	37	X	X
ENVIRONMENTAL RESOURCES NETWRK FAMILY CONN PARTNERSHIP, INC.	X	X	X X	NATIONAL ACADEMY OF SCIENCES NATIONAL ASSOC OF COUNTIES	X	X	
FIGHT FOR SIGHT RSCH DIVISION	X	Λ	Λ	NATIONAL ASSOC OF COUNTIES  NATIONAL ASSOC OF REALTORS	X	Λ	
FOREST LANDOWNERS ASSN, INC	X	X		NATIONAL ASSOC OF REALTORS NATIONAL CATTLEMEN'S BEEF ASSN	Λ	X	
FRIENDS OF COASTAL GARDENS	X	71		NATIONAL COUNCIL FOR SCI & ENV		X	
FRIENDS OF FIBER ART INTERNATL			X	NATIONAL GEOGRAPHIC SOCIETY	X		
G F PEABODY AWARDS	X	X	X	NATIONAL PEANUT BOARD	X	X	X
GA AFFORDABLE HOUSING COALITN		X		NATIONAL WRITING PROJECT	X	X	X
GA ASSN OF ASSESSING OFFICIALS	X	X		NATIONAL 4-H COUNCIL	X		
GA ASSN OF COUNTY CLERKS			X	NATL ACADEMY OF EDUCATION	X		
GA ASSN OF ZONING ADMINS	X		X	NATL ALLIANCE FOR PRESERVA COM	X	X	X
GA CITY-COUNTY MANAGEMENT ASSN	X	X	X	NATL ASSN COLLEGE & U BUS OFCR	X		
GA CROP IMPROVEMENT ASSN	X		X	NATL COLLEGIATE ATHLETIC ASSOC	X	X	X
GA GOVT FINANCE OFC ASSOC	X	X	37	NATL COLLEGIATE INVENTORS & IN	***	X	37
GA LAW/RELATED EDUC CONSORTIUM GA LOCAL GOVT PERSONNEL ASSN	X	X	X	NATL COUN FOR AIR STREAM IMPRV NATL COUNCIL FOR ECONOMIC ED	X	X	X
GA MUNICIPAL CLERKS & FINANCE	X	X	X	NATL COUNCIL FOR ECONOMIC ED  NATL ENDOWMT FOR FINANCIAL EDU		X	X
GA PRTNSHP FOR EXCELLNCE IN ED	X	X	Λ	NATL ENDOWMT FOR FINANCIAL EDU NATL STRUCTURED SETTLEMENTS TA		Λ	X
GARDEN CLUB OF GEORGIA INC	X	X	X	NATURE CONSERVANCY THE		X	Λ
GEORGIA APPLESEED			X	NORTH CENTRAL SOYBEAN RES PROG	X		
GEORGIA ASSN OF TAX OFFICIALS	X	X	X	NORTHERN INITIATIVES		X	
GEORGIA BIOMEDICAL PARTNERSHIP		X	X	OAK RIDGE ASSOCIATED UNIV INC	X	X	X
GEORGIA BOTANICAL SOCIETY	X			OBERLIN COLLEGE		X	X
GEORGIA CATTLEMEN'S ASSN	X	X	X	ORGANIZATION FOR AUTISM RESRCH	X		X
GEORGIA CENTERS OF INNOVATION			X	OVARIAN CANCER INSTITUTE	X		
GEORGIA FORESTRY ASN INC	X	X	X	PALMETTO BLUFF CONSERVANCY			X
GEORGIA MUNICIPAL ASSOCIATION	X	X	X	PARTNERS FOR PEOPLE & PLACE IN			X
GEORGIA NATIVE PLANT SOCIETY	X	X		PFIZER ANIMAL HEALTH	X		X
GEORGIA PESEA DOLLA LI LANCE		X		PLANATION MGMT RSCH COOPERATIV	X	X	X
GEORGIA RESEARCH ALLIANCE	17			PLOUGHSHARES FUND		X	X
GEORGIA TECH RESEARCH CORP	X X	v		RENSSELAER POLYTECHNIC INSTITU	v	X	X
GEORGIA TRANSMISSION CORP GOLDEN TRIANGLE RCD COUNCIL	Λ	X X		RHODES COLLEGE ROBERT BROWNE FOUNDATION	X	X	
GOLDEN TRIANGLE RCD COUNCIL		Λ		ROBERT BROWNE FOUNDATION		Λ	

SPONSOR TYPE & NAME	FY05	FY06	FY07	SPONSOR TYPE & NAME	FY05	FY06	FY07
OTHER AGENCIES - PRIVATE - OTHER (CONT.)				GEORGIA STATE AGENCIES			
RODALE INSTITUTE			X	ADMIN OFFICE OF THE COURTS	X	X	X
SAVANNAH PRESBYTERY ECOLOGY FD	X		X	ALBANY STATE UNIVERSITY			X
SC SEA GRANT CONSORTIUM	X	X	X	ATLANTA REGIONAL COMMISSION	X	X	
SCHOMBURG CTR RSCH BLACK CULTR	37	X	**	BD OF REGENTS/UNIV SYS OF GA	X	X	X
SE CENTER EMERGING BIO THREATS	X		X X	FORT VALLEY STATE UNIVERSITY	X X	X X	X
SE PEANUT ASSOCIATION SENEPOL CATTLE BREEDERS ASSN		X	X	GA ASSN OF CODE ENFORCEMENT GA BRAIN & SPINAL INJURY TRUST	Λ	X	
SERVE INC		21	X	GA CHILDRENS TRUST FUND COMM	X	X	X
SHARING NETWORK, THE	X			GA COMMODITY COMM COTTON	X	X	X
SIGMA XI SCIENTIFIC RSCH SOC			X	GA COMMODITY COMM FOR CORN	X	X	X
SOCIETY FOR NEUROSCIENCE		X		GA COMMODITY COMM FOR PECANS	X	X	X
SOCIETY OF WETLANDS SCIENTIST			X	GA COMMODITY COMM PEACHES	X	X	X
SOUTH CAROLINA PEACH COUNCIL			X	GA COMMODITY COMM PEANUTS	X	X	X
SOUTHEASTERN ARCH SERVICES INC	X			GA COMMODITY COMM SOYBEANS	X	X	X
SOUTHEASTERN PECAN GROWERS ASN	X	***		GA COMMODITY COMM TOBACCO	X	X	X
SOUTHERN FOREST RSCH PARTNERSH	X	X	37	GA COUNCIL FOR THE ARTS	X	37	X
SOUTHERN HISTORICAL ASSN SOUTHERN REGION SM FRUIT CONS	X X	X X	X X	GA DEPT OF AGRICULTURE GA DEPT OF COMMUNITY AFFAIRS	X X	X X	X X
SOUTHERN RESEARCH INSTITUTE	Λ	X	X	GA DEPT OF COMMONT 1 AFFAIRS  GA DEPT OF CORRECTIONS	X	X	X
SOUTHERN SOY DEVELOPMENT CORP	X	71	21	GA DEPT OF CORRECTIONS  GA DEPT OF EARLY CARE & LEARNG	X	X	X
SOUTHERN STATES ENERGY BOARD	X			GA DEPT OF EDUCATION	X	X	X
SPECIAL OLYMPICS			X	GA DEPT OF HUMAN RESOURCES	X	X	X
SREB BD CONTROL SOUTHERN RGN	X	X	X	GA DEPT OF JUVENILE JUSTICE	X	X	X
STANFORD UNIVERSITY		X	X	GA DEPT OF LABOR		X	X
STANLEY SMITH HORTICLTRL TRUST		X		GA DEPT OF NATURAL RESOURCES	X	X	X
STATEWIDE ILC OF GEORGIA, INC	X	X	X	GA DEPT OF PUBLIC SAFETY	X	X	X
STUDENTS IN FREE ENTERPRISE	X	X		GA DEPT OF TECH AND ADULT ED	X	X	X
TIAA-CREF INSTITUTE		X		GA DEPT OF TRANSPORTATION	X	X	X
TOBACCO EDUC & RSCH COUNCIL IN		37	X	GA EMERGENCY MGNT AGENCY	X	37	37
TORO COMPANY TROUT UNLIMITED - COOSA VALLEY	X	X	X	GA ENV FACILITIES AUTHORITY GA FORESTRY COMMISSION	X X	X X	X X
TULANE UNIVERSITY	X	X		GA GENERAL ASSEMBLY	X	X	X
TUSKEGEE UNIVERSITY	X	Λ	X	GA GOV OFFICE OF CONS. AFFAIRS	X	X	X
UGA REAL ESTATE FOUNDATION	X	X	21	GA HOUSING AND FINANCE AUTH	71	X	21
UNITED NEGRO COLLEGE FUND	X			GA INSTITUTE OF TECHNOLOGY	X	X	X
UNITED SOYBEAN BOARD	X	X	X	GA OFFICE OF PLANNING & BUDGET	X	X	X
UNITED WAY OF CHATTOHOOCHE VAL		X		GA PORTS AUTHORITY			X
UNITED WAY OF METRO ATLANTA		X		GA PROFESSIONAL STANDARDS COMM			X
UNIV EMPLOYEES FED CREDIT UNIO		X		GA SECRETARY OF STATE		X	X
UNIV OF KANSAS CTR FOR RSCH IN			X	GA SOIL/WATER CONSERVATION COM			X
UNIVERSITY OF MIAMI	X	X	X	GA STATE UNIVERSITY	X	v	v
UNIVERSITY OF NOTRE DAME US DISABLED ATHLETES FUND, INC	X		X	GA STATE UNIVERSITY GA VOCATIONAL STAFF DEV CONS	X X	X X	X
US GOLF ASSOCIATION	X	X	X	GA WORLD CONGRES CTR AUTHORITY	X	X	X
US HIGHBUSH BLUEBERRY COUNCIL	Λ	X	Λ	GEORGIA BUREAU OF INVESTIGATIO	X	X	X
US INSTITUTE OF PEACE	X	21		GEORGIA CANCER COALITION	X	X	X
US POULTRY & EGG ASSOCIATION	X	X	X	GEORGIA CHILDCARE COUNCIL	X	X	
UT-BATTELLE LLC	X	X	X	GEORGIA HUMANITIES COUNCIL	X	X	X
VARIOUS-INCOME	X	X	X	GEORGIA PUBLIC SERVICE COMMISN			X
VARIOUS-INDIVIDUALS	X		X	GEORGIA STUDENT FINANCE COMM			X
VARIOUS-NON-CORP GIFTS	X	X	X	GOVERNORS COUNCIL ON DEV DISAB	X		
VARIOUS-NON-CORP GRANTS	X	X	X	GOVERNORS OFF OF HIGHWAY SAFTY	X	X	X
VARIOUS-NONGIFT	X	X	X	GRN COMMUNITY SERVICE BOARD		X	
VIDALIA ONION COMMITTEE	37	X	X	MEDICAL COLLEGE OF GEORGIA	X	X	X
W E UPJOHN INST EMPLOYMT RSCH WABASH COLLEGE	X X			NE GA AREA AGCY ON AGING NE GA REG EDUC SERVICE AGENCY	X		X X
WEST VIRGINIA HUMANITIES COUNC	Λ	X		NE GA REGIONAL DEVL CENTER		X	Λ
WHEELING JESUIT COLLEGE	X	Λ		OFFICE OF SCHOOL READINESS	X	Λ	
WILDLIFE TRUST	X		X	SKIDAWAY INST OF OCEANOGRAPHY	21	X	
WILLS MEMORIAL HOSPITAL	X			STATE OF GEORGIA		••	X
WOOD SUPPLY RESEARCH INSTIT.	X			UNIVERSITY OF WEST GEORGIA		X	X
WOODS HOLE RESEARCH CENTER		X					
WORLD LEARNING, INC.		X		OTHER UGA RELATED AGENCIES			
WORLD WILDLIFE FUND			X	UOFGA ATHLETIC ASSOCIATION	X	X	X
YALE UNIVERSITY		X	X	UOFGA FOUNDATION	X	X	X
				UOFGA RESEARCH FOUNDATION INC	X	X	X

## ARCH FOUNDATION RESEARCH GRANTS MANAGED BY SPONSORED PROGRAMS

from Corporations and Foundations*

Corporation/Foundation	Amount of Gift	Program/Project
ACMPE Scholarship Fund, Inc.	\$54,892	Public Health
Acree Foundation (W. Richard)	\$20,323	Terry College
Adisseo USA, Inc.	\$25,409	Agricultural & Environmental Sciences
Altria Group, Inc.	\$45,000	Career Services, Terry College, Student Affairs
American Heart Association	\$206,921	VP for Research
AmericanWork, Inc.	\$20,000	Social Work
Andrews Family Foundation (Jim)	\$61,000	Agricultural & Environmental Sciences
Athens Regional Medical Center	\$50,000	Public Health
Atlanta Gas Light Company	\$58,000	UGA Press, Agricultural & Environmental Sciences
Avian Health Network, Inc.	\$21,000	Veterinary Medicine
BASF Corporation	\$68,733	Agricultural & Environmental Sciences
Babb Enterprises	\$20,000	Athletics
Bayer CropScience	\$70,600	Agricultural & Environmental Sciences
BellSouth	\$80,000	UGA Foundation Unrestricted Fund
Beloco Foundation, Inc.	\$50,000	VP for Research
Bibb Distributing Company	\$100,000	Terry College
Blue Cross Blue Shield of Georgia/ Foundation,	\$250,000	Public Health, Athletic
Boehringer Ingelheim Vetmedica, Inc.	\$20,000	Veterinary Medicine
Boyd Foundation (William S. & Elizabeth K.)	\$35,000	Research Foundation
Butler Legal Foundation (James E., Jr.)	\$400,002	Law School
Chick-fil-A, Inc.	\$60,600	Terry College, Academic Affairs
Citigroup Foundation	\$103,500	Terry College, GMOA
Coca-Cola Company	\$151,600	Public & International Affairs, Agricultural & Environmental
1 ,		Sciences, Arts & Science, Terry College
Coca-Cola Foundation	\$250,000	Academic Affairs
Cooper Charitable Foundation (Frederick E. & H		Finance & Administration, Academic Affairs, Law School,
Covenant Foundation	\$102,500	Terry College, Athletics
Covenant Supporting Foundation	\$100,000	Terry College
Cox Jr. Foundation (Jim)	\$300,000	Journalism
Deloitte Services, LP	\$29,190	Terry College
Dixon Hughes, PLLC	\$20,000	Terry College
Dubose Foundation (Frances & Beverly M.)	\$50,000	Libraries
E. I. DuPont De Nemours & Co.	\$151,400	Agricultural & Environmental Sciences
Falcon Village Animal Hospital	\$25,000	Veterinary Medicine
Foley Family Foundation	\$125,000	Libraries
Follett Higher Education Group	\$458,333	Academic Affairs
Foundation for the Defense of Democracies	\$144,028	SPIA
Franklin Foundation	\$55,000	Law School
GAIEF	\$50,000	Family & Consumer Sciences
Georgia Crown Distributing Company	\$150,000	Terry College
Georgia EMC	\$25,800	Agricultural & Environmental Sciences
Georgia Pine Level Foundation	\$22,500	Terry College, Botanical Garden
Georgia Power Company	\$44,616	Forestry Research, VP Services, Agricultural & Environmental
GFK - Nuernberg	\$30,000	Terry College
Glover Family Foundation, Inc.	\$24,000	Law School
Goizueta Foundation	\$4,000,000	Academic Affairs, Education, VP Services
Harold Hirsch Scholarship Fund	\$50,000	Libraries, Law School
Harris Foundation (James J. & Angelia)	\$60,000	Athletics, Academic Affairs

	Amount	
Corporation/Foundation	of Gift	Program/Project
Hill, Kertscher & Wharton, LLP	\$25,000	Law School
Hodgson Charitable Trust	\$25,000	Athletics
Jacobs Foundation	\$149,985	Terry College
Japan Foundation Center for Global Partnership	\$40,000	SPIA/CITS
Johnson Foundation (Robert Wood)	\$74,060	VP for Research
Knox Foundation	\$110,000	GMOA, Honors Program
KPMG Foundation	\$38,000	Terry College
Kroger Company	\$24,000	Pharmacy, Agricultural & Environmental Sciences
Kroger Company Foundation	\$23,500	Pharmacy
Marietta Daily Journal	\$75,000	Arch Foundation
Marshlands, Inc.	\$479,000	Ecology
Maxi South LP Services Company Retail	\$30,000	Pharmacy
McCar Homes, Inc	\$150,000	Athletics
Mellon Bank, N.A.	\$33,400	Botanical Garden, GA Museum of Art
Mellon's Private Wealth Management	\$146,000	GA Museum of Art, Botanical Garden
Monsanto Fund	\$123,667	Agricultural & Environmental Sciences
Muscular Dystrophy Association-USA	\$93,224	VP for Research
PETSmart Veterinary Services	\$99,900	Vet School
PricewaterhouseCoopers	\$50,000	Terry College
Reznick Group	\$50,000	Terry College
St. Joseph's/Candler	\$20,000	Social Work
St. Mary's Health Care System	\$25,000	Education, Academic Affairs
Synovus	\$71,200	Terry College, Law School
Trinity Accounting Group	\$30,000	Terry College
Turner Foundation	\$37,500	Agricultural & Environmental Sciences
UPS Foundation	\$39,000	Arts & Sciences
U.S. Charitable Gift Trust for Darren and Kathry	\$30,000	Honors Programs
Valent U.S.A. Corporation	\$192,065	Agricultural & Environmental Sciences
Wachovia Foundation	\$65,000	Education, Family & Consumer Sciences
Walgreens	\$20,000	Pharmacy
Warren Foundation (Edus H. & Harriet H.)	\$25,000	UGA Foundation, Arts & Sciences
WellPoint Foundation/Blue Cross Blue Shield	\$50,000	Public Health
Wilson Foundation (Frances Wood)	\$31,000	Botanical Garden, Terry College, Vet School, Athletics
Woodruff Foundation (Sara H.)	\$50,000	Terry College, Botanical Garden

^{*} Awards received by the University of Georgia Research Foundation (UGARF).

# FACULTY RESEARCH GRANTS BY COMMITTEE FY 2007

<u>Committee</u>	Number of <u>Proposals</u>	Amount Requested	Number of Awards	Amount <u>Funded</u>
Applied Life Sciences	9	\$67,491	6	\$48,000
Basic Life Sciences	7	\$51,203	6	\$35,000
Physical and Mathematical Sciences	10	\$87,055	7	\$50,000
Professional and Applied Sciences	8	\$51,321	7	\$31,250
Social and Behavioral Sciences	17	\$106,364	10	\$59,300
	51	\$363,434	36	\$223,550
Center for Humanities and Arts				
Junior Faculty Research Grants	11	\$47,602	9	\$40,000
Senior Faculty Research Grants	19	\$100,462	17	\$60,450
	30	\$148,064	26	\$100,450
TOTAL	<u>81</u>	\$511,498	62	\$324,000

### PROPOSALS AND AWARDS BY SCHOOL/COLLEGE

(Excluding Senior Faculty Research Grants)
FY 2007

	<u>Proposals</u>	<u>Funded</u>
College of Agricultural and Environmental Sciences	5	3
Animal and Dairy Science	1	1
Biological and Agricultural Engineering	2	2
Entomology	1	0
Horticulture	1	0
Franklin College of Arts and Sciences	22	18
Anthropology	1	1
Cellular Biology	1	1
Chemistry	2	2
Computer Science	2	1
English	2	2
Genetics	1	1
History	2	2
Mathematics	1	1
Music	1	1
Philosophy	1	1
Physics and Astronomy	4	2
Psychology	2	1
Romance Languages	1	1
Speech Communication	1	1

Complex Carbohydrate Research Center 1 1					
College of Education  Counseling and Human Development Elementary and Social Studies Education Kinesiology Lifelong Education, Administration and Policy Special Education	5 1 1 1 1	<b>3</b> 0 1 1 1			
School of Ecology	1	1			
College of Environment and Design	2	1			
College of Family and Consumer Sciences Child and Family Development Foods and Nutrition Housing and Consumer Economics	7 3 2 2	<b>6</b> 3 2 1			
School of Forest Resources	3	1			
College of Journalism and Mass Communication Telecommunications	<b>1</b> 1	<b>0</b> 0			
College of Pharmacy Clinical and Administrative Pharmacy Pharmaceutical and Biomedical Sciences	<b>3</b> 1 2	<b>3</b> 1 2			
School of Public and International Affairs Political Science Public Administration and Policy	<b>2</b> 1 1	<b>1</b> 0 1			
College of Public Health  Health Administration, Biostatistics, and Epidemiology Health Promotion and Behavior Institute of Gerontology	6 3 2 1	<b>4</b> 3 1 0			
Terry Colege of Business  Economics  Management	<b>2</b> 1 1	<b>1</b> 0 1			
College of Veterinary Medicine  Large Animal Medicine  Pathology	<b>2</b> 1 1	<b>2</b> 1 1			

# FIVE-YEAR AWARD COMPARISON BY PRINCIPAL INVESTIGATOR¹ FY 02-03 Through FY 06-07

PRIMARY INVESTIGATOR	FY 03 AMOUNT	FY 04 AMOUNT	FY 05 AMOUNT	FY 06 AMOUNT	FY 07 AMOUNT
	1 10-11-	1.007.07	001221	2217 :5:	
ADAMS, LAWRENCE ALLAN	1,486,142	1,025,257	994,321	2,347,651	2,423,484
ADAMS, MICHAEL W	513,841	382,875	1,061,176	1,053,432	1,062,384
ADAMS, NIGEL GRAHAM	325,343	125,154	0	0	175,624
ADAMS, THOMAS TUNSTALL	218,869	100,000	178,965	1,304,367	109,801
ADANG, MICHAEL J	25,000	373,786	325,402	252,659	201,068
ADOLPHSON, RYAN B	0	49,349	64,910	0	48,000
ADRIANO, DOMY C	7,300	99,906	0	0	0
AFFOLTER, JAMES M	0	10,000	158,120	30,500	85,997
AGGREY, SAMUEL E.	0	82,800	0	0	0
AHN, JEONGYOUN	0	0	0	0	25,000
AKOH, CASIMIR C	0	2,500	0	305,399	0
ALBER, MERRYL	69,313	112,876	117,165	201,592	900,622
ALBERSHEIM, PETER	1,037,992	635,000	315,000	0	165,000
ALBERTS, JAMES J	131,255	208,572	164,863	110,939	137,930
ALEXEEV, VALERY	112,300	62,290	57,290	57,290	82,970
ALL, JOHN	24,000	0	0	0	0
ALL, JOHN N	47,400	53,200	42,000	70,400	55,000
ALLEN JR, DOUGLAS	0	0	88,285	180,539	588,732
ALLEN, JOYCE E	25,000	43,000	43,000	45,000	61,500
ALLEN, LEWIS R	0	25,000	73,335	-8,697	0
ALLEN, SHEILA W	0	0 242	413,848	893,142	1,102,138
ALLINGER, NORMAN L	11,224	9,343	44,633	26,401	5 000
ALLISON, JOHN R	0	7,500	7,500	5,000	5,000
ALTIZER, SONIA M	0	0	0	273,407	241,586
ALTMAN, ELLIOT	13,000	0	306,000	56,000	0
ALVERMANN, DONNA E	0	1,931	0	110,000	200
AMBARTSUMIAN, LEVON	0	100,000	0	15,000	0
AMES, GLENN C W	159,597	100,000	237,351	100,000	198,298
AMIR, NADER	0	0	0	232,313	-232,313
AMMONS, PAUL W	183,428	0	0	0	0
AMSTER, I JONATHAN	0	637,660	357,600	337,600	331,546
ANDERSON, WYATT W	105,776	116,462	98,912	94,148	124,052
ANDRAE, JOHN G	0	29,070	25,910	0	1 250
ANDRESS, ELIZABETH L	681,861	538,812	0	617,376	1,350
ANGLE, JAY SCOTT	0	0	0	0	20,000
ANNIS, PATRICIA ANNE	0	91,219	127,129	0	0
ANSEL, HOWARD CARL	0	0	0	120.543	100.017
ARKIN, GERALD F	247,688	337,092	181,191	429,543	190,817
ARMITAGE, ALLAN M	100,199	127,214	69,613	125,024	92,516
ARMSTRONG, NORRIS A	0	0	0	99,285	0
ARNOLD, JONATHAN	86,000	104,000	569,994	179,371	101,565
ARNOLD, MICHAEL L	67,361	110,045	119,850	79,311	80,783
ARPINAR, ISMAILCEM B	120.064	151.044	0	0	68,947
ATILES, JORGE HORACIO	128,064	151,044	168,800	21,000	895,404
AYERS, BENJAMIN C	0	0	0	0	19,501
AYOOB, JOHN	0	0	0	10,000	18,718
AYRES, KEVIN	0	0	25,529	0	0

¹The Amount columns reflect a summary of the actual dollar amount(s) awarded to the principal investigator.

	FY 03	FY 04	FY 05	FY 06	FY 07
PRIMARY INVESTIGATOR	AMOUNT	AMOUNT	AMOUNT	AMOUNT	AMOUNT
AZADI, PARASTOO	0	176,187	0	39,622	18,954
AZAIN, MICHAEL J	52,825	120,097	68,370	92,302	21,422
AZOFF, EDWARD A	0	0	0	16,381	31,777
BABB, VALERIE	0	0	0	25,000	306
BACHTEL, DOUGLAS	25,000	41,000	47,000	0	0
BAILE, CLIFTON A	122,665	70,038	87,000	248,000	150,000
BAILEY, DERYL F	0	15,000	0	0	18,750
BAILEY, DOUGLAS A	115,825	263,112	37,729	79,280	106,362
BAKER, FRANCIS TODD	27,462	0	0	0	872
BAKER, JEROME F	33,688	104	0	0	0
BAKKER, MARK	274,044	17,099	45,728	0	0
BALDWIN, CHARLES A	4,267,838	1,799,745	2,013,056	2,160,738	0
BALDWIN, JOHN A	90,000	47,000	0	0	0
BALES, DIANE W	112,698	0	0	754,100	377,410
BAMBER, LINDA S	49,431	89,568	84,811	39,713	40,305
BAR-PELED, MAOR	243,000	0	200,000	200,001	199,999
BARBER, KEITH D	0	2,500	0	0	0
BAREFIELD, RUSSELL M	98,327	1,430	0	0	2,902
BARGE, J KEVIN	0	0	0	0	199,487
BARNETT, BARRY JOE	69,705	0	16,411	0	0
BARNHART JR, HAROLD M	2,261	0	0	0	0
BARRETT, GARY W	9,773	28,106	10,958	14,998	17,963
BARSANTI, JEANNE A	0	0	0	0	0
BARTLETT, MICHAEL GRIFFITH	4,395	0	0	18,907	200,357
BARTON, MICHELLE HENRY	0	0	0	9,485	16,573
BASON, JAMES J	90,000	0	0	0	0
BASON, JAMES JUDD	0	0	0	221,500	0
BASS, THOMAS M	0	0	0	0	2,500
BATAL, AMY BETH	62,175	51,500	14,050	62,520	80,813
BATEMAN, FRED	40,423	33,064	32,274	13,665	16,983
BATZER, DAROLD P	20,000	7,700	0	0	114,361
BAUMANN, JAMES F	10,000	0	0	0	0
BAUSKE, ELLEN M	0	0	0	0	227,980
BAYNES, KAREN BEATRICE	50,000	0	189,735	49,495	271,448
BEACH, J WARREN	0	131,661	0	0	0
BEACH, STEVEN R H	253,400	253,400	0	1,129,825	0
BEACH, STEVEN R. H.	0	0	20,500	92,642	614,713
BEAIRD, JAMES RALPH	6,000	0	1,200	0	0
BEASLEY, JOHN P	102,217	169,000	206,700	207,950	173,679
BECK JR, ELWOOD M	0	0	0	0	0
BECK, MICHAEL BRUCE	249,608	236,712	80,981	373,644	77,016
BECK, MICHAEL D	0	0	0	249,751	128,810
BECKER, LEE B	225,332	31,228	522,986	86,271	478
BEDELL DR, MARY A	240,065	240,630	242,323	237,547	0
BEDNARZ, CRAIG W	616,267	122,680	1,066,587	173,626	0
BELCHER, CAROLYN N	9,000	6,000	6,000	0	0
BELL, WARREN STEPHEN	0	0	22,800	15,000	9,300
BELL, WILLIAM C	432,000	0	0	0	0
BELLOWS, BARBARA CAROL	0	0	0	0	104,606
BENDER, MICHAEL T	361,084	525,710	265,014	0	165,724
BENNETT, RODNEY D	2,700	2,700	0	0	0
BENNETZEN, JEFFREY LYNN	0	67,529	916,492	675,108	789,583
BENSON, DAVID JOHN	0	105,000	0	0	0

PRIMARY INVESTIGATOR	FY 03 AMOUNT	FY 04 AMOUNT	FY 05 AMOUNT	FY 06 AMOUNT	FY 07 AMOUNT
BENSON, P GEORGE	635,460	671,594	823,123	164,788	1,057,325
BENYSHEK, LARRY L	6,818	0	0	0	0
BERDANIER, CAROLYN D	1,203	0	0	0	0
BERGHAUS, ROY D	0	0	0	0	468,075
BERGMANN, CARL W	0	0	0	30,176	0
BERGSTROM, JOHN	57,515	229,680	124,700	46,192	36,169
BERISFORD, CHARLES W	33,500	177,000	31,000	118,000	356,000
BERLE, DAVID C	0	0	0	2,500	0
BERLIN, ELOIS ANN	17,820	0	0	0	0
BERLIN, OVERTON BRENT	10,000	22,000	84,000	58,619	142,640
BERNARD, JOHN KYLE	51,000	67,846	8,300	32,000	80,406
BERTRAM, KIRK D	6,000	0	0,300	0	0
BERTRAND, JOSEPH K	117,339	196,500	212,000	230,000	266,000
BERTRAND, PAUL F	6,500	5,000	2,640	0	0
BERTSCH, GARY K	666,510	263,627	1,011,238	851,412	172,971
BERTSCH, PAUL M	10,483,671	9,423,589	9,008,892	5,390,349	2,578,940
BETTINGER, PETER S	0	29,450	244,896	100,500	0
BEUCHAT, LARRY R	411,518	105,458	117,776	181,806	17,000
BHANDARKAR, SUCHENDRA M	280,644	33,300	0	0	0
BILLARD, LYNNE	38,400	250,697	0	19,921	0
BINDER, BRIAN J	389,737	0	0	0	0
BISHOP, DAVID K	10,315	5,800	0	0	0
BISPLINGHOFF, BETTY SHOCKLEY	0	0,000	0	47,501	50,723
BITTNER, JANET S	362,300	249,480	0	536,318	1,949,645
BLACK JR, CLANTON C	2,500	3,000	0	0	0
BLACK, MARSHA C	0	19,835	25,681	8,767	20,000
BLOUNT, BEN G	97,011	85,161	0	0,707	0
BLOUNT, RONALD LYNN	28,988	0	0	25,682	72,812
BOE, BRIAN D	0	0	15,230	0	0
BOERMA, HENRY ROGER	754,582	436,917	466,054	994,112	841,793
BOLING, ANNA DURHAM	136,377	109,354	97,848	82,187	5,100
BONGARTEN, BRUCE CHARLES	18,849	5,570	0	0	0
BOONS, GEERT-JAN	90,000	0	0	0	0
BOONS, GERARDUS JOSEPHUS	1,023,960	905,642	1,310,432	551,077	1,080,691
BOOTH, MELISSA G	0	0	0	31,869	0
BORDERS, BRUCE E	105,000	6,000	0	3,000	11,000
BORDNICK, PATRICK S	142,553	30,527	231,690	124,847	0
BOSTROM, ROBERT P	41,633	42,375	41,743	44,358	44,573
BOTHE, ANNE KATHERINE	237,716	215,789	215,789	250,042	9,051
BOUDINOT, FRANK	-11,732	0	0	0	0
BOUTON, JOSEPH H	112,813	143,506	80,940	74,589	17,738
BOWEN, JOEL PHILLIP	2,847	0	0	0	0
BOWEN, JOHN M	75,000	50,000	0	0	346,422
BOWEN, NATHAN	100,000	100,000	0	0	0
BOWER, DONALD W	1,278,565	1,046,411	1,115,910	1,591,858	1,409,658
BOYANTON, CHARLES E	-25,000	0	0	0	0
BOYD, KELLI	0	0	0	0	45,000
BOYHAN, GEORGE E	177	0	0	4,000	43,000
BOYNTON, ASA T	0	115,500	7,816	0	0
BOZEMAN, BARRY	0	0	0	0	100,041
BRACKETT, BENJAMIN G	92,788	7,450	7,368	5,742	1,185
BRADFORD, MARK A	0	7,430	7,500	200,000	419,320
BRAMAN, SUSAN KRISTINE	15,000	82,680	9,000	65,000	16,000
DIAMMIN, SUSMIN IXIOTINE	15,000	02,000	2,000	05,000	10,000

PRIMARY INVESTIGATOR	FY 03 AMOUNT	FY 04 AMOUNT	FY 05 AMOUNT	FY 06 AMOUNT	FY 07 AMOUNT
BRAMBLETT, JIMMY	100,000	0	0	0	0
BRANCH, ROBERT C M	1,000	0	0	0	0
BRANCH, WILLIAM D	230,629	251,981	294,052	50,001	356,550
BRANNEN, PHILLIP M	11,000	45,400	12,000	17,000	49,980
BRAY, KEVIN L.	120,617	45,400	12,000	17,000	49,960
BRENNEMAN, TIMOTHY B	68,733	98,500	109,700	132,250	193,450
BREWER, PAT B	00,733	100	0	0	175,450
BREWIS, ALEXANDRA AVRIL	2,990	6,850	0	0	0
BRIDGES, DAVID C	451,750	317,032	445,955	611,265	-8,608
BRIGMAN, TRACEY	0	0	0	16,675	26,665
BRISBIN JR, I LEHR	77,346	73,327	97,526	104,259	97,645
BRODY, GENE H	3,299,299	2,265,728	2,573,161	2,994,245	4,578,486
BROOK, GEORGE A	102,505	36,875	19,411	0	12,000
BROOKS JR, L RAY	125,847	21,933	54,604	0	12,000
BROOKS, PAUL J	74,675	438,759	191,754	297,066	387,559
BROOKS, RUSTY	0	0	0	0	85,254
BROSIUS, J PETER	0	9,288	80,490	8,000	216,868
BROWN JR, DONALD M	0	0	192,000	152,000	210,000
BROWN, CATHLEEN NICOLE	0	0	0	0	84,310
BROWN, CATHY ANN	1,487	2,411	3,701	3,610	1,266
BROWN, CORRIE C	64,630	360,526	394,393	160,286	216,255
BROWN, MARK R	236,500	237,275	236,250	0	274,078
BROWN, RONALD HAROLD	2,877	0	0	0	27.,076
BROWN, SCOTT A	0	141,701	56,265	0	41,027
BROWN, STEVE L	52,000	29,000	21,500	19,000	262,400
BROWN, STEVEN M	75,000	386,200	89,500	169,000	63,570
BROWN, THOMAS P	0	32,346	0	0	0
BROWN, VICKY J	46,898	59,766	49,915	0	(
BRUCKNER, JAMES V	298,070	870,186	142,902	70,768	65,673
BRUDNEY, JEFFREY L	0	0	5,045	26,045	(
BRUMMER, EDWARD CHARLES	0	0	0	0	134,580
BRYAN JR, ALBERT L	0	8,325	63,307	38,414	8,496
BUCHANAN, GALE A	0	13,000	0	0	(
BUCK, JAMES W	30,000	7,000	34,146	4,500	3,810
BUDSBERG, STEVEN C	33,811	124,738	242,357	468,976	368,991
BUHLMANN, KURT A	0	0	0	0	2,000
BULLOCK III, CHARLES S	0	0	0	0	20,000
BUNTIN, GEORGE DAVID	12,480	12,427	32,491	40,943	41,256
BURCHINAL, FREDERICK P	0	0	0	0	9,359
BURD, ADRIAN BENEDICT	456,922	220,241	0	0	54,512
BURGESS, TIMOTHY P	0	0	0	0	54,349
BURGOYNE, CHRISTINE E	0	0	132,878	0	C
BURKE, JOHN MICHAEL	0	0	0	0	889,336
BURKE, MACK	175,000	213,000	0	0	C
BURKE, SHANNA	75,000	0	141,443	0	C
BURPEE, LEON LOUIS	30,300	51,500	67,009	59,400	48,900
BURTLE, GARY J	1,500	0	10,220	10,220	12,320
BURTON, ROBERT G	0	0	0	0	(
BUSH, PARSHALL B	0	54,000	0	51,600	(
BUTCHART, RONALD E	0	0	318,775	0	C
BUTTRAM, JOAN M	0	7,500	0	0	C
CABRERA, MIGUEL L	0	421,272	60,000	0	695,620
CAI, HAINI N	229,105	0	235,832	0	0

	FY 03 AMOUNT	FY 04	FY 05	FY 06	FY 07
PRIMARY INVESTIGATOR	AMOUNT	AMOUNT	AMOUNT	AMOUNT	AMOUNT
CAI, LIMING	0	0	0	232,552	234,885
CAI, WEI-JUN	78,985	62,555	591,844	206,344	84,944
CALABRIA, ASHLEY	0	0	0	15,000	0
CALDAROLA, NANCY T	0	0	0	26,000	0
CALHOUN, GEORGIA	23,278	0	0	0	0
CALHOUN, KAREN S	750	700	0	0	0
CALLAHAN, REBECCA MARIE	0	0	0	0	7,182
CAMERON, KENZIE ALYNN	25,078	0	0	0	0
CAMPBELL, JONATHAN M	0	29,915	0	0	2,000
CAMUS, ALVIN C	0	0	0	0	40,000
CANFIELD JR, EARL RODNEY	10,089	10,089	41,180	41,795	0
CANTARELLA, JASON	205,492	0	0	0	369,142
CAPE, SABRINA WILEY	300,000	0	0	0	0
CAPOMACCHIA, ANTHONY C	198,142	197,907	82,822	2,000	2,000
CARLSON, JON F	0	112,344	0	0	101,151
CARLSON, RUSSELL W	401,615	672,560	620,925	110,314	3,151
CARMICHAEL, KAREN PAIGE	0	83,348	27,675	0	57,875
CARR, MARTHA M	0	0	166,883	330,551	0
CARREIRA, LIONEL A	0	194,770	201,000	91,000	159,600
CARROLL, CARL RONALD	84,612	46,220	42,233	45,084	140,431
CARROLL, JOHN P	272,356	163,707	230,852	275,376	99,935
CARROW, ROBERT N	107,856	93,776	0	49,300	59,168
CARSWELL, ANDREW THOMAS	0	0	0	31,965	15,707
CASSIDY, PATRICK DANIEL	0	0	0	15,000	0
CASSITY JR, PRATT W	246,400	195,003	220,950	573,868	140,811
CASTENELL, LOUIS A.	0	0	0	10,000	-10,000
CASTENELL, LOUIS ANTHONY	2,065,533	2,007,826	2,032,565	51,699	-1,550
CASTLEBERRY, STEVEN BRYAN	139,623	119,350	171,690	62,974	307,860
CERVERO, RONALD M	0	63,500	29,005	-13,779	23,384
CHAMPAGNE, DONALD E	175,381	0	0	0	15,000
CHANG, CHUNG-JAN	9,500	9,730	6,175	1,000	15,000
CHANG, SHU-MEI	0	565	1,000	7,000	107,691
CHASE, PHILIP E	186,302	0	55,103	7,888	210.420
CHEE, PENG WAH	56,000	54,000	155,598	185,036	310,428
CHEN, JIANG	0	0	0	320	67
CHEN, JINRU	67,740	67,540	75,000	150,000	(1,000
CHEN, ZHENBANG	900	0	15,000	4.510.006	61,000
CHERRY, JERRY A	2,968,745	2,018,071	3,912,944	4,519,906	8,123,145
CHILDERS, ERIN E	0	13,500	25,080	0	1 100
CHIN, JEAN E	169 224	50.521	0 57 001	0 100	1,100
CHINNAN, MANJEET S	168,234 27,276	59,531	57,091	8,100	61,400
CHISHOLM, MARIE A	<i>'</i>	550,257 97,701	701,804 0	1,509,865	0
CHOI, IKSEON	969 027			1 150 212	1,159,297
CHU, CHUNG K	868,037	1,638,461	1,482,031	1,159,312	· · · · · · · · · · · · · · · · · · ·
CHURCH, HARRIETT G	359,260	732,890 147,996	0 58 000	0	65 000
CIESZEWSKI, CHRIS J	9,781	147,996	58,000 -724	10.530	65,000 9,927
CLANCEY, KEVIN F	15,000	2,000		10,530 999,712	9,927 1,143,117
CLARK, ERNEST C			-1,734		
CLARK, PETER LOUIS	0 338,837	104 105	280 228	0 414 312	15,000
CLARK, RICHARD L CLARKE JR, GEORGE WESTON	338,837	194,195 0	289,228 50,600	414,312 13,000	80,992 124,266
LAKKE JK, OEUKUE WESTUN				27,594	
CLEMENS, BONNIE	47,966	15,815	0	7 / 50/	0

RIMMARY INVESTIGATOR         AMOUNT         COLD		FY 03	FY 04	FY 05	FY 06	FY 07
CLUTTER MICHAELLEE         47,890         67,000         0         0         0           COBB, JAMES C         40,000         0         0         0         0         0           COCHRAN, THOMAS E         121,001         41,919         119,847         70,499         83,500           COHEN, ALLAN S         0         0         0         346,6338         24,502           COLE, DANA J         0         24,952         24,952         0         36           COLE, DANA J         0         24,952         24,952         0         0           COLEMAN, THOMAS M         64,952         36,932         135,431         69,999         70           COLLEY, DANBLE G         \$41,793         746,777         696,586         958,377         799,542           COLLEY, DANBLE G         \$41,793         746,777         696,586         958,377         799,542           COLLEY, DANBLE G         \$12,025         330,667         289,600         217,200         0           COMER, SIEVERLY S         0         5,000         0         14         5,000           CONDER, SIEVELY S         0         0         17,200         16,300         0         16,300           CONDER, SIE	PRIMARY INVESTIGATOR	AMOUNT	AMOUNT	AMOUNT	AMOUNT	AMOUNT
CLUTTER MICHAELLEE         47,890         67,000         0         0         0           COBB, JAMES C         40,000         0         0         0         0         0           COCHRAN, THOMAS E         121,001         41,919         119,847         70,499         83,500           COHEN, ALLAN S         0         0         0         346,6338         24,502           COLE, DANA J         0         24,952         24,952         0         36           COLE, DANA J         0         24,952         24,952         0         0           COLEMAN, THOMAS M         64,952         36,932         135,431         69,999         70           COLLEY, DANBLE G         \$41,793         746,777         696,586         958,377         799,542           COLLEY, DANBLE G         \$41,793         746,777         696,586         958,377         799,542           COLLEY, DANBLE G         \$12,025         330,667         289,600         217,200         0           COMER, SIEVERLY S         0         5,000         0         14         5,000           CONDER, SIEVELY S         0         0         17,200         16,300         0         16,300           CONDER, SIE	CLOUD IERALDINE N	244 000	0	0	0	0
COBR, IAMES C         40,000         0         0         0           COCHRAN, THOMAS E         121,001         41,919         119,847         70,499         83,500           COFIELD, JULIE A         0         634,560         644,000         349,660         341,885           COHEN, ALLAN S         0         0         0         18,666,338         24,500           COLANGELO, CARMON         7,800         300         7,534         42,000         3,630           COLEMAN, DAVID C         194,803         63,430         183,431         69,999         0           COLEMAN, DAVID C         194,803         63,430         183,541         69,990         0           COLLEY, DANIEL G         541,973         746,777         696,586         958,377         79,526           COLLEY, DANIEL G         51,003         0         0         20,00         28,213         0           COMNEYRAS, MICHELLE         31,005         306,67         289,600         217,200         0           CONDER, BERIAN G         51,002         78,400         120,00         20,800         0         114         5,000           CONNER, PATRICK JOHN         40,512         31,000         24,000         32,500 <td< td=""><td></td><td></td><td></td><td></td><td></td><td></td></td<>						
COCHRAN, THOMAS E         121,001         41,919         119,847         70,499         83,500           COFFIELD, JULIE A         0         63,4560         644,000         349,603         341,385           COHEN, ALLANS         0         0         0         1,866,338         24,500           COLE, CARMON         7,800         300         7,534         4,200         3,630           COLE, DANA J         0         24,952         24,952         0         0           COLEMAN, DAVID C         194,803         63,430         183,431         69,999         0         0           COLLEY, DANIEL G         541,793         746,777         696,586         958,377         799,542           COLLEY, DANIEL G         50         0         0         1,4         5,000           COLLEY, DANIEL G         50         0         0         2,64         5,000           COLLEY, DANIEL G         51,2025         330,667         289,600         217,200         0           CONDER, DECESTE MICHELE         317,652         0         0         26,633         335,111           CONDER, CLESTE MICHELE         317,652         78,400         172,000         154,800         30			· · · · · · · · · · · · · · · · · · ·			
COFFELD, JULIE A         0         634,560         644,000         341,805         341,365           COHEN, ALLAN S         0         0         0         1,866,338         24,500           COLANGELO, CARMON         7,800         300         7,534         42,00         3,630           COLE, DANA J         0         24,952         24,952         0         0         0         0         0         0         0         0         0         0         0         0         0         0         0         0         0         0         0         0         0         0         0         0         0         0         0         0         0         0         0         0         0         0         0         0         0         0         0         0         0         0         0         0         0         0         0         0         0         0         0         0         0         0         0         0         0         0         0         0         0         0         0         0         0         0         0         0         0         0         0         0         0         0         0         0 </td <td></td> <td></td> <td></td> <td></td> <td></td> <td></td>						
COLENGELO, CARMON         7,800         300         7,534         4,200         3,303           COLE, DANA J         0         24,952         24,952         0         0           COLE, DANA J         0         24,952         24,952         0         0           COLEMAN, DAVID C         194,803         36,3430         183,431         69,999         70,70           COLLENA, THOMAS M         64,952         64,952         185,942         2-2         70,71           COLLEY, DANIEL G         541,793         746,777         696,586         958,377         799,542           COLLEY, DANIEL G         500         0         0         14         5000           COMIST, GELESTE MICHELE         0         5000         0         14,500           CONDIT, GELESTE MICHELE         317,652         0         0         26,693         335,11           CONDER, PATRICK JOHN         40,512         31,200         154,800         35,10           CONDER, PATRICK JOHN         40,512         31,200         154,800         32,50         335,11           CONDER, PATRICK JOHN         40,512         278,121         230,667         102,00         154,800         30           CONER, STEPHEN						
COLE, DANA J         7,800         300         7,534         4,200         3,630           COLE, DANA J         0         24,952         24,952         20,952         0         0           COLEMAN, DAVID C         194,803         63,430         1813,431         69,999         70,710           COLLEY, DANIEL G         541,793         746,777         96,586         95,837         799,542           COLLINS, BEVERLY S         0         5,000         90,000         228,213         0           COMDEYRAS, MICHELE         10         5,000         90,000         228,213         0           CONDET, CELESTE MICHELE         317,652         0         0         26,693         335,111           CONDET, STEPHEN E         0         78,000         124,800         32,500         37,500           CONNER, PATRICK JOHN         40,512         312,000         24,000         32,500         37,500           CONER, PATRICK JOHN         40,512         312,000         29,859         24,452         32,500           CONER, PATRICK JOHN         40,512         31,000         29,859         24,452         32,500           CONER, PATRICK JOHN         40,512         31,000         29,859         24,452						
COLE, DANA J         0         24,952         24,952         0         0           COLEMAN, DAVID C         194,803         63,430         183,431         69,999         70           COLEMAN, THOMAS M         64,952         64,952         135,942         -2         70,710           COLLINS, BEVERLY S         0         0         90,000         228,213         799,542           COLLINS, BEVERLY S         0         5,000         90,000         228,213         700           CONDIT, CELSTE MICHELE         317,652         330,667         289,600         217,200         0           CONDIT, CELSTE MICHELE         317,652         31,200         24,000         32,500         0           CONNER, PATRICK JOHN         40,512         31,200         24,000         32,500         0           CONROY, MICHAEL J         142,105         278,121         230,867         102,418         177,670           COOPER, DIANE L         0         13,000         29,859         24,452         335,016           COOPER, DORGET J         45,229         358,316         10,000         159,548         107,808           COOPER, DERDA SHALE J         0         0         0         0         0         0			300			
COLEMAN, DAVID C         194,803         63,430         183,431         69,999         0           COLEMAN, THOMAS M         64,952         64,952         135,942         -2         70,710           COLLEY, DANIEL G         541,793         746,777         696,586         958,377         799,542           COLLINS, BEVERLY S         0         0         90,000         228,213         0           COMNEYRAS, MICHELE         317,652         330,667         289,600         217,200         50,000           CONDIE, SEISTE MICHELE         317,652         0         0         26,693         335,111           CONDREY, STEPHEN E         0         78,400         172,000         132,500         37,500           CONREY, STEPHEN E         0         78,400         172,000         132,500         37,500           CONREY, STEPHEN E         40,512         31,200         24,000         32,500         37,500           CONREY, STEPHEN E         45,229         358,316         10,000         159,548         107,898           COREO, GERER J         45,229         358,316         10,000         159,548         107,898           CORED, STEPHEN D         0         0         0         0         0					,	
COLLEMAN, THOMAS M         64,952         64,952         135,942         -2         7,710           COLLINS, BEVERLY S         0         0         90,000         228,213         0           COMMEYRAS, MICHELLE         0         5,000         0         -14         5,000           CONDIE, BRIAN G         512,025         330,667         289,600         217,200         0           CONDIT, CELESTE MICHELE         317,652         0         0         26,693         335,111           CONDREY, STEPHEN E         0         78,400         172,000         154,800         0           CONDREY, STEPHEN E         0         178,400         172,000         154,800         0           CONDREY, STEPHEN E         0         13000         29,859         24,452         335,811           CONDREY, STEPHEN D         0         13,000         29,859         24,452         335,60           COOPER, DIANE L         97,200         0         0         0         0           COOPER, DIANE L         97,200         0         0         0         0         0           CONER, STEPHEN D         0         369,665         321,521         605,683         303,992           CORREY, STEPHEN D	•		,		69,999	0
COLLEY, DANIEL G         541,793         746,777         696,588         958,377         799,542           COLLINS, BEVERLY S         0         0         90,000         228,213         0           COMMEYRAS, MICHELLE         0         5,000         0         -14         5,000           CONDIE, BRIAN G         512,025         330,667         289,600         217,200         0           CONDIT, CELESTE MICHELE         1         0         78,400         172,000         126,803         335,111           CONNER, PATRICK JOHN         40,512         31,200         24,000         32,500         37,500           CONPON, MICHAEL J         142,105         278,121         230,867         102,418         177,767           COOPER, ROBERT J         45,229         358,316         10,000         159,548         107,898           COPONNINE PRATT, MARIE MICHEL         97,000         0         0         0         0         0         0         0         0         0         0         0         0         0         0         0         0         0         0         0         0         0         0         0         0         0         0         0         0         0         0						70,710
COLINS, BEVERLYS         0         0         9,000         228,213         0           COMMEYRAS, MICHELLE         512,025         333,667         289,600         217,200         0           CONDIE, BRIAN G         512,025         330,667         289,600         217,200         0           CONDER, STEPHEN E         0         78,400         172,000         154,800         335,511           CONDER, PATRICK JOHN         40,512         31,200         24,000         23,500         375,00           CONROY, MICHAEL J         142,105         278,121         230,867         102,418         177,767           COOPER, DIANE L         0         13,000         29,859         24,452         32,506           COOPER, ROBERT J         45,229         358,316         0.00         0         0         0           COPER, ROBERT J         45,229         358,316         0.00         0         0         0         0         0         0         0         0         0         0         0         0         0         0         0         0         0         0         0         0         0         0         0         0         0         0         0         0         0						
COMMEYRAS, MICHELLE         0         5,000         0         -14         5,000           CONDIE, BRIAN G         512,025         330,667         289,600         217,200         0           CONDIT, CELESTE MICHELE         317,652         0         0         26,693         335,111           CONDREY, STEPHENE         0         78,400         172,000         154,800         0           CONROY, MICHAEL J         142,105         278,121         230,867         10,418         177,767           COOPER, DIANE L         0         13,000         29,859         24,452         32,506           COOPER, ROBERT J         45,229         358,316         10,000         159,548         107,898           CORDONNIER PRATT, MARIE MICHEL         97,200         0         0         0         0         0         0           CORSDO, PHAEDRA SHAFFER         0         0         0         0         0         0         0         0         0         0         0         0         0         0         0         0         0         0         0         0         0         0         0         0         0         0         0         0         0         0         0         <						
CONDIE, BRIAN G         \$12,025         \$30,667         \$28,600         \$21,693         \$35,111           CONDERY, STEPHEN E         0         78,400         172,000         \$154,800         0           CONDREY, STEPHEN E         0         78,400         172,000         \$154,800         0           CONNER, PATRICK JOHN         40,512         \$31,200         \$24,000         \$32,500         \$37,500           COOPER, DIANE L         0         \$13,000         \$29,859         \$4525         \$32,506           COOPER, ROBERT J         45,229         \$358,316         \$10,000         \$159,548         \$107,898           CORDONNIER PRATT, MARIE MICHEL         \$97,200         0         0         0         0         0         0           COREY, STEPHEN D         0         0         0         0         0         0         0         1,177         0         0         0         0         0         0         1,177         0         0         0         0         0         0         0         0         0         0         0         0         0         0         0         0         0         0         0         0         0         0         0         0						5,000
CONDIT, CELESTE MICHELE         317,652         0         26,693         335,111           CONDREY, STEPHEN E         0         78,400         172,000         154,800         375,00           CONNER, PATRICK JOHN         40,512         31,200         24,000         375,00           CONPOR, MICHAEL J         142,105         278,121         230,867         102,418         177,767           COOPER, ROBERT J         45,229         358,316         10,000         159,548         107,898           CORDONNIER PRATT, MARIE MICHEL         97,200         0         0         0         0         0           CORDER, STEPHEN D         0         0         0         0         0         0         0           CORREDIG, MILENA         1,600         0         0         0         0         0         0           CORREDIG, MILENA         1,600         0         0         0         0         0         0         0         0         0         0         0         0         0         0         0         0         0         0         0         0         0         0         0         0         0         0         0         0         0         0		512,025		289,600		
CONDREY, STEPHENE         0         78,400         172,000         154,800         0           CONNER, PATRICK JOHN         40,512         31,200         24,000         32,500         37,500           CONROY, MICHAEL J         14,015         278,121         230,867         102,418         177,767           COOPER, DIANE L         0         13,000         29,859         24,452         32,506           COOPER, ROBERT J         45,229         358,316         10,000         159,548         107,898           CORDONNIBE PRATT, MARIE MICHEL         97,200         0         0         0         0         0           COREDIG, MILENA         1,600         369,665         321,521         605,683         303,092           CORREDIG, MILENA         1,600         0         0         0         0         0           CORSO, PHAEDRA SHAFFER         0         0         0         0         0         0         0           COTTEN, SARJAHFER         0         59,776         0         0         0         0         0         0         0         0         0         0         0         0         0         0         0         0         0         0         0		,				335,111
CONNER, PATRICK JOHN         40,512         31,200         24,000         32,500         37,500           CONPOY, MICHAEL J         142,105         278,121         230,867         10,418         177,767           COOPER, DIANE L         0         13,000         29,859         24,452         32,506           COOPER, ROBERT J         45,229         358,316         10,000         159,548         107,898           CORDONNIER PRATT, MARIE MICHEL         97,200         0         0         0         0         0           COREY, STEPHEN D         0         0         0         0         30,117         CORSO, PHACH         0         0         0         0         0         0         0         0         0         0         0         0         0         0         0         0         0         0         0         0         0         0         0         0         0         0         0         0         0         0         0         0         0         0         0         0         0         0         0         0         0         0         0         0         0         0         0         0         0         0         0         0				172,000		
CONROY, MICHAEL J         142,105         278,121         230,867         102,418         177,767           COOPER, DIANE L         0         13,000         29,859         24,452         32,506           COOPER, ROBERT J         45,229         358,316         10,000         159,548         107,898           CORDONNIER PRATT, MARIE MICHEL         97,200         0         0         0         3,117           CORNE, STEPHEN D         0         0         0         0         0         3,117           CORN, JOSEPH L         0         369,665         321,521         605,683         303,092           CORREDIG, MILENA         1,600         0         0         0         0         0           CORSO, PHAEDRA SHAFFER         0         59,776         0         0         0         0           COUTRENAY, BRADLEY C         0         255,475         5,000         150,000         69,302           COUVILLON, GARY A         3,791         0         0         0         0         0           COVER, SARAH F         52,125         0         49,00         35,377         11,200           COVER, SARAH F         52,125         0         49,00         35,377         11,200 </td <td></td> <td></td> <td></td> <td>· · · · · · · · · · · · · · · · · · ·</td> <td></td> <td>37,500</td>				· · · · · · · · · · · · · · · · · · ·		37,500
COOPER, DIANE L         45,29         13,000         29,859         24,452         32,506           COOPER, ROBERT J         45,229         358,316         10,000         159,548         107,898           CORDONNIER PRATT, MARIE MICHEL         97,200         0         0         0         3,117           CORN, JOSEPH L         0         369,665         321,521         605,683         303,092           CORRO, JELICA         1,600         0         0         0         45,039           CORSO, PHAEDRA SHAFFER         0         0         0         0         45,039           COTTON, CAROL PHILLIPS         0         255,475         5,000         150,000         69,302           COVICH, SARAH F         3,791         0         0         0         0         0           COVERDALE, JOSIE A         0         0         0         0         0         0         0         0         0         0         0         0         0         0         0         0         0         0         0         0         0         0         0         0         0         0         0         0         0         0         0         0         0         0						
COOPER, ROBERT J         45,229         358,316         10,000         159,548         107,898           CORDONNIER PRATT, MARIE MICHEL         97,200         0         0         0         0           COREY, STEPHEN D         0         369,655         321,521         605,683         303,092           CORN, JOSEPH L         0         369,665         321,521         605,683         303,092           CORREDIG, MILENA         1,600         0         0         0         0         0           COTREDIG, MILENA         1,600         0         0         0         0         0         0           COTTON, CAROL PHILLIPS         0         59,776         0         0         0         0           COUTRENAY, BRADLEY C         0         0         0         0         0         0         0         0           COVERDALE, JOSIE A         3,791         0         0         0         0         0         0         0         0         0         0         0         0         0         0         0         0         0         0         0         0         0         0         0         0         0         0         0         0 <td< td=""><td></td><td>,</td><td></td><td></td><td></td><td></td></td<>		,				
CORDONNIER PRATT, MARIE MICHEL         97,200         0         0         0         0           COREY, STEPHEN D         0         0         0         3,117           CORN, JOSEPH L         0         369,665         321,521         605,683         303,092           CORREDIG, MILENA         1,600         0         0         0         0           CORSO, PHAEDRA SHAFFER         0         0         0         0         45,039           COTTON, CAROL PHILLIPS         0         59,776         0         0         0         0           COVERENAY, BRADLEY C         0         255,475         5,000         150,000         69,302           COVERDALE, JOSIE A         0         0         10,000         10,000         0           COVERT, SARAH F         52,125         0         49,400         35,377         11,200           COVICH, ALAN P         0         176,763         0         96,268         9,645           COVIRI, JANES F         44,345         24,183         52,199         9,133         15,564           COY, ANTON E         0         1,400         0         0           COY, E, CYNTHIA G         761,539         9,300         1         1		45,229	,			
COREY, STEPHEN D         0         0         0         0         3,117           CORN, JOSEPH L         0         369,665         321,521         605,683         303,092           CORREDIG, MILENA         1,600         0         0         0         45,039           CORSO, PHAEDRAS SHAFFER         0         59,776         0         0         45,039           COTTON, CAROL PHILLIPS         0         59,776         0         0         0           COURTENAY, BRADLEY C         0         255,475         5,000         150,000         69,302           COVERDALE, JOSIE A         0         0         10,000         0         0           COVERT, SARAH F         52,125         0         49,400         35,377         11,200           COVICH, ALAN P         0         176,763         0         96,268         9,645           COVINGTON, MICHAEL A         480,809         0         1,200,999         9,133         15,564           COVIE, GAIL M         0         2,040         0         0         0         0           COWIE, GAIL M         0         2,041         5,109         9,133         15,564           COYLE, CYNTHIAG         761,539         9						
CORN, JOSEPH L         0         369,665         321,521         605,683         303,092           CORREDIG, MILENA         1,600         0         0         0         0         0           CORSO, PHAEDRA SHAFFER         0         59,776         0         0         0         0           COTTON, CAROL PHILLIPS         0         59,776         5,000         150,000         69,302           COUVILLON, GARY A         3,791         0         0         0         0           COVERDALE, JOSIE A         0         0         10,000         10         0           COVERDALE, JOSIE A         0         176,763         0         96,268         9,645           COVER, ALAN P         0         176,763         0         96,268         9,645           COVINGTON, MICHAEL A         408,089         0         1,256,789         -1,009,599         0           COWIE, GAIL M         0         2,040         0         0         0         0         0           COY, ANTON E         0         1,400         0         0         0         0         0         0         14,286         607,30         0         14,286         607,30         0         14,286			0	0	0	3,117
CORREDIG, MILENA         1,600         0         0         0         45,039           CORSO, PHAEDRA SHAFFER         0         0         0         0         45,039           COTTON, CAROL PHILLIPS         0         59,776         0         0         0           COURTENAY, BRADLEY C         0         255,475         5,000         150,000         69,302           COVERDALE, JOSIE A         3,791         0         0         0         0           COVERDALE, JOSIE A         0         10,000         10,000         10,000         0           COVICH, ALAN P         0         176,763         0         96,268         9,645           COVINGTON, MICHAEL A         408,089         0         1,256,789         -1,009,599         0           COWIE, GAIL M         0         2,040         0         0         0         0           COWIE, GAIL M         0         2,040         0         0         0         0           COWIE, GAIL M         0         0         1,400         0         0         0           COWIE, GAIL M         0         0         1,400         0         0         0           COWIE, SAIL         0		0	369,665	321,521	605,683	
CORSO, PHAEDRA SHAFFER         0         0         0         45,039           COTTON, CAROL PHILLIPS         0         59,776         0         0         0           COUVENDAY, BRADLEY C         0         255,475         5,000         150,000         69,302           COUVILLON, GARY A         3,791         0         0         0         0           COVERDALE, JOSIE A         0         0         10,000         10,000         0           COVICH, ALAN P         0         176,763         0         96,268         9,645           COVINGTON, MICHAEL A         408,089         0         1,256,789         -1,009,599         0           COX III, JAMES F         44,345         24,183         52,199         9,133         15,564           COY, ANTON E         0         0         1,400         0         0           COYLE, CYNTHIA G         761,539         9,300         500,001         0           CRAIGE, BETTY JEAN         7,000         14,286         60,730         0         14,286           CRAMER, STEPHEN E         692,581         1,568,351         1,263,000         1,835,739         1,856,732           CRASK, MELVIN R         0         0         0		1,600				
COTTON, CAROL PHILLIPS         0         59,776         0         0         0           COURTENAY, BRADLEY C         0         255,475         5,000         150,000         69,302           COUVILLON, GARY A         3,791         0         0         0         0           COVERDALE, JOSIE A         0         0         10,000         10,000         10,000           COVERT, SARAH F         52,125         0         49,400         35,377         11,200           COVICH, ALAN P         0         176,763         0         96,268         9,645           COVINGTON, MICHAEL A         408,089         0         1,256,789         -1,009,599         0           COWIE, GAIL M         0         2,040         0         0         0         0           COX III, JAMES F         44,345         24,183         52,199         9,133         15,564           COY, ANTON E         0         0         1,400         0         0           COYLE, CYNTHIA G         761,539         9,300         0         50,001         0           CRAMER, STEPHEN E         692,581         1,568,351         1,263,000         1,835,739         1,856,732           CRASK, MELVIN R <td< td=""><td></td><td></td><td></td><td>0</td><td></td><td>45,039</td></td<>				0		45,039
COURTENAY, BRADLEY C         0         255,475         5,000         150,000         69,302           COUVILLON, GARY A         3,791         0         0         0         0           COVERDALE, JOSIE A         0         0         10,000         10,000         0           COVERT, SARAH F         52,125         0         49,400         35,377         11,200           COVINGTON, MICHAEL A         408,089         0         1,256,789         -1,009,599         0           COWIE, GAIL M         0         2,040         0         0         0         0           COX III, JAMES F         44,345         24,183         52,199         9,133         15,564           COY, ANTON E         0         0         1,400         0         0           COX LE, CYNTHIA G         761,539         9,300         0         500,001         0           CRAIGE, BETTY JEAN         7,000         14,286         60,730         0         14,286           CRAMER, STEPHEN E         692,581         1,568,351         1,263,000         1,835,739         1,856,732           CRAWLEY, CONSTANCE C         0         0         0         1         0           CROW, SUSAN R         57,		0	59,776	0	0	
COUVILLON, GARY A         3,791         0         0         0         0           COVERDALE, JOSIE A         0         0         10,000         10,000         0           COVERT, SARAH F         52,125         0         49,400         35,377         11,200           COVICH, ALAN P         0         176,763         0         96,268         9,645           COVINGTON, MICHAEL A         408,089         0         1,256,789         -1,009,599         0           COWIE, GAIL M         0         2,040         0         0         0         0           COX III, JAMES F         44,345         24,183         52,199         9,133         15,564           COY, ANTON E         0         0         1,400         0         0         0           CRAIGE, BETTY JEAN         7,000         14,286         60,730         0         14,286           CRAMER, STEPHEN E         692,581         1,568,351         1,263,000         1,835,739         1,856,732           CRASK, MELVIN R         0         140,000         24,951         0         0           CRAWLEY, CONSTANCE C         0         0         0         1         4,000         0           CROW, SUSAN		0	255,475	5,000	150,000	69,302
COVERT, SARAH F         52,125         0         49,400         35,377         11,200           COVICH, ALAN P         0         176,763         0         96,268         9,645           COVINGTON, MICHAEL A         408,089         0         1,256,789         -1,009,599         0           COWIE, GAIL M         0         2,040         0         0         0         0           COX III, JAMES F         44,345         24,183         52,199         9,133         15,564           COY, ANTON E         0         0         1,400         0         0           COYLE, CYNTHIA G         761,539         9,300         0         500,001         0           CRAIGE, BETTY JEAN         7,000         14,286         60,730         0         14,286           CRAMER, STEPHEN E         692,581         1,568,351         1,263,000         1,835,739         1,856,732           CRASK, MELVIN R         0         10         0         1         0         0           CRESS, MARIE ELAINE         15,000         0         10,7937         45,000         0           CRIM, JOE W         0         0         0         0         0         0           CROWEL-DAVIS, SH		3,791				
COVICH, ALAN P         0         176,763         0         96,268         9,645           COVINGTON, MICHAEL A         408,089         0         1,256,789         -1,009,599         0           COWIE, GAIL M         0         2,040         0         0         0           COX III, JAMES F         44,345         24,183         52,199         9,133         15,564           COY, ANTON E         0         0         1,400         0         0           COYLE, CYNTHIA G         761,539         9,300         0         500,001         0           CRAIGE, BETTY JEAN         7,000         14,286         60,730         0         14,286           CRAMER, STEPHEN E         692,581         1,568,351         1,263,000         1,835,739         1,856,732           CRASK, MELVIN R         0         140,000         24,951         0         0           CRASK, MELVIN R         0         0         0         14,000         0           CRESS, MARIE ELAINE         15,000         0         10         0           CROW, SUSAN R         57,815         57,815         65,865         29,250         -15,500           CROWELL, DAVIS, SHARON L         0         0 <td< td=""><td></td><td></td><td>0</td><td>10,000</td><td>10,000</td><td>0</td></td<>			0	10,000	10,000	0
COVINGTON, MICHAEL A         408,089         0         1,256,789         -1,009,599         0           COWIE, GAIL M         0         2,040         0         0         0           COX III, JAMES F         44,345         24,183         52,199         9,133         15,564           COY, ANTON E         0         0         1,400         0         0           COYLE, CYNTHIA G         761,539         9,300         0         500,001         0           CRAIGE, BETTY JEAN         7,000         14,286         60,730         0         142,286           CRAMER, STEPHEN E         692,581         1,568,351         1,263,000         1,835,739         1,856,732           CRASK, MELVIN R         0         140,000         24,951         0         0           CRASK, MELVIN R         0         140,000         24,951         0         0           CRAWLEY, CONSTANCE C         0         0         0         14,000         0           CRESS, MARIE ELAINE         15,000         0         10         0         0           CROW, SUSAN R         57,815         57,815         65,865         29,250         -15,500           CROWELL, DAVIS, SHARON L         0	COVERT, SARAH F	52,125	0	49,400	35,377	11,200
COWIE, GAIL M         0         2,040         0         0           COX III, JAMES F         44,345         24,183         52,199         9,133         15,564           COY, ANTON E         0         0         1,400         0         0           COYLE, CYNTHIA G         761,539         9,300         0         500,001         0           CRAIGE, BETTY JEAN         7,000         14,286         60,730         0         14,286           CRAMER, STEPHEN E         692,581         1,568,351         1,263,000         1,835,739         1,856,732           CRASK, MELVIN R         0         140,000         24,951         0         0           CRAWLEY, CONSTANCE C         0         0         0         14,000         0           CRESS, MARIE ELAINE         15,000         0         10         0         0           CROW, SUSAN R         57,815         57,815         65,865         29,250         -15,500           CROWELL, DAVIS, SHARON L         0         0         4,284         -91         0           CROWELY, JOHN         90,000         94,298         90,000         95,994         98,164           CRUPI, JAMES A         32,000         0         0 </td <td>COVICH, ALAN P</td> <td>0</td> <td>176,763</td> <td>0</td> <td>96,268</td> <td>9,645</td>	COVICH, ALAN P	0	176,763	0	96,268	9,645
COX III, JAMES F         44,345         24,183         52,199         9,133         15,564           COY, ANTON E         0         0         1,400         0         0           COYLE, CYNTHIA G         761,539         9,300         0         500,001         0           CRAIGE, BETTY JEAN         7,000         14,286         60,730         0         14,286           CRAMER, STEPHEN E         692,581         1,568,351         1,263,000         1,835,739         1,856,732           CRASK, MELVIN R         0         140,000         24,951         0         0           CRAWLEY, CONSTANCE C         0         0         0         14,000         0           CRESS, MARIE ELAINE         15,000         0         0         0         0         0           CRIM, JOE W         0         0         0         0         0         0         0           CROW, SUSAN R         57,815         57,815         65,865         29,250         -15,500         0         0         0         0         0         0         0         0         0         0         0         0         0         0         0         0         0         0         0 <td< td=""><td>COVINGTON, MICHAEL A</td><td>408,089</td><td>0</td><td>1,256,789</td><td>-1,009,599</td><td>0</td></td<>	COVINGTON, MICHAEL A	408,089	0	1,256,789	-1,009,599	0
COY, ANTON E         0         1,400         0         0           COYLE, CYNTHIA G         761,539         9,300         0         500,001         0           CRAIGE, BETTY JEAN         7,000         14,286         60,730         0         14,286           CRAMER, STEPHEN E         692,581         1,568,351         1,263,000         1,835,739         1,856,732           CRASK, MELVIN R         0         140,000         24,951         0         0           CRAWLEY, CONSTANCE C         0         0         0         14,000         0           CRESS, MARIE ELAINE         15,000         0         10,7937         45,000         0           CRIM, JOE W         0         0         0         0         0           CROW, SUSAN R         57,815         57,815         65,865         29,250         -15,500           CROWELL, WAYNE A         12,320         9,800         6,010         8,226         8,354           CROWLEY, JOHN         90,000         94,298         90,000         95,994         98,164           CRUPI, JAMES A         32,000         0         0         0         0           CRYSTAL, JONATHON D         231,000         212,380         1	COWIE, GAIL M	0	2,040	0	0	0
COYLE, CYNTHIA G         761,539         9,300         0         500,001         0           CRAIGE, BETTY JEAN         7,000         14,286         60,730         0         14,286           CRAMER, STEPHEN E         692,581         1,568,351         1,263,000         1,835,739         1,856,732           CRASK, MELVIN R         0         140,000         24,951         0         0           CRAWLEY, CONSTANCE C         0         0         0         14,000         0           CRESS, MARIE ELAINE         15,000         0         0         0         0           CRIM, JOE W         0         0         0         0         0           CROW, SUSAN R         57,815         57,815         65,865         29,250         -15,500           CROWELL-DAVIS, SHARON L         0         0         4,284         -91         0           CROWELL, WAYNE A         12,320         9,800         6,010         8,226         8,354           CROWLEY, JOHN         90,000         94,298         90,000         95,994         98,164           CRUPI, JAMES A         32,000         0         0         0         0           CRYSTAL, JONATHON D         231,000         212,3	COX III, JAMES F	44,345	24,183	52,199	9,133	15,564
CRAIGE, BETTY JEAN         7,000         14,286         60,730         0         14,286           CRAMER, STEPHEN E         692,581         1,568,351         1,263,000         1,835,739         1,856,732           CRASK, MELVIN R         0         140,000         24,951         0         0           CRAWLEY, CONSTANCE C         0         0         0         14,000         0           CRESS, MARIE ELAINE         15,000         0         107,937         45,000         0           CRIM, JOE W         0         0         0         0         0         0           CROW, SUSAN R         57,815         57,815         65,865         29,250         -15,500           CROWELL-DAVIS, SHARON L         0         0         4,284         -91         0           CROWELL, WAYNE A         12,320         9,800         6,010         8,226         8,354           CROWLEY, JOHN         90,000         94,298         90,000         95,994         98,164           CRUPI, JAMES A         32,000         0         0         0         0           CRYSTAL, JONATHON D         231,000         212,380         176,180         0         0           CSINOS, ALEXANDER S	COY, ANTON E	0	0	1,400	0	0
CRAMER, STEPHEN E         692,581         1,568,351         1,263,000         1,835,739         1,856,732           CRASK, MELVIN R         0         140,000         24,951         0         0           CRAWLEY, CONSTANCE C         0         0         0         14,000         0           CRESS, MARIE ELAINE         15,000         0         107,937         45,000         0           CRIM, JOE W         0         0         0         0         0           CROW, SUSAN R         57,815         57,815         65,865         29,250         -15,500           CROWELL-DAVIS, SHARON L         0         0         4,284         -91         0           CROWELL, WAYNE A         12,320         9,800         6,010         8,226         8,354           CROWLEY, JOHN         90,000         94,298         90,000         95,994         98,164           CRUPI, JAMES A         32,000         0         0         0         0           CRYSTAL, JONATHON D         231,000         212,380         176,180         0         0           CSINOS, ALEXANDER S         119,760         779,883         178,443         136,040         440,648           CULB REATH, ALBERT K         8	COYLE, CYNTHIA G	761,539	9,300	0	500,001	0
CRASK, MELVIN R         0         140,000         24,951         0         0           CRAWLEY, CONSTANCE C         0         0         0         14,000         0           CRESS, MARIE ELAINE         15,000         0         107,937         45,000         0           CRIM, JOE W         0         0         0         0         0         0           CROW, SUSAN R         57,815         57,815         65,865         29,250         -15,500           CROWELL-DAVIS, SHARON L         0         0         4,284         -91         0           CROWELL, WAYNE A         12,320         9,800         6,010         8,226         8,354           CROWLEY, JOHN         90,000         94,298         90,000         95,994         98,164           CRUPI, JAMES A         32,000         0         0         0         0           CRYSTAL, JONATHON D         231,000         212,380         176,180         0         0           CSINOS, ALEXANDER S         119,760         779,883         178,443         136,040         440,648           CULB, BRENDA J         142,117         1,100         125,681         0         13,992           CULBREATH, ALBERT K         85,	CRAIGE, BETTY JEAN	7,000	14,286	60,730	0	14,286
CRAWLEY, CONSTANCE C         0         0         14,000         0           CRESS, MARIE ELAINE         15,000         0         107,937         45,000         0           CRIM, JOE W         0         0         0         0         0         0           CROW, SUSAN R         57,815         57,815         65,865         29,250         -15,500           CROWELL-DAVIS, SHARON L         0         0         4,284         -91         0           CROWELL, WAYNE A         12,320         9,800         6,010         8,226         8,354           CROWLEY, JOHN         90,000         94,298         90,000         95,994         98,164           CRUPI, JAMES A         32,000         0         0         0         0           CRYSTAL, JONATHON D         231,000         212,380         176,180         0         0           CSINOS, ALEXANDER S         119,760         779,883         178,443         136,040         440,648           CUDE, BRENDA J         142,117         1,100         125,681         0         13,992           CULBREATH, ALBERT K         85,500         127,500         58,500         84,400         135,380           CULPEPPER, A. STANLEY	CRAMER, STEPHEN E	692,581	1,568,351	1,263,000	1,835,739	1,856,732
CRESS, MARIE ELAINE         15,000         0         107,937         45,000         0           CRIM, JOE W         0         0         0         0         0         0         0           CROW, SUSAN R         57,815         57,815         65,865         29,250         -15,500         -15,500         CROWELL-DAVIS, SHARON L         0         0         4,284         -91         0         0         CROWELL, WAYNE A         12,320         9,800         6,010         8,226         8,354         6,354         CROWLEY, JOHN         90,000         94,298         90,000         95,994         98,164         98,164         CRUPI, JAMES A         32,000         0         0         0         0         0         0         0         0         0         0         0         0         0         0         0         0         0         0         0         0         0         0         0         0         0         0         0         0         0         0         0         0         0         0         0         0         0         0         0         0         0         0         0         0         0         0         0         0         0         0<	CRASK, MELVIN R	0	140,000	24,951	0	0
CRIM, JOE W         0         0         0         0         0           CROW, SUSAN R         57,815         57,815         65,865         29,250         -15,500           CROWELL-DAVIS, SHARON L         0         0         4,284         -91         0           CROWELL, WAYNE A         12,320         9,800         6,010         8,226         8,354           CROWLEY, JOHN         90,000         94,298         90,000         95,994         98,164           CRUPI, JAMES A         32,000         0         0         0         0         0           CRYSTAL, JONATHON D         231,000         212,380         176,180         0         0         0           CSINOS, ALEXANDER S         119,760         779,883         178,443         136,040         440,648           CUDE, BRENDA J         142,117         1,100         125,681         0         135,992           CULBREATH, ALBERT K         85,500         127,500         58,500         84,400         135,380           CULPEPPER, A. STANLEY         0         0         3,000         0         0         0	CRAWLEY, CONSTANCE C	0	0	0	14,000	0
CROW, SUSAN R         57,815         57,815         65,865         29,250         -15,500           CROWELL-DAVIS, SHARON L         0         0         4,284         -91         0           CROWELL, WAYNE A         12,320         9,800         6,010         8,226         8,354           CROWLEY, JOHN         90,000         94,298         90,000         95,994         98,164           CRUPI, JAMES A         32,000         0         0         0         0         0           CRYSTAL, JONATHON D         231,000         212,380         176,180         0         0         0           CSINOS, ALEXANDER S         119,760         779,883         178,443         136,040         440,648           CUDE, BRENDA J         142,117         1,100         125,681         0         13,992           CULBREATH, ALBERT K         85,500         127,500         58,500         84,400         135,380           CULPEPPER, A. STANLEY         0         0         3,000         0         0	CRESS, MARIE ELAINE	15,000	0	107,937	45,000	0
CROWELL-DAVIS, SHARON L         0         0         4,284         -91         0           CROWELL, WAYNE A         12,320         9,800         6,010         8,226         8,354           CROWLEY, JOHN         90,000         94,298         90,000         95,994         98,164           CRUPI, JAMES A         32,000         0         0         0         0         0           CRYSTAL, JONATHON D         231,000         212,380         176,180         0         0           CSINOS, ALEXANDER S         119,760         779,883         178,443         136,040         440,648           CUDE, BRENDA J         142,117         1,100         125,681         0         13,992           CULBREATH, ALBERT K         85,500         127,500         58,500         84,400         135,380           CULPEPPER, A. STANLEY         0         0         3,000         0         0	CRIM, JOE W	0	0	0	0	0
CROWELL, WAYNE A         12,320         9,800         6,010         8,226         8,354           CROWLEY, JOHN         90,000         94,298         90,000         95,994         98,164           CRUPI, JAMES A         32,000         0         0         0         0         0           CRYSTAL, JONATHON D         231,000         212,380         176,180         0         0           CSINOS, ALEXANDER S         119,760         779,883         178,443         136,040         440,648           CUDE, BRENDA J         142,117         1,100         125,681         0         13,992           CULBREATH, ALBERT K         85,500         127,500         58,500         84,400         135,380           CULPEPPER, A. STANLEY         0         0         3,000         0         0	CROW, SUSAN R	57,815	57,815	65,865	29,250	-15,500
CROWLEY, JOHN         90,000         94,298         90,000         95,994         98,164           CRUPI, JAMES A         32,000         0         0         0         0         0           CRYSTAL, JONATHON D         231,000         212,380         176,180         0         0         0           CSINOS, ALEXANDER S         119,760         779,883         178,443         136,040         440,648           CUDE, BRENDA J         142,117         1,100         125,681         0         13,992           CULBREATH, ALBERT K         85,500         127,500         58,500         84,400         135,380           CULPEPPER, A. STANLEY         0         0         3,000         0         0	CROWELL-DAVIS, SHARON L	0	0	4,284	-91	0
CRUPI, JAMES A         32,000         0         0         0         0           CRYSTAL, JONATHON D         231,000         212,380         176,180         0         0           CSINOS, ALEXANDER S         119,760         779,883         178,443         136,040         440,648           CUDE, BRENDA J         142,117         1,100         125,681         0         13,992           CULBREATH, ALBERT K         85,500         127,500         58,500         84,400         135,380           CULPEPPER, A. STANLEY         0         0         3,000         0         0	CROWELL, WAYNE A	12,320	9,800	6,010	8,226	8,354
CRYSTAL, JONATHON D         231,000         212,380         176,180         0         0           CSINOS, ALEXANDER S         119,760         779,883         178,443         136,040         440,648           CUDE, BRENDA J         142,117         1,100         125,681         0         13,992           CULBREATH, ALBERT K         85,500         127,500         58,500         84,400         135,380           CULPEPPER, A. STANLEY         0         0         3,000         0         0	CROWLEY, JOHN	90,000	94,298	90,000	95,994	98,164
CSINOS, ALEXANDER S       119,760       779,883       178,443       136,040       440,648         CUDE, BRENDA J       142,117       1,100       125,681       0       13,992         CULBREATH, ALBERT K       85,500       127,500       58,500       84,400       135,380         CULPEPPER, A. STANLEY       0       0       3,000       0       0	CRUPI, JAMES A	32,000	0	0	0	0
CUDE, BRENDA J       142,117       1,100       125,681       0       13,992         CULBREATH, ALBERT K       85,500       127,500       58,500       84,400       135,380         CULPEPPER, A. STANLEY       0       0       3,000       0       0	CRYSTAL, JONATHON D	231,000	212,380	176,180	0	0
CUDE, BRENDA J       142,117       1,100       125,681       0       13,992         CULBREATH, ALBERT K       85,500       127,500       58,500       84,400       135,380         CULPEPPER, A. STANLEY       0       0       3,000       0       0					136,040	440,648
CULBREATH, ALBERT K       85,500       127,500       58,500       84,400       135,380         CULPEPPER, A. STANLEY       0       0       3,000       0       0						
CULPEPPER, A. STANLEY         0         0         3,000         0         0					84,400	
						_
	CULPEPPER, ALFRED STANLEY	31,000	94,940	704,605	154,000	834,310

PRIMARY INVESTIGATOR	FY 03 AMOUNT	FY 04 AMOUNT	FY 05 AMOUNT	FY 06 AMOUNT	FY 07 AMOUNT
CUMMINGS, BRIAN S	0	50,000	56,000	56,000	50,000
CUNFER, BARRY M	16,782	6,740	8,309	529	880
CUNNINGHAM, DANIS L	35,000	27,000	0	0	0
CUOMO, CHRIS JUNE	0	0	0	0	15,000
CURETON, KIRK J	0	0	118,117	20,465	64,958
CZARICK III, MICHAEL	9,630	0	0	0	3,000
CZARNOTA, MARK ANDREW	11,000	13,000	8,381	85,380	15,000
D ANGELO, GINO JUDE	0	0	0	0	298,854
DADDONA, MARK F	0	700	0	0	0
DAHL, MARGARET WAGNER	0	275,000	0	0	0
DAILEY JR, HARRY A	10,163,569	393,798	50,000	321,584	314,146
DAILEY, SHIRLEY ILENE	0	0	507,557	0	0
DALE, NICHOLAS M	12,000	0	0	0	0
DALLAS, CHAM E	642,842	1,487,326	209,917	115,000	1,064,000
DALLMEYER, DORINDA G	0	0	5,000	0	0
DALTON, STEPHEN	200,000	170,000	130,000	484,275	634,312
DAMIAN, RAYMOND T	22,879	0	0	0	0
DANIELS, JAMES A	0	0	0	26,000	0
DANIELS, RICHARD F	208,000	282,357	0	181,062	17,938
DANIELS, RICHARD LEO	140,000	0	0	0	0
DARVILL, ALAN	1,059,275	267,390	1,668,570	823,716	814,782
DAS, KESHAV C	40,000	31,190	0	0	56,950
DATTA, GAURI SANKAR	83,884	99,031	68,199	0	0
DATTA, SOMNATH	33,672	37,866	46,946	0	0
DATTILO, JOHN P	14,221	47,300	-10,000	0	0
DAUGHERTY, PATRICIA W	0	0	714	4,502	35,000
DAVEY, ADAM	61,170	139,045	-66,240	0	0
DAVEY, MAUREEN SEMANS	0	26,767	0	0	0
DAVIDSON, WILLIAM R	282,360	0	0	0	0
DAVIES, EDWARD TIMOTHY	0	30,000	0	0	0
DAVIS, ADAM J	0	0	74,875	0	17,193
DAVIS, K ROSCOE	0	0	0	0	0
DAVIS, MARSHA A	0	0	0	0	37,855
DAVIS, RICHARD FREDERICK	16,750	6,000	10,000	0	0
DAWE, R KELLY	510,000	540,000	1,238,351	2,169,499	166,897
DAY, JAMES LADON	159,120	45,330	34,410	33,080	45,841
DE HASETH, JAMES A	0	0	34,000	68,000	0
DE ROODE, JACOBUS	0	0	0	0	25,684
DEAN, JEFFREY F D	635,684	894,827	545,621	235,845	121,021
DECHICCHIS, ALBERT R	0	0	36,266	37,301	34,950
DEEHR, CYNTHIA	6,666	6,667	0	0	0
DEISSLER, CHRISTA HARRELSON	0	0	25,000	0	0
DEJOY, DAVID M	0	-8	269,875	388,868	357,850
DELAPLANE, KEITH S	0	105,617	118,094	68,200	7,029
DEMPSEY, LAWRENCE STEVEN	95,343	130,190	25,000	62,412	0
DENNIS, WILLIAM MICHAEL	138,804	107,500	389,325	58,332	188,209
DENNY, TIMOTHY P	120,000	120,000	120,000	0	142,300
DEOM, CARL M	20,034	5,784	2,500	6,138	6,250
DERVARTANIAN, DANIEL V	6,172	2,397	1,040	4,049	2,482
DEVOS, KATRIEN MARTHA	95,366	94,247	55,500	134,129	1,057,653
DI IORIO, DANIELA	0	20,000	233,357	81,774	87,954
DIAZ PEREZ, JUAN CARLOS	0	145,582	0	0	-4,367
DIAZ-PEREZ, JUAN C	9,000	0	0	6,000	18,549

DICKENS, ERNEST DAVID         0         15,000         5,000         38,700         77           DICKERSON JR, HARRY W         320,000         33,950         48,896         277,900         2           DIETRICH-HENSEL, URSULA         0         0         0         3,000           DIPIRO, JOSEPH T         70,875         71,679         30,482         -7,372           DIRR, MICHAEL A         72,835         57,911         58,420         80,423         8           DISHMAN, RODNEY K         147,801         65,015         495,001         492,565         46           DIXON, ROBERT T         149,686         0         0         0         0         0         0         0           DOLLAR, PATRICE G         20,000         2,500         0         0         0         0         0         0         0         0         0         0         0         0         0         0         0         0         0         0         0         0         0         0         0         0         0         0         0         0         0         0         0         0         0         0         0         0         0         0         0         0 <td< th=""><th></th><th>FY 03</th><th>FY 04</th><th>FY 05</th><th>FY 06</th><th>FY 07</th></td<>		FY 03	FY 04	FY 05	FY 06	FY 07
DICKERSON JR, HARRY W   320,000   33,950   48,896   277,900   20   DIETRICH-HENSEL, URSULA   0 0 0 0 0 3,000   10   10   10   10   10   10   10	PRIMARY INVESTIGATOR	AMOUNT	AMOUNT	AMOUNT	AMOUNT	AMOUNT
DICKERSON JR, HARRY W   320,000   33,950   48,896   277,900   20   DIETRICH-HENSEL, URSULA   0 0 0 0 3,000   10   10   10   10   10   10   10	DICKENS. ERNEST DAVID	0	15,000	5,000	38.700	72,000
DIETRICH-HENSEL, URSULA   0   0   0   3,000   DIPIRO, JOSEPHT   70,870   71,679   30,482   -7,372   72,572   72,575   75,971   58,420   80,423   8   80,423   8   8   80,423   8   8   8   8   8   8   8   8   8						25,000
DIPIRO, JOSEPH T						0
DIRR, MICHAEL A   72,835   57,911   58,420   80,423   80   147,801   65,015   495,001   492,565   46   147,801   65,015   495,001   492,565   46   147,801   65,015   495,001   492,565   46   147,801   65,015   495,001   492,565   46   147,801   65,015   495,001   492,565   46   147,801   65,015   495,001   492,565   46   147,801   65,015   495,005   43   147,801   65,000   0   0   0   0   0   0   0   0   0						0
DISHMAN, RODNEY K						82,020
DIXON, ROBERT T						463,783
DLUHY, RICHARD A   555,009   261,360   261,360   255,218   DOCAMPO, ROBERTO   0 0 0 33,800   450,065   43   DOCAMPO, ROBERTO   0 0 0 33,800   450,065   43   DOCAMPO, ROBERTO   0 0 0 33,800   450,065   43   DOCAMPO, ROBERTO   0 0 0 0 0 0 0   98   DORE, TIMOTHY   0 0 316,300   160,400   83,300   DORF, TIMOTHY   0 0 0 0 0 0 0 0 0 0   5   DOCE, TIMOTHY   0 0 0 0 0 0 0 0 0 0 0   5   DOCE, TIMOTHY   0 0 0 0 0 0 0 0 0 0 0   5   DOCE, TIMOTHY   0 0 0 0 0 0 0 0 0 0 0   5   DOCE, G KEITH   274,949   342,240   309,561   65,415   16   DOUGAN, SCOTT   0 0 0 0 0 0 0 0 0 0 0 0 0 0 0 0 0 0						0
DOCAMPO, ROBERTO         0         0         33,800         450,065         43           DOLLAR, PATRICE G         20,000         2,500         0         0         0           DONOVAN, LISA ALAYNE         145,058         117,277         243,578         0         98           DORE, TIMOTHY         0         316,300         160,400         83,300         160,400         83,300           DORFMAN, JEFFREY H         9,057         0         0         0         0         0         0         0         0         0         0         0         0         0         0         0         0         0         0         0         0         0         0         0         0         0         0         0         0         0         0         0         0         0         0         0         0         0         0         0         0         0         0         0         0         0         0         0         0         0         0         0         0         0         0         0         0         0         0         0         0         0         0         0         0         0         0         0         0						0
DOLLAR, PATRICE G         20,000         2,500         0         0           DONOVAN, LISA ALAYNE         145,058         117,277         243,578         0         98           DORE, TIMOTHY         0         316,300         160,400         83,300         1           DORFMAN, JEFFREY H         9,057         0         0         0         44,000           DOSHI, PRASHANT J         0         0         0         0         0         5           DOUGE, G KEITH         274,949         342,240         309,561         65,415         16           DOUGAN, SCOTT         0         0         0         0         0         0         70           DOUGAN, SCOTT T         70,000         65,000         60,000         60,000         60,000         60,000         60,000         60,000         60,000         60,000         60,000         60,000         60,000         60,000         60,000         60,000         60,000         60,000         60,000         60,000         60,000         60,000         60,000         60,000         60,000         60,000         60,000         60,000         60,000         60,000         60,000         60,000         60,000         60,000         60,000         <						438,328
DONOVAN, LISA ALAYNE         145,058         117,277         243,578         0         98           DORE, TIMOTHY         0         316,300         160,400         83,300         1           DORFMAN, JEFFREY H         9,057         0         0         0         0         0           DOSHI, PRASHANT J         0         0         0         0         0         0         0         0         0         0         0         0         0         0         0         0         0         0         0         0         0         0         0         0         0         0         0         0         0         0         0         0         0         0         0         0         0         0         0         0         0         0         0         0         0         0         0         0         0         0         0         0         0         0         0         0         0         0         0         0         0         0         0         0         0         0         0         0         0         0         0         0         0         0         0         0         0         0						0
DORE, TIMOTHY         0         316,300         160,400         83,300           DORFMAN, JEFFREY H         9,057         0         0         44,000           DOSHI, PRASHANT J         0         0         0         0         5           DOUCE, G KEITH         274,949         342,240         309,561         65,415         16           DOUGAN, SCOTT         70,000         65,000         60,000         60,000         60,000           DOUGHERTY, KEITH L         0         0         0         0         3,000           DOYLE, J GRIFFIN         94,231         0         0         0         0           DOYLE, J GRIFFIN         94,231         0         0         0         0           DOYLE, J GRIFFIN         94,231         0         0         0         0           DOZIER, WILLIAM A         18,950         0         0         0         0           DRAKE, JASON BYRON         38,734         0         0         0         15           DUCKETT, SUSAN K         335,935         0         168,942         0         -11           DUCKETT, SUSAN K         335,935         0         168,942         0         -11           DUNC						988,232
DORFMAN, JEFFREY H         9,057         0         0         44,000           DOSHI, PRASHANT J         0         0         0         0         5           DOUCE, G KEITH         274,949         342,240         309,561         65,415         16           DOUGAN, SCOTT         0         0         0         0         0         70           DOUGAN, SCOTT T         70,000         65,000         60,000         60,000         60,000         60,000           DOWB, JOHN F         0         0         0         3,000         0         0         0           DOYLE, JI GRIFFIN         94,231         0         0         0         0         0         0           DOYLE, MICHAEL PATRICK         601,464         1,512,924         1,627,343         475,679         84           DOZIER, WILLIAM A         18,950         0         0         0         0         0         0         0         0         16         9         20         0         0         0         0         19         9         145,679         84         22         2         0         1         9         0         0         0         0         0         0         0<					83,300	0
DOSHI, PRASHANT J         0         0         0         0         5           DOUCE, G KEITH         274,949         342,240         309,561         65,415         16           DOUGAN, SCOTT         0         0         0         0         0         70           DOUGAN, SCOTT T         70,000         65,000         60,000         60,000         60,000           DOUGHERTY, KEITH L         0         0         0         3,000         0           DOWD, JOHN F         0         0         0         0         0           DOYLE, J GRIFFIN         94,231         0         0         0         0           DOYLE, MICHAEL PATRICK         601,464         1,512,924         1,627,343         475,679         84           DOZIER, WILLIAM A         18,950         0         0         0         0         0         0         0         0         0         0         0         0         0         0         0         0         0         0         0         0         0         0         0         0         0         0         19         0         0         0         0         0         0         0         0         19						0
DOUCE, G KEITH         274,949         342,240         309,561         65,415         16           DOUGAN, SCOTT         0         0         0         0         0         70           DOUGAN, SCOTT T         70,000         65,000         60,000         60,000         60,000           DOUGHERTY, KEITH L         0         0         0         71,453         3         0           DOWD, JOHN F         0         0         0         0         3,000         0         0           DOYLE, J GRIFFIN         94,231         0         0         0         0         0         0           DOZIER, MICHAEL PATRICK         601,464         1,512,924         1,627,343         475,679         84           DOZIER, MILLIAM A         18,950         0         0         0         0         0         0           DEAKE, JASON BYRON         38,734         0         0         0         0         0         15           DUCHARME, LORI         0         0         0         0         0         0         15           DUCKETT, SUSAN K         335,935         0         168,942         0         -11         0         0         0         0						53,864
DOUGAN, SCOTT         0         0         0         0         70           DOUGAN, SCOTT T         70,000         65,000         60,000         60,000         60,000           DOWD, JOHN F         0         0         0         3,000           DOYLE, J GRIFFIN         94,231         0         0         0         0           DOYLE, MICHAEL PATRICK         601,464         1,512,924         1,627,343         475,679         84           DOZIER, WILLIAM A         18,950         0         0         0         0         0           DRAKE, JASON BYRON         38,734         0         0         0         0         0         0         0         0         0         0         0         0         0         0         0         0         0         0         0         0         0         0         0         0         0         0         0         0         0         0         0         0         0         0         115         0         0         0         0         0         0         0         0         0         0         0         115         0         0         0         0         115         0				309,561		162,680
DOUGAN, SCOTT T         70,000         65,000         60,000         60,000           DOUGHERTY, KEITH L         0         0         71,453         0           DOWD, JOHN F         0         0         0         3,000           DOYLE, JGRIFFIN         94,231         0         0         0           DOYLE, MICHAEL PATRICK         601,464         1,512,924         1,627,343         475,679         84           DOZIER, WILLIAM A         18,950         0         0         0         0         0         0           DRAKE, JASON BYRON         38,734         0         0         0         0         0         0         0         0         0         0         0         0         0         0         0         0         0         0         0         0         0         0         0         0         0         0         0         0         0         0         0         0         0         0         0         0         0         0         0         0         0         0         0         0         0         0         0         0         0         0         0         0         0         0         0         <				*		707,000
DOUGHERTY, KEITH L         0         0         71,453         0           DOWD, JOHN F         0         0         0         3,000           DOYLE, J GRIFFIN         94,231         0         0         0           DOYLE, MICHAEL PATRICK         601,464         1,512,924         1,627,343         475,679         84           DOZIER, WILLIAM A         18,950         0         0         0         0         0           DRAKE, JASON BYRON         38,734         0         0         0         0         0         15           DUCHARME, LORI         0         0         0         0         0         0         15           DUCKETT, SUSAN K         335,935         0         168,942         0         -11           DUDLEY, GARY A         187,747         316,589         397,511         73,351         73,351           DUNCAN, JAMES ROBERT         1,537         0         0         0         0         0           DUNCAN, PAUL DAVID         0         0         5,000         0         0         0         0         0         0         0         0         0         0         0         0         0         0         0						0
DOWD, JOHN F         0         0         3,000           DOYLE, J GRIFFIN         94,231         0         0         0           DOYLE, MICHAEL PATRICK         601,464         1,512,924         1,627,343         475,679         84           DOZIER, WILLIAM A         18,950         0         0         0         0         0           DRAKE, JASON BYRON         38,734         0         0         0         0         0         15           DUCHAEM, LORI         0         0         0         0         0         0         15           DUCKETT, SUSAN K         335,935         0         168,942         0         -11           DUNCAN, JAMES ROBERT         1,537         0         0         0         0           DUNCAN, MICHAEL A         504,412         361,560         383,392         459,982         42           DUNCAN, PAUL DAVID         0         0         0         0         0         0           DUNCAN, RONNY R         10,305         0         0         0         0         0           DURNING, ARTHUR N         0         0         38,599         21,398         4           DURNING, DAN W         0         89,						0
DOYLE, J GRIFFIN         94,231         0         0         0           DOYLE, MICHAEL PATRICK         601,464         1,512,924         1,627,343         475,679         84           DOZIER, WILLIAM A         18,950         0         0         0         0         0         0           DRAKE, JASON BYRON         38,734         0         0         0         0         0         0         19           DUCHARME, LORI         0         0         0         21,482         310,048         22           DUCKETT, SUSAN K         335,935         0         168,942         0         -11           DUDLEY, GARY A         187,747         316,589         397,511         73,351         -10           DUNCAN, JAMES ROBERT         1,537         0         0         0         0         0           DUNCAN, MICHAEL A         504,412         361,560         383,392         459,982         42           DUNCAN, RONNY R         10,305         0         0         0         0         0           DUNN, ANNE         0         10,000         0         385,599         21,398         4           DURSHII, LEON S         10,000         0         385,599					3,000	0
DOYLE, MICHAEL PATRICK         601,464         1,512,924         1,627,343         475,679         84           DOZIER, WILLIAM A         18,950         0         0         0         0         0         0         0         0         0         0         0         0         0         0         0         0         0         0         0         0         0         15         0         0         0         0         15         0         0         0         0         0         15         0         0         0         0         0         0         0         0         0         0         0         0         0         0         0         0         0         0         0         0         0         0         0         0         0         0         0         0         0         0         0         0         0         0         0         0         0         0         0         0         0         0         0         0         0         0         0         0         0         0         0         0         0         0         0         0         0         0         0         0         0		94,231				0
DOZIER, WILLIAM A         18,950         0         0         0           DRAKE, JASON BYRON         38,734         0         0         0           DRAKE, JOHN M         0         0         0         0         19           DUCHARME, LORI         0         0         21,482         310,048         22           DUCKETT, SUSAN K         335,935         0         168,942         0         -11           DUDLEY, GARY A         187,747         316,589         397,511         73,351         73,351           DUNCAN, JAMES ROBERT         1,537         0         0         0         0         0           DUNCAN, MICHAEL A         504,412         361,560         383,392         459,982         42           DUNCAN, PAUL DAVID         0         0         5,000         0         0           DUNCAN, RONNY R         10,305         0         0         0         0           DUNN, ANNE         0         10,000         0         0         0         0         0           DURNING, ARTHUR N         0         0         385,599         21,398         44           DURNING, DAN W         0         89,996         0         21,443     <			1,512,924	1,627,343	475,679	843,625
DRAKE, JASON BYRON         38,734         0         0         0           DRAKE, JOHN M         0         0         0         0         19           DUCHARME, LORI         0         0         21,482         310,048         22           DUCKETT, SUSAN K         335,935         0         168,942         0         -11           DUDLEY, GARY A         187,747         316,589         397,511         73,351         73,351           DUNCAN, JAMES ROBERT         1,537         0         0         0         0         0           DUNCAN, MICHAEL A         504,412         361,560         383,392         459,982         42           DUNCAN, PAUL DAVID         0         0         5,000         0         0           DUNCAN, RONNY R         10,305         0         0         0         0           DUNNING, ARTHUR N         0         0         38,599         21,398         4           DURS III, LEON S         10,000         0         5,000         0           DURNING, DAN W         0         89,996         0         21,443           DUTCHER, JAMES D         22,000         42,630         26,500         24,500         3						0
DRAKE, JOHN M         0         0         0         0         19           DUCHARME, LORI         0         0         21,482         310,048         22           DUCKETT, SUSAN K         335,935         0         168,942         0         -11           DUDLEY, GARY A         187,747         316,589         397,511         73,351         73,351         73,351         73,351         73,351         73,351         73,351         73,351         73,351         73,351         73,351         73,351         73,351         73,351         73,351         73,351         73,351         73,351         73,351         73,351         73,351         73,351         73,351         73,351         73,351         73,351         73,351         73,351         73,351         73,351         73,351         73,351         73,351         73,351         73,351         73,351         73,351         73,351         73,351         73,351         73,351         73,351         73,351         73,351         73,351         73,351         73,351         73,351         73,351         73,351         73,351         73,351         73,351         73,351         73,351         73,351         73,351         73,351         73,351         73,351         73,351 <td></td> <td></td> <td>0</td> <td>0</td> <td></td> <td>0</td>			0	0		0
DUCHARME, LORI         0         0         21,482         310,048         22           DUCKETT, SUSAN K         335,935         0         168,942         0         -11           DUDLEY, GARY A         187,747         316,589         397,511         73,351         1           DUNCAN, JAMES ROBERT         1,537         0         0         0         0           DUNCAN, MICHAEL A         504,412         361,560         383,392         459,982         42           DUNCAN, PAUL DAVID         0         0         5,000         0         0           DUNCAN, RONNY R         10,305         0         0         0         0           DUNNING, ARTHUR N         0         0         385,599         21,398         4           DURE III, LEON S         10,000         0         5,000         0           DURNING, DAN W         0         89,996         0         21,443           DUSANSKY, RICHARD         37,804         37,804         35,458         36,289         3           DYER, THOMAS G         0         0         0         0         0           EARL, HUGH JAMES         26,500         0         0         0         0				0		190,696
DUCKETT, SUSAN K         335,935         0         168,942         0         -11           DUDLEY, GARY A         187,747         316,589         397,511         73,351         73,351           DUNCAN, JAMES ROBERT         1,537         0         0         0         0           DUNCAN, MICHAEL A         504,412         361,560         383,392         459,982         42           DUNCAN, PAUL DAVID         0         0         5,000         0         0           DUNCAN, RONNY R         10,305         0         0         0         0           DUNN, ANNE         0         10,000         0         0         0         0           DUNNING, ARTHUR N         0         0         385,599         21,398         4           DURE III, LEON S         10,000         0         5,000         0         0           DURNING, DAN W         0         89,996         0         21,443         0           DUTCHER, JAMES D         37,804         37,804         35,458         36,289         3           DYER, THOMAS G         0         0         35         0         1           EASON, MARCUS A         216,456         139,488         28,242		0	0	21,482	310,048	226,479
DUDLEY, GARY A         187,747         316,589         397,511         73,351           DUNCAN, JAMES ROBERT         1,537         0         0         0           DUNCAN, MICHAEL A         504,412         361,560         383,392         459,982         42           DUNCAN, PAUL DAVID         0         0         5,000         0         0           DUNCAN, RONNY R         10,305         0         0         0         0           DUNN, ANNE         0         10,000         0         0         0         0           DUNNING, ARTHUR N         0         0         38,599         21,398         4         4           DUR E III, LEON S         10,000         0         5,000         0         0         0         0         0         0         0         0         0         0         0         0         0         0         0         0         0         0         0         0         0         0         0         0         0         0         0         0         0         0         0         0         0         0         0         0         0         0         0         0         0         0         0		335,935	0			-113,031
DUNCAN, JAMES ROBERT         1,537         0         0         0           DUNCAN, MICHAEL A         504,412         361,560         383,392         459,982         42           DUNCAN, PAUL DAVID         0         0         5,000         0         0           DUNCAN, RONNY R         10,305         0         0         0         0           DUNN, ANNE         0         10,000         0         0         0         0           DUNNING, ARTHUR N         0         0         38,599         21,398         4         4         4           DURE III, LEON S         10,000         0         5,000         0         0         0         0         0         0         0         0         0         0         0         0         0         0         0         0         0         0         0         0         0         0         0         0         0         0         0         0         0         0         0         0         0         0         0         0         0         0         0         0         0         0         0         0         0         0         0         0         0         0		187,747	316,589		73,351	0
DUNCAN, PAUL DAVID         0         0         5,000         0           DUNCAN, RONNY R         10,305         0         0         0           DUNN, ANNE         0         10,000         0         0           DUNNING, ARTHUR N         0         0         38,599         21,398         4           DURE III, LEON S         10,000         0         5,000         0         0           DURNING, DAN W         0         89,996         0         21,443         0           DUSANSKY, RICHARD         37,804         37,804         35,458         36,289         3           DUTCHER, JAMES D         22,000         42,630         26,500         24,500         3           DYER, THOMAS G         0         0         0         0         0           EARL, HUGH JAMES         26,500         0         0         0         0           EASON, MARCUS A         216,456         139,488         28,242         7,814         3           EATON, THOMAS A         0         0         0         0         0         1,02           ECKE, MARGOT         0         0         0         0         0         0         0	DUNCAN, JAMES ROBERT	1,537	0	0	0	0
DUNCAN, RONNY R         10,305         0         0         0           DUNN, ANNE         0         10,000         0         0           DUNNING, ARTHUR N         0         0         38,599         21,398         4           DURE III, LEON S         10,000         0         5,000         0         0           DURNING, DAN W         0         89,996         0         21,443         0           DUSANSKY, RICHARD         37,804         37,804         35,458         36,289         3           DUTCHER, JAMES D         22,000         42,630         26,500         24,500         3           DYER, THOMAS G         0         0         0         0         0           EARL, HUGH JAMES         26,500         0         0         0         0           EASON, MARCUS A         216,456         139,488         28,242         7,814         3           EATON, THOMAS A         0         0         0         0         0         1,02           ECKE, MARGOT         0         0         0         0         0         0         1,02	DUNCAN, MICHAEL A	504,412	361,560	383,392	459,982	423,804
DUNN, ANNE         0         10,000         0         0           DUNNING, ARTHUR N         0         0         38,599         21,398         4           DURE III, LEON S         10,000         0         5,000         0           DURNING, DAN W         0         89,996         0         21,443           DUSANSKY, RICHARD         37,804         37,804         35,458         36,289         3           DUTCHER, JAMES D         22,000         42,630         26,500         24,500         3           DYER, THOMAS G         0         0         35         0         1           EARL, HUGH JAMES         26,500         0         0         0         0           EASON, MARCUS A         216,456         139,488         28,242         7,814         3           EBY, LILLIAN T         0         0         0         0         1,02           ECKE, MARGOT         0         0         0         0         0         1	DUNCAN, PAUL DAVID	0	0	5,000	0	2,000
DUNNING, ARTHUR N         0         0         38,599         21,398         4           DURE III, LEON S         10,000         0         5,000         0           DURNING, DAN W         0         89,996         0         21,443           DUSANSKY, RICHARD         37,804         37,804         35,458         36,289         3           DUTCHER, JAMES D         22,000         42,630         26,500         24,500         3           DYER, THOMAS G         0         0         35         0         1           EARL, HUGH JAMES         26,500         0         0         0         0           EASON, MARCUS A         216,456         139,488         28,242         7,814         3           EBY, LILLIAN T         0         0         0         0         1,02           ECKE, MARGOT         0         0         0         0         0         1	DUNCAN, RONNY R	10,305	0	0	0	0
DURE III, LEON S         10,000         0         5,000         0           DURNING, DAN W         0         89,996         0         21,443           DUSANSKY, RICHARD         37,804         37,804         35,458         36,289         3           DUTCHER, JAMES D         22,000         42,630         26,500         24,500         3           DYER, THOMAS G         0         0         35         0         1           EARL, HUGH JAMES         26,500         0         0         0         0           EASON, MARCUS A         216,456         139,488         28,242         7,814         3           EATON, THOMAS A         0         0         0         0         225,418           EBY, LILLIAN T         0         0         0         0         1,02           ECKE, MARGOT         0         0         0         0         0	DUNN, ANNE	0	10,000	0	0	0
DURNING, DAN W         0         89,996         0         21,443           DUSANSKY, RICHARD         37,804         37,804         35,458         36,289         3           DUTCHER, JAMES D         22,000         42,630         26,500         24,500         3           DYER, THOMAS G         0         0         0         35         0         1           EARL, HUGH JAMES         26,500         0         0         0         0         0           EASON, MARCUS A         216,456         139,488         28,242         7,814         3           EATON, THOMAS A         0         0         0         0         225,418           EBY, LILLIAN T         0         0         0         0         1,02           ECKE, MARGOT         0         0         0         0         0         1	DUNNING, ARTHUR N	0	0	38,599	21,398	47,231
DUSANSKY, RICHARD       37,804       37,804       35,458       36,289       3         DUTCHER, JAMES D       22,000       42,630       26,500       24,500       3         DYER, THOMAS G       0       0       0       35       0       1         EARL, HUGH JAMES       26,500       0       0       0       0         EASON, MARCUS A       216,456       139,488       28,242       7,814       3         EATON, THOMAS A       0       0       0       0       1,02         EBY, LILLIAN T       0       0       0       0       1,02         ECKE, MARGOT       0       0       0       0       0	DURE III, LEON S	10,000	0	5,000	0	5,000
DUTCHER, JAMES D         22,000         42,630         26,500         24,500         3           DYER, THOMAS G         0         0         0         35         0         1           EARL, HUGH JAMES         26,500         0         0         0         0         0           EASON, MARCUS A         216,456         139,488         28,242         7,814         3           EATON, THOMAS A         0         0         0         225,418           EBY, LILLIAN T         0         0         0         0         1,02           ECKE, MARGOT         0         0         0         0         1         1			89,996		21,443	0
DYER, THOMAS G         0         0         35         0         1           EARL, HUGH JAMES         26,500         0         0         0         0           EASON, MARCUS A         216,456         139,488         28,242         7,814         3           EATON, THOMAS A         0         0         0         225,418           EBY, LILLIAN T         0         0         0         0         1,02           ECKE, MARGOT         0         0         0         0         1		37,804	37,804	35,458	36,289	33,676
EARL, HUGH JAMES       26,500       0       0       0         EASON, MARCUS A       216,456       139,488       28,242       7,814       3         EATON, THOMAS A       0       0       0       225,418         EBY, LILLIAN T       0       0       0       0       1,02         ECKE, MARGOT       0       0       0       0       1	DUTCHER, JAMES D					39,800
EASON, MARCUS A       216,456       139,488       28,242       7,814       3         EATON, THOMAS A       0       0       0       225,418         EBY, LILLIAN T       0       0       0       0       0       1,02         ECKE, MARGOT       0       0       0       0       1			0			10,000
EATON, THOMAS A       0       0       0       225,418         EBY, LILLIAN T       0       0       0       0       0       1,02         ECKE, MARGOT       0       0       0       0       1	EARL, HUGH JAMES	26,500	0	0	0	0
EBY, LILLIAN T 0 0 0 1,02 ECKE, MARGOT 0 0 0 1		216,456	139,488	28,242	7,814	36,378
EBY, LILLIAN T 0 0 0 1,02 ECKE, MARGOT 0 0 0 1			0			0
ECKE, MARGOT 0 0 0 1		0	0	0		1,020,709
		0	0	0	0	17,500
EDELBROCK, CRAIG 0 0 0 1	EDELBROCK, CRAIG	0	0	0	0	17,453
EDWARDS JR, HARDY M 0 58,075 0 0		0	58,075	0	0	0
EDWARDS, GAYLEN L 72,400 0 0						0
EDWARDS, JAMES D 1,352 0 0 0						0
EDWARDS, JOHN C -26 0 0						0
						24,843
EHARDT, CAROLYN L 0 5,000 0 0						0
						763,224
						234,065
				154,800		65,000

PRIMARY INVESTIGATOR	FY 03 AMOUNT	FY 04 AMOUNT	FY 05 AMOUNT	FY 06 AMOUNT	FY 07 AMOUNT
I KIMAKI II WESIIGATOK	AMOUNT	AMOUNT	AMOUNT	AMOUNT	AMOUNT
EL-REMESSY, AZZA B	0	0	0	0	360,020
ELLETT, ALBERTA	635,386	583,265	712,015	872,107	1,070,127
ELLINGTON, C RONALD	76,800	81,600	20,563	47,567	48,000
ELY, LANE O	3,950	5,500	3,500	2,000	5,500
ENGHAUSER, REBECCA L	0	945	0	0	0
ERGUL, ADVIYE	157,261	285,009	99,475	419,920	281,728
ERICKSON, MARILYN C	0	0	0	0	31,583
ESPELIE, KARL E	0	0	0	0	3,500
FAGAN, SUSAN C	305,155	296,476	221,119	43,521	203,918
FAIRCHILD, BRIAN DAVID	0	0	23,550	119,116	51,561
FARMER, MARK A	-65,000	196,710	25,237	525	161,597
FECHHEIMER, MARCUS	0	0	9,412	170,200	166,201
FECHO, ROBERT ANTHONY	0	5,000	0	0	0
FELDMAN, MARYANN P	0	0	0	0	30,638
FELDMAN, STUART	30,220	0	0	0	0
FERGUSON, DUNCAN C	64,823	91,760	87,799	0	0
FERGUSON, NAOLA M	0	0	0	17,093	0
FERRARA, MICHAEL S	28,454	37,250	78,585	62,390	70,123
FERTIG, ANGELA R	0	0	0	0	501,943
FERTIG, CHAD D	0	0	0	5,000	213,000
FIELDS-SMITH, CHERYL A	0	0	0	40,000	0
FINCHAM, JACK	10,000	0	8,900	12,357	17,399
FIRESTONE, EVAN R	45,000	42,212	43,340	55,503	61,071
FIRTH, IAN J W	131,259	0	0	0	0
FISCHER, JOHN R	1,194,410	942,920	1,144,540	889,060	1,216,289
FISHER, JEFFREY W	0	0	0	0	2,618
FISHER, JEFFREY WILLIAM	452,191	634,677	1,115,755	112,997	260,960
FISK, AARON THOMAS	6,500	0	0	34,203	0
FITT, WILLIAM K	2,200	0	-93,284	151,714	8,000
FLANDERS, WILLIAM A	0	0	0	0	9,500
FLETCHER JR, THOMAS DAVID	250	2,800	600	0	0
FLETCHER, DANIEL L	28,175	0	0	15,565	0
FLETCHER, STANLEY M	503,976	190,000	122,000	150,000	288,923
FLORKOWSKI, WOJCIECH J	22,000	6,500	0	50,740	0
FONSAH, ESENDUGUE GREG	500	5,000	2,762	2,000	0
FONSECA, MARCO T	0	0	0	0	124,997
FORD, CATHERINE ELAINE	175,019	-611	0	0	0
FORE III, CECIL	0	0	0	105,944	0
FOREHAND, REX L	900,000	899,449	770,790	235,000	0
FORS, STUART W	59,939	83,731	246,700	337,791	359,635
FORSCHLER, BRIAN T	173,700	89,108	245,500	143,000	228,166
FOSTER, MARK R	462,825	120,120	193,707	145,057	143,249
FOUTZ, TIMOTHY LEE	3,600	0	0	750	0
FOWLER, LAURIE	281,934	0	0	0	0
FOWLER, LAURIE A	24,513	384,889	992,548	112,312	298,023
FRAGASZY, DOROTHY M	5,942	66,823	90,449	15,162	3,999
FRANCISCO JR, GEORGE E	270,000	0	375,937	0	0
FRANIC, DUSKA M	5,000	0	0	30,000	30,000
FRANK, JOSEPH F	372,102	86,558	0	220,000	89,335
FRANKLIN, CHRISTINE ANNETTE	40,000	2,863	0	0	0
FRANKLIN, JAMES LEE	0	0	401,652	264,423	258,209
FRAZIER, KENDALL S	14,967	0	0	0	0
FREEMAN, BYRON J	68,000	368,262	421,705	216,861	173,458

	FY 03	FY 04	FY 05	FY 06	FY 07
PRIMARY INVESTIGATOR	AMOUNT	AMOUNT	AMOUNT	AMOUNT	AMOUNT
FREEMAN, MELISSA	0	0	0	11,780	0
FREER, COBURN	49,048	74,710	72,156	65,500	53,624
FREIMUTH, VICKI S	0	69,300	76,561	1,273,925	1,515,552
FRENCH, WARREN A	29,518	24,958	0	0	0
FRICK, ANNE LINDSAY	8,000	5,721	12,121	40,356	54,440
FRIEDMAN, RICHARD ELLIOTT	0	0	0	0	10,391
FROETSCHEL, MARK A	6,000	16,276	9,000	0	62,600
FRUM, JENNIFER L	261,250	0	0	0	0
FU, ZHEN	293,400	572,824	0	6,000	0
FULLER, ALBERTA LORRAINE	0	0	1,931	0	146
FUTRIS, THEODORE G	0	0	0	0	49,445
GABRIEL, RUSSELL C	1,147,664	1,174,412	609,820	0	0
GAERTIG, JACEK	121,000	124,000	206,929	131,416	436,541
GAHLAUT, SEEMA	0	0	80,000	0	80,000
GAMMILL, CHARLES G	0	0	0	0	1,000
GANTT, TONIA AUSTIN	0	0	0	0	60,000
GARBER, MELVIN P	10,500	399,691	511,071	357,234	52,930
GARBIN, ALBENO	0	0	0	0	0
GARCIA, MARICARMEN	0	0	47,840	176,584	90,160
GARDNER, WAYNE A	172,733	246,950	167,345	155,704	154,000
GARFIELD, MICHELLE NICOLE	0	0	999,218	0	9,050
GARNER, JOSEPH C	3,500	3,000	36,933	31,734	40,655
GARRISON, ERVAN G	14,585	13,500	6,033	117,624	163,560
GASCHO, GARY J	42,500	50,000	0	0	0
GASKIN, JULIA WEBB	0	0	0	32,137	0
GAST, DAVID L	294,548	299,882	299,591	0	395,272
GATES, KEITH W	259,002	3,652,143	86,710	113,441	483,770
GATEWOOD, ROBERT D	10,550	8,500	0	16,123	1,763
GATTIE, DAVID K	26,150	0	0	0	0
GAUGHAN, MONICA MARIE	0	0	0	0	193,578
GELLER, DANIEL	0	0	0	0	35,000
GELLER, MICHAEL RAY	55,000	1,595,000	55,000	0	29,429
GENG, YAN	0	0	0	0	300,000
GESS, PETER L	0	300,000	0	0	0
GIANNASI, DAVID E	65,350	0	16,450	0	0
GIBBONS, J WHITFIELD	250,696	223,464	186,587	330,513	261,599
GIBSON, SHARON M	0	0	0	0	134,000
GILBERT, LINDA S	0	0	0	0	90,000
GIRAUDO, SILVIA Q	457,243	0	0	0	0
GITAITIS, RONALD D	11,000	1,500	7,000	30,500	37,500
GITTLEMAN, JOHN LIND	0	0	0	0	350,890
GLASER, BRIAN A	29,060	15,500	16,600	16,600	18,000
GLASS, ANNE P	0	0	0	0	94,753
GLENN, TRAVIS C	0	71,063	122,041	136,125	193,317
GLISSON, JOHN R	27,951	166,155	475,816	330,931	189,588
GLOVER III, CLAIBORNE VAN C	217,416	223,744	0	0	10,000
GODETTE, DIONNE	0	0	0	0	10,000
GODT, MARY JO WIERMAA	-5,781	202.000	10,000	0	0
GOLD, SCOTT E	0	293,000	10,000	401,000	0
GOLDSTEIN, SUSAN T	0	110.400	32,615	60,080	0
GOODELM JOHN W	0	110,400	15 000	110,400	212,486
GOODRUM, JOHN W	60.763	72.032	15,000	0 254 224	0
GOWATY, PATRICIA ADAIR	69,763	72,032	30,000	254,334	0

PRIMARY INVESTIGATOR	FY 03 AMOUNT	FY 04 AMOUNT	FY 05 AMOUNT	FY 06 AMOUNT	FY 07 AMOUNT
GRAGSON, THEODORE L	1,365,461	1,182,266	1,326,200	1,186,576	1,190,209
GRAHAM, MARGARET A	382,695	0	0	761.427	(
GRAHAM, P TOBY	10,000	10,000	10,000	761,427	(
GRAHAM, RICHARD MARTIN	10,000	10,000	10,000	10,000	(
GRAHAM, WILLIAM A	0	32,818	32,818	32,818	10.000
GRANT, LINDA M	0	0	0	65 205	10,000
GRANTHAM, TAREK C	280,000	407,000	451,500	65,205 352,424	68,255
GRASSO, MAUREEN GRATZEK, JOHN B	16,156	407,000	431,300	332,424	00,23.
GRAVES, WILLIAM M	18,280	9,086	100	5,280	(
GREEN, GARY TERENCE	0	53,500	75,000	73,373	168,256
GREENE, W. DALE	0	50,000	50,000	0	100,230
GREENMAN, JOHN F	0	0	10,800	20,500	(
GREENSPAN, PHILLIP	13,894	13,894	6,000	6,000	(
GREGORY, CHRISTOPHER	13,674	192	291	637	39:
GREY, TIMOTHY LANE	37,633	21,666	5,750	59,250	23,000
GRIDER, ARTHUR	0	0	0,750	18,306	23,000
GRIFFIN, GLORY P	0	0	0	0	10,000
GROSSMAN, GARY DAVID	117,502	41,000	-7,034	0	10,000
GROVER, RAJIV	39,724	39,944	50,763	37,363	57,812
GUILLEBEAU, LEE P	142,442	82,872	108,723	155,142	145,27
GUO, BAOZHU	0	72,000	41,000	0	143,27
GUSTAVSON, SANDRA G	1,373,676	1,086,385	822,636	1,011,050	218,475
HAHN, MICHAEL G	8,668	0	1,011,116	977,552	1,016,653
HAIRE, SUSAN B	0,000	115,632	0	0	1,010,05
HAJDUK, STEPHEN L	86,368	0	0	0	1,524,70
HALE, JEROLD L	0	3,607	0	0	4,85
HALL, DANIEL B	0	20,233	0	0	.,50
HALL, DAVID W	0	0	0	0	160,000
HALL, JOAN KELLY	0	99,204	0	0	100,000
HALL, MELVIN R	2,050	0	0	0	
HALLY, DAVID J	0	11,955	23,514	0	
HALPER, JAROSLAVA T	0	0	0	25,000	(
HALVERSON, CHARLES F	357,971	0	0	0	(
HAMDY, MOSTAFA K	0	-10,000	0	0	
HAMILTON, ROBERT D	163,900	12,500	703,264	758,640	83,133
HAMILTON, SHANE LEE	0	0	0	0	14,20
HAMMOND JR, BILLY R	95,118	272,650	2,100	0	135,380
HAMRICK III, JAMES L	308,175	214,055	114,868	15,737	55,000
IAMRITA, TAKOI K	296,783	0	481,839	90,071	, (
HANCOCK, DENNIS W	0	0	0	7,820	(
HANNA, WAYNE W	150,601	147,310	304,025	174,475	207,439
IANNAFIN, MICHAEL	0	323,176	237,099	221,968	330,344
IANULA, GAIL	0	0	0	0	4,739,628
IANULA, GAIL M	1,349,764	3,340,455	2,575,271	11,075	2,121,35
HAPPEK, UWE	30,000	416,289	206,760	75,000	170,000
HARDIN, IAN R	1,843	5,000	45,800	0	(
HARDING, JAMES L	3,959	0	0	0	(
HARGIS, JERRY L	20,681	0	0	0	(
HARGREAVES JR, LEON A	0	0	0	726,312	
HARGROVE, JAMES LEE	0	22,000	0	0	(
HARMON, BARRY G	1,487	2,411	3,701	3,610	953

PRIMARY INVESTIGATOR
HARRELL, SUSAN J         701         0         0         0         0           HARRIS JR, GLENDON H         2,000         193,500         194,000         230,600         340,000           HARRIS JR, THOMAS G         200,500         193,500         194,000         230,600         340,000           HARRISON, JUDY A         0         0         0         20,000         0           HARRISON, KERRY A         0         40,000         0         0         0           HARTISON, MARK A         575,726         0         92,921         0         0           HARTISON, MARK A         575,726         0         92,921         0         0           HARTIE, PETER G         0         183,107         149,959         158,63         0           HARTIE, DIANE K         45,000         30         36,000         130,000         131,300         92,000           HATTIELD, LARRY L         25,077         0         0         0         0         0         0           HATTIELD, LARRY L         25,077         0         0         0         0         0         0         0           HATTIELD, LARRY L         25,077         0         0         0         0
HARRELL, SUSAN J         701         0         0         0         0           HARRIS JR, GLENDON H         2,000         193,500         194,000         230,600         340,000           HARRIS JR, THOMAS G         200,500         193,500         194,000         230,600         340,000           HARRISON, JUDY A         0         0         0         20,000         0           HARRISON, KERRY A         0         40,000         0         0         0           HARTIE, PETER G         0         183,107         149,959         158,663         0           HARTEL, PETER G         0         183,107         149,959         158,663         0           HARTLE, DIANE K         45,000         0         130,000         131,300         92,000           HATTHELD, LARRY L         25,077         0         0         0         0           HATTHELD, LARRY L         25,077         0         0         0         0           HAYLENCOTE, JAN M         0         1,000         0         0         0         0           HAYLENCOTE, JAN M         0         1,000         0         0         0         0         0         0         0         0         <
HARRIS JR, GLENDON H         2,000         0         0         1,500           HARRIS JR, THOMAS G         200,500         193,500         194,000         230,600         340,000           HARRIS, RUTH B         56,904         598,593         618,532         511,717         496,878           HARRISON, JUDY A         0         90         0         0         0           HARRISON, MARK A         575,726         0         29,291         0         0           HARTIL, DIANE K         45,000         0         130,000         151,300         92,000           HATTLER, DIANE K         45,000         0         130,000         151,300         92,000           HATTHER, KATHRYN J         0         0         36,000         36,000         36,000         36,000         0         0         0           HATHCOTE, JAN M         0         1,000         0         0         0         0         0         0         0         0         0         0         0         0         0         0         0         0         0         0         0         0         0         0         0         0         0         0         0         0         0         0
HARRIS JR, THOMAS G         200,500         193,500         194,000         230,600         340,000           HARRIS, RUTH B         56,904         598,933         618,532         511,717         496,878           HARRISON, KERRY A         0         0         0         20,000         0           HARRISON, KERRY A         0         40,000         0         0         0           HARRISON, MARK A         575,726         0         92,921         0         0           HARTEL, PETER G         0         183,107         149,595         158,063         0           HARTEL, DIANE K         45,000         0         130,000         131,300         92,000           HATCHER, KATHRYN J         0         36,000         36,000         0         0         0           HATFIELD, LARRY L         25,077         0         0         0         53,751         HATCHER, KATHRYN J         0         0         0         0         53,751         HATCHER, KATHRYN J         0         0         0         0         0         0         0         0         0         0         0         0         0         0         0         0         0         0         0         0
HARRIS, RUTH B         56,904         598,593         618,532         511,717         496,878           HARRISON, JUDY A         0         0         0         20,000         0           HARRISON, KERRY A         0         40,000         0         0         0           HARRISON, MARK A         575,726         0         92,921         0         0           HARTEL, PETER G         0         183,107         149,959         158,603         0           HARTEL, DIANE         45,000         36,000         36,000         0         0           HATCHER, KATHRYN J         0         36,000         36,000         0         0           HATCHER, KATHRYN J         0         36,000         36,000         0         0         0           HATHCLD, LARRY L         25,077         0         0         0         0         0         0         0         0         0         0         0         0         0         0         0         0         0         0         0         0         0         0         0         0         0         0         0         0         0         0         0         0         0         0         0
HARRISON, JUDY A         0         40,000         0         20,000         0           HARRISON, KERRY A         0         40,000         0         0         0           HARRISON, MARK A         575,7266         0         92,921         0         0           HARTLE, DETREG         0         183,107         149,959         158,063         0           HARTLE, DIANE K         45,000         0         130,000         131,300         92,000           HATCHER, KATHRYN J         0         36,000         36,000         0         0         0           HATCHELD, LARRY L         25,077         0         0         0         0         0           HATHCOTE, JAN M         0         1,000         0         0         0         0           HAWKINS, BILLY J         0         0         0         0         0         0           HAWKINS, GARY L         0         0         0         99,915         226,837           HAY E, HARRY W         30,941         74,150         126,920         93,350         25,000           HENDRICK JR, RONALD L         0         24,700         50,000         33,442         70,558           HENDRICK JR, SONALD L
HARRISON, KERRY A         0         40,000         0         0           HARRISON, MARK A         575,726         0         92,921         0         0           HARTEL, PETER G         0         183,107         149,959         158,063         0           HARTLE, DIANE K         45,000         0         130,000         131,300         92,000           HATCHER, KATHRYN J         0         36,000         36,000         0         0         0           HATTELD, LARRY L         25,077         0         0         0         53,751           HAUSCHILDT, PETER HASCHE         14,755         1,000         0         0         0           HAWKINS, BILLY J         0         0         0         0         0           HAWKINS, GARY L         0         0         99,915         226,837           HAY, KENNETH E         264,540         189,045         447,773         0         0           HAYES, HARRY W         30,941         74,150         126,920         93,350         25,000           HEADDRICK JR, RONALD L         139,999         142,001         150,883         132,001         6,000           HENNDRIZ, RAGEL FATERK         0         24,700         50,00
HARTEL, PETER G         0         183,107         149,959         158,063         0           HARTLE, DIANE K         45,000         0         130,000         131,300         92,000           HATCHER, KATHRYN J         0         36,000         0         0         0           HATFIELD, LARRY L         25,077         0         0         0         0           HATHCOTE, JAN M         0         1,000         0         0         0           HAWKINS, BILLY J         0         0         0         0         0           HAWKINS, GARY L         0         0         0         99,915         226,837           HAY, KENNETH E         264,540         189,045         447,773         0         0           HAYES, HARRY W         30,941         74,150         126,920         93,350         25,000           HEALD, PAUL J         76,860         0         0         0         0         0           HENDRIK, PAUL F         139,999         142,001         150,883         132,001         6,000           HENNIER, RICHARD M         9,000         8,000         0         0         0           HENNIER, CAROLE K         0         0         8,873
HARTEL, PETER G         0         183,107         149,959         158,063         0           HARTLE, DIANE K         45,000         0         130,000         131,300         92,000           HATCHER, KATHRYN J         0         36,000         36,000         0         0         0           HATFIELD, LARRY L         25,077         0         0         0         0         0           HATHCOTE, JAN M         0         1,000         0         0         0         0           HAUSCHILDT, PETER HASCHE         14,755         0         0         0         0         0           HAWKINS, GIARY L         0         0         10,000         99,915         226,837           HAYKENNETH E         264,540         189,045         447,773         0         0           HAYES, HARRY W         30,941         74,150         126,920         93,350         25,000           HEALD, PAUL J         76,860         0         0         0         0         0           HENDRIK, PAUL F         139,999         142,001         150,883         132,001         6,000           HENNIER, RICHARD M         9,000         8,000         0         0         0
HATCHER, KATHRYN J         0         36,000         36,000         0         0           HATFIELD, LARRY L         25,077         0         0         0         0           HATHCOTE, JAN M         0         1,000         0         0         53,751           HAUSCHILDT, PETER HASCHE         14,755         0         0         0         0           HAWKINS, BILLY J         0         0         10,000         0         0           HAWKINS, GARY L         0         0         0         99,915         226,837           HAY, KENNETH E         264,540         189,045         447,773         0         0           HAYES, HARRY W         30,941         74,150         126,920         93,350         25,000           HEALD, PAUL J         76,860         0         0         0         0         0         0         0         0         0         0         0         0         0         0         0         0         0         0         0         0         0         0         0         0         0         0         0         0         0         0         0         0         0         0         0         0         0
HATFIELD, LARRY L         25,077         0         0         0         0           HATHCOTE, JAN M         0         1,000         0         0         53,751           HAUSCHILDT, PETER HASCHE         14,755         0         0         0         0           HAWKINS, BILLY J         0         0         0         0         0         0           HAWKINS, GARY L         0         0         0         99,915         226,837           HAY, KENNETH E         264,540         189,045         447,773         0         0           HAYES, HARRY W         30,941         74,150         126,920         93,350         25,000           HEALD, PAUL J         76,860         0         0         0         0         0           HENDRICK JR, RONALD L         0         24,700         50,000         33,442         70,558           HENDRIK, PAUL F         139,999         142,001         150,883         132,001         6,000           HENNIER, RICHARD M         9,000         8,000         0         0         0         1           HENNEL, PATRICK         0         0         1,250         0         0         0           HENSEL, PATRICK
HATHCOTE, JAN M         0         1,000         0         53,751           HAUSCHILDT, PETER HASCHE         14,755         0         0         0         0           HAWKINS, BILLY J         0         0         10,000         0         0           HAWKINS, GARY L         0         0         0         99,915         226,837           HAY, KENNETH E         264,540         189,045         447,773         0         0           HAYES, HARRY W         30,941         74,150         126,920         93,350         25,000           HEALD, PAUL J         76,860         0         0         0         0         0           HENDRICK JR, RONALD L         0         24,700         50,000         33,442         70,558           HENDRIX, PAUL F         139,999         142,001         150,883         132,001         6,000           HENNEY, CAROLE K         0         0         1,250         0         0           HENSEL, PATRICK         0         0         8,873         0         15,844           HENSLEY, S FRANCES         1,522,442         1,476,187         1,233,884         0         0           HEPINSTALL, JEFFREY A         0         0         0<
HATHCOTE, JAN M         0         1,000         0         53,751           HAUSCHILDT, PETER HASCHE         14,755         0         0         0         0           HAWKINS, BILLY J         0         0         10,000         0         0           HAWKINS, GARY L         0         0         0         99,915         226,837           HAY, KENNETH E         264,540         189,045         447,773         0         0           HAYES, HARRY W         30,941         74,150         126,920         93,350         25,000           HEALD, PAUL J         76,860         0         0         0         0         0           HENDRICK JR, RONALD L         0         24,700         50,000         33,442         70,558           HENDRIX, PAUL F         139,999         142,001         150,883         132,001         6,000           HENNEY, CAROLE K         0         0         1,250         0         0           HENSEL, PATRICK         0         0         8,873         0         15,844           HENSLEY, S FRANCES         1,522,442         1,476,187         1,233,884         0         0           HEPINSTALL, JEFFREY A         0         0         0<
HAWKINS, BILLY J         0         0         10,000         0         0           HAWKINS, GARY L         0         0         0         99,915         226,837           HAY, KENNETH E         264,540         189,045         447,773         0         0           HAYES, HARRY W         30,941         74,150         126,920         93,350         25,000           HEALD, PAUL J         76,860         0         0         0         0         0           HENDRIKK JR, RONALD L         0         24,700         50,000         33,442         70,558           HENDRIX, PAUL F         139,999         142,001         150,883         132,001         6,000           HENNER, RICHARD M         9,000         8,000         0         0         0         0           HENNEY, CAROLE K         0         0         1,250         0         0         0           HENSEL, PATRICK         0         0         1,250         0         0         0           HENSLEY, S FRANCES         1,522,442         1,476,187         1,233,884         0         0         0         0         0         0         0         0         10         10         0         0
HAWKINS, GARY L         0         0         99,915         226,837           HAY, KENNETH E         264,540         189,045         447,773         0         0           HAYES, HARRY W         30,941         74,150         126,920         93,350         25,000           HEALD, PAUL J         76,860         0         0         0         0         0           HENDRICK JR, RONALD L         0         24,700         50,000         33,442         70,558           HENDRIX, PAUL F         139,999         142,001         150,883         132,001         6,000           HENNER, RICHARD M         9,000         8,000         0         0         0         0           HENRY, CAROLE K         0         0         0         1,520         0         0         0           HENSEL, PATRICK         0         0         8,873         0         0         0         0         0         0         0         0         0         0         0         0         0         0         0         0         0         0         0         0         0         0         0         0         0         0         0         0         0         0         0<
HAY, KENNETH E         264,540         189,045         447,773         0         0           HAYES, HARRY W         30,941         74,150         126,920         93,350         25,000           HEALD, PAUL J         76,860         0         0         0         0         0           HENDRICK JR, RONALD L         0         24,700         50,000         33,442         70,558           HENDRIX, PAUL F         139,999         142,001         150,883         132,001         6,000           HENNIER, RICHARD M         9,000         8,000         0         0         0         0           HENNEY, CAROLE K         0         0         0         1,520         0         0         0         0         0         0         0         0         0         0         0         0         0         0         0         0         0         0         0         0         0         0         0         0         0         0         0         0         0         0         0         0         0         0         0         0         15,844         HENSLEY, S FRANCES         1,522,442         1,476,187         1,233,884         0         0         0         <
HAY, KENNETH E         264,540         189,045         447,773         0         0           HAYES, HARRY W         30,941         74,150         126,920         93,350         25,000           HEALD, PAUL J         76,860         0         0         0         0         0           HENDRICK JR, RONALD L         0         24,700         50,000         33,442         70,558           HENDRIX, PAUL F         139,999         142,001         150,883         132,001         6,000           HENNIER, RICHARD M         9,000         8,000         0         0         0         0           HENNEY, CAROLE K         0         0         0         1,520         0         0         0         0         0         0         0         0         0         0         0         0         0         0         0         0         0         0         0         0         0         0         0         0         0         0         0         0         0         0         0         0         0         0         0         0         15,844         HENSLEY, S FRANCES         1,522,442         1,476,187         1,233,884         0         0         0         <
HAYES, HARRY W         30,941         74,150         126,920         93,350         25,000           HEALD, PAUL J         76,860         0         0         0         0           HENDRICK JR, RONALD L         0         24,700         50,000         33,442         70,558           HENDRIX, PAUL F         139,999         142,001         150,883         132,001         6,000           HENNIER, RICHARD M         9,000         8,000         0         0         0           HENRY, CAROLE K         0         0         1,250         0         0           HENSLE, PATRICK         0         0         8,873         0         15,844           HENSLEY, S FRANCES         1,522,442         1,476,187         1,233,884         0         0         30,000           HERMANOWICZ, JOSEPH C         0         0         0         0         30,000         0           HERRANNDEZ-DIVERS, STEPHEN J         8,338         5,845         0         3,000         0           HERREMAN, MARGARET S         0         13,158         0         0         0           HERRY, NORMAN         0         15,000         0         0         0           HEYNEN, NIK         0
HEALD, PAUL J         76,860         0         0         0         0           HENDRICK JR, RONALD L         0         24,700         50,000         33,442         70,558           HENDRIX, PAUL F         139,999         142,001         150,883         132,001         6,000           HENNIER, RICHARD M         9,000         8,000         0         0         0           HENRY, CAROLE K         0         0         1,250         0         0           HENSLE, PATRICK         0         0         8,873         0         15,844           HENSLEY, S FRANCES         1,522,442         1,476,187         1,233,884         0         0         30,000           HEPINSTALL, JEFFREY A         0         0         0         0         30,000         30,000           HERNANOWICZ, JOSEPH C         0         0         0         10,022         0           HERNANOBEZ-DIVERS, STEPHEN J         8,338         5,845         0         3,000         0           HERREN, RAY V         11,000         46,000         30,000         53,570         245,435           HERZ, NORMAN         0         15,000         0         0         0           HEYNEN, NIK         0
HENDRICK JR, RONALD L         0         24,700         50,000         33,442         70,558           HENDRIX, PAUL F         139,999         142,001         150,883         132,001         6,000           HENNIER, RICHARD M         9,000         8,000         0         0         0           HENRY, CAROLE K         0         0         1,250         0         0           HENSEL, PATRICK         0         0         8,873         0         15,844           HENSLEY, S FRANCES         1,522,442         1,476,187         1,233,884         0         0           HERMANOWICZ, JOSEPH C         0         0         0         10,022         0           HERNANDEZ-DIVERS, STEPHEN J         8,338         5,845         0         3,000         0           HERREN, RAY V         11,000         46,000         30,000         53,570         245,435           HERRMAN, MARGARET S         0         13,158         0         0         0         0           HERZOG, GARY A         388         0         0         0         0         0           HEYNEN, NIK         0         0         0         0         24,500         0           HILL, GARY MARTIN
HENDRIX, PAUL F         139,999         142,001         150,883         132,001         6,000           HENNIER, RICHARD M         9,000         8,000         0         0         0           HENRY, CAROLE K         0         0         1,250         0         0           HENSEL, PATRICK         0         0         8,873         0         15,844           HENSLEY, S FRANCES         1,522,442         1,476,187         1,233,884         0         0           HERMANOWICZ, JOSEPH C         0         0         0         10,022         0           HERNANDEZ-DIVERS, STEPHEN J         8,338         5,845         0         3,000         0           HERREN, RAY V         11,000         46,000         30,000         53,570         245,435           HERRMAN, MARGARET S         0         13,158         0         0         0         0           HERZ, NORMAN         0         15,000         0         0         0         0           HEYNEN, NIK         0         0         0         0         0         24,500           HILL, GARY MARTIN         35,000         38,500         0         0         45,555           HILL, MARILYN         0
HENNIER, RICHARD M         9,000         8,000         0         0           HENRY, CAROLE K         0         0         1,250         0         0           HENSEL, PATRICK         0         0         8,873         0         15,844           HENSLEY, S FRANCES         1,522,442         1,476,187         1,233,884         0         0           HEPINSTALL, JEFFREY A         0         0         0         0         30,000           HERMANOWICZ, JOSEPH C         0         0         0         10,022         0           HERNANDEZ-DIVERS, STEPHEN J         8,338         5,845         0         3,000         0           HERREN, RAY V         11,000         46,000         30,000         53,570         245,435           HERRMAN, MARGARET S         0         13,158         0         0         0           HERZ, NORMAN         0         15,000         0         0         0           HEYNEN, NIK         0         0         0         0         0           HILL, GARY MARTIN         35,000         38,500         0         0         47,539         0           HILL, MARILYN         0         0         66,400         2,400 <t< td=""></t<>
HENRY, CAROLE K         0         0         1,250         0         0           HENSEL, PATRICK         0         0         8,873         0         15,844           HENSLEY, S FRANCES         1,522,442         1,476,187         1,233,884         0         0           HEPINSTALL, JEFFREY A         0         0         0         0         0         30,000           HERMANOWICZ, JOSEPH C         0         0         0         10,022         0           HERNANDEZ-DIVERS, STEPHEN J         8,338         5,845         0         3,000         0           HERREN, RAY V         11,000         46,000         30,000         53,570         245,435           HERRMAN, MARGARET S         0         13,158         0         0         0           HERZ, NORMAN         0         15,000         0         0         0           HERZOG, GARY A         388         0         0         0         0           HEYNEN, NIK         0         0         0         24,500           HILL, GARY MARTIN         35,000         38,500         0         0         45,555           HILL, JANETTE R         0         0         66,400         2,400         0
HENSLEY, S FRANCES         1,522,442         1,476,187         1,233,884         0         0           HEPINSTALL, JEFFREY A         0         0         0         0         30,000           HERMANOWICZ, JOSEPH C         0         0         0         10,022         0           HERNANDEZ-DIVERS, STEPHEN J         8,338         5,845         0         3,000         0           HERREN, RAY V         11,000         46,000         30,000         53,570         245,435           HERRMAN, MARGARET S         0         13,158         0         0         0         0           HERZ, NORMAN         0         15,000         0         0         0         0           HERZOG, GARY A         388         0         0         0         0         0           HEYNEN, NIK         0         0         0         0         24,500           HILL, GARY MARTIN         35,000         38,500         0         0         45,555           HILL, JANETTE R         0         0         0         47,539         0           HILL, MARY LOUISE         0         0         0         175,000         175,000           HILL, NICHOLAS S         704         3
HEPINSTALL, JEFFREY A         0         0         0         30,000           HERMANOWICZ, JOSEPH C         0         0         0         10,022         0           HERNANDEZ-DIVERS, STEPHEN J         8,338         5,845         0         3,000         0           HERREN, RAY V         11,000         46,000         30,000         53,570         245,435           HERRMAN, MARGARET S         0         13,158         0         0         0         0           HERZ, NORMAN         0         15,000         0         0         0         0           HERZOG, GARY A         388         0         0         0         0         0           HEYNEN, NIK         0         0         0         0         0         0         0           HILL, GARY MARTIN         35,000         38,500         0         0         47,539         0           HILL, JANETTE R         0         0         66,400         2,400         0           HILL, MARILYN         0         0         66,400         2,400         0           HILL, MARY LOUISE         0         0         175,000         175,000           HILL, NICHOLAS S         704         3,4
HEPINSTALL, JEFFREY A         0         0         0         30,000           HERMANOWICZ, JOSEPH C         0         0         0         10,022         0           HERNANDEZ-DIVERS, STEPHEN J         8,338         5,845         0         3,000         0           HERREN, RAY V         11,000         46,000         30,000         53,570         245,435           HERRMAN, MARGARET S         0         13,158         0         0         0         0           HERZ, NORMAN         0         15,000         0         0         0         0           HERZOG, GARY A         388         0         0         0         0         0           HEYNEN, NIK         0         0         0         0         0         0         0           HILL, GARY MARTIN         35,000         38,500         0         0         47,539         0           HILL, JANETTE R         0         0         66,400         2,400         0           HILL, MARILYN         0         0         66,400         2,400         0           HILL, MARY LOUISE         0         0         175,000         175,000           HILL, NICHOLAS S         704         3,4
HERNANDEZ-DIVERS, STEPHEN J         8,338         5,845         0         3,000         0           HERREN, RAY V         11,000         46,000         30,000         53,570         245,435           HERRMAN, MARGARET S         0         13,158         0         0         0         0           HERZ, NORMAN         0         15,000         0         0         0         0           HERZOG, GARY A         388         0         0         0         0         0           HEYNEN, NIK         0         0         0         0         0         24,500           HICKEY, DANIEL T         0         71,316         520,876         -247,956         0           HILL, GARY MARTIN         35,000         38,500         0         0         45,555           HILL, JANETTE R         0         0         0         47,539         0           HILL, MARILYN         0         0         66,400         2,400         0           HILL, MARY LOUISE         0         0         0         175,000         175,000           HILL, NICHOLAS S         704         3,499         15,299         15,012         666
HERREN, RAY V         11,000         46,000         30,000         53,570         245,435           HERRMAN, MARGARET S         0         13,158         0         0         0           HERZ, NORMAN         0         15,000         0         0         0           HERZOG, GARY A         388         0         0         0         0           HEYNEN, NIK         0         0         0         0         24,500           HICKEY, DANIEL T         0         71,316         520,876         -247,956         0           HILL, GARY MARTIN         35,000         38,500         0         0         45,555           HILL, JANETTE R         0         0         0         47,539         0           HILL, MARILYN         0         0         66,400         2,400         0           HILL, MARY LOUISE         0         0         0         175,000         175,000           HILL, NICHOLAS S         704         3,499         15,299         15,012         666
HERRMAN, MARGARET S         0         13,158         0         0         0           HERZ, NORMAN         0         15,000         0         0         0           HERZOG, GARY A         388         0         0         0         0           HEYNEN, NIK         0         0         0         0         24,500           HICKEY, DANIEL T         0         71,316         520,876         -247,956         0           HILL, GARY MARTIN         35,000         38,500         0         0         45,555           HILL, JANETTE R         0         0         0         47,539         0           HILL, MARILYN         0         0         66,400         2,400         0           HILL, MARY LOUISE         0         0         0         175,000         175,000           HILL, NICHOLAS S         704         3,499         15,299         15,012         666
HERZ, NORMAN         0         15,000         0         0         0           HERZOG, GARY A         388         0         0         0         0         0           HEYNEN, NIK         0         0         0         0         0         24,500           HICKEY, DANIEL T         0         71,316         520,876         -247,956         0           HILL, GARY MARTIN         35,000         38,500         0         0         45,555           HILL, JANETTE R         0         0         0         47,539         0           HILL, MARILYN         0         0         66,400         2,400         0           HILL, MARY LOUISE         0         0         0         175,000         175,000           HILL, NICHOLAS S         704         3,499         15,299         15,012         666
HERZOG, GARY A         388         0         0         0         0           HEYNEN, NIK         0         0         0         0         24,500           HICKEY, DANIEL T         0         71,316         520,876         -247,956         0           HILL, GARY MARTIN         35,000         38,500         0         0         0         45,555           HILL, JANETTE R         0         0         0         47,539         0           HILL, MARILYN         0         0         66,400         2,400         0           HILL, MARY LOUISE         0         0         0         175,000         175,000           HILL, NICHOLAS S         704         3,499         15,299         15,012         666
HEYNEN, NIK         0         0         0         24,500           HICKEY, DANIEL T         0         71,316         520,876         -247,956         0           HILL, GARY MARTIN         35,000         38,500         0         0         0         45,555           HILL, JANETTE R         0         0         0         47,539         0           HILL, MARILYN         0         0         66,400         2,400         0           HILL, MARY LOUISE         0         0         0         175,000         175,000           HILL, NICHOLAS S         704         3,499         15,299         15,012         666
HICKEY, DANIEL T         0         71,316         520,876         -247,956         0           HILL, GARY MARTIN         35,000         38,500         0         0         0         45,555           HILL, JANETTE R         0         0         0         47,539         0           HILL, MARILYN         0         0         66,400         2,400         0           HILL, MARY LOUISE         0         0         0         175,000         175,000           HILL, NICHOLAS S         704         3,499         15,299         15,012         666
HILL, GARY MARTIN       35,000       38,500       0       0       45,555         HILL, JANETTE R       0       0       0       47,539       0         HILL, MARILYN       0       0       66,400       2,400       0         HILL, MARY LOUISE       0       0       0       175,000       175,000         HILL, NICHOLAS S       704       3,499       15,299       15,012       666
HILL, JANETTE R       0       0       0       47,539       0         HILL, MARILYN       0       0       66,400       2,400       0         HILL, MARY LOUISE       0       0       0       175,000       175,000         HILL, NICHOLAS S       704       3,499       15,299       15,012       666
HILL, MARILYN         0         0         66,400         2,400         0           HILL, MARY LOUISE         0         0         0         175,000         175,000           HILL, NICHOLAS S         704         3,499         15,299         15,012         666
HILL, MARY LOUISE       0       0       0       175,000       175,000         HILL, NICHOLAS S       704       3,499       15,299       15,012       666
HILL, NICHOLAS S 704 3,499 15,299 15,012 666
HILL, ROGER BRIAN 24,243 31,893 40,524 0 42,565
HILLIARD, JIMMY E 7,540 39,494 0 0 0
HILTON, HOWARD N 4,969 3,497 1,535 0 20,000
HINES II, MURRAY E 0 99,102 50,085 0 0
HINKLE, NANCY C 2,026 49,895 2,400 32,143 7,200
HINTON, THOMAS G 0 0 160,051 158,823
HODGE, THOMAS 0 0 575,000 287,500 437,500
HODSON, ROBERT E 27,715 1,430 0 0
HOENIG, MARGARETHE E -20 208,264 159,809 30,125 278,280
HOFACRE, CHARLES L 18,887 19,258 -6,936 64,576 0
HOFER, CHARLES W 218 18,750 16,950 20,000 0
HOFFMAN, BRIAN J 0 0 0 15,000
HOGAN, ROBERT JEFF 0 0 0 436,319 340,010
HOGE, JOHN 0 0 93,083 94,070 41,113

PRIMARY INVESTIGATOR	FY 03 AMOUNT	FY 04 AMOUNT	FY 05 AMOUNT	FY 06 AMOUNT	FY 07 AMOUNT
TRIMARI INVESTIGATOR	AWOUNT	AMOUNT	AMOUNT	AMOUNT	AMOUNT
HOHMANN, ANDREA G	296,029	173,605	177,721	10,936	661,440
HOLBROOK, C C	18,000	50,000	45,000	18,000	0
HOLBROOK, LANGFORD	0	0	0	203,500	0
HOLLAND, STEVEN M	0	0	0	5,000	12,596
HOLLAND, THOMAS P	13,138	0	0	-253	0
HOLLIBAUGH, JAMES T	1,650,286	1,259,138	803,173	454,372	1,202,282
HOLLOWAY, STEVEN R	0	11,690	159,963	10,236	13,987
HOLMES, PHILIP V	89,063	0	0	0	24,996
HOLMES, WILLIAM F	59,000	17,000	0	0	0
HOLT, KAREN E	0	0	0	0	639,749
HOLTZ JR, HAROLD F	-9,831	0	0	0	0
HONDALUS, MARY K	0	0	61,652	450,979	402,077
HOOD III, M V	0	0	0	0	69,974
HOOGENBOOM, GERRIT	899,964	383,297	1,580,817	861,454	439,036
HOOK, JAMES E	9,000	277,917	202,417	116,035	323,622
HOOVER, TIMOTHY R	398,600	73,600	225,045	0	0
HOPKINS, WILLIAM A	7,425	33,775	15,029	0	0
HORNE, ARTHUR M	1,105,000	1,092,850	247,525	125,931	0
HORTON, DAN L	20,000	59,999	20,000	109,000	28,600
HORTON, GERALD T	18,144	18,774	13,034	11,602	20,456
HORVAT, MICHAEL A	20,000	20,600	0	0	0
HOU, SU-I	0	9,039	0	0	9,536
HOUSTON JR, JACK	0	11,500	0	0	0,330
HOWERTH, ELIZABETH W	0	11,826	0	0	0
HOYT, ROBERT E	3,600	18,900	5,000	6,192	62,990
HSU, HUI-CHIN	72,400	0	0,000	0,172	02,770
HUA, GANG	0	0	0	480	101
HUANG, CHUNG-LIANG	0	0	0	20,000	0
HUANG, QINGGUO	0	1,000	0	0	0
HUANG, YAO-WEN	18,500	0	85,000	3,750	0
HUBBARD, WILLIAM G	372,569	168,497	548,580	389,286	447,780
HUBBELL, STEPHEN P	207,436	386,977	511,911	159,713	108,357
HUDSON III, WILLIAM G	3,501	5,000	5,012	19,500	9,000
HUDSON, BETTY J	0,301	5,000	0,012	19,500	32,500
HUMMER, TERRY R	8,000	0	1,415	0	32,300
HUMPHREYS, JEFFREY MATTHEW	32,829	111,500	72,953	103,018	107,494
HUNG, YEN-CON	6,396	93,428	394,117	47,200	22,200
HUNTER, MARK D	126,066	158,958	-8,820	02.105	152.752
HURLEY, DAVID JOHN	105,000	69,885	6,119	93,195	152,752
HURST, ANNE S	31,822	0	48,455	0	0
HURST, WILLIAM C	0	83,650	8,928	0	0
HUSEMAN, RICHARD C	57,364	63,448	51,811	27,489	0
HUSSEY, RICHARD S	97,087	306,926	103,373	510,774	37,570
HYND, GEORGE W	245,661	0	0	0	0
INGRAM, KEITH T	4,000	0	0	0	0
INSOCE, JOHN C	0	20,300	43,100	50,000	47,000
IRWIN, KRISTEN MARK	0	0	0	0	42,223
IRWIN, REBECCA E	64,203	0	374,912	0	0
IVARIE, ROBERT D	7,500	5,000	254	64,187	15,000
IYER, SUNEETI NATHANI	0	0	172,828	93,273	72,825
IZADI, ELHAM	0	0	0	35,746	36,421
IZLAR, ROBERT LEE	157,080	130,544	130,317	153,411	246,639
IZSAK, ANDREW G	412,412	372,232	325,666	0	0

PRIMARY INVESTIGATOR	FY 03 AMOUNT	FY 04 AMOUNT	FY 05 AMOUNT	FY 06 AMOUNT	FY 07 AMOUNT
I KIMAKI II WESIIGATOK	AMOUNT	AMOUNT	AMOUNT	AMOUNT	AMOUNT
JACKSON JR, THOMAS H	0	0	72,392	97,315	-9,939
JACKSON, BEN D	26,549	0	118,684	13,500	0
JACKSON, C RHETT	22,159	69,552	106,380	28,139	33,000
JACKWOOD, MARK W	0	54,050	0	0	1,095,906
JAGOE, CHARLES H	64,600	184,896	0	20,000	0
JANG, WONCHEOL	0	0	0	0	10,000
JASKYTE, KRISTINA	0	224,925	0	0	0
JASO-FRIEDMANN, LILIANA	36,108	0	0	300,000	0
JAWORSKI, ALAN J	0	0	10,530	10,530	0
JAYARATNE, KORALALAGE SUNIL UP	0	5,000	0	0	0
JEN, JOSEPH J	0	581	0	0	0
JENKINS, TRACIE M	4,000	10,000	11,150	10,000	20,425
JENNINGS, CECIL A	516,713	327,221	411,471	328,389	349,327
JENSEN, MARK A	0	0	0	0	100,000
JOHNSON III, WILEY C	107,000	0	0	0	0
JOHNSON, J AARON	0	0	0	5,443	25,626
JOHNSON, JERRY W	96,885	104,296	154,495	160,728	164,618
JOHNSON, JOHN T	22,000	0	0	0	0
JOHNSON, LEE N	0	0	0	0	15,000
JOHNSON, MARY ANN	669,879	309,620	67,037	292,985	226,332
JOHNSON, MICHAEL K	167,900	167,900	241,414	235,741	188,593
JONES, KAREN H	194,284	152,869	93,150	93,719	26,219
JONES, LARRY G	0	0	2,000	0	0
JONES, LAWRENCE F	2,858,000	1,450,000	1,465,000	1,539,000	1,602,000
JONES, RICHARD D	4,178	0	0	0	0
JONES, SCOTT	0	0	0	0	409,111
JONES, SCOTT A	0	0	294,245	127,576	179,344
JONES, TONIA	0	0	0	1,012,386	0
JORDAN, CARL FREDERICK	96,271	161,271	0	0	0
JORDAN, E LANIER	0	0	0	155,000	0
JORDAN, JEFFREY L	4,150,272	3,331,221	3,974,576	3,539,276	3,657,334
JORGENSEN, PETER A	18,000	0	0	0	0
JOST, PHILIP H	0	26,000	72,000	175,700	-7,241
JOYE, SAMANTHA B	245,218	98,157	75,874	705,163	179,037
JURAT FUENTES, JUAN LUIS	0	0	0	320	42
KALIVODA, KAREN S	70,113	15,015	15,021	40,386	0
KAMPHAUS, RANDY W	0	0	0	941,141	2,000
KANDASAMY, MUTHUGAPATTI K	0	0	0	6	26
KANE, MICHAEL B	0	0	0	0	51,894
KANEMASU, EDWARD T	56,824	397,658	207,255	125,617	408,587
KANNAN, DHANDAPANI	0	0	0	0	0
KAPLAN, RAY MATTHEW	45,365	59,228	0	75,478	612,603
KARLS, ANNA CECILIA	212,856	212,856	29,677	29,677	29,677
KARLS, RUSSELL KENNETH	0	17,500	17,500	0	71,574
KARNOK, KEITH J	66,200	70,670	57,150	50,201	39,415
KASTNER, JAMES R	0	55,423	0	35,040	0
KAYA, NAZ	0	8,200	0	0	0
KAYS, STANLEY J	2,135	56,800	40,000	0	0
KAZANCI, CANER	0	0	0	0	30,000
KAZEZ, WILLIAM H	0	0	108,000	16,840	16,840
KEEL, M KEVIN	0	0	200.716	98,660	51,762
KEITH, CHARLES H	0	0	299,716	0	15.250
KELLEY, WILLIAM T	0	14,827	42,573	237,121	45,350

PRIMARY INVESTIGATOR	FY 03 AMOUNT	FY 04 AMOUNT	FY 05 AMOUNT	FY 06 AMOUNT	FY 07 AMOUNT
The state of the s					111100111
KELLOUGH, J EDWARD	0	19,000	61,055	0	(
KEMERAIT JR, ROBERT C	32,325	58,450	50,750	130,864	219,460
KENNAMER, ROBERT A	0	0	0	0	17,804
KENNEDY, GILES W	609,812	361,800	199,666	318,198	215,400
KERNIS, MICHAEL HOWARD	0	0	252,150	0	(
KERO, KATHY L	0	0	7,500	0	(
KERR, WILLIAM L	3,934	3,336	1,558	276,000	(
KEYS, DEBORAH A	16,475	0	0	0	(
KHERSONSKY, JULIA A	0	0	109,156	235,703	191,308
KHRIPUNOV, IGOR	957,662	309,083	670,643	152,054	68,767
KIGHTLINGER, KEITH	15,000	15,000	0	0	(
KINDER, JACQUELYN S	1,864	1,708	-196	2,323	1,772
KING, CHRISTOPHER SIMON	0	0	0	19,014	41,273
KIPREOS, EDWARD T	310,310	253,400	253,400	184,000	520,147
KISAALITA, WILLIAM S	80,984	0	0	104,451	(
KISSEL, DAVID E	0	40,696	0	18,000	27,090
KISSINGER, JESSICA	196,500	286,947	1,724,940	338,016	1,863,668
KLEIBER, DOUGLAS A	16,109	0	4,734	0	(
KLEIBER, PAMELA B	3,000	7,000	5,000	27,050	(
KLEVEN, STANLEY H	669,888	160,018	91,053	107,667	135,256
KLOEPPEL, BRIAN D	0	152,164	0	0	(
KLONOWSKI, KIMBERLY D	0	0	0	0	220,000
KNAPP, STEVEN J	0	12,000	752,737	611,597	1,063,014
KNAUFT, DAVID ALAN	564,080	581,137	20,000	654,287	52,000
KNEIB, RONALD T	487,337	0	0	0	-62,660
KNOX, JOHN A	0	66,000	0	0	
KNUDSEN, HANNAH KATHRYN	0	0	280,758	279,680	305,515
KOBALLA JR, THOMAS R	0	50,000	50,000	0	2,008,840
KOCHERT, GARY D	0	0	0	0	
KOGAN, STEVEN MILES	0	0	0	205,763	166,497
KOLOMER, STACEY R	29,743	0	1,001,920	-900,000	(
KOONCE, JOAN	0	0	5,000	0	(
KORNACKI, JEFFREY L	6,000	0	0	0	(
KOTZAN, JEFFREY A	63,750	43,500	0	0	(
KOWALEWSKI, STEPHEN A	13,972	0	0	0	12,000
KRAEMER, EILEEN T	117,488	90,593	95,525	0	(
KRAMER, ELIZABETH A	111,196	830,064	392,358	397,737	213,380
KRAUSE, DUNCAN C	703,130	505,464	525,625	297,482	279,144
KRETZSCHMAR JR, WILLIAM A	78,834	0	56,768	24,879	31,500
KREWER, GERARD W	12,601	65,500	28,379	23,200	11,000
KROPF, NANCY P	37	10	46,348	20,527	31,021
KRUNKOSKY, THOMAS M	0	51,825	92,975	23,202	47,979
KUHNERT, KARL W	46,124	43,674	14,150	78,907	39,000
KUJAWA, JONATHAN	0	43,074	500	2,000	32,000
KULIKOFF, ALLAN LEE	24,754	0	0	2,000	(
KUNDELL, JAMES E	100,000	178,787	263,277	5,054	129,564
KUNDERT-GIBBS, KRISTIN ANN	0	0	0	0,034	15,000
KUNDERT-GIBBS, KRISTIN ANN KURTZ JR, DONALD M	270,825	260,640	98,220	0	13,000
KURTZ JR, DONALD M KURTZ, HILDA	270,823		11,630	0	
	10,000	0		0	(
KURTZ, PAUL M		328 651	0 331,200		
KUSHNER, SIDNEY R	306,003	328,651		331,200	323,417
KUTAL, CHARLES R	26,159	711 622	1 151 505	277.625	569 624
KVIEN, CRAIG K	730,614	711,632	1,151,505	377,625	568,624

DDIMADV INVESTICATOD	FY 03 AMOUNT	FY 04 AMOUNT	FY 05 AMOUNT	FY 06 AMOUNT	FY 07
PRIMARY INVESTIGATOR	AMOUNT	AMOUNT	AMOUNT	AMOUNT	AMOUNT
KWASS, MICHAEL A	0	0	0	40,000	33,000
KWONG, WINGHAN JACQUELINE	0	0	0	30,000	30,000
LACY, MICHAEL P	26,548	52,319	32,883	25,567	25,602
LACY, RICHARD CURTIS	48,500	0	104,315	116,546	3,000
LAFONTAINE, ERIC R	0	0	0	0	610,909
LAHAIE, BRIAN J	0	0	0	8,000	0
LAI, MING-JUN	0	189,107	81,358	65,128	0
LAING, EMMA E	0	0	57,000	0	0
LANDAU, DAVID P	160,729	215,490	450,859	223,194	261,726
LANDRUM, THOMAS S	2,856	1,000	0	400	1,500
LANDRY JR, GILBERT W	3,300	0	20,000	338,612	0
LANEHART, SONJA L	0	6,726	12,000	0	0
LANGONE JR, JOHN	223,274	319,725	454,333	495,561	583,957
LANGONE, CHRISTINE A	0	0	0	70,568	0
LANGSTON JR, DAVID B	6,800	45,500	79,000	297,649	62,500
LANIER, LANNIE	0	0	0	0	35,102
LANIER, LANNIE LOVETT	0	0	0	124,745	665,203
LANZILOTTA, WILLIAM N	0	0	55,000	135,000	5,000
LARISCY, RUTH ANN	0	0	0	1,000	0
LARSON, EDWARD J	609	0	0	0	0
LASTRAPES, WILLIAM D	0	2,500	10,756	5,303	15,000
LATIMER, KENNETH S	0	1,208	3,838	3,769	1,131
LAUBER, ERICK	50,000	0	0	0	0
LAUDERDALE, JAMES D	0	0	0	50,000	50,000
LAUTH, THOMAS P	0	984	6,404	6,894	10,000
LAW, S EDWARD	2,145	6,204	4,772	54,492	3,967
LAWRENCE, THOMAS M	0	0	0	0	8,470
LEASE, A MICHELE	0	0	20,000	0	0
LECLERC, MONIQUE Y	368,965	373,032	375,714	411,589	299,882
LEDBETTER, JAMES G	132,500	0	0	590,085	0
LEDBETTER, JAMES G.	0	132,500	0	0	0
LEDVINKA, CHRISTINE BETH	0	0	0	0	95,000
LEE, CHERYL A	12,000	0	0	0	0
LEE, DAVID C	0	0	0	0	3,302,000
LEE, DWIGHT R	40,000	35,000	22,288	23,812	31,616
LEE, JOHN W	-24	0	0	0	0
LEE, MARGIE D	200,593	0	0	0	0
LEE, R DEWEY	140,050	126,950	115,550	69,000	78,750
LEE, R. DEWEY	0	0	0	40,700	0
LEEBENS-MACK, JAMES H	0	0	0	0	461,255
LEFFERT, PAMELA T	0	0	0	0	1,000
LEGAULT, PASCALE	266,854	0	0	0	0
LEIGH, DAVID S	0	60,000	17,172	17,000	0
LEIGH, DAVID S.	162,918	0	0	0	0
LEIGH, THOMAS W	54,036	63,755	49,264	70,848	62,294
LENTS, CLAY A	0	0	0	106,524	0
LEONAS, KAREN K	46,308	76,650	0	0	0
LEROY, BRUCE E	0	0	0	60,652	0
LEVERY, STEVEN B	41,755	-13,806	0	0	0
LEWIS III, A JEFFERSON	250,823	191,719	176,054	126,566	2,620,845
LEWIS, KENNETH L	0	0	0	0	300
LEWIS, RICHARD D	270,832	258,258	152,785	0	82,669
LEWIS, STEPHEN J	138,000	170,000	0	0	0

	FY 03	FY 04	FY 05	FY 06	FY 07
PRIMARY INVESTIGATOR	AMOUNT	AMOUNT	AMOUNT	AMOUNT	AMOUNT
LEWIS, STEVEN P	60,000	60,000	60,000	0	0
LI, YEHUA	0	0	0	0	17,500
LIEMAN, DANIEL	60,700	0	0	0	0
LINDSTROM JR, ORVILLE M	6,250	6,250	7,000	0	0
LIPP, ERIN K	0	326,331	928,641	20,858	699,292
LITTLE, SUSAN D	0	0	949,784	1,075,480	1,005,000
LITTLE, SUSAN E	100,000	900,000	73,600	-73,600	0
LIVE, DAVID H	0	0	0	0	216,543
LJUNGDAHL, LARS G	190,906	0	0	0	0
LOCKHART, LETTIE L	1,359,348	1,580,261	1,480,302	1,575,377	1,306,329
LOCKLIN, JASON	0	0	0	0	200,000
LOGAN JR, HENRY H	2,435,116	2,470,085	2,296,798	54,192	-18
LOHR, LUANNE	0	561,755	0	0	107,800
LONG, TIMOTHY EDWARD	0	0	0	0	200,000
LONGMAN, STANLEY V	1,176	0	0	0	0
LORENZ, WILLIAM WALTER	0	0	0	0	0
LORENZINI, DINO J	70,000	0	35,000	0	28,088
LOVELL, C A KNOX	36,155	34,343	29,005	50,655	0
LOWE, DONALD ROBERT	24,750	0	15,190	33,147	64,112
LOWENTHAL, DAVID K	151,038	109,862	170,277	0	0
LU, D ROBERT	21,400	2,000	0	0	0
LUND, ROBERT B	59,891	71,144	-35,268	0	0
LUO, MENG	0	0	0	0	20,000
LUSK, MARK W	0	244,550	47,000	6,718	6,250
LYALL, NEIL	0	0	0	0	71,006
LYDA, FREDERICK M	0	0	2,000	3,000	0
LYNCH, RICHARD L	244,100	198,595	168,000	0	0
LYNCH, ROBERT E	0	0	0	0	0
LYNN, DAVID RANKIN	0	0	0	0	53,000
MACE JR, ARNETT C	1,028,990	796,716	661,285	782,716	-54,464
MADDEN, MARGUERITE	0	0	252,320	335,388	57,961
MADEO, SILVIA A	0	41,089	0	0	0
MAERZ III, JOHN CHARLES	0	0	0	39,312	298,874
MAGNANI, LORIS ALBERTO	70,890	0	0	45,202	0
MAGYAR, AKOS	31,078	32,272	171,294	0	0
MAHAFFEY, EDWARD A	213,436	105,730	21,182	10,188	12,000
MAHAN, ROBERT P	38,600	0	0	0	0
MAIER, ROBERT J	313,516	653,768	549,000	301,547	218,732
MAJETICH, GEORGE F	0	0	0	143,000	0
MAJORS, YOLANDA J	34,950	0	0	0	0
MALMBERG, RUSSELL L	110,000	0	0	0	0
MANDERS, JEANETTE ELIZABETH	107,283	0	24,222	0	0
MANER, EDWIN GORDON	1,000,000	0	0	0	0
MANLEY, NANCY R	854,180	767,331	931,480	744,491	546,896
MARABLE, AMANDA B	0	0	0	70,000	0
MARABLE, F GEORGE	139,731	8,662	2,922	98,799	106,892
MARABLE, NINA	57,500	36,000	0	100.463	0
MARKEWITZ, DANIEL	78,246	132,005	0	190,463	0
MARKS, HENRY L	841	0	5 000	20.006	0
MARLOWE, JULIA	0	219.710	5,000 550,670	28,896	002.004
MARSH, JOAN E	73 600	318,719	559,670	671,423	983,084
MARSHALL, REBECCA SHISLER	73,600	65 403	73,600	0	0
MARTIN, BRADLEY C	0	65,403	-38,267	0	0

PRIMARY INVESTIGATOR	FY 03 AMOUNT	FY 04 AMOUNT	FY 05 AMOUNT	FY 06 AMOUNT	FY 07 AMOUNT
MARTIN ROY R	12 221	0	0	0	0
MARTIN, ROY P	12,221	0	0	0	0
MARTIN, SCOTT A	3,500	0	105 400	2 200	20,000
MARTINEZ-ESPINOZA, ALFREDO D	0 55 121	0	105,490	3,200	29,000
MATIC, GORDANA	55,121	72.540	103,769	4,646	0
MATTHEWS DEDIC	0 262 047	73,540 382,385	73,540	276 411	224,000
MATTHEWS, D ERIC	262,047	*	159,361	376,411 10,000	224,000
MATTHEWS, PAUL H	0	0	0	10,000	230,025
MATTSSON, BRADY JAMES MAULDIN, TERESA A	0	0	0	0	75,715 3,500
MAURER, JOHN J	2,970	0	0	943,750	3,300
MAURICIO, RODNEY	50,415	145,163	127,467	41,031	41,031
MAY, OSCAR LLOYD	167,919	192,536	29,550	-25,000	41,031
MAYHEW, STEWART	169,575	189,811	29,330	-23,000	0
MCARTHUR, J VAUN	109,373	109,011	192,572	12,236	7,623
MCCALL, JOHN W	538,574	130,365	569,815	581,739	434,988
MCCOMBS, CANDACE C	0	130,303	156,600	0	434,366
MCCORMICK, LAURA K	27,000	0	130,000	0	0
MCCORMICK, LAUKA K MCCORMICK, WILLIAM C	27,000	31,000	24,000	0	0
MCCRORY, CLINTON G	49,312	481,667	574,336	0	0
MCCULLICK, BRYAN A	49,312	481,007	1,000	0	0
MCCULLY, KEVIN K	365,011	101,228	75,276	238,867	10,162
MCDONALD, JOHN F	187,853	42,148	2,000	238,807	10,102
MCDOUGALD, JOHN I	64,448	83,400	9,431	100,000	44,096
MCDOWELL, JENNIFER E	168,764	117,213	122,414	124,467	73,750
MCDUFFIE, CHARLES H	0	117,213	5,000	124,407	73,730
MCEACHERN, MICHAEL J	944,440	224,440	224,440	0	277,475
MCGRAW, ROYAL A	8,940	7,451	7,368	5,741	6,031
MCHUGH, JOSEPH V	20,799	262,432	221,625	33,039	510,550
MCKILLIP, WILLIAM D	13,435	0	0	0	0
MCKINNEY, ELIZABETH COHEN	0	0	0	6	26
MCKISSICK, JOHN C	0	24,710	7,500	0	0
MCLAUGHLIN, PHILLIP J	334,800	380,455	454,135	0	0
MCLAURIN, WAYNE J	1,076	0	0	0	0
MCLELLAN, DONALD L	196	0	0	0	0
MCPHERSON, ROBERT M	52,963	60,989	45,810	40,450	166,564
MCRAE, ERIC ANDREW	0	00,787	246,659	660,278	695,957
MCWATTERS, SUSAN K	0	100,000	66,000	35,000	0,5,,57
MEAD, DANIEL G	171,523	0	39,447	315,000	101,012
MEAGHER, RICHARD B	1,136,889	842,688	772,785	642,882	974,601
MEDINE, CAROLYN JONES	0	042,000	2,500	0+2,002	0
MEENTEMEYER, VERNON	0	13,462	2,300	0	0
MEILE, CHRISTOF D	0	0	0	46,697	54,783
MELTZER, RICHARD S	3,000	157,305	76,491	40,097	200
MENDICINO, JOSEPH F	21,000	0	0,491	0	0
MENGAK, MICHAEL THOMAS	2,000	50,063	223,581	14,504	86,953
MENSA-WILMOT, KOJO ANZAH	72,400	146,000	73,600	14,504	00,933
MERKLE, SCOTT A	50,000	67,000	125,277	226,734	135,701
MEWBORN, DENISE S	0	07,000	123,277	99,519	93,053
MEYER, HENNING HORST H	90,000	0	0	99,319	93,033
MEYER, JUDITH L	105,000	49,998	4,905	0	0
MEYER, MARY C	68,367	49,998	4,903	0	80,000
MEYERS, J MICHAEL	08,307	40,000	9,539	32,782	0,000
MIDCAP, JAMES T	1,095	1,434	9,339	0	0
MIDCAI, JAMES I	1,093	1,434	U	U	U

21,700 45,493 0 0 1,124,766 201,498 27,185 0 0 54,436 195,000 248,897 37,740 45,000 457,796 100,000 140,606 0 0	18,800 0 0 1,738,078 23,600 0 3,500 0 39,347 39,905 212,375 0 42,366 83,080 20,000 25,630 95,000 246,430 24,500	217,800 0 0 1,557,118 202,179 0 12,500 87,297 17,681 0 0 121,460 138,772 39,250 123,424 96,000	18,000 75,702 17,168 239,529 49,000 6,250 265,773 100,000 0 168,220 126,600
45,493 0 1,124,766 201,498 27,185 0 0 54,436 195,000 0 248,897 37,740 45,000 457,796 100,000 140,606 0	0 0 1,738,078 23,600 0 3,500 0 39,347 39,905 212,375 0 42,366 83,080 20,000 25,630 95,000 246,430 24,500	0 0 1,557,118 202,179 0 12,500 87,297 17,681 0 0 121,460 138,772 39,250 123,424 96,000	75,702 17,168 239,529 49,000 6,250 265,773 100,000
0 0 1,124,766 201,498 27,185 0 0 54,436 195,000 0 248,897 37,740 45,000 457,796 100,000 140,606 0	0 0 1,738,078 23,600 0 3,500 0 39,347 39,905 212,375 0 42,366 83,080 20,000 25,630 95,000 246,430 24,500	0 0 1,557,118 202,179 0 0 12,500 87,297 17,681 0 0 121,460 138,772 39,250 123,424 96,000	75,702 17,168 239,529 49,000 6,250 265,773 100,000 0
0 1,124,766 201,498 27,185 0 0 54,436 195,000 0 248,897 37,740 45,000 457,796 100,000 140,606 0	0 1,738,078 23,600 0 3,500 0 39,347 39,905 212,375 0 42,366 83,080 20,000 25,630 95,000 246,430 24,500	0 1,557,118 202,179 0 0 12,500 87,297 17,681 0 0 121,460 138,772 39,250 123,424 96,000	17,168 239,529 49,000 6,250 265,773 100,000 0
1,124,766 201,498 27,185 0 0 54,436 195,000 0 248,897 37,740 45,000 457,796 100,000 140,606 0	1,738,078 23,600 0 3,500 0 39,347 39,905 212,375 0 42,366 83,080 20,000 25,630 95,000 246,430 24,500	1,557,118 202,179 0 0 12,500 87,297 17,681 0 0 121,460 138,772 39,250 123,424 96,000	239,529 49,000 0 6,250 265,773 100,000 0 168,220
201,498 27,185 0 0 54,436 195,000 0 248,897 37,740 45,000 457,796 100,000 140,606 0	23,600 0 3,500 0 39,347 39,905 212,375 0 42,366 83,080 20,000 25,630 95,000 246,430 24,500	202,179 0 0 12,500 87,297 17,681 0 0 121,460 138,772 39,250 123,424 96,000	49,000 6,250 265,773 100,000 0
27,185 0 0 54,436 195,000 0 248,897 37,740 45,000 457,796 100,000 140,606 0	0 3,500 0 39,347 39,905 212,375 0 42,366 83,080 20,000 25,630 95,000 246,430 24,500	0 0 12,500 87,297 17,681 0 0 121,460 138,772 39,250 123,424 96,000	6,250 265,773 100,000 0 168,220
0 0 54,436 195,000 0 248,897 37,740 45,000 457,796 100,000 140,606 0	3,500 0 39,347 39,905 212,375 0 42,366 83,080 20,000 25,630 95,000 246,430 24,500	0 12,500 87,297 17,681 0 0 121,460 138,772 39,250 123,424 96,000	6,250 265,773 100,000 0 0
0 0 54,436 195,000 0 248,897 37,740 45,000 457,796 100,000 140,606 0	0 39,347 39,905 212,375 0 42,366 83,080 20,000 25,630 95,000 246,430 24,500	12,500 87,297 17,681 0 0 121,460 138,772 39,250 123,424 96,000	6,250 265,773 100,000 0 168,220
0 54,436 195,000 0 248,897 37,740 45,000 457,796 100,000 140,606 0	39,347 39,905 212,375 0 42,366 83,080 20,000 25,630 95,000 246,430 24,500	87,297 17,681 0 0 121,460 138,772 39,250 123,424 96,000	265,773 100,000 0 0 168,220
54,436 195,000 0 248,897 37,740 45,000 457,796 100,000 140,606 0	39,905 212,375 0 42,366 83,080 20,000 25,630 95,000 246,430 24,500	17,681 0 0 121,460 138,772 39,250 123,424 96,000	100,000 ( ( 168,220
195,000 0 248,897 37,740 45,000 457,796 100,000 140,606 0	212,375 0 42,366 83,080 20,000 25,630 95,000 246,430 24,500	0 0 121,460 138,772 39,250 123,424 96,000	168,220
0 248,897 37,740 45,000 457,796 100,000 140,606 0	0 42,366 83,080 20,000 25,630 95,000 246,430 24,500	0 121,460 138,772 39,250 123,424 96,000	168,220
248,897 37,740 45,000 457,796 100,000 140,606	42,366 83,080 20,000 25,630 95,000 246,430 24,500	121,460 138,772 39,250 123,424 96,000	168,220
37,740 45,000 457,796 100,000 140,606 0	83,080 20,000 25,630 95,000 246,430 24,500	138,772 39,250 123,424 96,000	
45,000 457,796 100,000 140,606	20,000 25,630 95,000 246,430 24,500	39,250 123,424 96,000	126.600
457,796 100,000 140,606 0	25,630 95,000 246,430 24,500	123,424 96,000	,
100,000 140,606 0	95,000 246,430 24,500	96,000	120,000
140,606 0	246,430 24,500	· · · · · · · · · · · · · · · · · · ·	612,440
0	24,500		(
		10,325	62,469
0	_	0	(
	0	0	40,000
70,296	60,400	60,550	157,738
186,118	159,191	134,174	271,136
340,856	343,061	0	286,206
35,000	30,000	0	10,000
0	0	0	26,315
442,487	3,040,954	326,759	94,651
44,266	17,935	20,635	27,077
279,464	489,555	530,825	922,077
0	0	521,250	470,473
0	0	0	(
0	505 200	53,200	(
0	505,200	0	7.000
12,452	61,964	25,772	7,000
10,000	0	20.007	17.420
19,000	16,960	20,907	17,433
173,763	515,917	301,429	84,000
73,570	59,788	83,343	07.000
0	0	73,000	97,000
		205.000	10,000
0	147,000 0	305,000	55,000
0 18,413	-	0	329,375
0 18,413 0	32,600	0	(
0 18,413 0 0	107.102	0	(
0 18,413 0 0	107,192		,
0 18,413 0 0 0	120 000	121,188	-10,200
0 18,413 0 0 0 0 94,250	130,000		(
0 18,413 0 0 0 0 94,250 259,191	275,985		(
0 18,413 0 0 0 0 94,250 259,191 636,820	275,985 681,177		40.917
0 18,413 0 0 0 0 94,250 259,191 636,820 0	275,985 681,177 0	100 456	49,817
0 18,413 0 0 0 94,250 259,191 636,820 0 52,605	275,985 681,177 0 49,760		112,178
0 18,413 0 0 0 0 94,250 259,191 636,820 0 52,605 294,658	275,985 681,177 0 49,760 194,937	72,720	506,471
	94,250	636,820 681,177 0 0	636,820 681,177 0 0 0 0 0 52,605 49,760 120,456

	FY 03	FY 04	FY 05	FY 06	FY 07
PRIMARY INVESTIGATOR	AMOUNT	AMOUNT	AMOUNT	AMOUNT	AMOUNT
NAKANO, DANIEL	0	118,359	0	0	53,248
	4,220	108,339	0	0	128,800
NAKAYAMA, KANZO NARAYAN, PREMA		288,640			
	0		264,960	211,968	-53,234
NEAL, ANDREW L		15,181	0	232,000	221,295
NEELY, CONSTANCE L	232,076	194.064	5 000	0	0
NEIDLE, ELLEN LEE	494,831	184,964	5,000	264,593	3,106
NESBIT, RYAN A	7,849,419	1,300,000	1,551,167	1,678,381	400,000
NESMITH, D SCOTT	49,800	52,300	38,500	48,500	52,533
NESTOR, ROBERT I	1,445	3,228	4,092	5,499	3,448
NETTLES JR, VICTOR F	16,065	11,906	968	0	0
NEUHARTH-PRITCHETT, STACEY	0	0	12,375	12,375	14,324
NEWCOMB, HORACE	149,979	808	636	-283	0
NEWELL, STEVEN Y	49,337	28,445	0	0	0
NEWMAN, DAVID H	52,425	87,000	0	657	0
NEWTON, GEORGE LARRY	1,319	104	1,768	121	1,345
NIBBELINK, NATHAN PAUL	0	0	0	44,731	88,550
NICHOLS-ENGLISH, GLORIA J	50,143	0	0	0	0
NICKERSON, STEPHEN C	0	2,000	4,704	57,399	4,292
NICKOLS, SHARON YVONNE	298,494	270,777	216,442	138,494	98,516
NIELSEN, ROBERT B	0	0	0	0	13,645
NIEMI JR, ALBERT W	158,216	145,743	177,124	120,633	194,409
NIST, SHERRIE	1,070,592	2,194,008	364,642	727,362	364,642
NOAKES, JOHN E	25,000	106,391	5,000	0	3,000
NOAKES, SCOTT EDWARD	0	0	0	0	102,939
NOBLET, RAYMOND	84,068	166,000	55,000	622,166	172,131
NOE, JAMES P	8,000	10,000	0	9,000	9,000
NORTHROP, DOUGLAS TAYLOR	40,000	0	0	0	0
NUTE JR, DONALD E	69,990	33,907	32,601	0	60,000
NZENGUNG, VALENTINE ASONGU	-15,202	74,685	66,046	13,000	0
OCONNOR, MARSHA M	0	0	0	0	6,319,000
OCONNOR, PATRICK J	0	0	352,109	411,627	19,994
OETTING, RONALD D	0	0	0	15,000	14,000
OIE, SVEIN	298,520	102,700	38,535	35,287	69,124
OLIEN, MICHAEL D	0	0	0	0	0
OLIVER JR, JOHN E	50,966	12,054	0	0	0
OLMAN, VICTOR	0	100,000	100,000	50,000	0
OLOONEY JR, JOHN A	0	33,622	35,000	66,629	136,194
OLSON, REBECCA M	94,952	79,477	1,420	0	0
ORCHARD, KAREN K	0	0	0	0	0
OREY III, MICHAEL A	0	22,217	60,478	92,666	28,620
ORLANDO, RONALD C	423,820	0	0	0	0
ORPINAS, PAMELA LORETO	115,000	115,000	0	300,000	291,900
ORR, PATSY M	988,192	3,829,866	3,519,873	7,717,286	-1,127,136
ORRILL, CHANDRA	0	0	0	34,094	401,977
ORRILL, CHANDRA H	0	0	63,684	361,129	207,040
ORTEGA, YNES ROSA	0	500,000	0	0	0
OSORIO, RICHARD E	26,394	0	0	0	0
OVERMYER, JAY PAUL	0	0	0	0	30,360
OZBURN, WILLIAM M	2,500	0	0	0	0
OZIAS-AKINS, PEGGY	268,740	148,500	153,052	553,381	196,000
PADILLA, MICHAEL J	917,407	389,539	1,713,703	3,568,516	1,153,551
PAISLEY, PAMELA O	241	369,339	1,713,703	2,300,310	1,155,551
PALARDY, GREGORY J	0	0	0	34,988	0
THE I, ONLOOK I	U	U	U	57,700	U

	FY 03	FY 04	FY 05	FY 06	FY 07
PRIMARY INVESTIGATOR	AMOUNT	AMOUNT	AMOUNT	AMOUNT	AMOUNT
PALMARINI, MASSIMO	320,184	536,778	304,441	0	0
PALMER, LANCE	0	137,358	0	3,388	0
PAN, ZHENGWEI	0	0	0	0	440,313
PANDIT, KAVITA	0	37,000	0	0	0
PARENT, WENDY S	700,497	783,842	0	0	0
PARK, HAN S	49,051	55,398	41,296	5,000	10,248
PARKER, ALBERT J	0	0	0	0	25,119
PARKER, KATHLEEN C	210,692	101,264	0	33,000	12,000
PARKS JR, JOHN D	0	0	0	0	102,091
PARROTT, WAYNE ALLEN	261,675	81,675	429,112	390,694	379,204
PATEL, GORDHAN L	2,379,365	7,168,181	3,281,616	17,830	-690,097
PATERSON, ANDREW H	1,937,367	3,257,789	1,451,259	1,714,193	1,764,465
PAVLAK, THOMAS JAMES	780,796	167,737	14,800	0	0
PAYNE, KAREN A	0	0	96,743	107,953	22,000
PAZ, JOEL O	0	0	0	17,000	15,000
PEARCE, MILA J	0	0	14,620	0	0
PECK JR, HARRY D	0	170,000	0	0	0
PEGG, RONALD	0	0	0	15,000	0
PELLETIER, S WILLIAM	500	0	0	0	0
PELOT, ELIZABETH DEBRAY	0	0	55,000	0	0
PENCE, MELVIN E	0	55,402	62,512	115,078	116,714
PENCE, SHELLEY HOOKS	0	0	0	121,038	190,375
PENNINGS, STEVEN C	-95,435	0	0	0	0
PEREZ, CARLOS A	2,290,719	2,117,594	0	0	0
PERONI, JOHN F	52,734	171,316	55,946	0	0
PERRI III, MATTHEW	10,000	19,350	22,500	21,000	12,000
PERRY, CALVIN DEVON	0	32,000	517,850	40,000	70,000
PESTI, DENISE A	0	192	291	637	491
PESTI, GENE M	11,000	0	10,000	3,405	0
PETERS, PEGGY J	2,142	0	0	0	0
PETERSON JR, DOUGLAS L	0	109,998	154,245	166,716	218,998
PETERSON, CHRIS J	370	73,171	3,480	0	0
PETERSON, DOUGLAS L.	299,912	0	0	0	0
PETERSON, JAMES T	232,032	107,168	22,110	160,454	147,950
PETERSON, JOY	0	34,000	0	35,000	74,266
PHATAK, SHARAD C	23,432	446	9,700	0	0
PHELPS, ROSEMARY ELAINE	5,500	0	0	1,500	2,000
PHILLIPS, DANIEL V	14,574	46,818	151,546	88,782	108,055
PHILLIPS, ROBERT DIXON	117,273	145,239	140,222	130,858	152,913
PHILLIPS, ROBERT S	193,136	191,136	173,968	112,919	114,234
PICKERING, JOHN	3,256	0	0	0	0
PIERCE, JAMES MICHAEL	1,042,878	3,265,998	623,870	1,770,908	2,829,512
PITTMAN, ROY	22,000	0	14,000	0	25,000
PLATT, SIMON R	0	0	0	0	25,000
POCKNEE, STUART	0	3,000	0	15,000	0
PONSOLDT, JAMES F	75,033	0	0	0	12.446
POOLE, GEOFFREY C	0	0	1 770 022	1,000,469	13,446
POON, LEONARD W	3,120	1,650,145	1,779,033	1,990,468	1,584,696
POPIK, VLADIMIR	05 750	101 175	0 21 276	362,156	313,000
PORTER, DAVID	95,759	101,175	21,376	78,000	4,000
PORTER, JAMES W	130,000	59,000	107,000	78,000	39,000
PORTERFIELD, RICHARD L	0	0 27 000	15,000	393,267	580,378
POTTER, WALTER D	0	37,000	15,000	0	0

	FY 03	FY 04	FY 05	FY 06	FY 07
PRIMARY INVESTIGATOR	AMOUNT	AMOUNT	AMOUNT	AMOUNT	AMOUNT
POTTER, WILLIAM GRAY	1,483	124,292	402,332	331,094	290,790
POULSEN, ANNETTE B	96,133	106,438	92,420	82,942	107,928
POWELL, GWYNN M	48,000	0	0	0	0
POWER, ALAN J	0	51,415	54,834	118,982	508,506
PRASSE, KEITH WILLIAM	110,062	100,699	0	0	0
PRATT, LEE H	1,197,445	1,388,790	237,306	8,708	0
PRATT, ROBERT ANTONIO	0	0	0	0	2,500
PRESTEGARD, JAMES	1,532,212	3,020,095	2,418,726	2,355,830	2,690,975
PRINGLE, CATHERINE M	274,931	42,591	153,949	182,768	300,317
PRINGLE, TIMOTHY D	98,600	75,762	15,440	72,601	30,647
PRITHAM, ELLEN	10,000	0	0	0	0
PROFFER, TEDDY	18,115	0	0	0	4,000
PROMISLOW, DANIEL E L	392,826	10,000	230,251	233,384	213,447
PROSTKO, ERIC P	4,500	13,750	31,500	23,000	42,700
PRUSSIA, STANLEY E	55,500	0	0	-2,012	0
PUCKETT, ELIZABETH ANN	8,200	9,000	-597	1,500	0
PUETT, J DAVID	240,784	1,065,179	857,536	390,194	1,288,826
PULLIAM, H RONALD	389,601	0	0	0	0
PURVIS, ALBERT C	232	0	0	0	0
QUINN, FREDERICK DAVID	48,148	42,350	5,000	47,696	24,970
QUIRK, CONSTANCE A	194,565	549,966	0	174,990	0
RADCLIFFE, DAVID E	0	671,560	0	0	0
RADLINSKY, MARYANN G	0	11,950	0	0	0
RAINEY, HAL GRIFFIN	0	15,000	0	0	0
RAINS, GLEN C	90,000	3,500	216,767	146,668	146,668
RAMPACEK, GEORGE B	5,000	4,200	0	0	0
RAMSAY, STEPHEN	0	0	15,300	11,806	0
RANDLE, WILLIAM M	30,500	84,000	50,500	47,000	0
RASHEED, KHALED M	45,754	46,964	0	0	0
RASMUSSEN, TODD CHRISTIAN	0	0	29,851	0	57,217
RAWLINGS, CLARENCE A	0	0	0	23,017	0
RAWLS, RAYTHEON M	0	0	0	725,000	33,500
RAWSON JR, MAC V	1,582,627	1,468,808	1,564,233	1,292,001	125,348
RAYMER, PAUL L	75,968	73,356	123,309	141,583	51,612
RAZOR, JACK E	35,000	66,883	77,478	67,509	80,000
REAVES, RICHARD D	881,495	0	1,045,924	580,673	0
RECESSO, ARTHUR M	0	1,068,559	0	1,480,023	600,000
REDDISH, WARREN ALAN	3,582	0	202.005	0	0
REEVES, DAVID E	386,824	387,964	392,005	387,944	419,420
REEVES, THOMAS C	0	83,616	86,483	55,976	0
REICHERT, WILLIAM T	14.501	7.026	32,003	0	12,000
REITZ, ELIZABETH J REKAYA, ROMDHANE	14,501 0	7,026 7,000	31,996 82,000	140.558	12,000
	20,000	7,000	82,000	149,558 0	84,700
RENZULLI, LINDA A RESURRECCION, ANNA V A	36,000	9,000	0	0	0 267,698
REYNOLDS JR, AARON E	0	52,350	0	0	207,098
REYNOLDS, JEREMY	0		0	0	38,623
RHOADES, ROBERT E	14,964	0 26,288	105,901	107,850	13,807
RICHMOND, FARLEY P	14,964	46,000	54,000	95,984	55,984
RIEGER, MARK W	10,000	3,800	8,500	93,984	0
RILEY, DAVID	53,962	3,800	0,500	9,830	0
RILEY, DAVID G	37,000	83,500	63,436	67,362	113,519
RISSE, LAWRENCE MARK	390,379	556,015	542,563	94,500	764,810
MISSE, LAWRENCE WARK	370,319	550,015	544,503	24,200	704,010

	FY 03	FY 04	FY 05	FY 06	FY 07
PRIMARY INVESTIGATOR	AMOUNT	AMOUNT	AMOUNT	AMOUNT	AMOUNT
RITCHIE, BRANSON W	30,556	44,911	233,454	172,851	144,449
RITZ, CASEY W	58,000	0	0	20,000	21,560
RIVES, JOHN EDGAR	354,840	676,815	0	0	0
ROBACKER, CAROL D	42,400	36,000	40,000	40,000	48,000
ROBB, CLAIRE	0	0	0	0	90,608
ROBERTS, DAVID D	40,089	47,251	41,715	54,228	49,621
ROBERTS, PHILLIP M	11,000	3,000	6,000	53,276	0
ROBERTS, WILLIAM A	148,974	163,444	191,220	138,903	352,080
ROBERTSON, THOMAS PHILLIP	0	359,000	184,000	184,000	353,876
ROBINSON, DAWN T	0	0	0	6,000	150,378
ROBINSON, GREGORY H	1,580,000	500,000	500,000	0	490,000
ROBINSON, MARGARET M	75,000	150,000	135,000	0	0
ROBINSON, ROBERT W	4,910	0	0	0	0
RODGERS, THOMAS F	0	15,000	0	5,000	8,000
ROHANI, PEJMAN	0	516,833	297,200	50,000	99,166
ROJEK, DEAN G	10,362	21,060	21,060	0	0
ROMAN, PAUL M	2,369,561	2,497,786	1,403,539	1,787,278	2,514,393
ROMANEK, CHRISTOPHER S	11,720	30,000	0	94,776	0
RONCOLI, M CARLA	0	0	157,987	0	28,133
ROSEMOND, AMY DAUM	0	256,924	224,900	100,000	0
ROSENBAUM, GEROLD A	12,475	10,000	22,292	575	-409
ROSSI, JOHNNY E	0	3,650	0	2,440	10,641
ROTHERMEL, BETSIE B	0	0	0	2,000	0
RUBERSON, JOHN R	109,700	99,200	90,300	91,594	47,500
RUBIN, DONALD L	35,313	262,334	33,708	48,907	136,296
RUGG, MARY E	141,752	0	0	0	0
RUMELY, ROBERT S	0	126,000	63,000	50,504	50,504
RUPURED, A MICHAEL	561,672	53,880	904,500	-222,243	0
RUSSELL, JOHN THOMAS	569,410	450,422	271,765	546,837	361,932
RUSSELL, SCOTT M	7,200	41,170	10,615	19,350	43,383
RUTER, JOHN M	7,000	49,000	36,000	36,000	30,500
RYLES JR, ROGER C	31	0	0	175,000	150,000
RYMES, BETSY R	179,581	224,156	145,871	351,413	104,485
SABATINI, ROBERT S	0	0	0	0	557,801
SABIA, JOSEPH JOHN	0	0	0	0	41,100
SABIN, MIRIAM	30,000	0	0	0	0
SALIKI, JEREMIAH T	0	0	0	31,250	202,160
SALTZ, DAVID ZUCKER	375,984	154,879	0	0	0
SAMDAHL, DIANE M	0	0	0	0	19,513
SANCHEZ, SUSAN	0	147,200	0	0	39,483
SANDERS, DOROTHEA	0	0	0	0	4,655
SANDERSON, SHERRY	0	24,151	27,949	52,140	0
SANDMANN, LORILEE R	0	0	0	0	22,585
SANFORD, JEFFREY R	125,689	-1,191	0	0	0
SARMIENTO, FAUSTO O	8,265	6,400	14,168	8,348	10,900
SATTERWHITE, DWIGHT	128,600	-38,476	0	61,392	26,600
SAUPE, THEODORE C	0	0	0	0	25,000
SAX, DOV	0	0	0	115,000	37,100
SCANLON, MICHAEL J	330,000	2,100,734	0	2,249,116	-859,418
SCHAEFER III, HENRY F	351,683	418,372	475,809	405,576	384,815
SCHATZBERG, SCOTT J	0	0	0	0	20,000
SCHELL, MARK A	0	186,623	124,415	0	616,602
SCHEMPP, PAUL G	3,496	71,646	83,930	11,100	5,740

PRIMARY INVESTIGATOR	FY 03 AMOUNT	FY 04 AMOUNT	FY 05 AMOUNT	FY 06 AMOUNT	FY 07 AMOUNT
SCHERM, HARALD W	17,200	114,645	1,154,722	22,500	101,263
SCHERZER, JAKOB	0	0	0	52,000	0
SCHIMLECK, LAURENCE ROBERT	500	1,000	2,700	65,000	24,500
SCHLEYER, PAUL VONRAGUE	0	0	80,000	0	0
SCHMIDT JR, WALTER K	35,000	60,000	327,304	173,600	265,991
SCHMIDT, EDITH S	3,479	1,250	12,569	3,758	11,447
SCHMIDT, JOHN P	0	0	0	141,850	0
SCHRAMSKI, HOLLEY W	0	0	553,728	639,887	408,828
SCHREINER, PETER R	23,827	0	0	0	0
SCHROEDER, PAUL A	0	5,400	20,149	0	0
SCHUTTLER, HEINZ-BERND	168,505	0	0	200	0
SCHWANENFLUGEL, PAULA J	0	206,883	587,574	260,909	87,399
SCHWEITZER, SARA HANNAH	67,225	58,925	71,914	66,822	93,083
SCOTT, JOHN L	22,278	0	0	0	0
SCOTT, KENNETH	0	218,303	5,628	0	0
SCOTT, KENNETH ALON	0	0	101,100	-47,302	0
SCOTT, ROBERT A	282,664	337,548	272,350	334,780	307,916
SEAMAN, JOHN C	40,910	31,145	57,015	8,000	0
SEEBOLD JR, KENNETH W	47,250	84,875	17,000	0	0
SELIGMAN, JASON SCOTT	0	0	5,000	183,320	0
SELLERS, HOLLY S	0	0	11,730	10,556	35,190
SELLERS, JACKIE	82,800	74,381	232,545	146,104	178,815
SEYMOUR, ROSE MARY	0	8,300	19,807	0	0
SHAMP, SCOTT A	0	85,000	190,000	40,000	0
SHARITZ, REBECCA R	0	85,505	0	124,491	298,429
SHAW, JUDITH D	0	0	0	40,500	35,000
SHELLMAN, STEPHEN M	0	0	95,036	14,500	116,055
SHELNUTT, JOHN A	0	0	165,000	0	0
SHELTON JR, JAMES LEON	0	0	2,000	0	7,218
SHELTON, ROBIN L	0	373,656	0	124,106	90,385
SHEN, PING	240,730	0	257,600	521,288	506,171
SHEPHERD, JAMES MARSHALL	0	0	0	55,518	242,094
SHEPHERD, JOHN GREENE	0	0	40,300	12,612	87,500
SHEPPARD, DAVID C	21,400	18,282	0	0	8,780
SHERWOOD, JOHN L	8,426	4,087	179,538	0	139,180
SHETH, AMIT P	108,478	265,000	548,216	494,500	-102,295
SHETTERLEY, KAREN R	2,208,844	891,257	561,652	298,793	519,779
SHILLING, DONN G	0	227,456	98,484	340,839	876,511
SHIMKETS JR, LAWRENCE J	3,500	136,500	135,000	135,000	2,000
SHIPLEY, DAVID E	20,000	0	0	0	0
SHIPMAN, KIMBERLY L	72,400	0	0	0	0
SHIVER, BARRY D	158,300	357,525	28,500	316,325	211,375
SHIVER, ERWIN BRUCE	0	0	0	0	117,228
SHOREIBAH, MOHAMED G	0	1,007	576	1	0
SHUMAKER, GEORGE A	60,700	10,000	60,000	0	0
SHUMAN, LARRY M	4,036	1,031	0	0	0
SHURLEY JR, WILLIAM D	9,400	2,900	6,000	12,850	15,000
SIEGESMUND, RICHARD E	7,000	0	0	0	0
SILCOX, RONALD E	0	0	0	0	198,918
SIMONS, RONALD L	799,206	617,461	1,172,844	1,004,744	815,471
SIMPSON JR, EDWARD G	0	0	74,400	0	0
SIMPSON, KATHY JEAN	0	0	0	0	1,875
SINGH, RAKESH K	24,275	57,155	158,574	4,350	0

	FY 03	FY 04	FY 05	FY 06	FY 07
PRIMARY INVESTIGATOR	AMOUNT	AMOUNT	AMOUNT	AMOUNT	AMOUNT
SINHA, ANUJ K	0	0	53,000	48,206	308,280
SIRY, JACEK PIOTR	0	64,950	0	74,990	0
SLAUGHTER, SHEILA	0	0 .,,,,,	0	62,325	224,285
SMAGORINSKY, PETER	9,400	0	0	0	0
SMALLEY, TIMOTHY J	1,000	0	0	5,000	5,000
SMIT, CHRISTIAN J	10,000	0	10,000	10,000	10,000
SMITH JR, ALBERT E	189,612	57,619	0	0	0
SMITH, ANITA PAYNE	404,501	0	531,765	3,485	168,000
SMITH, ARCH D	285,100	190,500	205,503	577,450	132,000
SMITH, CLIFTON LEE	0	34,500	20,800	22,000	22,000
SMITH, E DANIEL	96,870	153,744	147,737	103,552	135,284
SMITH, GEOFFREY DOUGLAS	65,000	234,828	101,300	234,756	119,531
SMITH, JAMES C	0	0	80,968	869	0
SMITH, JERRY A	22,383	-5	0	0	0
SMITH, MARY ALICE	-94,354	126,500	87,545	213,222	-241
SMITH, MATTHEW C	54,105	105,805	5,634	0	0
SMITH, MICHAEL H	37,581	0	0	0	0
SMITH, NATHANIEL B	4,000	6,000	13,000	44,000	18,000
SMITH, SHAVANNOR MICHELLE	0	0	0	109,960	0
SNYDER, HAROLD E	856,902	700,940	698,119	646,926	457,010
SOLOSKI, JOHN R	813,007	1,157,023	144,749	931,478	-180,537
SONG, XIAO	0	0	0	0	10,000
SORNBORGER, ANDREW T	0	0	90,000	220,800	178,664
SPARKS JR, ALTON N	17,500	14,000	22,500	34,500	91,000
SPARKS, BEVERLY	262,629	507,063	166,963	172,342	824,633
SPARKS, DARRELL	2,500	4,500	4,500	0	2,500
SPEARS, V GAYLE	0	0	52,500	48,750	0
SPENCE, SARAH	3,203	97,553	0	0	0
SPIVEY, JULIE D	0	0	0	0	17,500
SPRINGSTON, JEFFREY K	35,076	0	85,185	28,352	40,993
SPRUILL, WILLIAM J	500	0	0	0	0
SPURGEON, EDWARD D	471,020	417,400	180,545	236,607	235,000
SRIVASTAVA, ANUPAM	0	0	356,032	100,000	0
STABB, ERIC V	100,310	182,000	193,820	224,990	110,000
STAFFORD, GEORGE E	262,277	769,000	0	0	38,542
STAHL, STEVEN	1,080,856	0	0	0	0
STAKES, MARY E	8,685	7,600	11,750	29,945	23,770
STALLKNECHT, DAVID E	487,621	388,288	193,576	377,665	1,523,653
STAMMER, CHARLES H	21,000	17,949	20,000	17,037	18,361
STANCIL, PHILLIP C	207,840	70,000	273,000	225,535	176,838
STANGER-HALL, KATHRIN	0	0	0	0	10,000
STAUB, AUGUST WILLIAM	1,500	0	0	0	0
STAUFF, WILLIAM J	0	0	0	1,350	3,920
STEET, RICHARD	0	0	0	0	456,921
STEGELIN, FORREST E	0	1,300	0	2,150	1,000
STEPANAUSKAS, RAMUNAS	0	0	534,311	0	0
STEPHENS, JAMES	0	0	75,000	1,476	0
STEPHENS, JAMES E	2,393,470	2,795,925	3,529,566	3,655,756	3,413,044
STEPHENS, LESTER	37,442	26,276	-98	13,475	9,933
STEPHENSON, MICHAEL G	17,500	13,000	11,522	10,488	0
STEUER, RALPH E	59,910	54,647	50,758	51,857	45,336
STEVENSON, KATHERINE L	0	5,000	13,000	17,000	27,504
STEWART, DEBORAH J	0	63,112	0	0	0

	FY 03	FY 04	FY 05	FY 06	FY 07
PRIMARY INVESTIGATOR	AMOUNT	AMOUNT	AMOUNT	AMOUNT	AMOUNT
STICE, STEVEN L	552,456	1,010,534	711,905	359,072	315,128
STICKNEY, JOHN L	259,018	176,826	134,326	6,000	209,748
STIVERS, TORI L	15,000	0	0	0,000	0
STOKES, GARNETT S	4,148	2,000	0	3,501	22,856
STONEMAN, ZOLINDA	598,687	1,601,124	1,308,055	2,246,096	523,163
STOOKSBURY, DAVID E	0	0	189,906	54,602	0
STRAND, MICHAEL R	236,317	460,250	1,721,996	539,425	143,499
STRANGE, GEORGIA KAY	0	0	0	0	25,000
STRIEPEN, BORIS	253,400	591,192	364,852	613,192	607,723
STRINGHAM, JAMES M	0	0	0	82,516	0
STROJAN, CARL L	0	0	4,454	4,543	4,841
STUFKEN, JOHN	0	3,000	7,152	1,207	28,268
SU, DONG-MING	0	0	184,000	-167,060	0
SUMMERS, ANNE O	343,953	311,360	299,209	387,429	1,427,160
SUMNER, PAUL E	2,050	12,150	37,000	0	7,000
SUN, MING-YI	35,154	40,320	39,976	448,700	0,000
SUTTER, PAUL SHRIVER	0	34,920	22,612	0	0
SUVEG, CYNTHIA M	0	0 .,,,20	0	0	43,372
SWAGLER, ROGER M	6,000	0	0	0	0
SWAN, WILLIAM W	95,639	0	47,458	49,603	51,783
SWANSON, SAMUEL E	10,825	0	0	0	0
SWEANEY, ANNE L	128	48,548	200	62,662	562
SWEENEY, JAMES MICHAEL	0	86,564	90,086	68,077	63,870
SZTAJN, PAOLA	0	0	0	177,101	0
TACKETT, RANDALL L	10,188	0	0	0	396,490
TAHA, THIAB R	15,000	15,000	0	0	18,000
TALARICO, SUSETTE M	0	1,200	-1,000	1,410	21,228
TANKERSLEY, C WAYNE	40,519	190,600	0	0	0
TARLETON, RICK L	1,000,584	705,530	2,445,702	2,061,085	1,777,419
TARRANT, MICHAEL A	67,200	27,744	0	0	0
TAYLOR, BARBARA E	5,000	10,000	0	153,946	0
TAYLOR, ETHAN WILL	310,080	304,080	0	0	0
TAYLOR, KATHRYN C	36,787	23,837	33,937	12,512	9,400
TAYLOR, ROBERT L	8,385	0	0	0	0
TEAL, ROGER K	0	0	0	0	1,800
TERNS, MICHAEL P	347,295	1,252,787	-118,200	872,431	319,861
TERNS, REBECCA	0	0	60,000	60,000	60,000
TERRY JR, ALVIN V	305,838	718,804	639,000	-31,009	0
TESKEY, ROBERT ONEAL	11,091	156,558	125,000	0	0
TESSER, ABRAHAM	68,527	0	0	0	0
THAI, CHI N	20,000	120,000	136,018	0	0
THOMAS, DANIEL L	228,593	0	0	0	0
THOMAS, KECIA M	2,500	0	0	4,000	500
THOMAS, PAUL A	1,880	0	2,500	0	0
THOMAS, SCOTT L	0	0	321,500	0	0
THOMPSON, SIDNEY A	6,314	3,314	64,408	65,581	75,189
THREADGILL, ERNEST DALE	366,400	246,409	67,949	25,298	11,503
TIEMEYER, MICHAEL	0	0	277,836	276,340	0
TILBURG, CHARLES EDWARD	0	29,316	90,148	39,001	0
TIMPER, PATRICIA	4,174	0	2,000	0	0
TINSLEY, KAREN LEE	0	0	75,000	30,645	71,087
TIPPINS, DEBORAH J	0	113,764	75,000	0	0
TOBIN, COURTNEY R	0	0	101,464	0	47,500
10Bit, COOKITELI K	U	U	101,707	U	77,500

PRIMARY INVESTIGATOR	FY 03 AMOUNT	FY 04 AMOUNT	FY 05 AMOUNT	FY 06 AMOUNT	FY 07 AMOUNT
TODD CUDICTINE M	242747	102.760	175 411	0	
TODD, CHRISTINE M	243,747	102,769	175,411	92,000	74.000
TODD, JAMES W	65,365	113,405	82,400	83,000	74,000
TOEWS, MICHAEL D	0	0	1 205 150	200.720	22,000
TOLBERT, PAULA C	165.469	0 52.750	1,305,150	389,739	48,306
TOLEDO, ROMEO T	165,468	53,750	20,000	42,679	30,000
TOLLNER, ERNEST WILLIAM	0	32,000	163,793	11,000	50,000
TOMA, J DOUGLAS	0	32,510	68,622	261,741	10,000
TOMPKINS, STEPHEN M	0	0	100.510	75,000	37,500
TOMPOROWSKI, PHILLIP D	0	0	100,510	91,066	110.910
TORRES-VELEZ, FERNANDO	0	0	94,897	108,220	110,819
TORRES, MANUEL JOHN	028.804	0	0	10,000	0
TRAVIS, JAMES	928,804	285,150	839,995	245,258	127.007
TRIESCHMANN, JAMES S	79,506	38,029	25,643	46,116	137,007
TRIPP JR, D RAY	0	1,000,000	0	0	2 002 022
TRIPP, RALPH A	0	0	319,488	16,065	3,092,933
TSANG, VICTOR	0	28,884	0	0 275	0
TUCKER, BRAM TANGE	0	0	0	9,375	143,111
TURNER, PAMELA R	500.016	195 290	0	0	24,807
TYSON, ANTHONY WILLIE	500,016	485,389	169,551	0	0
TYSON, BOBBY L	173,242	44,500	0	0	15,000
UHL, ELIZABETH W	0	0	5 000	0 25 000	15,000
ULLRICH, SUSANNE	0	0	5,000	35,000	207.000
UNRINE, JASON M	0	0	0	0	397,009
UNSWORTH, DAVID I	0	255 257	20.057	0	50,000
URBAUER, JEFFREY L	0	355,257	29,057	304,846	842,843
USERY, E LYNN	7.479	66,725	0	0	0
UTLEY, PHILIP R	7,478	0	0	0	105 274
VAIL, CYNTHIA O	0	0	0	0	195,274
VALEIKA, STEVEN RAYMOND	0	0	151 227	222 821	10,000
VALENTINE, THOMAS	0	0	151,237	322,831	197,003
VAN IERSEL, MARC W	4,200	8,014	2,100	2,750	463,996
VAN KLEECK, ANNE	65,540	0	0	0	0
VANDER STRAETEN, SARA SHAW	76,000	0	0	22,745	0
VANDER STRAETEN, SARA SHAW	0	101.000	102.492	41,766	68,200
VARELA, ANDREA SOARES	0	101,098	103,482	105,939	0
VEDENOV, DMITRY V	35,164	270.750	0	1 262 404	124.022
VELLIDIS, GEORGE	228,000	370,750	856,972	1,362,404	124,033
VENCILL, WILLIAM K	56,800	9,666	26,500	63,000	15,500
VENDELL BALLE	60,000	24,469	0	0	0
VENDRELL, PAUL F	83,038	2.516	1 705	0	0
VERBRUGGE, JAMES A	82,519	2,516	1,785	0	0
VERMA, BRAHM P	100,714	75.000	0	8,885	-40
VIDYASHANKAR, ANAND N	146,719	75,000	0	0	12.702
VILLEGAS, PEDRO N	10,838	4,797	37,944	6,023	13,703
WACNER JOHN I	1,228	147 200	147 200	1,500	222.872
WAGNER, JOHN J	7,000	147,200	147,200	143,741	222,872
WALKER JERRY T	7,900	7,100	357,908	133,500	1,500
WALKER, JERRY T	434	0	0	0	246.053
WALKER, RANDAL L	352,212	414,186	87,655	113,611	346,053
WALLACE, BROOKE JOHNSON	599.963	292,000	0	0	0
WALLACE, JAMES B	588,862	244,740	238,398	07.505	0 22 226
WALLINGA, CHARLOTTE R	69,926	190,778	98,068	97,595	83,326
WALSER, MARY LUE	24,500	27,000	24,700	29,900	22,100

	FY 03	FY 04	FY 05	FY 06	FY 07
PRIMARY INVESTIGATOR	AMOUNT	AMOUNT	AMOUNT	AMOUNT	AMOUNT
WALTERS, TRACY R	15,108	0	16	0	0
WALTZ JR, FREDDIE CLINTON	55,200	19,500	68,695	78,032	66,300
WANG, BI-CHENG	8,356,759	8,178,759	7,625,048	5,935,509	459,657
WANG, LIANCHUN	0	0	0	0	185,000
WARD, CYNTHIA R	0	0	0	78,502	14,976
WARES, JOHN P	0	0	0	8,280	9,430
WARREN, ROBERT JOE	40,000	200,681	98,494	0	86,346
WARRENFELTZ, SUSANNE	0	0	0	49,500	0
WATKINS, KAREN E	0	0	25,000	7,136	24,241
WEAVER, JACE	0	0	0	8,000	0
WEBER, JOHN ALAN	889	192	36	0	0
WEBSTER, A BRUCE	0	14,835	0	24,970	0
WEBSTER, THEODORE M	5,000	0	0	0	0
WELCH, ROY ALLEN	540,131	478,345	133	0	109
WELLS, MARVIN LEONARD	0	0	4,000	0	3,000
WELLS, PHYLLIS C	5,136	4,095	819	28,563	82,388
WELLS, ROBERT LANCE	0	50,000	50,000	205,509	561,099
WELTER, DAVIN K	79,316	80,721	10,188	0	0
WENGER, JEFFREY B	0	15,000	0	0	0
WESSLER, SUSAN R	992,030	987,216	1,012,212	0	1,391,346
WEST, JOE WILLIAMSON	88,000	350	8,000	57,200	53,827
WEST, LARRY T	79,853	104,205	69,310	70,637	183,276
WEST, LYNDON MICHAEL	0	0	0	205,000	472,625
WESTERFIELD, ROBERT R	329	0	0	0	0
WESTPHELING, JANET	111,500	0	20,000	0	0
WETZSTEIN, HAZEL Y	21,750	30,892	14,850	63,650	39,000
WHITE, DOROTHY YAZIDAH	0	0	0	0	77,616
WHITE, FREDDIE C	201	0	0	7,000	7,000
WHITE, REBECCA H	0	0	0	0	159,000
WHITE, ROGER LEE	0	178,963	0	0	0
WHITESIDE, JERRY E	0	0	0	0	212,405
WHITFORD, ANDREW BRUCE	0	0	10,885	0	0
WHITMAN, WILLIAM B	97,000	393,153	0	752,181	113,591
WHITNEY, JAMES A	4,814	0	0	0	0
WHORTON JR, JOSEPH WILLIAM	440,643	301,060	0	0	0
WIARDA, HOWARD J	0	0	0	2,000	0
WICKER, LOUISE	17,950	11,375	190,000	800	50,000
WICKLEIN, ROBERT C	125,946	38,188	155,371	195,863	196,982
WIEGEL, JUERGEN KW	237,513	274,843	295,089	209,345	254,939
WIGGINS, JOHN R	295,972	303,635	0	0	0
WILL JR, RODNEY EDWARD	0	0	3,500	-11,894	0
WILLIAMS-WOODWARD, JEAN	45,313	44,500	72,000	190,426	143,726
WILLIAMS, ANNE	32,995	34,230	30,363	30,947	49,272
WILLIAMS, DAVID SALTER	0	0	0	2,160	0
WILLIAMS, HUGH R	0	0	0	0	2,200
WILLIAMS, JOHN MARK	60,000	70,005	69,500	61,900	50,000
WILLIAMS, JONATHAN H	2,434,401	2,500,000	2,500,000	2,550,000	2,070,000
WILLIAMS, MARK A	89,200	0	0	0	0
WILLIAMS, PHILLIP L	23,712	32,351	314,038	47,049	56,556
WILLIAMS, ROBERT L	220,000	129,441	0	0	0
WILLIAMS, SCOTT E	20,312	0	0	0	24,714
WILLIAMS, SCOTT T	10,000	10,000	26,347	913	10,266
WILLIAMS, SCOTT I	10,000	10,000	-0,0	715	10,200

	FY 03	FY 04	FY 05	FY 06	FY 07	
PRIMARY INVESTIGATOR	AMOUNT	AMOUNT	AMOUNT	AMOUNT	AMOUNT	
WILLIAMSON, GAIL M	558,202	533,068	569,565	567,103	570,669	
WILLIAMSON, LISA H	0	0	0	0	44,495	
WILLINGHAM, LARRY	13,706	13,907	0	0	0	
WILLINGHAM, LARRY G	53,834	0	0	0	0	
WILLIS, JUDITH H	0	289,680	294,400	287,482	279,144	
WILNER, GABRIEL M	-4,000	0	0	0	0	
WILSON JR, DAVID MERL	166,849	100,750	46,970	0	0	
WILSON, GRACE HEATHER	0	7,041	135,109	0	0	
WILSON, JAMES W	357,930	0	0	0	0	
WILSON, JEANNA L	179,961	15,344	30,000	0	40,000	
WILSON, MARK G	0	13,500	13,091	23,420	1,800	
WILSON, PATRICIA A	1,669,799	2,361,720	2,183,126	2,316,469	1,844,900	
WIMBERLY, MICHAEL C	43,272	0	124,690	-61,241	0	
WINDAL, FLOYD W	0	0	0	42,942	21,394	
WINN, RICHARD N	555,622	181,300	58,905	139,650	22,645	
WOODS, ROBERT J	769,964	268,948	220,800	215,611	0	
WORKMAN, SARAH WEEMS	0	0	53,115	0	0	
WORLEY, JOHN W	111,323	71,500	70,000	70,000	70,300	
WRIGHT, ELIZABETH R	0	0	0	11,163	0	
WRIGHT, JAMES EARL	87,558	54,453	0	0	99,105	
WRIGLEY, STEVEN W	257	0	0	0	407,535	
WYATT, ROGER D	22,500	0	0	0	0	
WYLD, SANDRA J	219,590	0	0	0	0	
XU, YING	0	1,487,836	648,463	346,715	2,086,817	
YABSLEY, MICHAEL JOHN	0	0	47,146	221,250	135,550	
YAGER, PATRICIA L	141,856	106,704	100,374	0	0	
YANG, CHARLES Q	85,000	87,290	67,130	25,000	0	
YE, ZHENG-HUA	210,000	220,000	0	110,000	140,434	
YEANY JR, RUSSELL H	62,962	0	0	0	0	
YEGIDIS, BONNIE L	0	0	0	0	0	
YEN, WILLIAM M	4,620	5,000	115,000	54,203	39,604	
YORK, WILLIAM S	0	188,250	0	0	0	
YOUNGQUIST, JAMES LYSLE	14,894	-1,697	0	42,000	0	
ZABORSKY, VICTOR L	0	0	36,000	28,800	0	
ZAVALA, GUILLERMO	0	46,402	0	0	0	
ZHANG, CHUANLUN	376,824	0	297,086	322,327	189,507	
ZHANG, GUIGEN	49,500	25,000	0	0	0	
ZHAO, SHAYING	0	0	0	130,000	850,000	
ZHAO, TONG	0	0	0	0	0	
ZHAO, YIPING	25,000	1,051,000	106,000	370,917	898,220	
ZIMDARS, RICHARD L	0	0	6,890	6,438	9,869	
ZINKHAN, GEORGE M	386,874	385,978	147,508	266,653	261,170	
ZOMLEFER, WENDY B	0	0	320,299	60,614	0	
TOTAL	230,705,674	227,838,844	222,400,760	208,462,262	220,908,939	

### FUNDED FACULTY RESEARCH GRANTS

(Excluding Senior Fculty Research Grants)
FY 2007

First Name	Last Name	Title
Alex Kojo	Anderson	Diabetes, Pregnancy Outcome and Body Composition Changes
Robert	Arnold	Small Animal Models of Primary and Metastatic Prostate and Breast Tumors Expressing Green Fluorescent Protein; Evaluation of Novel Drug Carriers
J. Maria	Bermudez	Terapia Familiar en Espanol: Extending Clinical Service and Research for Monolingual Latinos
Cathleen	Brown	Chronic Ankle Instability: Comparing Time to Stabilization and Variability in Mechanically and Functionally Unstable Ankles
Ashley	Calabria	The Tablet PC: Making Connections Between Hand and Computer Graphics
Prasant	Doshi	Individual Decision Making in Large-Scale and Uncertain Multi-Agent Settings
John	Drake	Daphnia Longevity in Fluctuating Environments
Azza	El-Remessy	Neuroprotective Effects of Statin in Early Diabetic Retinopathy
Chad D.	Fertig	Quantum Simulation with Spinor BECs
Monica/Angela	Gaughan/Fertig	Smoking and Pregnancy Outcomes Among Young Adults
Yan	Geng	Directing Stem Cell Differentiation by Macromolecular Self-assemblies
Dionne	Godette	Alcohol Intake and Elevated Blood Pressure Among College Students
Gary	Green	To Examine Differences Between Hispanic and White Park Users in Relation to Their Recreational Activities and Preferences for Public Land Management
Christine	Harold	Designing Rhetoric: Mass Consumption and Sustainability in the Age of Aesthetics
Rene	Jagnow	Changing Perceptions: The Role of Psychology and Philosophy of Perception in the Emergence of Logical Positivism
Woncheol	Jang	Functional Data Analysis with Application to Bioinformatics
Amy	Johnson	Literacy Learning in a Rural Community in the Southeastern United States
Keely	Jones	Mapping Georgia's Nonprofit Sector
Peter	Jutras	The Benefits of Adult Instrumental Study as Self-Reported by Community Band Participants
Caner	Kazanci	Analysis and Control of Ecological Networks Through Innovative Computational Techniques
Nadia	Kellam	Systems Based Engineering Education: Exploring Distributed Cognition
Yong-Kyu	Kim	QTL Analysis of Sexual Isolation Between Drosophila pseudoobscura Subpopulations
Kimberly	Klonowski	Visualization of the Fate of Memory CD8 T Cells in the Liver

Marcus	Lay	Synthesis and Electronic Characterization of Solution-Cast 2-Dimensional Networks of Carbon Nanotubes
Jung Sun	Lee	Food Environment and Fruit and Vegetable Consumption of Older Adults in Northeast Georgia
Clay	Lents	Role of Kisspeptin in Regulating Gene Expression in the Hypothalamus of the Rodent
Ari Daniel	Levine	A Sense of Place: Cultural Memory and Urban Space in Song Dynasty Kaifeng
Denise Clark	Lewis	Intergenerational Exchanges as Survival Strategies: Cambodian Grandmothers Raising Grandchildren as a Consequence of HIV/AIDS
Timothy	Long	Antibiotic Analogs of Leinamycin
Angel Nicolas	Lucero	Narration and Critique in the Works of Juan Jose Saer
Richard	Menke	Poetry, Memory and Media from Wordsworth to Whitman
Olivia	O'Neill	Emotions in Organizations
April	Peters	An Examination of In-Service Support for African American Female Early Career Principals in an Urban School District
Adam	Sabra	Provincial Politics and Family History in Ottoman Egypt
Jakob	Scherzer	Equine Embryo Transfer - A New Approach to Cryopreservation by Vitrification after Blastocyst Micromanipulation
Xiao	Song	Statistical Methods for High-Dimensional Gene Expression Data with Survival Outcome
Mariana	Souto-Manning	Project SEED (Schooling for Equity and Educational Diversity)
Cynthia	Suveg	Emotional Development in Children: Socialization Effects and Links to Psychopathology
Susan	Tanner	Market Integration, Parental Knowledge and Childhood Patterns of Infectious Disease in Lowland Bolivia: A Preliminary Investigation
Pamela	Turner	Consumer Beliefs and Energy Conservation Practices: Assessing the Impact of Market Incentives and Information
Elizabeth	Uhl	Identification and Targeted siRNA Inhibition of Host Genes to Block FIV Infection
Lianchun	Wang	Genetic Study of Endothelial Heparan Sulfate in Blood Coagulation
Bingqian	Xu	An AFM-based Lable-less, Fast Single Molecule Recognition Technique
Andrew	Zawacki	*Mon Laurent* as *My Laurent*: Translating Sebastien Smirou
Qun	Zhao	A Device for Calibrating Functioning Magnetic Resonance Imaging

#### **FY07 ISSUED INTELLECTUAL PROPERTY**

#### **Plant Variety Protection Certificates**

200500089 "McIntosh" Wheat Jerry W. Johnson. Department of Crop and Soil Sciences

200600059 "Georgia-05E" Peanut William D. Branch, Department of Crop and Soil Sciences

200600276 "951079-2E31" Wheat Jerry W. Johnson. Department of Crop and Soil Sciences G. David Buntin, Department of Entomology

#### **Plant Patents**

PP167556 Blueberry Plant Called "Palmetto" D. Scott Nesmith, Department of Horticulture Arlen D. Draper, USDA

PP16917 Crapemyrtle Plant Named "Gamad I" Michael A. Dirr, Department of Horticulture

PP17169 *Hydrangea macrophylla* Plant named "Blushing Bride" Michael A. Dirr, Department of Horticulture

PP17171 Crapemyrtle Plant Named "GAMAD III" Michael A. Dirr, Department of Horticulture

PP17216 Crapemyrtle Plant Named "GAMAD II" Michael A. Dirr, Department of Horticulture

PP17219 Crapemyrtle Plant Named "GAMAD IV" Michael A. Dirr, Department of Horticulture

PP17300 Rabbiteye Blueberry Called "Ochlockonee" D. Scott Nesmith, Department of Horticulture Arlen D. Draper, USDA

PP17411 Crapemyrtle Plant Named "GAMAD V" Michael A. Dirr, Department of Horticulture

PP17728 *Pennisetum purpureum* Plant Named "Princess" Wayne W. Hanna, Department of Crop and Soil Sciences John M. Ruter, Department of Horticulture

#### **Trademarks**

3,130,286 Video Anywhere

3,236,822 Linde Armstrong Cleome

#### **US Patents**

7,122,516 Stabilized Bioactive Peptides and Methods of Identification, Synthesis and Use Elliot C. Altman, Biological and Agricultural Engineering

7,129,390 Exogenous Proteins Expressed in Avians and Their Eggs Robert D. Ivarie, Julie Morris, and Guodong Liu, Department of Genetics Alex Harvey, Jeffrey C. Rapp, and Pramod Sutrave, Avigenics

7,148,040 Rapid Production of Monoclonal Antibodies Richard B. Meagher, Department of Genetics

7,217,420 *Mycoplasma gallisepticum* Formulation Stanley H. Kleven and Naola Ferguson, Department of Population Health

# Technology Commercialization Office 2007 Licensing & Intellectual Property Protection Summary & Five Year Summary

Fiscal Year	Invention Disclosures Received	U.S. Patent Applications Filed	U.S. Patent Applications Issued	Total Options and Licenses Executed	License Income
2003	86	100	36	96	\$4,183,290
2004	110	70	17	71	\$8,686,532
2005	100	53 ¹ (95)	$20^{2}$	59	\$12,976,205 ³
2006	112	55 ¹ (94)	$13^{2}$	34	\$15,133,783
2007	112	68 ¹ (98)	$18^{2}$	89	\$16,156,819 ⁴

This summary is determined by using the definitions of the Association of University Technology Managers (AUTM) Annual Licensing Survey.

Starting with AUTM 2005 Licensing Survey, "<u>Applications Filed</u>" was changed to mean only the first application for an invention. Prior to 2005 the AUTM Survey "<u>Applications Filed</u>" included continuation and divisional patent applications which are applications filed as derivatives of earlier patent applications.

² The definition of "<u>Patents Issued</u>" changed with the 2005 AUTM Survey in the same manner as described in footnote ¹.

³ Ranked 24th among 150 U.S. public & private university respondents to the AUTM 2005 Licensing Survey.

⁴ The 2007 AUTM Licensing Survey has not yet taken place.

## MAJOR COLLEGE & DEPARTMENT BY PROJECT TYPE FY 2007

	GENER	AL - RSCH	AGI	RICULTURE	INST	RUCTION	PUBLI	C SERVICE	COOP	EXTENSION	-	TOTAL
DEPARTMENT	CNT	AMOUNT	CNT	AMOUNT	CNT	AMOUNT	CNT	AMOUNT	CNT	AMOUNT	CNT	AMOUNT
	_											
COLL OF AGRIC & ENV SCI - AES			_		_		_	_	_			
AG & APPLIED ECON RSCH COLLEGE	1	25,000		143,969	0	0	0	0	0	0	6	168,969
AG & APPLIED ECON RSCH GEORGIA	0	0		293,923	0	0	0	0	0	0	7	293,923
ANIMAL SCIENCE RSCH COASTAL	1	12,420		170,115	0	0	0	0	0	0	17	182,535
ANIMAL SCIENCE RSCH COLLEGE	0	0	39	808,976	0	0	0	0	0	0	39	808,976
ASSIST DEAN'S OFF - COASTAL	0	0	-	252,874	0	0	0	0	0	0	1	252,874
ASSIST DEAN'S OFF - GEORGIA	0	0		2,839,831	1	15,000	0	0	0	0	19	2,854,831
ASSOC DEAN'S OFF RESEAR GENERAL	0	0	_	8,127,145	0	0	0	0	0	0	2	8,127,145
BIOLOGICAL AG ENG RSCH COASTAL	0	0	9	103,000	0	0	0	0	0	0	9	103,000
BIOLOGICAL AG ENG RSCH COLLEGE	0	0	13	169,437	0	0	0	0	0	0	13	169,437
BIOLOGICAL AG ENG RSCH GEORGIA	0	0	13	453,996	0	0	0	0	0	0	15	453,996
CENTER FOR FOOD SAFETY-GEORGIA	0	0	26	892,208	0	0	0	0	0	0	26	892,208
CROP & SOIL SCIENCES COASTAL	0	0	28	1,334,545	0	0	0	0	0	0	28	1,334,545
CROP & SOIL SCIENCES COLLEGE	0	0	28	2,509,499	0	0	0	0	0	0	28	2,509,499
CROP & SOIL SCIENCES GEORGIA	0	0	28	652,080	0	0	0	0	0	0	28	652,080
CTR APPLIED GEN TECH - COLLEGE	1	590	33	2,858,123	0	0	0	0	0	0	34	2,858,713
CTR OF AGRIBUS AND ECO DEVEL	0	0	1	9,500	0	0	0	0	0	0	1	9,500
DEAN & DIRECTORS OFFIC GENERAL	0	0	1	20,000	0	0	0	0	0	0	1	20,000
ENTOMOLOGY RESEARCH COASTAL	0	0	42	472,163	0	0	0	0	0	0	42	472,163
ENTOMOLOGY RESEARCH COLLEGE	0	0	46	1,984,223	0	0	0	0	0	0	46	1,984,223
ENTOMOLOGY RESEARCH GEORGIA	0	0	23	240,681	0	0	0	0	0	0	23	240,681
ENVIRONM HEALTH SCI COLLEGE	0	0	0	234,584	0	0	0	0	0	0	0	234,584
FOOD SCI & TECHNOLOGY COLLEGE	0	0	10	234,335	0	0	0	0	0	0	10	234,335
FOOD SCI & TECHNOLOGY-GEORGIA	0	0	10	504,211	0	0	0	0	0	0	10	504,211
GENERAL EXPENSE COASTAL	0	0	19	1,125,692	0	0	0	0	0	0	19	1,125,692
HORTICULTURE RESEARCH COASTAL	0	0	15	291,082	0	0	0	0	0	0	15	291,082
HORTICULTURE RESEARCH COLLEGE	0	0	41	725,249	0	0	0	0	0	0	41	725,249
HORTICULTURE RESEARCH GEORGIA	0	0	9	106,533	0	0	0	0	0	0	9	106,533
MOUNTAIN RSCH & ED CTR GEORGIA	0	0	2	40,655	0	0	0	0	0	0	2	40,655
OFF OF GLOBAL PROGRAMS - RSCH	0	0	5	2,415,054	0	0	0	0	0	0	5	2,415,054
OFFICE OF COLLEGE ADVANCEMENT	0	0	0	0	2	32,000	0	0	0	0	2	32,000
PHYSICAL PLANT COASTAL	0	0	6	117.228	0	0	0	0	0	0	6	117,228
PLANT PATHOLOGY RESEARCH	0	0	22	425,359	0	0	0	0	0	0	22	425,359
PLANT PATHOLOGY RESRCH GEORGIA	0	0	22	176,645	0	0	0	0	0	0	22	176.645
PLANT PATHOLOGY RSCH COASTAL	Ő	0	45	846,186	0	0	0	0	0	0	45	846,186
POULTRY SCIENCE RSCH COLLEGE	0	0	28	224,781	0	0	0	0	0	0	28	224,781
TIFTON - INSTRUCTION	0	0	0	0	1	91.033	0	0	0	0	1	91,033
THE TOTAL MINISTER CONTROL	3	38.010	-	31,803,882	4	138,033	0	0		0	622	31,979,925

	GENERA	L - RSCH	AGRI	CULTURE	INST	TRUCTION	PUBL	IC SERVICE	COOP	PEXTENSION		TOTAL
DEPARTMENT	CNT	AMOUNT	CNT	AMOUNT	CNT	AMOUNT	CNT	AMOUNT	CNT	AMOUNT	CNT	AMOUNT
COLL OF AGRIC & ENV SCI - GEN												
AG. LEAD, EDUC & COMM	0	0	0	0	2	223,435	0	0	0	0	2	223,435
ASSOC DEAN'S OFF ACADEMIC AFFAI	0	0	0	0	1	10,000	0	0	0	0	1	10,000
BIOLOGICAL AGRICUL ENGINEERING	0	0	0	0	3	6,357	0	0	0	0	3	6,357
CROP & SOIL SCIENCES	4	666	0	0	0	0	0	0	0	0	4	666
ENTOMOLOGY	3	27,000	0	0	3	14,200	0	0	0	0	6	41,200
ENVIRONMENTAL HEALTH SCI	14	900,223	0	0	1	16,556	0	0	0	0	15	916,779
EXTENSION FAMILY & CONSUMER SC	1	20,000	0	0	0	0	18	2,397,622	0	0	19	2,417,622
HORTICULTURE	0	0	0	0	1	145,781	0	0	0	0	1	145,781
OFF OF GLOBAL PROGRAMS - INST	0	0	0	0	3	91,666		0	0	0	3	91,666
POULTRY SCIENCE	1	14,452	0	0	0	0	0	0	0	0	1	14,452
TOOSIKI SOLENOS	23	962,341	0	0	14	507,995	18	2,397,622	0	0	55	3,867,958
COLL OF JOURNALISM & MASS COMM												
COLL OF JOURNALISM & MASS COMM	6	41,471	0	0	11	-81,819	5	1,406,331	0	0	22	1,365,983
	6	41,471	0	0	11	-81,819	5	1,406,331	0	0	22	1,365,983
COLLEGE OF ARTS & SCIENCES												
ANTHROPOLOGY	14	385,229	0	0	5	103,347	2	17,000	0	0	21	505,576
ART	0	0	0	0	9	89,292	0	0	0	0	9	89,292
ARTIFICIAL INTELLIGENCE CENTER	2	60,000	0	0	0	0),2)2	0	0	0	0	2	60,000
ARTS & SC-SPECIAL PROGRAMS	0	00,000	0	0	1	84,000	0	0	0	0	1	84,000
ARTS & SCIENCES - DEAN'S OFFICE	0	0	0	0	5	72,055	3	4,000	0	0	8	76,055
BIOCHEMISTRY & MOLECULAR BIOL	53	7,652,317	0	0	0	0	2	-6,102	0	0	55	7,646,215
BIOLOGICAL SCIENCES	1	2,482	0	0	0	0	0	0,102	0	0	1	2,482
CELLULAR BIOLOGY	19	3,539,940	0	0	0	0	0	0	0	0	19	3,539,940
CHEMISTRY	28	2,811,483	0	0	1	18,361	1	60,566	0	0	30	2,890,410
COMPUTER SCIENCE	5	273,401	0	0	0	0,501	0	00,500	0	0	5	273,401
CTR FOR COMP QUANTUM CHEMISTRY	1	346,362	0	0	0	0	0	0	0	0	4	346,362
CTR FOR REMOTE SENSE & MAP SCI	2	5,109	0	0	0	0	0	0	0	0	2	5,109
DANCE	0	3,109	0	0	0	0	1	3,320	0	0	1	3,320
DRAMA AND THEATRE	0	0	0	0	3	32,541	0	3,320	0	0	3	32,541
ENGLISH	2	21,500	0	0	14	158,337	0	0	0	0	16	179,837
	29	3,539,004	0	0		· ·	0	0	0	0	29	
GENETICS GEOGRAPHY	29 11	3,339,004	-	0	Ü	0	-	0	v	0		3,539,004
			0	0		0	0	0	0	0	11	344,174
GEOLOGY	2	111,701	0	0	0	O	0	0	0	-	2	111,701
HISTORY	2	47,201	0	0	8	120,452	0	0	0	0	10	167,653
HUGH HODGSON SCHOOL OF MUSIC	0	900.270	0	0	13	128,550	0	0	0	0	13	128,550
MATHEMATICS MICROPHOLOGY	10	809,370	0	0	4	73,413	U	0	0	0	14	882,783
MICROBIOLOGY MUSEUM OF NATURAL HISTORY	23	3,134,217	0	0	0	0	0	21.740	0	0	23	3,134,217
MUSEUM OF NATURAL HISTORY	2	97,449	0	0	0	0	2	21,749	0	0	4	119,198

	GENE	RAL - RSCH	AGR	CULTURE	INS	TRUCTION	PUBL	IC SERVICE	COOP	EXTENSION		TOTAL
DEPARTMENT	CNT	AMOUNT	CNT	AMOUNT	CNT	AMOUNT	CNT	AMOUNT	CNT	AMOUNT	CNT	AMOUNT
						0		• • •			• 0	
PHYSICS AND ASTRONOMY	27	2,191,365	0	0	1	872	1	200	0	0	29	2,192,437
PLANT BIOLOGY	25	2,706,798	0	0	2	260,810	0	0	0	0	27	2,967,608
PSYCHOLOGY	11	513,180	0	0	1	39,000	0	0	0	0	12	552,180
RELIGION	0	0	0	0	2	12,869	0	0	0	0	2	12,869
SCHOOL OF MARINE PROGRAMS	21	1,747,528	0	0	0	0	0	0	0	0	21	1,747,528
SOCIOLOGY	2	48,623	0	0	0	0	0	0	0	0	2	48,623
SPEECH COMMUNICATION	0	100.260	0	0	0	0	1	4,857	0	0	1	4,857
STATISTICS	2 297	108,268 30,496,701	0	0	0 69	0 1,193,899	0 13	105,590	0	0	2 379	108,268 31,796,190
COLLEGE OF EDUCATION												
COLLEGE OF EDUCATION COMM SCI & SPECIAL ED	5	651,533	0	0	3	430,222	2	168,324	0	0	10	1,250,079
COUNSELING & HUMAN DEVEL	5	15,437	0	0	1	2,000	7	73,332	0	0	9	90,769
ED PSYCHOLOGY & INST TECH	7	102,499	0	0	2	26,620	0	73,332	0	0	9	129,119
EDUCATION - DEAN'S OFFICE	9	862,998	0	0	8	3,351,487	21	4,186,221	0	0	38	8,400,706
ELEMENTARY & SOCIAL STUDIES	0	002,990	0	0	2	91,836	0	4,160,221	0	0	2	91,836
KINESIOLOGY	17	619,795	0	0	4	85,740	0	0	0	0	21	705,535
LANGUAGE & LITERACY ED			-	0	-			0	Ü	Ŭ	11	
	3 4	101,121	0	0	8	170,105 0	0 2	210.599	0	0		271,226
LIFELONG ED, ADMIN & POLICY MATHEMATICS & SCIENCE ED	•	23,384 1,922,516	0	0	1	0	0	219,588	0	0	6	242,972
WKFORCE LEADERSHIP & SOC FND	2	1,922,310	0	0	1	0	-	90,784	0	0	5	1,922,516 287,766
WAFORCE LEADERSHIP & SOC FND	49	4,496,265	0	0	0 29	4,158,010	4 36	4,738,249	0	0	114	13,392,524
COLLEGE OF ENVIRONMENT &DESIGN												
COLLEGE ENVIRONMENT & DESIGN	0	0	0	0	1	17,433	0	0	0	0	1	17,433
SCHOOL OF ENVIRONMENTAL DESIGN	0	0	0	0	3	7,914	3	230,811	0	0	6	238,725
	0	0	0	0	4	25,347	3	230,811	0	0	7	256,158
COLLEGE OF FAMILY & CONSUM SCI												
CHILD & FAMILY DEVELOPMENT	1	2,055	0	0	0	0	14	708,470	0	0	15	710,525
COLLEGE OF FAMILY & CONSUM SCI	1	17,000	0	0	9	39,564	2	18,600	0	0	12	75,164
FOOD & NUTRITION	6	596,868	0	0	2	26,665	9	281,332	0	0	17	904,865
HOUSING & CONSUMER ECONOMICS	10	74,232	0	0	3	23,450	4	61,992	0	0	17	159,674
INST ON HUMAN DEV & DISABILITY	0	0	0	0	0	0	8	523,163	0	0	8	523,163
TEXTILES, MERCH. AND INTERIORS	5	20,500	0	0	1	1,500	0	0	0	0	6	22,000
,	23	710,655	0	0	15	91,179	37	1,593,557	0	0	75	2,395,391
COLLEGE OF PHARMACY												
CLINICAL AND ADMIN PHARMACY	8	636,722	0	0	3	70,944	3	483,990	0	0	14	1,191,656
COLLEGE OF PHARMACY	2	0	0	0	16	443,282	14	42,800	0	0	32	486,082
PHARMACEUTICAL & BIOMED SCIENC	34	3,880,007	0	0	2	81,000	0	0	0	0	36	3,961,007
	44	4,516,729	0	0	21	595,226	17	526,790	0	0	82	5,638,745

DED A DELMENTE	GENE	RAL - RSCH	AGRI	CULTURE	INST	RUCTION	PUBL	IC SERVICE	COOP	EXTENSION	7	ΓΟΤΑL
DEPARTMENT	CNT	AMOUNT	CNT	AMOUNT	CNT	AMOUNT	CNT	AMOUNT	CNT	AMOUNT	CNT	AMOUNT
	_											
COLLEGE OF PUBLIC HEALTH												
COLLEGE PUBLIC HEALTH DEAN OFF	1	0	0	0	-	0	0	0	0	0	1	0
EPIDEMIOLOGY & BIOSTATISTICS	1	0	0	0	0	0	0	0	0	0	1	0
GERONTOLOGY	3	1,657,449	0	0	2	22,000	0	0	0	0	5	1,679,449
HEALTH POLICY AND MANAGEMENT	4	276,108	0	0	1	23,117	0	0	0	0	5	299,225
HEALTH PROMOTION & BEHAVIOR	6	688,941	0	0	0	0	2	359,635	0	0	8	1,048,576
	15	2,622,498	0	0	3	45,117	2	359,635	0	0	20	3,027,250
COLLEGE OF VETERINARY MEDICINE												
ANATOMY AND RADIOLOGY	3	362,989	0	0	0	0	0	0	0	0	3	362,989
ATHENS DIAGNOSTIC LAB	4	86,426	0	0		0	11	356,529	0	0	15	442,955
DIAGNOSTIC LABS STAFF BENEFITS	0	0	0	0	-	0	1	0	0	0	1	0
INFECTIOUS DISEASES	30	5,754,251	0	0	-	0	0	ő	0	0	30	5,754,251
LARGE ANIMAL MEDICINE	9	609,368	0	0	-	0	0	0	0	0	9	609,368
PATHOLOGY	17	302,894	0	0		99,139	0	0	0	0	23	402,033
PHYSIOLOGY AND PHARMACOLOGY	14	1,178,623	0	0		0	0	ő	0	0	14	1,178,623
POPULATION HEALTH	33	3,029,877	0	0	-	0	5	536,134	0	0	38	3,566,011
SMALL ANIMAL MEDICINE	26	1,199,329	0	0	-	0	0	0	0	0	26	1,199,329
TIFTON DIAGNOSTIC LAB	1	17,168	0	0		0	1	0	0	0	2	17,168
VETERINARY MEDICINE-DEAN'S OFF	37	1,872,218	0	0		96,008	1	10,000	0	0	42	1,978,226
WILDLIFE DISEASE STUDY	10	1,360,544	0	0	0	90,008	12	1,070,848	0	0	22	2,431,392
WIEDER'E DISEASE STOD I	184	15,773,687	0	0	10	195,147	31	1,973,511	0	0	225	17,942,345
	_											
COOPERATIVE EXTENSION SERVICE		0	0	0	0	0	0	0	2	1 6 000	2	1,6,000
AG & APPLIED ECONOMICS-CES	0	0	0	0	-	0	0	0	2	16,000	2	16,000
ANIMAL SCIENCE - CES	0	0	0	0	0	0	0	0	7	227,379	7	227,379
ASSISTANT DEAN/GRIFFIN CAMPUS	0	0	0	0	0	0	0	0	7	1,199,678	7	1,199,678
ASSOC DEAN FOR EXTENSION	0	0	0	0	0	0	0	0	12	632,099	12	632,099
BIOLOGICAL AG ENG-CES	0	0	0	0	0	0	0	0	23	1,473,812	23	1,473,812
CAES BUSINESS OFFICE-CES	0	0	0	0	0	0	0	0	1	21,966	1	21,966
CONTINUING EDUCATION - CES	0	0	0	0	0	0	0	0	2	35,000	2	35,000
CROP AND SOIL SCIENCES-CES	0	0	0	0	0	0	0	0	67	899,467	67	899,467
ENTOMOLOGY-CES	0	0	0	0	0	0	0	0	52	1,185,561	52	1,185,561
EXT FAMILY & CONSUMER SCI	0	0	0	0	0	0	0	0	6	6,986,649	6	6,986,649
HORTICULTURE-CES	0	0	0	0	0	0	0	0	11	189,885	11	189,885
NORTHEAST DISTRICT - CES	0	0	0	0	0	0	0	0	19	314,496	19	314,496
NORTHWEST DISTRICT - CES	0	0	0	0	0	0	0	0	32	983,084	32	983,084
OFF OF GLOBAL PROGRAMS - CES	0	0	0	0	0	0	0	0	4	83,133	4	83,133
PLANT PATHOLOGY-CES	0	0	0	0	0	0	0	0	28	504,666	28	504,666
POULTRY SCIENCE-CES	0	0	0	0	0	0	0	0	10	171,710	10	171,710
SOIL, PLANT & WATER LAB	0	0		0	0	0	0	0	2	27,090	2	27,090

-	GENEI	RAL - RSCH	AGR	ICULTURE	INS	TRUCTION	PUBL	IC SERVICE	COOF	EXTENSION		TOTAL
DEPARTMENT	CNT	AMOUNT	CNT	AMOUNT	CNT	AMOUNT	CNT	AMOUNT	CNT	AMOUNT	CNT	AMOUNT
	_	_	_		_	_	_					
SOUTHEAST DISTRICT - CES	0	0	-	0	-	0	-	0		700,305	26	700,305
SOUTHWEST DISTRICT - CES	0	0	-	0	0	0	Ü	0		352,380	14	352,380
4-H AND YOUTH-CES	0	0	0	0	0	0	Ü	0		282,000	3	282,000
	0	0	0	0	0	0	0	0	328	16,286,360	328	16,286,360
EUGENE ODUM SCHOOL OF ECOLOGY												
INSTITUTE OF ECOLOGY-RESEARCH	3	417,320	0	0	0	0	7	565,663	0	0	10	982,983
SCHOOL OF ECOLOGY	21	2,054,935	0	0	3	37,963	2	84,485	0	0	26	2,177,383
	24	2,472,255	0	0	3	37,963	9	650,148	0	0	36	3,160,366
OFFICE OF THE PRESIDENT												
PRESIDENT'S OFFICE	_ 0	0	0	0	2	1,500	0	0	0	0	2	1,500
	0	0	0	0	2	1,500	0	0	0	0	2	1,500
OTHER UNIVERSITY UNITS												
GENERAL INSTITUTIONAL EXPENSE	1	408,828	0	0	0	0	0	0	0	0	1	408,828
	1	408,828	0	0	0	0	0	0	0	0	1	408,828
SCH OF PUBLIC & INTL AFFAIRS												
CNTR FOR INTERNTL TRADE & SEC	21	472,013	0	0	1	20,000	11	738,298	0	0	33	1,230,311
GLOBIS CENTER	1	10,248		0	0	0	0	0	0	0	1	10,248
INTERNATIONAL AFFAIRS - SPIA	2	45,500	0	0	0	0	1	70,555	0	0	3	116,055
POLITICAL SCIENCE	2	72,722	0	0	0	0	0	0	0	0	2	72,722
PUBLIC ADMIN & POLICY	0	0	0	0	0	0	1	100,041	0	0	1	100,041
SCH PUBLIC & INTRNTL AFFAIRS	2	28,480	0	0	1	20,000	0	0	0	0	3	48,480
	28	628,963	0	0	2	40,000		908,894	0	0	43	1,577,857
SCHOOL OF FOREST RESOURCES												
FORESTRY & NAT RES RESEARCH	70	2,856,316	0	0	0	0	0	0	0	0	70	2,856,316
FORESTRY & NAT RES SERVICE	0	0	0	0	0	0	3	28,871	11	199,384	14	228,255
SCHOOL FORESTRY & NATURAL RES	50	1,327,397	0	0	19	299,622	5	549,002	0	0	74	2,176,021
	120	4,183,713	0	0	19	299,622		577,873	11	199,384	158	5,260,592
SCHOOL OF LAW												
CONTINUING LEGAL EDUCATION	0	0	0	0	0	0	1	1,602,000	0	0	1	1,602,000
SCHOOL OF LAW	0	0	0	0	22	784,000		0		0	22	784,000
	0	0		0		784,000		1,602,000		0	23	2,386,000
SCHOOL OF SOCIAL WORK												
SCHOOL OF SOCIAL WORK	1	14,155	0	0	2	1,086,993	2	1,356,146	0	0	5	2,457,294
	1	14,155		0		1,086,993		1,356,146		0	5	2,457,294
							l					

	GENERAI	L - RSCH	AGR	ICULTURE	IN	STRUCTION	PUBLI	C SERVICE	COOP	EXTENSION		TOTAL
DEPARTMENT	CNT	AMOUNT	CNT	AMOUNT	CNT	AMOUNT	CNT	AMOUNT	CNT	AMOUNT	CNT	AMOUNT
	I											
SR VP ACADEMIC AFFAIRS UNITS	0	500 452	0	0	2	70.154	4	1.45.045	0	0	1.4	016.050
ENGINEERING	8	599,453		0	2	72,154	4	145,245	0	0	14	816,852
GEORGIA MUSEUM OF ART	1	1,000	0	0	25	762,224	0	0	0	0	26	763,224
GEORGIA REVIEW GRADUATE SCHOOL	1	17,453	_	0	1 2	3,117 146,848	0	0	0	0	1 3	3,117 164,301
INSTITUTIONAL DIVERSITY	2	9,050		0	0	140,040	0	0	0	0	3	9,050
LIBRARIES-BOOKS	0	9,030		0	18	478,680	0	0	0	0	18	9,030 478,680
LIBRARIES-GENERAL OPERATIONS	0	0	0	0	10	15,000	1	11,110	-	0	2	26,110
OFFICE INT'L AFFAIRS/EDUCATION	0	0	0	0	2	19,750	2	21,500		0	4	41,250
SR VP OFFICE ACADEMIC AFFAIRS	0	0	0	0	1	15,000	0	21,500	0	0	1	15,000
UNIVERSITY PRESS	0	0	0	0	9	64,974	4	137,414	0	0	13	202,388
ON VERSIT I TRESS	13	626,956		0	61	1,577,747	11	315,269	0	0	85	2,519,972
	13	020,730		U	01	1,577,747	11	313,207	O	O	0.5	2,317,772
SR VP FOR EXTERNAL AFF UNITS												
CAREER CENTER	0	0	0	0	4	34,980	0	0	0	0	4	34,980
PUBLIC AFFAIRS	0	0	0	0	2	9,300	2	-9,939	0	0	4	-639
	0	0	0	0	6	44,280	2	-9,939	0	0	8	34,341
CD V/D EOD EINANCE & ADMIN	l											
SR VP FOR FINANCE & ADMIN PAYROLL DEPARTMENT	0	0	0	0	3	38,542	0	0	0	0	3	38,542
PHYSICAL PLANT-ADMINISTRATION	0	0	0	0	2	1,526,000	0	0	0	0	2	1,526,000
SR VP OFFICE FOR FIN & ADMIN	1	54,349	0	0	0	1,320,000	0	0	0	0	1	54,349
UGA POLICE DEPARTMENT	0	04,349	0	0	0	0	2	0	0	0	2	34,349 0
OGA I OLICE DEI ARTIMENT	1	54,349	0	0	5	1,564,542	2	0	0	0	8	1,618,891
	1	51,517		· ·	3	1,501,512	_	V	O	Ü	O	1,010,071
TERRY COLLEGE OF BUSINESS												
BANKING AND FINANCE	0	0	0	0	1	4,003	0	0	0	0	1	4,003
ECONOMICS	0	0	0	0	6	97,889	0	0	0	0	6	97,889
INS/LEGAL STUD & REAL ESTATE	1	26,000	0	0	3	74,152	0	0	0	0	4	100,152
J M TULL SCH OF ACCOUNTING	2	19,501	0	0	7	184,179	0	0	0	0	9	203,680
MANAGEMENT	0	0	0	0	3	22,219	0	0	0	0	3	22,219
MANAGEMENT INFORMATION SYSTEMS	0	0	0	0	1	5,000	0	0	0	0	1	5,000
MARKETING AND DISTRIBUTION	0	0	0	0	1	211,899	0	0	0	0	1	211,899
SIMON S SELIG JR CTR ECON GROW	0	0	0	0	1	23,994	4	83,500	0	0	5	107,494
TERRY COLLEGE - DEAN'S OFFICE	2	89,211	0	0	32	1,967,340	4	9,262	0	0		2,065,813
	5	134,712	0	0	55	2,590,675	8	92,762	0	0	68	2,818,149
VP FOR INSTRUCTION UNITS												
DIV OF ACADEMIC ENHANCEMENT	0	0	0	0	0	0	1	364,642	0	0	1	364,642
HONORS PROGRAM	0	0	0	0	5	27,077	0	0	0	0		27,077
INSTITUTE OF HIGHER EDUCATION	4	264,923	_	0	1	10,000	1	10,000		0	6	284,923
200000000000000000000000000000000000000	4	264,923		0	_	37,077	2	374,642		0		676,642
		,	•		ı	*	1	·				,

	GENE	RAL - RSCH	AGR	ICULTURE	INS	TRUCTION	PUBI	LIC SERVICE	COOP	EXTENSION		TOTAL
DEPARTMENT	CNT	AMOUNT	CNT	AMOUNT	CNT	AMOUNT	CNT	AMOUNT	CNT	AMOUNT	CNT	AMOUNT
VP FOR PUBSV & OUTREACH UNITS												
BOTANICAL GARDEN	0	0	0	0	1	1,225,000	28	355,842	0	0	29	1,580,842
CARL VINSON INSTITUTE OF GOVT	0	0	0	0	0	0	70	7,545,704	0	0	70	7,545,704
CONT ED: LEARNING SERVICES	0	0	0	0	0	0	2	519,779	0	0	2	519,779
FANNING INSTITUTE	0	0	0	0	0	0	5	895,749	0	0	5	895,749
MARINE EXTENSION SERVICE	3	212,350	0	0	0	0	30	1,259,327	0	0	33	1,471,677
OFC OF INFO TECH OUTREACH SERV	0	0	0	0	0	0	4	695,957	0	0	4	695,957
OFFICE OF ACAD SPECIAL PROGRAM	0	0	0	0	0	0	2	22,100	0	0	2	22,100
SMALL BUSINESS DEVELOPMENT CTR	0	0	0	0	0	0	145	2,423,466	0	0	145	2,423,466
VPPSO & ASSOCIATE PROVOST	0	0	0	0	0	0	4	245,529	0	0	4	245,529
	3	212,350	0	0	1	1,225,000	290	13,963,453	0	0	294	15,400,803
VP FOR RESEARCH UNITS												
BIOMED & HEALTH SCI INSTITUTE	11	2,106,655	0	0	0	0	1	199,487	0	0	12	2,306,142
CANCER CENTER OF EXCELLENCE	1	5,000	0	0	0	0	0	0	0	0	1	5,000
COMPLEX CARBOHYDRATE CENTER	51	11,507,677	0	0	0	0	0	0	0	0	51	11,507,677
CTR APPLIED GEN TECH - RI	19	1,567,081	0	0	0	0	0	0	0	0	19	1,567,081
CTR FOR APPLIED ISOTOPE STUDY	3	105,939	0	0	0	0	0	0	0	0	3	105,939
CTR TROP EMERGING GLOB DISEASE	20	5,222,921	0	0	0	0	0	0	0	0	20	5,222,921
INSTITUTE FOR BEHAVIORAL RSCH	43	12,343,309	0	0	0	0	0	0	0	0	43	12,343,309
INSTITUTE OF BIOINFORMATICS	3	1,130,250	0	0	0	0	0	0	0	0	3	1,130,250
MARINE INSTITUTE	18	162.062	0	0	0	0	0	0	0	0	18	162,062
SAVANNAH RIVER ECOLOGY LAB	54	4,440,776	0	0	0	0	0	0	0	0	54	4,440,776
SEA GRANT PROGRAM	10	1,341,883	0	0	0	0	0	0	0	0	10	1,341,883
UGARF SR FACULTY RSCH GRANT	82	11,144,000	0	0	0	0	0	0	0	0	82	11,144,000
VP OFFICE FOR RESEARCH	8	2,184,459	0	0	0	0	1	14,286	0	0	9	2,198,745
VI OTTICLTOR RESEARCH	323	53,262,012	0	0	0	0	2	213,773	0	0	325	53,475,785
	_	,,		_						Ť		,,
VP FOR STUDENT AFFAIRS UNITS												
CAMPUS LIFE	0	0	0	0	0	0	1	18,000	0	0	1	18,000
RECREATIONAL SPORTS	0	0	0	0	2	83,000	0	0	0	0	2	83,000
STUDENT ACTIVITIES - PROGRAMS	0	0	0	0	1	35,000	0	0	0	0	1	35,000
STUDENT FINANCIAL AID	0	0	0	0	0	0	1	5,000	0	0	1	5,000
VP OFFICE FOR STUDENT AFFAIRS	2	2,872	0	0	3	19,218	0	0	0	0	5	22,090
WORK STUDY	0	0	0	0	1	1,000,000	0	0	0	0	1	1,000,000
	2	2,872	0	0	7	1,137,218	2	23,000	0	0	11	1,163,090
GRAND TOTAL	1,169	121,924,445	615	31,803,882	371	17,294,751	514	33,400,117	339	16,485,744	3,008	220,908,939

## THREE-YEAR COMPARISON BY MAJOR COLLEGE & DEPARTMENT FY2005 - FY2007

		July '04-	June '0	5		July '05-	June '0	)6		July '06-	June '0	7
	PROP	PROPOSED	AWD	FUNDED	PROP	PROPOSED	AWD	FUNDED	PROP	PROPOSED	AWD	FUNDED
COLLEGE/SCHOOL/UNIT/DEPARTMENT	CNT	AMOUNT	CNT	AMOUNT	CNT	AMOUNT	CNT	AMOUNT	CNT	AMOUNT	CNT	AMOUNT
COLL OF AGRIC & ENV SCI - AES	10	225.006		151 111		150.007		140040	10	251 420		1.00.000
AG & APPLIED ECON RSCH COLLEGE	12	,		- ,	8	,	8	,		,		,
AG & APPLIED ECON RSCH GEORGIA	4	,		,		,	7	,		,	7	,
ANIMAL SCIENCE RSCH COASTAL	11	. , -		,		,		,		,		,
ANIMAL SCIENCE RSCH COLLEGE	60	, ,		, ,			41	, ,	46	, ,	39	,
ASSIST DEAN'S OFF - COASTAL	1	,		,				,		- ,		- ,
ASSIST DEAN'S OFF - GEORGIA	14						7	, ,				
ASSOC DEAN'S OFF RESEARCH GENERA	1 0	0	1	3,900,944	C	0		, ,	1	4,000	2	8,127,145
BIOLOGICAL AG ENG RSCH COASTAL	11	901,040	10	251,040	10	260,531	8	728,000		, ,	9	103,000
BIOLOGICAL AG ENG RSCH COLLEGE	26	1,239,196	18	725,383	17	785,936	12	280,057	29	1,546,037	13	169,437
BIOLOGICAL AG ENG RSCH GEORGIA	17	1,637,630	12	1,580,817	23	958,863	16	885,327	21	1,160,905	15	453,996
CENTER FOR FOOD SAFETY-GEORGIA	24	1,346,451	23	1,745,119	32	1,803,970	26	657,485	34	4,312,175	26	892,208
CROP & SOIL SCIENCES COASTAL	51	1,394,021	55	2,152,672	42	1,525,861	41	653,306	36	1,241,714	28	1,334,545
CROP & SOIL SCIENCES COLLEGE	37	1,894,922	28	485,804	35	2,532,702	28	773,255	37	2,795,378	28	2,509,499
CROP & SOIL SCIENCES GEORGIA	34	809,590	33	835,718	37	1,499,874	28	884,388	32	706,784	28	652,080
CTR APPLIED GEN TECH - COLLEGE	31	1,134,679	33	1,809,843	46	4,776,973	33	3 2,070,992	54	6,467,284	34	2,858,713
CTR OF AGRIBUS AND ECO DEVEL	0	0	0	0	1	9,500	C	) 0	2	28,000	1	9,500
DEAN & DIRECTORS OFFIC GENERAL	0	0	0	0	2	44,000	C	0	0	0	1	
ENTOMOLOGY RESEARCH COASTAL	35	1,070,529	31	308,446				763,472	51	842,432	42	
ENTOMOLOGY RESEARCH COLLEGE	39	, ,				,	36	,			46	,
ENTOMOLOGY RESEARCH GEORGIA	20	, ,					20		27		23	
ENVIRONM HEALTH SCI COLLEGE	12	,		,		,		,	0	,		
FOOD SCI & TECHNOLOGY COLLEGE	22			, ,		1,708,994	12				10	,
FOOD SCI & TECHNOLOGY-GEORGIA	19	, ,		,			12	,		, , , , , , , , , , , , , , , , , , ,		<i>'</i>
GENERAL EXPENSE COASTAL	37	3,014,935		,				,		, ,	19	
HORTICULTURE RESEARCH COASTAL	23			, ,		, ,		, ,	17			
HORTICULTURE RESEARCH COLLEGE	37	, ,					52	,		,		,
HORTICULTURE RESEARCH GEORGIA	11	,	8	,	8	, ,		,		,	9	
MOUNTAIN RSCH & ED CTR GEORGIA	2	,		,		*		,				,
OFF OF GLOBAL PROGRAMS - RSCH	5	,				,		- ,	5			,
OFFICE OF COLLEGE ADVANCEMENT	0	, ,						, ,		· · · · · · · · · · · · · · · · · · ·		, ,
OFFICE OF COMMUNICATIONS - GEN	1											,
PHYSICAL PLANT COASTAL	0	,		,							6	-
PLANT PATHOLOGY RESEARCH	28									,		,
PLANT PATHOLOGY RESEARCH PLANT PATHOLOGY RESEARCH	26 24					<i>'</i>			23	· · · · · · · · · · · · · · · · · · ·	22	
	24 50			,		,	34	,		,		,
PLANT PATHOLOGY RSCH COASTAL	50	1,434,576	40	432,253	37	468,182	34	390,190	53	1,455,118	45	846,186

	July '04-June '05						-June '0	6		July '06	-June '0	)7
		PROPOSED				PROPOSED				PROPOSED		FUNDED
COLLEGE/SCHOOL/UNIT/DEPARTMENT	CNT	AMOUNT	CNT	AMOUNT	CNT	AMOUNT	CNT	AMOUNT	CNT	AMOUNT	CNT	AMOUNT
POULTRY SCIENCE RSCH COLLEGE	18	3 200,733	18	3 141,324	27	474,348	25	223,878	34	658,890	28	3 224,781
SOUTHWEST RSCH&ED CTR COASTAL	0			,		*				,		
TIFTON - INSTRUCTION	0			· · · · · · · · · · · · · · · · · · ·	1	,						
	716	44,927,252	605	,	726				779			
COLL OF AGRIC & ENV SCI - GEN												
AG - DEAN & DIRECTORS OFFICE	1	. 0	) 1	0	0	0	0	0	0	0	0	0
AG. LEAD, EDUC & COMM	2	2 100,568	1	30,000	2	53,266	5 2	102,138			2	223,435
AGRICULTURAL & APPLIED ECONOM	0			,								
ANIMAL AND DAIRY SCIENCE	2	61,875			1			0	1	76,500	0	0
ASSOC DEAN'S OFF ACADEMIC AFFAI	3				3	1,025,380	3	569,287	2	474,481	1	10,000
BIOLOGICAL AGRICUL ENGINEERING	6		5	128,382				11,806				
CROP & SOIL SCIENCES	4	665	4	665	4	487,224	. 3	669	5	137,931	4	666
ENTOMOLOGY	7	230,125	5	5 25,000	5	366,200	4	94,000	7	43,700	6	41,200
ENVIRONMENTAL HEALTH SCI	3	480,763	1	14,038	18	1,567,462	. 11	472,933	19	1,432,926	15	916,779
EXTENSION FAMILY & CONSUMER SC	16	3,021,731	13	3 2,549,725	21	389,791	18	1,919,509	27	4,507,289	19	2,417,622
FOOD SCIENCE & TECHNOLOGY	2	280,744	. 1	4,744	1	241,800	) 1	276,000	1	7,500	0	0
HORTICULTURE	0	0	) (	0	3	232,908	0	0	0	0	1	145,781
OFF OF GLOBAL PROGRAMS - INST	6	287,576	$\epsilon$	207,255	4	125,617	4	125,617	4	97,716	3	91,666
OFFICE OF DIVERSITY RELATIONS	0	0	) (	0	1	53,617	0	0	0	0	0	0
POULTRY SCIENCE	3	521,496	1	12,461	3	2,361,392	. 1	12,529	2	62,474	1	14,452
	55	5,359,658	39	2,982,270	77	7,377,029	53	3,584,488	77	7,316,520	55	3,867,958
COLL OF JOURNALISM & MASS COM	М											
COLL OF JOURNALISM & MASS COMM	33	2,609,328	28	1,066,390	37	3,008,642	36	2,613,867	23	1,549,130	22	1,365,983
NEW MEDIA INSTITUTE	9	205,000	9	190,000	3	85,000	) 1	40,000	0	0	0	0
	42	2,814,328	37	1,256,390	40	3,093,642	37	2,653,867	23	1,549,130	22	1,365,983
COLLEGE OF ARTS & SCIENCES												
ANTHROPOLOGY	22	576,448	18	365,452	24	697,710	17	258,942	24	561,476	21	505,576
ART	7	74,635	7	74,416	6	51,878	7	51,878	10	119,292	9	89,292
ARTIFICIAL INTELLIGENCE CENTER	0	0	) (	0	2	318,125	0	0	2	19,747	2	60,000
ARTS & SC-SPECIAL PROGRAMS	3	302,011	5	515,917	4	649,972	3	301,429	1	84,000	1	84,000
ARTS & SCIENCES - DEAN'S OFFICE	8	73,581	8	73,581	7	113,577	7	113,577	8	126,039	8	76,055
BIOCHEMISTRY & MOLECULAR BIOL	90	37,630,250	57	11,755,915	74	14,864,687	50	10,112,729	78	17,476,834	55	7,646,215
BIOLOGICAL SCIENCES	1	1,040	1			8,097	2	4,049	1	2,482	1	2,482
CELLULAR BIOLOGY	29	4,966,991	19			7,917,265	17	2,176,245	31	6,107,753	19	3,539,940
CHEMISTRY	60	8,079,272	39	3,228,733	58	7,433,694	. 37	2,811,969	49	7,175,753	30	2,890,410
COMPARATIVE LITERATURE	0	0	(	0	1	122,900	0	0	1	407,505	0	0
COMPUTER SCIENCE	31	3,615,980	12	870,198	27	3,771,008	9	768,847	19	2,759,060	5	273,401

	July '04-June '05						June '0	6		July '06-	June '0	7
		PROPOSED		FUNDED	PROP	PROPOSED		FUNDED	PROP	PROPOSED		FUNDED
COLLEGE/SCHOOL/UNIT/DEPARTMENT	CNT	AMOUNT	CNT	AMOUNT	CNT	AMOUNT	CNT	AMOUNT	CNT	AMOUNT	CNT	AMOUNT
CTR FOR COMP QUANTUM CHEMISTRY	3	336,128	5	476,039	4	476,547	3	361,497	4	276,312	4	346,362
CTR FOR REMOTE SENSE & MAP SCI	5			,				,				
DANCE	2			,								
DRAMA AND THEATRE	1	10,000		,					3	,	3	
ENGLISH	16				12			,		,	16	
GENETICS	69										29	
GEOGRAPHY	15			, ,							11	
GEOLOGY	8							81,080	10		2	
HISTORY	14	333,233						,				
HUGH HODGSON SCHOOL OF MUSIC	5											
LINGUISTICS	2	17,768	1	9,768	C	0	0	0	0	0	0	0
MATHEMATICS	28				28	1,791,339	12	303,683	32	2,525,825	14	882,783
MICROBIOLOGY	41	7,458,585	22	2,381,880	41	5,796,594	24	2,637,244	52	7,944,528	23	3,134,217
MUSEUM OF NATURAL HISTORY	5	78,153	5	108,650	2	4,667	2	4,666	4	119,198	4	119,198
PHILOSOPHY	1	11,601	1	11,601	C		0	0	0	0	0	
PHYSICS AND ASTRONOMY	51	6,015,674	33	1,761,935	31	2,139,954	17	1,216,689	53	5,137,073	29	2,192,437
PLANT BIOLOGY	45	8,078,641	25	3,977,791	48	9,371,430	23	4,794,242	50	5,439,502	27	2,967,608
PSYCHOLOGY	16	654,848	9	479,353	19	851,271	13	587,593	21	1,374,899	12	552,180
REGENTS CENTER LEARNING DISORD	1	569,763	0	0	C	0	0	0	0	0	0	0
RELIGION	3	5,001	2	5,000	3	11,260	4	12,660	2	12,869	2	12,869
ROMANCE LANGUAGES	0	0	0	0	1	11,163	1	11,163	1	82,986	0	0
SCHOOL OF MARINE PROGRAMS	59	9,324,941	27	5,092,885	58	7,357,350	29	2,552,630	55	7,328,395	21	1,747,528
SOCIOLOGY	1	21,060	1	21,060	2	20,022	2	10,022	2	78,434	2	48,623
SPEECH COMMUNICATION	0	0	) 1	33,708	3	80,030	2	55,019	2	11,657	1	4,857
STATISTICS	11	778,605	4	87,029	13	1,137,486	3	21,128	19	1,747,696	2	108,268
WOMENS STUDIES	1	83,712		0	C	0	0	0	1	4,000	0	0
	654	117,164,265	402	41,277,506	625	78,832,230	370	33,791,696	655	79,334,321	379	31,796,190
COLLEGE OF EDUCATION												
COMM SCI & SPECIAL ED	25	4,097,994	20	2,697,261	15	3,529,116	9	760,232	23	3,403,849	10	1,250,079
COUNSELING & HUMAN DEVEL	3										9	
ED PSYCHOLOGY & INST TECH	6							,			9	
EDUCATION - DEAN'S OFFICE	53					, ,					38	
ELEMENTARY & SOCIAL STUDIES	5										2	
KINESIOLOGY	55	,		· · · · · · · · · · · · · · · · · · ·		,				,	21	- ,
LANGUAGE & LITERACY ED	12											
LIFELONG ED, ADMIN & POLICY	3											
MATHEMATICS & SCIENCE ED	2											
WKFORCE LEADERSHIP & SOC FND	18											
III GROLD ELIDEROITH & GOOT IND	182											
	102	20,002,070	130	11,113,277	1 100	21,307,170	120	10,502,171	I 1,0	27,003,230	117	13,372,324

		July '04	-June '0	5		July '05-	-June '0	6		July '06	-June '0	7
	PROP	PROPOSED	AWD	FUNDED	PROP	PROPOSED	AWD	FUNDED	PROP	PROPOSED	AWD	FUNDED
COLLEGE/SCHOOL/UNIT/DEPARTMENT	CNT	AMOUNT	CNT	AMOUNT	CNT	AMOUNT	CNT	AMOUNT	CNT	AMOUNT	CNT	AMOUNT
COLLEGE OF ENVIRONMENT &DESIG	IN											
COLLEGE ENVIRONMENT & DESIGN	1	16,960	) 1	16,960	1	20,907	1	20,907	1	17,433	1	17,433
SCHOOL OF ENVIRONMENTAL DESIGN	13	3 1,284,920	) 6	555,200	7	298,981	8	677,899	8	308,840	6	238,725
	14	1,301,880	) 7	572,160	8	319,888	9	698,806	9	326,273	7	256,158
COLLEGE OF FAMILY & CONSUM SCI												
CHILD & FAMILY DEVELOPMENT	18	3 1,536,472	2 19	1,556,804	19	1,349,426	18	1,190,066	17	1,159,664	15	710,525
COLLEGE OF FAMILY & CONSUM SCI	5		4		9	658,230	9	219,814	14	579,202	12	
FOOD & NUTRITION	21	2,532,322			28							
HOUSING & CONSUMER ECONOMICS	14	415,933	3 11	263,965	9	185,640	9	162,556	15	130,975	17	159,674
NST ON HUMAN DEV & DISABILITY	10	2,738,757	7 9	1,332,313	13	1,961,232	16	2,246,096	12	1,530,400	8	523,163
TEXTILES, MERCH. AND INTERIORS	$\epsilon$	337,298	3 6	270,169	6	71,200	7	71,200	8	217,399	6	22,000
	74	7,768,363	64	4,513,022	84	7,430,365	78	5,106,885	87	6,320,632	75	2,395,391
COLLEGE OF PHARMACY												
CLINICAL AND ADMIN PHARMACY	34	5,346,253	3 18	2,072,441	29	2,552,070	13	2,025,909	18	790,380	14	1,191,656
COLLEGE OF PHARMACY	16	5 1,161,102			15		14	347,338	34	490,082		
PHARMACEUTICAL & BIOMED SCIENC	51	11,138,915	31	3,150,480	54	8,113,594	35	2,701,470	66	7,587,036	36	3,961,007
	101								118			
COLLEGE OF PUBLIC HEALTH												
COLLEGE PUBLIC HEALTH DEAN OFF	_ 6	1,130,076	5 2	383,545	0	0	0	0	1	0	1	C
EPIDEMIOLOGY & BIOSTATISTICS	(	) (	) 0	0	0	0	0	0	3	85,614	1	(
GERONTOLOGY	7	3,622,920	) 3	1,779,033	6	271,599	7	1,990,468	10	3,069,249	5	1,679,449
HEALTH POLICY AND MANAGEMENT	(	) (	) (	0	3	157,239	0	0	9	769,766	5	299,225
HEALTH PROMOTION & BEHAVIOR	8	895,687	7 2	269,875	11	2,397,726	11	1,050,079	12	2,193,834	8	1,048,576
	21	5,648,683	3 7	2,432,453	20	2,826,564	18	3,040,547	35	6,118,463	20	3,027,250
COLLEGE OF VETERINARY MEDICINI	E											
ANATOMY AND RADIOLOGY		620,432	2 2	49,234	4	145,479	2	311,231	3	340,436	3	362,989
ATHENS DIAGNOSTIC LAB	$\epsilon$	1,741,779	9 6	1,741,779	11	1,951,977	11	1,591,976	18	1,965,854	15	442,955
DIAGNOSTIC LABS STAFF BENEFITS	1	l 1	1 0	0	1	1	3	2	1	0	1	(
NFECTIOUS DISEASES	55	10,589,313	3 21	2,678,270	51	11,257,122	23	1,991,127	57	11,519,064	30	5,754,251
LARGE ANIMAL MEDICINE	23	1,049,254	16	694,606	17	924,686	10	229,218	10	587,179	9	609,368
PATHOLOGY	32	2 1,598,644	1 20	524,504	38	1,627,977	25	367,537	32	1,185,840	23	402,033
PHYSIOLOGY AND PHARMACOLOGY	27	2,001,486	5 22	1,597,743	21	1,402,292	15	962,851	21	2,085,829	14	1,178,623
POPULATION HEALTH	34	2,103,429	21	200,837	32	1,525,404	29	1,843,377	43	4,452,690	38	3,566,01
SMALL ANIMAL MEDICINE	27	652,079	25	630,012	28	1,109,424	28	1,069,685	35	1,600,127	26	1,199,329
TIFTON DIAGNOSTIC LAB	3	3 2,063,141	4	2,063,141	5	2,988,872	. 3	2,160,738	8	2,562,493	2	17,168

		July '04	-June '0			July '05-				July '06-		
		PROPOSED				PROPOSED		FUNDED		PROPOSED		FUNDED
COLLEGE/SCHOOL/UNIT/DEPARTMENT	CNT	AMOUNT	CNT	AMOUNT	CNT	AMOUNT	CNT	AMOUNT	CNT	AMOUNT	CNT	AMOUNT
VET MED ANIMAL RESOURCES	0	0	) 0	0	1	0	1	0	0	0	0	0
VETERINARY MEDICINE-DEAN'S OFF	50	3,034,971	48	3,029,662	59	2,187,978	59	2,328,331	39	1,590,743	42	1,978,226
WILDLIFE DISEASE STUDY	25	2,517,073	13	1,598,858	21	2,685,584	17	2,376,121	23	2,131,132	22	2,431,392
	286	27,971,602	198			27,806,796	226		290	30,021,387	225	
COOPERATIVE EXTENSION SERVICE												
AG & APPLIED ECONOMICS-CES	7	132,397	' 6	116,077	10	75,799	11	154,696	7	575,240	2	16,000
AGRI LEAD EDUC & COMM	1											
ANIMAL SCIENCE - CES	3	3,600	) 4	13,820					6	281,182	7	227,379
ASSISTANT DEAN/GRIFFIN CAMPUS	5	,						*		,		
ASSOC DEAN FOR EXTENSION	26			,								
BAMBOO FARM CES	1											
BIOLOGICAL AG ENG-CES	26	2,583,966	15	1,238,134	23	1,517,459	14	618,926	30	1,682,317	23	1,473,812
CAES BUSINESS OFFICE-CES	1	20,000	) 2	40,000	1	21,966	0	0	1	42,161	1	21,966
CONTINUING EDUCATION - CES	2	35,000	) 2	35,000	3	35,000	3	35,000	2	35,000	2	35,000
CROP AND SOIL SCIENCES-CES	59	699,429	52	547,193	56	929,169	60	935,690	82	1,344,048	67	899,467
CTR OF AGRIBUS & ECO DEVEL CES	2	67,500	) 2	67,500	1	87,000	0	0	3	157,672	0	0
ENTOMOLOGY-CES	56	1,455,650	52	618,625	54	1,042,437	44	591,189	54	1,025,227	52	1,185,561
EXT FAMILY & CONSUMER SCI	9	434,544	6	2,214,756	6	320,075	5	170,075	5	2,287,508	6	6,986,649
FOOD SCI & TECHNOLOGY-CES	0	0	0	0	2	66,333	1	26,000	1	117,343	0	0
HORTICULTURE-CES	16	84,360	11	64,860	20	499,641	11	280,621	16	327,488	11	189,885
NORTHEAST DISTRICT - CES	14	166,963	14	166,963	13	124,829	14	124,829	19	291,207	19	314,496
NORTHWEST DISTRICT - CES	14	362,338	3 23	559,670	23	672,703	22	671,423	35	1,060,037	32	983,084
OFF OF GLOBAL PROGRAMS - CES	3	1,113,630	) 2	713,630	3	760,140	2	721,140	7	1,602,133	4	83,133
OFFICE OF INFORM TECHNOLOGY	4	80,250	) 3	42,749	0	0	1	37,500	0	0	0	0
PESTICIDE & HAZARDOUS WASTE LB	0		0	0	_		2	51,600	1	15,000	0	0
PLANT PATHOLOGY-CES	22	264,995	19	333,860	35	737,254	33	639,139	32	528,355	28	504,666
POULTRY SCIENCE-CES	6	125,520	) 3	53,550			8	154,086	13	540,453	10	171,710
SOIL, PLANT & WATER LAB	0	-		-	_	,				- ,		,
SOUTHEAST DISTRICT - CES	21	661,815	21	677,108	10	124,745	9	,			26	700,305
SOUTHWEST DISTRICT - CES	9	191,220	10	192,720	5	293,903	5	293,903	14	352,380	14	352,380
WEST DISTRICT - CES	0	-			-							
4-H AND YOUTH-CES	3	,		,				822,450		,	3	,
	310	10,899,353	280	9,910,803	311	10,774,199	276	8,200,269	382	15,355,289	328	16,286,360
EUGENE ODUM SCHOOL OF ECOLOG	Y											
INSTITUTE OF ECOLOGY-RESEARCH	22	2,404,137	20	2,737,362			17	974,433	12	2,243,318	10	982,983
SCHOOL OF ECOLOGY	50	6,659,890	33	2,302,489	52	9,568,640	30	2,570,485	65	7,707,299	26	2,177,383
	72	9,064,027	53	5,039,851	71	10,823,360	47	3,544,918	77	9,950,617	36	3,160,366

		July '04-J	June '0	5		July '05	-June '(	06		July '06-	June '0	07
				FUNDED		PROPOSED		FUNDED		PROPOSED		FUNDED
COLLEGE/SCHOOL/UNIT/DEPARTMENT	CNT	AMOUNT	CNT	AMOUNT	CNT	AMOUNT	CNT	AMOUNT	CNT	AMOUNT	CNT	AMOUNT
OFFICE OF THE PRESIDENT												
PRESIDENT'S OFFICE	0	0	0	(	) 1	400	) ]	400	2	1,500	2	1,500
	0		0		) 1	400			2			,
OTHER UNIVERSITY UNITS												
GENERAL INSTITUTIONAL EXPENSE	0		0		) 2			,	1	,		,
	0	0	0	(	) 2	2 639,887	2	2 639,887	1	408,828	1	408,828
PHYSICAL PLANT												
PHYSICAL PLANT-ADMINISTRATION	0	0	0	(	) (	) (	) (	) 0	2	1,526,000	2	1,526,000
THI SICAL LLANG PARTIES TO THE STATE OF THE	0		0						2			
				·	]			,	_	1,020,000	_	1,620,000
PUBLIC SAFETY												
UGA POLICE DEPARTMENT	0		0		′ `				2			
	0	0	0	(	) (	) (	) (	0	2	0	2	0
COLLOE BUBLIC & INTEL A FEATBO												
SCH OF PUBLIC & INTL AFFAIRS CNTR FOR INTERNTL TRADE & SEC	29	2 726 609	26	2,502,896	49	4,060,376	5 40	1,746,046	37	2,804,020	33	1,230,311
GLOBIS CENTER	29 1		26 1									
INTERNATIONAL AFFAIRS - SPIA	10		8		1			,				,
POLITICAL SCIENCE	4	, -	2	,		1 295,775			5			
PUBLIC ADMIN & POLICY	8		5			5 258,685		26,045	7			
SCH PUBLIC & INTRNTL AFFAIRS	5	5,404	5	5,404	L 4	8,304	. 4	8,304	4	98,665	3	48,480
	57	10,112,179	47	2,847,488	69	4,698,250	50	1,801,145	60	4,062,182	43	1,577,857
SCHOOL OF FOREST RESOURCES												
FOREST RES/AQUACULTURE-CES	3	213,814	3	213,814	. (	) (	) (	) 0	0	) 0	C	0
FORESTRY & NAT RES RESEARCH	14		7									
FORESTRY & NAT RES SERVICE	2	· · · · · · · · · · · · · · · · · · ·	0						16			
FORESTRY RESEARCH COLLEGE	18	742,590	18	739,588	3	3,000	) ]		1	1,019,618	C	
SCHOOL FORESTRY & NATURAL RES	113	5,188,204	88	3,046,347	97	3,394,991	100	3,257,385	74	2,463,444	74	2,176,021
	150	7,010,521	116	4,195,745	194	8,003,315	161	6,135,222	200	14,043,312	158	5,260,592
SCHOOL OF LAW												
SCHOOL OF LAW CONTINUING LEGAL EDUCATION	1	1,465,000	1	1,465,000	) 1	1,539,000	) 1	1,539,000	1	1,602,000	1	1,602,000
LAW SCHOOL LIBRARY	3		3									
SCHOOL OF LAW	24		27						23			
2 3 0 2 0 2 2 2	28		31						24			
				, ,		, ,				, ,		
SCHOOL OF SOCIAL WORK												

	July '04-June '05					July '05-June '06				July '06-June '07			
		PROPOSED		FUNDED		PROPOSED		FUNDED		PROPOSED		FUNDED	
COLLEGE/SCHOOL/UNIT/DEPARTMENT (	CNT	AMOUNT	CNT	AMOUNT	CNT	AMOUNT	CNT	AMOUNT	CNT	AMOUNT	CNT	AMOUNT	
SCHOOL OF SOCIAL WORK	16	3,042,143	18	3,657,035	16	3,252,097	12	1,813,061	13	3,426,147	5	5 2,457,294	
	16			, ,				· · · · · · · · · · · · · · · · · · ·	13				
SR VP ACADEMIC AFFAIRS UNITS													
EITS SPECIAL SYSTEMS SUPPORT	3	1,716,370	า	1,277,789	2	126,534	. 0	-1,009,599	0	0	0	) (	
ENGINEERING	27							, ,	32				
GEORGIA MUSEUM OF ART	23	, ,		,		, ,						· · · · · · · · · · · · · · · · · · ·	
										,			
GEORGIA REVIEW	2								_	· · · · · · · · · · · · · · · · · · ·		,	
GRADUATE SCHOOL	4	- ,		,		,			4	,			
INSTITUTIONAL DIVERSITY	1	999,218		, -								,	
LIBRARIES-BOOKS	13			- ,						· · · · · · · · · · · · · · · · · · ·		· · · · · · · · · · · · · · · · · · ·	
LIBRARIES-GENERAL OPERATIONS	6	, - ,		, -		,		<i>'</i>		,		,	
OFFICE INT'L AFFAIRS/EDUCATION	7	,		- ,		· · · · · · · · · · · · · · · · · · ·		- , -	3			,	
OFFICE OF INTERNATIONAL EDUC	1	,			· ·								
SR VP OFFICE ACADEMIC AFFAIRS	2			,		,		· · · · · · · · · · · · · · · · · · ·	2			- ,	
UNIVERSITY PRESS	2	· /		,		,		,		,		,	
	91	10,333,815	63	4,608,677	113	6,812,245	94	4,553,588	110	5,432,195	85	2,519,972	
SR VP FOR EXTERNAL AFF UNITS													
CAREER CENTER	5	26,347	5	26,347	2	50,913	2	50,913	4	34,980	4	34,980	
PUBLIC AFFAIRS	13	,							4				
SR VP FOR EXTERNAL AFFAIRS	0					,			0				
	18		18	121,539				,	8	34,341	8	34,341	
SR VP FOR FINANCE & ADMIN													
ACCOUNTING DIVISION	0	0	0	0	0	0	0	0	2	517	0	) (	
CONTRACTS & GRANTS DEPARTMENT	1								0				
ENVIRONMENTAL SAFETY DIVISION	3								1				
FACILITIES PLANNING OFFICE	7			,					0				
PAYROLL DEPARTMENT	0	, ,											
SR VP OFFICE FOR FIN & ADMIN	0				0				1	, , , , , , , , , , , , , , , , , , ,			
SK VP OFFICE FOR FIIN & ADMIIN	11		10				•		7				
		2,003,007	10	2,170,137		1,070,501	·	1,031,077	,	121,702		72,071	
TERRY COLLEGE OF BUSINESS													
BANKING AND FINANCE	2			,		,				,		,	
ECONOMICS	7	81,395						,				,	
2001,011100	3	30,644		,						,			
INS/LEGAL STUD & REAL ESTATE	5							1.00 770		202 (00		202 690	
	4		4	199,551	4	162,778	4	162,779	9	203,680	9	203,080	
INS/LEGAL STUD & REAL ESTATE		200,174											

COLLEGE/SCHOOL/UNIT/DEPARTMENT	PROP	PROPOSED						July '05-June '06				July '06-June '07			
COLLEGE/SCHOOL/LINIT/DEPARTMENT		LVOLOPED	AWD	FUNDED	PROP	PROPOSED	AWD	FUNDED	PROP	PROPOSED		FUNDED			
COEEEGE/SCHOOE/CIVIT/BEI/IRTMEIVI	CNT	AMOUNT	CNT	AMOUNT	CNT	AMOUNT	CNT	AMOUNT	CNT	AMOUNT	CNT	AMOUNT			
MARKETING AND DISTRIBUTION	1	106,551	1	106,551	2	223,611	2	223,610	1	211,899	1	211,899			
SIMON S SELIG JR CTR ECON GROW	5					,		103,018	5	,		,			
TERRY COLLEGE - DEAN'S OFFICE	35						33	1,795,030	_			2,065,813			
	65							2,504,895		3,130,408					
VP FOR INSTRUCTION UNITS															
DIV OF ACADEMIC ENHANCEMENT	2	812,508	1	364,642	5	1,656,524	5	1,739,748	1	287,880	1	364,642			
HONORS PROGRAM	2			22,935					5			27,077			
INSTITUTE OF HIGHER EDUCATION	7					,				,					
SERVICE LEARNING	0														
	11		8	854,134				2,164,699	15	987,182	12	676,642			
VP FOR PUBSV & OUTREACH UNITS															
BOTANICAL GARDEN	27	286,034	- 28	334,174	19	208,165	19	157,066	35	1,705,843	29	1,580,842			
CARL VINSON INSTITUTE OF GOVT	75	7,711,998	64	5,235,499	81	8,244,581	69	6,083,993	75	12,948,189	70	7,545,704			
CONT ED: LEARNING SERVICES	16	631,042	17	694,530	2	324,105	3	298,793	4	1,185,387	2	519,779			
DISTANCE LEARNING	2	10,188	2	10,188	0	0	0	0	0	0	0	0			
FANNING INST FOR LEADERSHIP	2	212,375	2	212,375	0	0	0	0	0	0	0	0			
FANNING INSTITUTE	0	0	0	0	9	1,407,412	8	1,359,912	7	1,124,749	5	895,749			
INTL PUBLIC SERVICE & OUTREACH	1	3,500	2	190,944	0	0	0	0	0	0	0	0			
MARINE EXTENSION SERVICE	35	900,010	24	422,512	29	1,640,175	23	558,260	42	1,851,277	33	1,471,677			
OFC OF INFO TECH OUTREACH SERV	8	1,179,569	9	1,240,980	6	1,076,578	5	669,173	3	317,262	4	695,957			
OFFICE OF ACAD SPECIAL PROGRAM	2	24,700	2	24,700	2	29,900	2	29,900	2	22,100	2	22,100			
SMALL BUSINESS DEVELOPMENT CTR	50	3,361,830	49	2,488,798	150	2,405,487	161	2,392,948	150	2,530,700	145	2,423,466			
VPPSO & ASSOCIATE PROVOST	3	133,179	2	88,506	8	876,801	2	121,398	2	49,083	4	245,529			
	221	14,454,425	201	10,943,206	306	16,213,204	292	11,671,443	320	21,734,590	294	15,400,803			
VP FOR RESEARCH UNITS															
BIOMED & HEALTH SCI INSTITUTE	17	9,170,353	8	1,014,902	23	2,035,242	22	1,906,953	16	3,067,011	12	2,306,142			
CANCER CENTER OF EXCELLENCE	8	684,274	. 3	163,650			3	195,400	2	453,900	1	5,000			
COMPLEX CARBOHYDRATE CENTER	85	19,376,549	52	9,136,826	82	15,399,978	52	8,119,791	97	25,528,093	51	11,507,677			
CTR APPLIED GEN TECH - RI	30	8,094,027	12	1,915,880	35	6,527,920	21	1,724,193	19	1,036,885	19	1,567,081			
CTR FOR APPLIED ISOTOPE STUDY	3	272,191	2	112,192	0	0		0	4	198,352	3	105,939			
CTR TROP EMERGING GLOB DISEASE	30	5,181,622	15	4,500,880	27	6,391,442	17	4,170,904	29	5,819,366	20	5,222,921			
INSTITUTE FOR BEHAVIORAL RSCH	92	20,386,750	34	8,625,620	68	17,590,728	42	9,542,181	67	18,930,655	43	12,343,309			
INSTITUTE OF BIOINFORMATICS	2								11	3,121,216					
MARINE INSTITUTE	16		16	,		187,877	17	187,877	21	374,757	18				
SAVANNAH RIVER ECOLOGY LAB	74					, ,		7,367,742			54	, ,			
SEA GRANT PROGRAM	7	,,		, ,				1,317,842				, ,			
UGARF SR FACULTY RSCH GRANT	14	4,640,720	15	5,940,720	21	8,373,726	21	8,373,726	82	16,877,673	82	11,144,000			

	July '04-June '05			July '05-June '06				July '06-June '07				
	PROP	PROPOSED	AWD	FUNDED	PROP	PROPOSED	AWD	FUNDED	PROP	PROPOSED	AWD	FUNDED
COLLEGE/SCHOOL/UNIT/DEPARTMENT	CNT	AMOUNT	CNT	AMOUNT	CNT	AMOUNT	CNT	AMOUNT	CNT	AMOUNT	CNT	AMOUNT
VP OFFICE FOR RESEARCH	10 388	1,184,883 86,042,812	9 228	-,,		,	5 277	,		,, ,		, , -
VP FOR STUDENT AFFAIRS UNITS												
CAMPUS LIFE		36,600	1	18,800	1	18,000	1	17,800	C	0	1	18,000
DISABILITY RESOURCE CENTER	1	15,021	1	15,021	1	40,386	1	40,386	(	0	0	0
RECREATIONAL SPORTS	7	125,181	6	119,847	1	69,999	1	69,999	2	83,000	2	83,000
SECURITY & EMERG. PREPAREDNESS	2	150,816	1	7,816	0	0	C	0	C	0	0	0
STUDENT ACTIVITIES - PROGRAMS	0	0	0	0	0	0	1	4,002	1	35,000	1	35,000
STUDENT FINANCIAL AID	1	800	1	800	4	25,480	4	25,480	1	5,000	1	5,000
VP OFFICE FOR STUDENT AFFAIRS	3	1,118	3	1,118	5	213,323	5	213,323	7	239,890	5	22,090
WORK STUDY	2	525,000	2	948,984	1	1,000,000	1	1,000,000	1	1,000,000	1	1,000,000
	18	854,536	15	1,112,386	13	1,367,188	14	1,370,990	12	1,362,890	11	1,163,090
GRAND TOTAL	3601	421,411,181	2700	222,400,760	3745	345,038,344	2924	208,462,264	3994	378,105,325	3008	220,908,940

Total Percent Change										
Between FY0	5 & FY06	Between FY0	5 & FY07	Between FY06 & FY07						
Proposed Amt	Funded Amt	Proposed Amt	Funded Amt	Proposed Amt	Funded Amt					
-18.12%	-6.27%	-10.28%	-0.07%	9.58%	5.97%					